## Flipping qudits: Extending the Bit-Flip Channel to higher-dimensional systems

Gómez, Jean F.<sup>1,\*</sup> and Hermann L. Albrecht Q.<sup>1,†</sup>

<sup>1</sup>Departamento de Física, Universidad Simón Bolívar, AP 89000, Caracas 1080, Venezuela.

### Abstract

We present three possible extensions of the bit-flip channel to qutrit systems based on the diverse interpretations of the channel. Also, we extended them to higher-dimensional qudit systems, formulating different versions of dit flip channels. Finally, we studied their impact on the Negativity, as an entanglement measure, of qubit-qutrit and 2-qutrit Werner states. In doing so, we showed the inequivalence of these versions as they affect in very distinct ways the states entanglement. *Keywords:* qudits, qutrits, bit-flip, trit-flip, quantum information, entanglement.

PACS numbers: 03.65.Aa, 03.65.Ud, 03.67.-a, 03.67.Bg

### INTRODUCTION

Higher-dimensional quantum systems, usually labeled as qudits, have been found to help reduce the resources needed for quantum computing operations [1, 2] compared with the more studied two-dimensional qubits. These *d*-level quantum systems have been shown to help optimize various quantum algorithms [3], and their study within quantum information science and technology has drawn attention within the scientific community in recent years. The qutrit, the simplest qudit after the qubit, has been widely used within this context.

A qubit gate commonly used in quantum computing and communications is the Pauli X gate [4, 5], which, in the context of noisy quantum mechanics, is implemented in the bit-flip channel [6]. In higher dimensional systems, the corresponding X gate is commonly defined in the literature as a forward cyclic permutation [7, 8]. Nevertheless, the richer structure of qudits allows a more open-ended interpretation of what a "flip" means.

Unlike the depolarizing or amplitude-damping quantum channels [4, 5], extending the bit-flip to higherdimensional systems is not straightforward due to the non-binary nature of qudits. In particular, for qutrit systems, multiple interpretations can be proposed, as it is not obvious how a trit can be flipped or negated. In the literature, some trit-flip channels have been proposed and studied [9–12]. Nevertheless, the motivation and origin of these channels have not been explained satisfactorily.

As we previously stated, there are different meanings to the flipping of a qudit that are indistinguishable from each other in a two-dimensional system. For instance, we can interpret the quantum bit-flip channel as one where, with a certain probability p, an element of the qubit basis, taken as an input state, is flipped similarly to the negation operation in classical computing. However, we can interpret its action on a qubit state as obtaining the corresponding orthogonal element to the given input basis state. Finally, we can also interpret the quantum bit-flip channel as a successor and a predecessor operation to its cyclic-ordered basis. All the abovementioned operations are equivalent in two-dimensional, i.e. binary, systems but will have a different meaning in higher-dimensional spaces.

In this paper, we propose three quantum channels that represent those different meanings for the flipping of trits, while presenting a general way to extend them to higher dimensions. We have organized it as follows. In Sections I and II, we discuss the extension of the bit-flip channel to higher dimensional systems as a flip of two basis elements, leaving the remaining ones invariant. Then, in Section III, we define another extension of the qudit-flip channel as a superposition of shifts. From there, we create a channel that leaves a part of the input invariant. Finally, in Section IV, we discuss how entanglement behaves under the action of those newly defined channels on bipartite qutrit systems.

## I. INDIVIDUAL DIT-FLIP (IDF): PAIRWISE FLIPPING

A way to extend the bit-flip to higher dimensional systems is to regard it as an operation between only two elements of the qudit basis, leaving the remaining elements unchanged. As such, this operation must be reflexive so that the probability  $p_{ij}$  of flipping  $|i\rangle$  to  $|j\rangle$  is the same in the opposite direction,  $|j\rangle$  to  $|i\rangle$ , with  $p_{ji} = p_{ij}$ . Since the bit-flip is defined using the NOT gate, it is desirable to construct the action of the extended channel using a quantum gate. Therefore, we require that the channel can be expressed, in terms of its Kraus operators, as a unitary operator and the identity. That is, given an input state  $\rho$ , the action of the channel  $\Lambda$  is written as

$$\Lambda(\rho) = p_{ij} \mathcal{F}_{ij} \rho \mathcal{F}_{ij}^{\dagger} + (1 - p_{ij})\rho, \quad \mathcal{F}_{ij} \in U(d).$$
(1)

We start by restricting our analysis to qutrits and consider  $\{|i\rangle, |j\rangle, |k\rangle\}$  a basis in the qutrit state space written in no particular order. Then, the operator we are searching for is

$$\mathcal{F}_{ij} = |i\rangle\!\langle j| + |j\rangle\!\langle i| + |k\rangle\!\langle k|, \qquad (2)$$

<sup>\* 15-10581@</sup>usb.ve

<sup>&</sup>lt;sup>†</sup> albrecht@usb.ve

and the corresponding Kraus operators of this trit-flip channel are

$$\mathbf{K}_0^{ij} = \sqrt{1 - p_{ij}} \, \mathbb{1}_3,\tag{3a}$$

$$\mathbf{K}_{1}^{ij} = \sqrt{p_{ij}} \,\mathcal{F}_{ij}.\tag{3b}$$

This quantum channel is equivalent to the bit-flip if we limit ourselves to the subspace spanned by  $|i\rangle$  and  $|j\rangle$ .

### A. Extension to higher dimensional qudit spaces

To extend the previous operator and channel to an arbitrary-dimensional qudit space, we only need to include the other elements of the basis that are not involved in the flip. Given the basis  $\{|e_{\alpha}\rangle\}$  with  $|e_i\rangle$  and  $|e_j\rangle$  involved in the flipping, the corresponding generalization of (2) is

$$\mathcal{F}_{ij}^{(d)} = |e_i\rangle\!\langle e_j| + |e_j\rangle\!\langle e_i| + \sum_{\alpha \neq i,j} |e_\alpha\rangle\!\langle e_\alpha|, \qquad (4)$$

so the Kraus operators are

$$\mathbf{K}_{0}^{(ij)} = \sqrt{1 - p_{ij}} \,\,\mathbb{1}_{d},\tag{5a}$$

$$\mathbf{K}_{1}^{(ij)} = \sqrt{p_{ij}} \,\mathcal{F}_{ij}^{(d)}.\tag{5b}$$

This construction applies to any qudit system, including 2-dimensional qubits. However, that is the only dimension where the Kraus operator  $K_1^{ij}$  is proportional to a SU(d) generator.

### B. An *su*(*d*)-based Individual Flip channel

As previously stated, only in the qubit case does the  $\mathcal{F}_{ij}^{(d)}$  operator correspond to one of the SU(2) generators, namely the Pauli matrix  $\sigma_1$ . Therefore, we can ask ourselves whether we can define a qudit flip operator for higher dimensional systems that is proportional to an element of the corresponding algebra and, with it, an su(d)-based Individual Flip channel.

To address this question, we start by focusing on qutrits. For d = 3, we can write the corresponding algebra using the Gell-Mann matrices [13]

$$\lambda_{1} = \begin{pmatrix} 0 & 1 & 0 \\ 1 & 0 & 0 \\ 0 & 0 & 0 \end{pmatrix}, \quad \lambda_{2} = \begin{pmatrix} 0 & -i & 0 \\ i & 0 & 0 \\ 0 & 0 & 0 \end{pmatrix}, \quad \lambda_{3} = \begin{pmatrix} 1 & 0 & 0 \\ 0 & -1 & 0 \\ 0 & 0 & 0 \end{pmatrix}$$
$$\lambda_{4} = \begin{pmatrix} 0 & 0 & 1 \\ 0 & 0 & 0 \\ 1 & 0 & 0 \end{pmatrix}, \quad \lambda_{5} = \begin{pmatrix} 0 & 0 & -i \\ 0 & 0 & 0 \\ i & 0 & 0 \end{pmatrix}, \quad \lambda_{6} = \begin{pmatrix} 0 & 0 & 0 \\ 0 & 0 & 1 \\ 0 & 1 & 0 \end{pmatrix},$$
$$\lambda_{7} = \begin{pmatrix} 0 & 0 & 0 \\ 0 & 0 & -i \\ 0 & i & 0 \end{pmatrix}, \quad \lambda_{8} = \frac{1}{\sqrt{3}} \begin{pmatrix} 1 & 0 & 0 \\ 0 & 1 & 0 \\ 0 & 0 & -2 \end{pmatrix}. \quad (6)$$

As generators of SU(3), Gell-Mann developed them as higher dimensional extensions of the Pauli matrices [14]. That is why it is straightforward to identify the three su(2) subalgebras of su(3) and realize that there are three matrices analog to  $\sigma_1$ , namely  $\lambda_1$ ,  $\lambda_4$ , and  $\lambda_6$ .

Given the abovementioned qutrit basis  $\{|i\rangle, |j\rangle, |k\rangle\}$ , let  $\Gamma_{ij}$  be the operator that flips  $|i\rangle \leftrightarrow |j\rangle$ . That is,

$$\Gamma_{ij} = |i\rangle\!\langle j| + |j\rangle\!\langle i| \,. \tag{7}$$

By comparing (6) with the above expression in the matrix representation, we can readily identify each  $\Gamma_{ij}$  as one of the  $\sigma_1$ -analog Gell-Mann matrices:

$$\Gamma_{01} = \lambda_1, \quad \Gamma_{02} = \lambda_4, \quad \Gamma_{12} = \lambda_6. \tag{8}$$

We can now present the corresponding channel:

$$\Lambda(\rho) = p_{ij} \Gamma_{ij} \rho \Gamma_{ij} + \mathbb{T}_{ij} \rho \mathbb{T}_{ij}, \qquad (9)$$

where

$$\mathbb{T}_{ij} = \sqrt{1 - p_{ij}} \Gamma_{ij}^2 + |k\rangle\!\langle k| \,. \tag{10}$$

Unlike the previous implementation, the operator performing the flip is no longer unitary, and we no longer have a Kraus operator proportional to the identity since that would not satisfy the closure condition. It is worth noticing that the action of this channel, with p = 1, over a pure state that includes a basis element not involved in the flip will yield a mixed state, unlike our previous implementation. Nevertheless, if we limit ourselves to the subspace spanned by  $\{|i\rangle, |j\rangle\}$ , this quantum channel acts identically to a bit-flip, as expected.

We call this quantum channel the su(3)-based Individual Trit Flip which we can generalize to the family of su(d)-based Individual Dit Flip channels. For higher dimensions, the procedure used by Gell-Mann to construct the matrices in (6) can be extended to the defining representations of SU(d) so that a realization of su(d) exists in terms of the Generalized Gell-Mann matrices [15]. In such case, on a d-dimensional system, we can identify  $\Gamma_{ij}$ as a generator of SU(d), and from there, define an operator  $\mathbb{T}_{ij}^{(d)}$  for a flip between  $|i\rangle$  and  $|j\rangle$ , analogously to (7) and (10). In such case, the su(d)-based flip channel has the following Kraus operators:

$$\mathbf{K}_0 = \mathbb{T}_{ij}^{(d)} = \sqrt{1 - p_{ij}} \Gamma_{ij}^2 + \sum_{k \neq i,j} |k\rangle \langle k|, \qquad (11a)$$

$$\mathbf{K}_1 = \sqrt{p_{ij}} \ \Gamma_{ij}. \tag{11b}$$

# II. su(d)-BASED COMPLETE DIT FLIP CHANNEL

We can define a general flip channel where every interchange  $|i\rangle \leftrightarrow |j\rangle$  happens, with probability  $p_{ij}$ , in a single operation. The operators responsible for applying those flips are like the one defined in Eq. (11b) Therefore, we can assume this general channel will have  $\frac{d(d-1)}{2}$  operators of the form

$$\mathbf{K}_{ij}^{(d)} = \sqrt{p_{ij}} \, \Gamma_{ij}, \quad 0 \le i < j \le d - 1.$$
(12)

To complete constructing the channel, we might want to consider including the  $\frac{d(d-1)}{2}$  operators  $\mathbb{T}_{ij}^{(d)}$  defined in Eq. (11a). Nevertheless, the set  $\left\{\mathbf{K}_{ij}^{(d)}, \mathbb{T}_{ij}^{(d)}\right\}$  does not satisfy the closure relation since

$$\sum_{i=0}^{d-2} \sum_{j-i+1}^{d-1} \left[ \left( \mathbf{K}_{ij}^{(d)} \right)^{\dagger} \mathbf{K}_{ij}^{(d)} + \left( \mathbb{T}_{ij}^{(d)} \right)^{\dagger} \mathbb{T}_{ij} \right]$$

$$= \sum_{i=0}^{d-2} \sum_{j-i+1}^{d-1} \left( \sum_{k \neq i,j} |k\rangle \langle k| \right) \neq \mathbb{1}.$$
(13)

Therefore, a different approach is required.

Since, by definition, we must have that for  $p_{ij} = 0$  for all  $0 \le i < j \le d - 1$ , the transformation performed by the channel is the identity, we propose  $\mathbf{K}_0$  to complete the set of Kraus operators. Such an operator must be the identity for  $p_{ij} \forall i, j$  and related to  $\mathbb{T}_{ij}^{(d)}$  (11a). That is, of the form

$$\mathbf{K}_{0} = \sum_{i=0}^{d-1} f(p_{ij}) |i\rangle\!\langle i|, \quad f(p_{ij} = 0) = 1.$$
(14)

Moreover, along with the set  $\left\{\mathbf{K}_{ij}^{(d)}\right\}$  defined beforehand, they must satisfy the closure relation.

After some calculations, we can determine that the operator is

$$\mathbf{K}_{0}^{(d)} = \sum_{i=0}^{d-1} \sqrt{1 - \sum_{k \neq i} p_{ik}} |i\rangle\!\langle i|.$$
(15)

With this set of Kraus operators, the result of applying this quantum channel to a qudit state  $\rho$  is

$$\Lambda^{(d)}(\rho) = \mathbf{K}_0 \rho \mathbf{K}_0 + \sum_{i=0}^{d-2} \sum_{j-i+1}^{d-1} \mathbf{K}_{ij} \rho \mathbf{K}_{ij}.$$
 (16)

### A. Complete Dit-Flip channel

As we have just done with the su(d)-based Individual Dit Flip, we can check what happens when we create a quantum channel that flips all dits, using the IDF channel defined in Eq. (5).

Contrary to what happens when extending the su(d)based IDF to include all possible flip pairs, the process

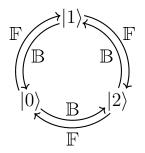


Figure 1. Action of the  $\mathbb F$  and  $\mathbb B$  operators on the qutrit computational basis.

is straightforward by considering the set  $\left\{ \widetilde{\mathbf{K}}_{ij}^{(0)}, \widetilde{\mathbf{K}}_{ij} \right\}$ , where

$$\widetilde{\mathbf{K}}_{ij}^{(0)} = \sqrt{1 - p_{ij}} \,\mathbb{1},\tag{17a}$$

$$\widetilde{\mathbf{K}}_{ij}^{(d)} = \sqrt{p_{ij}} \ \mathcal{F}_{ij}^{(d)}, \quad 0 \le i < j \le d - 1.$$
(17b)

The resulting state after applying these Kraus operators, after some simple algebraic manipulation, is given by

$$\tilde{\Lambda}^{(d)}(\rho) = \left(1 - \sum_{i=0}^{d-2} \sum_{j=i+1}^{d-1} p_{ij}\right) \rho + \sum_{i=0}^{d-2} \sum_{j=i+1}^{d-1} \widetilde{\mathbf{K}}_{ij}^{(d)} \rho \left(\widetilde{\mathbf{K}}_{ij}^{(d)}\right)^{\dagger}$$
(18)

The first term in the above equation allows us to define a  $\tilde{\mathbf{K}}_{0}^{(d)}$  operator that encompasses the action of all  $\tilde{\mathbf{K}}_{ij}^{(0)}$ on a qudit state  $\rho$ :

$$\widetilde{\mathbf{K}}_{0}^{(d)} = \sqrt{1 - \sum_{i=0}^{d-2} \sum_{j=i+1}^{d-1} p_{ij}} \,\mathbb{1},\tag{19}$$

# III. SHIFT DIT-FLIP (SDF): SUCCESSOR AND PREDECESSOR DIT-FLIP

As mentioned before, we can interpret the dit-flip as an operation that takes an element of the ordered basis and returns the next or the previous one while considering the ordered basis as cyclic. As we have done so far, we start by analyzing the qutrit case.

Given the standard qutrit computational basis  $\{|0\rangle, |1\rangle, |2\rangle\}$ , the element that follows  $|i\rangle$  is  $|i + 1\rangle$ , with  $|0\rangle$  following  $|2\rangle$ , and the element that precedes  $|i\rangle$  is  $|i - 1\rangle$ , with  $|2\rangle$  preceding  $|0\rangle$ . In this case, the action involves all elements of the basis.

Both these operations can be synthesized into a twoparameter quantum channel. To construct such an operation, let us first define the forward  $\mathbb{F}$  and backward  $\mathbb{B}$ operators as:

$$\mathbb{F} = \begin{pmatrix} 0 & 1 & 0 \\ 0 & 0 & 1 \\ 1 & 0 & 0 \end{pmatrix}, \tag{20a}$$

$$\mathbb{B} = \begin{pmatrix} 0 & 0 & 1 \\ 1 & 0 & 0 \\ 0 & 1 & 0 \end{pmatrix}, \tag{20b}$$

where  $\mathbb{F}, \mathbb{B} \in SU(3)$ . These unitary operators satisfy the following relations

$$\mathbb{F}^{\dagger} = \mathbb{B} \tag{21a}$$

$$\mathbb{F}^2 = \mathbb{B} \tag{21b}$$

$$\mathbb{B}^2 = \mathbb{F} \tag{21c}$$

$$[\mathbb{B}, \mathbb{F}] = 0 \tag{21d}$$

In Figure 1, we present a schematic visualization of the action of these operators.

Let p be the probability of the flip happening at all, f the forward coefficient, and b the backward coefficient, such that  $b, f \in [0, 1]$ . The quantum channel's action is

$$\Lambda_s(\rho) = (1-p)\rho + p\left(f\mathbb{F}\rho\mathbb{F} + b\mathbb{B}\rho\mathbb{B}\right),\qquad(22)$$

and the associated Kraus operators are the following:

$$\mathbf{K}_0 = \sqrt{1-p} \,\,\mathbb{1}_3,\tag{23a}$$

$$\mathbf{K}_1 = \sqrt{pf} \ \mathbb{F},\tag{23b}$$

$$\mathbf{K}_2 = \sqrt{pb} \ \mathbb{B}. \tag{23c}$$

The closure relation imposes that b + f = 1. If we have f = 1, we have a successor operation and the equivalent of the X gate for the qutrit system introduced by Lawrence when discussing mutually unbiased bases [7] and later extended to arbitrary d-dimensional gates by Gao et al. [8]. Analogously, with b = 1, the quantum channel will be equivalent to a predecessor operation.

When f, b < 1, the operation transforms the basis element  $|k\rangle$  to the general orthonormal element  $\sqrt{f}|i\rangle + \sqrt{b}|j\rangle$ , which aligns with one of the possible interpretations of the bit-flip channel we mentioned earlier. In particular, for f = b = 1/2, we would obtain a channel used in literature analyzing entanglement measures of qutrit systems under noise operations [9, 16].

For this channel to become a quantum gate when p = 1, we require that either f or b equal to unity. As discussed when we introduced the  $\mathbb{F}$  and  $\mathbb{B}$  operators, for p = 1 the channel reduces to an SU(3) gate.

## A. Extension to general qudit spaces

To extend this channel to higher-dimensional systems, we define the successor  $\mathfrak{F} : \mathbb{N} \to \mathbb{N}$  and predecessor  $\mathfrak{B} : \mathbb{N} \to \mathbb{N}$  functions as

$$\mathfrak{B}(i) = \begin{cases} i-1 & i > 0\\ d-1 & i = 0 \end{cases},$$
(24a)

$$\mathfrak{F}(i) = \begin{cases} i+1 & i < d-1\\ 0 & i = d-1 \end{cases},$$
(24b)

where the computational qudit basis is  $\{|i\rangle : i = 0, \dots, d-1\}.$ 

With these functions, we can now generalize (22) to higher dimensions by defining the corresponding forward and backward operators as  $\mathbb{F}^{(d)}$  and  $\mathbb{B}^{(d)}$ , respectively.

$$\mathbb{F}^{(d)} = \sum_{i=0}^{d-1} |\mathfrak{F}(i)\rangle\langle i|, \qquad (25a)$$

$$\mathbb{B}^{(d)} = \sum_{i=0}^{d-1} |\mathfrak{B}(i)\rangle\langle i|.$$
(25b)

The action of these operators on the elements of the qudit computational basis is presented schematically in Figure 2.

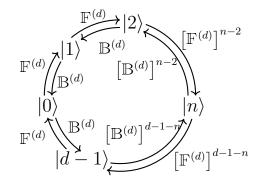


Figure 2. Action of the  $\mathbb{F}^{(d)}$  and  $\mathbb{B}^{(d)}$  operators on the qudit computational basis.

Since (20) can be written using the  $\mathfrak{B}$  and  $\mathfrak{F}$  functions (24) as  $\mathbb{F} = \mathbb{F}^{(3)}$  and  $\mathbb{B} = \mathbb{B}^{(3)}$  respectively, it is straightforward to realize that the previous operators belong to SU(d) and fulfill the following relations:

$$\mathbb{F}^{(d)\dagger} = \mathbb{B}^{(d)}, \tag{26a}$$

$$\left[\mathbb{F}^{(d)}\right]^{d-1} = \mathbb{B}^{(d)},\tag{26b}$$

$$\left[\mathbb{B}^{(d)}\right]^{d-1} = \mathbb{F}^{(d)},\tag{26c}$$

$$\left[\mathbb{B}^{(d)}, \mathbb{F}^{(d)}\right] = 0.$$
 (26d)

The Kraus operators for the Shift Dit Flip channel, the higher-dimensional generalization of (22), are

$$\mathbf{K}_0 = \sqrt{1-p} \,\,\mathbb{1}_d,\tag{27a}$$

$$\mathbf{K}_1 = \sqrt{pf} \ \mathbb{F}^{(d)}, \tag{27b}$$

$$\mathbf{K}_2 = \sqrt{bf} \ \mathbb{B}^{(d)}. \tag{27c}$$

The qudit computational basis can have (d-1)! different orderings. Therefore, we can consider functions beyond the predecessor and successor functions defined beforehand by first reordering the qudit computational basis.

In particular, suppose that  $D = \{0, 1, \ldots, d-1\}$ . Then, there exist (d-1)! unique bijective functions  $F_i : D \to D$ for every possible ordering in the system, such that if  $B = \{|0\rangle, |1\rangle, \ldots, |d-1\rangle\}$  is the qudit standard computational basis,  $F_i(B)$  is a reordering of it, such that  $F_i(B)$ and  $F_j(B)$  are bases with different orderings if  $j \neq i$ . Let  $f_i$  be (d-1)! real parameters. We can define the following Kraus operators for a channel representing a shift for every order.

$$\mathbf{K}_0 = \sqrt{1-p} \, \mathbb{1}_d, \qquad (28a)$$

$$\mathbf{K}_{j} = \sqrt{pf_{j}} \sum_{i}^{d} |F_{j}(i)\rangle\langle i|, \quad j = 1, 2, \dots, (d-1)!.$$
 (28b)

After some straightforward calculations and algebraic manipulation, we can verify that the Kraus operators defined obey the closure relation when

$$\sum_{j=0}^{d-1)!} f_i = 1. \tag{29}$$

#### B. Partial Shifting and the General Shift Dit Flip

The previous discussion begs another question: can we consider a flip channel that performs shifts but leaves a part of the original state, even for p = 1, unchanged? To do so, we need to add another parameter, t, that we deem the *transformation parameter*, and the Kraus operator  $\mathbf{K}_0$  (27a) becomes

$$\mathbf{K}_0 = \sqrt{1 - tp} \,\,\mathbb{1}_d. \tag{30}$$

If we set  $0 \le t \le 1$ , then the closure relation imposes that

$$\sum_{j=0}^{(d-1)!} f_j = t.$$
(31)

The fraction of the original state that remains unchanged is 1-t, even for p = 1, while t is the proportion that gets shifted. Hence, the name transformation parameter. For qutrits, if we set  $t = \frac{2}{3}$  and  $b = f = \frac{1}{3}$ , we get a version of the trit-flip quantum channel commonly used in the literature, like in Doustimotlagh et al. [12] and Wei et al.[10], to name a few.

For t = 0, this channel reduces to the identity since there is no transformation. For t = 1, we recover the shift-based flip studied in the previous section, a special case of this formulation. Therefore, we call this formulation the *General Shift Dit Flip* (GSTF) channel.

# IV. ENTANGLEMENT UNDER THE TRIT-FLIP CHANNELS

We are now interested in how entanglement is modified by the quantum channels presented so far. To do this, we focus on qubit-qutrit and 2-qutrit extensions of Werner states [17]. As is common in the literature for such higher-dimensional Werner states, we consider a statistical mix of a maximally entangled state and a maximally mixed state,

$$\rho_w^{AB} = a \left| \Psi_{ME} \right\rangle \! \left\langle \Psi_{ME} \right| + \frac{1-a}{d_A d_B} \, \mathbb{1}_{d_A d_B}, \qquad (32)$$

where  $d_A$  and  $d_B$  are the dimensions of the A and B subsystems, respectively.

As for the entanglement measure analyzed in this section, we focus on Negativity [18], even though for 2-qutrit states, it does not allow us to study their separability. We apply the channels over one qutrit subsystem, leaving the other subsystem unaltered.

#### A. Qubit-Qutrit

As the family of mixed qubit-qutrit states, we use

$$\Phi_{23}^+ \rangle = \frac{1}{\sqrt{2}} (|00\rangle + |11\rangle)$$
 (33)

as  $|\Psi_{ME}\rangle$ , the maximally entangled one [19, 20], to define our Werner states (32) and start by applying the ITF channel (3) for  $|0\rangle \leftrightarrow |1\rangle$ . In Figure 3, we present the surfaces generated by the Negativity as a function of the state parameter *a* and the channel parameter  $p_{ij}$ . Although we only plot the results for a particular flip, similar surfaces result when studying the remaining flips.

As can be seen, we have two distinct behaviors depending on the presence of the element not involved in

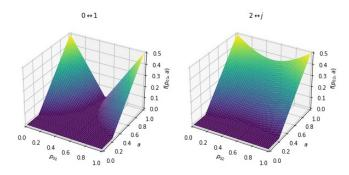


Figure 3. Negativity as a function of the state parameter a and the channel parameter  $p_{ij}$  by the  $|i\rangle \leftrightarrow |j\rangle$  ITF channel on a qubit-qutrit Werner state.

the flip. Both Negativities are symmetric, and it is noticeable how the entanglement is reduced drastically near  $p_{01} = 1/2$ . Such behavior for the  $|0\rangle \leftrightarrow |1\rangle$  flip is a direct consequence of the usage of  $|\Psi_{ME}\rangle = |\Phi_{23}^+\rangle$  and how this state becomes a separable state around  $p_{01} = 1/2$ .

As for the su(d)-based ITF channel (9), we present the surfaces generated by the Negativity [18] as a function of the state parameter a and the channel parameter  $p_{ij}$  in Figure 4. For this formulation, the behavior is different and non-symmetrical for the flips involving  $|2\rangle$ , the element not present in  $|\Phi_{23}^+\rangle$ . This difference happens because, for  $p_{2i} = 1$ , the resulting state becomes classical, i. e. separable [21].

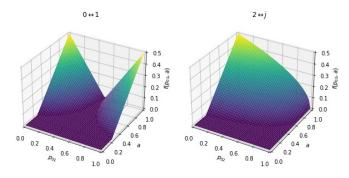


Figure 4. Negativity as a function of the state parameter a and the channel parameter  $p_{ij}$  by the  $|i\rangle \leftrightarrow |j\rangle su(d)$ -based ITF channel on a qubit-qutrit Werner state.

Next, we consider the Shift Trit Flip channel discussed in Section III. We present the different behaviors of the Negativity of the qubit-qutrit Werner state (32) under the action of this channel in Figure 5. Here, it is noticeable how the forward and backward operations influence the state's Negativity. Also, we can see how interchanging b and f does not affect it. Moreover, we note that the further they get close to 1/2, the sharper the loss in entanglement is.

Finally, we consider the General Shift Flip Channel discussed in Section III B. In Figure 6, the graphs show how the parameter t influences entanglement for b = f = t/2. As the transformation parameter t increases, more

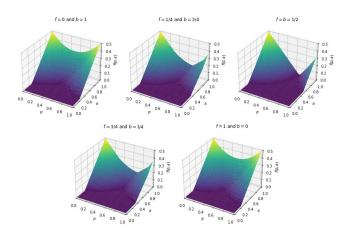


Figure 5. Negativity as a function of the qubit-qutrit Werner state parameter a and the STF channel parameters p, b, and f.

entanglement is lost. Such behavior is due to the channel, with a higher transformation rate, having a major impact on the maximally entangled state.

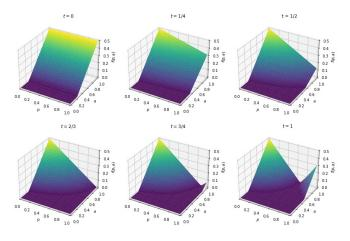


Figure 6. Negativity of the Werner State in a Qubit-Qutrit system under the action of the GSTF channel with various values of t.

### B. 2-Qutrit

For the 2-qutrit Werner state [22], we use

$$\left|\Phi_{33}^{+}\right\rangle = \frac{1}{\sqrt{3}}(\left|00\right\rangle + \left|11\right\rangle + \left|22\right\rangle) \tag{34}$$

as the maximally entangled state  $|\Psi_{ME}\rangle$  in (32). As with the 2-qubit Werner states, a state like this is highly symmetrical. In particular, it is invariant under subsystem exchange, and we can apply the channel to either subsystem.

As we did for the Qubit-Qutrit case, we start by analyzing the ITF channel. In Figure 7, the graphs show how the Negativity evolves after applying an ITF channel with any pair of flips. Unlike what we obtained for the qubit-qutrit case, there is no entanglement death for any value of the channel's parameter. Since our maximally entangled stated includes all elements of the qutrit basis, the flips do not lead to a separable state.

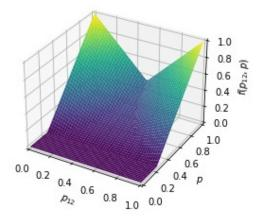


Figure 7. Negativity of the 2-qutrit Werner state as a function of the state parameter a and the ITF channel parameter  $p_{ij}$ .

As was the case for the ITF channel, for the su(d)based one, no matter what flip  $|i\rangle \leftrightarrow |j\rangle$  happens, the behavior of the Negativity is the same. The symmetry centered in  $p_{ij} = 1/2$  observed in the previous formulation is absent in this channel. While the Negativity decreases linearly for  $0 \leq p \leq 1/2$ , given a fixed value of the state parameter a, it stays approximately constant near 1/2, finally decreasing as it approaches p = 1.

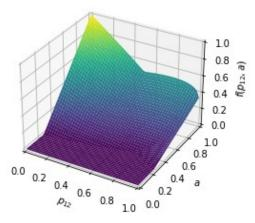


Figure 8. Negativity of the 2-qutrit Werner state as a function of the state parameter a and the su(d)-based ITF channel parameter  $p_{ij}$ .

Finally, we present the results obtained for the shiftbased flip channels discussed in Section III in Figures 9 and 10. For the STF channel (23), the results are similar to the ones obtained for the qubit-qutrit state. Similarly, we can see in Figure 10 how the value of transformation

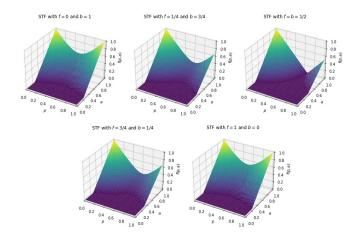


Figure 9. Negativity of the Werner State in a 2-Qutrit system under the action of the STF channels.

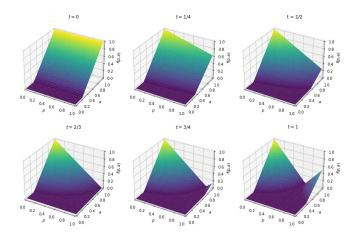


Figure 10. Negativity of the Werner State in a 2-Qutrit system under the action of the GSTF channel with various values of t.

parameter t influences the total entanglement. The surfaces are exactly the same as before, but the difference lies in the scaling, which stems from the maximum value for the Negativity in 2-qutrit and qubit-qutrit systems.

### V. SUMMARY AND CONCLUSIONS

We have extended the formulation of the qubit flip channel to higher dimensional systems. This process brings forward the implications of the equivalence 2+2=2\*2 that hides a rich structure that can only be uncovered by analyzing higher dimensional systems. Starting from the next simple system, the qutrit, we formulated various implementations of the qudit flip channel, each representing different actions.

After presenting the different trit flip channels, we formulated them for higher-dimensional systems, naming them dit flip channels. Although the qutrit formulation already revealed various implementations, when studying higher-dimensional qudits, an additional formulation arose: that of a rearrangement of the qudit computational basis before performing a shift, leading to the Generalized Shift Dit Flip channel.

Finally, we applied the various formulations presented

in this study to qubit-qutrit and 2-qutrit Werner states and analyzed their Negativity as an entanglement measure. In doing so, we highlighted the inequivalence of those different versions of the trit flip channels.

- P. Gokhale, J. Baker, C. Duckering, N. Brown, K. Brown, and F. Chong. Extending the frontier of quantum computers with qutrits. *IEEE Micro*, PP:1–1, 04 2020.
- [2] T. C. Ralph, K. J. Resch, and A. Gilchrist. Efficient toffoli gates using qudits. *Phys. Rev. A*, 75(2), 2007.
- [3] Z. Gedik, I. A. Silva, B. Çakmak, G. Karpat, E. L. G. Vidoto, D. O. Soares-Pinto, E. R. de Azevedo, and F. F. Fanchini. Computational speed-up with a single qudit. *Sci. Reps.*, 5(1), 2015.
- [4] M.A. Nielsen and I.L. Chuang. Quantum Computation and Quantum Information: 10th Anniversary Edition. Cambridge University Press, 2010.
- [5] M. Nakahara and T. Ohmi. Quantum Computing: From Linear Algebra to Physical Realizations. CRC Press, 2008.
- [6] François Chapeau-Blondeau. Simulating quantum pauli noise with three independently controlled pauli gates. *Electronics*, 13(2), 2024.
- [7] Jay Lawrence. Mutually unbiased bases and trinary operator sets for n qutrits. Phys. Rev. A, 70:012302, Jul 2004.
- [8] Xiaoqin Gao, Mario Krenn, Jaroslav Kysela, and Anton Zeilinger. Arbitrary d-dimensional pauli x gates of a flying qudit. Phys. Rev. A, 99:023825, Feb 2019.
- [9] Cong Jiang, YuZhen Wei, and Min Jiang. Joint remote state preparation of an arbitrary single-qutrit state in noisy environment. *Pramana*, 98(1):33, 2024.
- [10] Hai-Rui Wei, Bao-Cang Ren, and Fu-Guo Deng. Geometric measure of quantum discord for a two-parameter class of states in a qubit-qutrit system under various dissipative channels. *Quantum information processing*, 12:1109–1124, 2013.
- [11] M Ramzan. Effect of flipping noise on the entanglement dynamics of a 3x3 system. arXiv preprint arXiv:1111.0947, 2011.
- [12] Nasibollah Doustimotlagh, Jin-Liang Guo, and Shuhao Wang. Quantum correlations in qutrit-qutrit systems under local quantum noise channels. *International Journal* of Theoretical Physics, 54(6):1784–1797, 2015.
- [13] Murray Gell-Mann. Symmetries of baryons and mesons. *Phys. Rev.*, 125:1067–1084, Feb 1962.
- [14] H. Georgi. Lie Algebras In Particle Physics: from Isospin To Unified Theories. Frontiers in Physics. Avalon Publishing, 1999.
- [15] Reinhold A Bertlmann and Philipp Krammer. Bloch vectors for qudits. Journal of Physics A: Mathematical and Theoretical, 41(23):235303, may 2008.
- [16] Wei Hai-Rui, Ren Bao-Cang, Li Tao, Hua Ming, and Deng Fu-Guo. Dynamics of entanglement for a twoparameter class of states in a qubit-qutrit system. *Communications in Theoretical Physics*, 57(6):983, jun 2012.
- [17] Reinhard F. Werner. Quantum states with einsteinpodolsky-rosen correlations admitting a hidden-variable model. *Phys. Rev. A*, 40:4277–4281, Oct 1989.

- [18] G. Vidal and R. F. Werner. Computable measure of entanglement. *Physical Review A*, 65(3), February 2002.
- [19] P. E. M. F. Mendonça, M. A. Marchiolli, and S. R. Hedemann. Maximally entangled mixed states for qubit-qutrit systems. *Phys. Rev. A*, 95:022324, Feb 2017.
- [20] Samuel R. Hedemann. Entanglement universality of tgx states in qubit-qutrit systems. *Quantum Information Processing*, 22(1), December 2022.
- [21] Nan Li and Shunlong Luo. Classical states versus separable states. *Phys. Rev. A*, 78:024303, Aug 2008.
- [22] C. M. Caves and G. J. Milburn. Qutrit entanglement. Optics Communications, 179(1):439–446, 2000.