# MUTUAL REGRESSION DISTANCE

A PREPRINT

Dong Qiao School of Science and Engineering The Chinese University of Hong Kong, Shenzhen dongqiao@link.cuhk.edu.cn Jicong Fan\* School of Data Science The Chinese University of Hong Kong, Shenzhen fanjicong@cuhk.edu.cn

January 22, 2025

## ABSTRACT

The maximum mean discrepancy and Wasserstein distance are popular distance measures between distributions and play important roles in many machine learning problems such as metric learning, generative modeling, domain adaption, and clustering. However, since they are functions of pairwise distances between data points in two distributions, they do not exploit the potential manifold properties of data such as smoothness and hence are not effective in measuring the dissimilarity between the two distributions in the form of manifolds. In this paper, different from existing measures, we propose a novel distance called Mutual Regression Distance (MRD) induced by a constrained mutual regression problem, which can exploit the manifold property of data. We prove that MRD is a pseudometric that satisfies almost all the axioms of a metric. Since the optimization of the original MRD is costly, we provide a tight MRD and a simplified MRD, based on which a heuristic algorithm is established. We also provide kernel variants of MRDs that are more effective in handling nonlinear data. Our MRDs especially the simplified MRDs have much lower computational complexity than the Wasserstein distance. We provide theoretical guarantees, such as robustness, for MRDs. Finally, we apply MRDs to distribution clustering, generative models, and domain adaptation. The numerical results demonstrate the effectiveness and superiority of MRDs compared to the baselines.

Keywords Metric learning · distance · kernel method · domain adaptation

# 1 Introduction

Probability distribution is an effective tool to describe certain complex data objects of many domains like document retrieval, image matching, and generative modeling [Chizat et al., 2020, Tolstikhin et al., 2016, Arjovsky et al., 2017]. A lot of machine learning methods intimately rely on comparison between data pairs [Vayer and Gribonval, 2023, Yang and Jin, 2006, Von Luxburg, 2007, Van der Maaten and Hinton, 2008, Kulis et al., 2013, Kaya and Bilge, 2019]. To compare two probability distributions, some divergences have been proposed like Kullback-Leibler divergence [Kullback and Leibler, 1951], beta divergence [Basu et al., 1998], and TV divergence [Pinsker, 1964]. While these classical norms or distances only evaluate the difference of density point-wisely, another kind of distance can capture the geometric nature of probability distributions [Feydy et al., 2019]. For example, Wasserstein distance and sinkhorn distance were developed based on the optimal transport (OT) theory [Villani et al., 2009, Cuturi, 2013]. Gretton et al. [2006, 2012] presented maximum mean distance (MMD) from the perspective of statistical test. Both OT distances and MMD have been intensively studied in theory and applications [Modeste and Dombry, 2024, Agrawal and Horel, 2021, Schrab et al., 2023].

Wasserstein distance, a type of OT metric, measures the difference between probability measures [Kantorovich, 1960] and is also known as the Earth Mover's distance [Rubner et al., 2000]. To compute the mean of a set of empirical probability measures, Agueh and Carlier [2011] introduced the concept of a Wasserstein barycenter. Leveraging this metric, Arjovsky et al. [2017] presented Wasserstein generative adversarial networks (WGANs). Subsequently,

<sup>\*</sup>Corresponding author

Gulrajani et al. [2017] proposed the WGAN-GP, incorporating a gradient penalty to enforce the Lipschitz constraint more effectively. Despite its strengths, Wasserstein distance is computationally expensive [Villani et al., 2009]. To address this, Haviv et al. [2024] proposed Wasserstein Wormhole, which approximates OT distances using Euclidean distances in a latent space, significantly reducing computational costs.

Sinkhorn distance, proposed by Cuturi [2013], extends classical OT distances by adding an entropy regularization term, significantly improving computational efficiency through Sinkhorn's matrix scaling algorithm. Its sample complexity bounds were established by Genevay et al. [2019], providing theoretical guarantees for its use in practical application. To further accelerate computation, Altschuler et al. [2017] proposed the Greenkhorn algorithm, outperforming the classical Sinkhorn algorithm. For generative modeling, Genevay et al. [2018] developed a scalable approach for training large-scale models by combining entropic smoothing with algorithm differentiation, allowing the loss function to interpolate between OT and MMD. Building on this, Feydy et al. [2019] further introduced the Sinkhorn divergence. Sinkhorn distance now serves a robust and computationally efficient alternative to classical OT.

MMD was initially introduced to determine whether two samples originate from different distributions [Gretton et al., 2006, 2012]. Since then, it has been widely applied in machine learning [Dziugaite et al., 2015]. For example, Wang et al. [2024] investigated the use of spectral clustering combined with MMD to cluster discrete distributions. In the context of generative modeling, Li et al. [2017] introduced MMD-GAN, leveraging adversarial kernel learning for improved GAN training. Later on, both Bińkowski et al. [2018] and Arbel et al. [2018] developed the gradient penalty techniques for MMD-GAN. Additionally, MMD has proven effective for domain adaptation. For instance, Baktashmotlagh et al. [2016] proposed a distribution-matching embedding approach, using MMD to align the source and target distributions. It is worthy of noting that MMD is computationally more efficient than OT distances, offering a practical and cost-effective alternative[Feydy et al., 2019].

The definitions, detailed in Section 2, of Wasserstein distance, Sinkhorn distance, and MMD imply that they are functions of dissimilarities between pair-wise points in two distributions, i.e.,  $f(\{\|\mathbf{x}_i^{\mathcal{D}_k} - \mathbf{x}_j^{\mathcal{D}_l}\|\}_{i,j,k,l})$ . For instance, in Wasserstein distance, f is the inner product between the cost matrix M and the transport plan matrix P, where the cost matrix M is usually the pair-wise distance matrix between data points. In many applications, data lie on low-dimensional manifolds, while functions on the dissimilarities between data pairs on two manifolds do not exploit the important properties of manifolds such as smoothness, and hence are not effective in measuring the dissimilarity between the two manifolds. In other words, the Wasserstein distance, Sinkhorn distance, and MMD may not be effective enough to quantify the dissimilarity between two distributions in the form of manifolds.

In this work, different from the aforementioned distance measures, we propose a novel distance called mutual regression distance (MRD). MRD is built upon linear or kernel regression between two sets of samples drawn from two distributions respectively and is able to exploit the potential manifold property of data. The definition is concise and its computation is simple. Similar to MMD and OT distances, MRD can be applied to many problems such as generative modeling, clustering, and transfer learning. Our contribution is summarized as follows.

- We present a novel distance metric MRD and provide an effective optimization algorithm for the computation.
- We theoretically show that MRD satisfies almost all axioms of metric.
- We provide a few variants of MRD such as simplified MRD and kernel MRD.
- We analyze the robustness of MRD to perturbations.

We apply MRD to synthetic-data distribution transformation, discrete distribution clustering, deep generative modeling, and domain adaptation, in comparison to many competitors. The results demonstrated the effectiveness and superiority of MRD.

**Notations** We use x, x, X, and  $\mathcal{X}$  to denote scalar, vector, matrix, and set (or distribution), respectively and use  $\|\cdot\|$ ,  $\|\cdot\|_F$ ,  $\|\cdot\|_2$ , and  $\|\cdot\|_\infty$  to denote vector's Euclidean norm, matrix's Frobenius norm, matrix's spectral norm (largest singular value), vector or matrix's  $\ell_\infty$  norm (maximum absolute element), respectively. We denote by  $\sigma_{min}(X)$  the smallest singular value of a matrix X. Given a set I, we use |I| to denote the cardinality of I. If we use  $i \in [N]$  for positive integers i and N, it means  $i \in \{1, 2, ..., N\}$ .

# 2 Preliminaries and Related Work

In this section, we review some popular distances to evaluate the difference between distributions and their applications.

**Wasserstein distance** For two probability vectors r and c in the simplex  $\Sigma_d = \{x \in \mathbb{R}^d_+; x^T \mathbf{1}_d = 1\}$ , the Wasserstein distance [Villani et al., 2009, Panaretos and Zemel, 2019] between r and c is defined as the optimum of the problem

$$d_M(\boldsymbol{r}, \boldsymbol{c}) = \min_{\boldsymbol{P} \in U(\boldsymbol{r}, \boldsymbol{c})} \langle \boldsymbol{P}, \boldsymbol{M} \rangle$$

where  $U(\mathbf{r}, \mathbf{c}) = \{\mathbf{P} \in \mathbb{R}^{d \times d}_+; \mathbf{P}\mathbf{1}_d = \mathbf{r}, \mathbf{P}^T\mathbf{1}_d = \mathbf{c}\}$  and  $\mathbf{M} \in \mathcal{M} = \{\mathbf{M} \in \mathbb{R}^{d \times d}_+; \forall i, j \leq d, m_{ij} = 0 \iff i = j, \forall i, j, k \leq d, m_{ij} \leq m_{ik} + m_{kj}\}$ .  $\mathbf{M}$  is often called the cost matrix in the problem of optimal transport. There are also a few variants or extensions of Wasserstein distance [Paty and Cuturi, 2019, Nguyen et al., 2022], such as sliced Wasserstein distance [Bonneel et al., 2015, Kolouri et al., 2019], which often focus on improving the computational efficiency.

**Sinkhorn distance** For two probability vectors r and c in the simplex  $\Sigma_d = \{x \in \mathbb{R}^d_+; x^T \mathbf{1}_d = 1\}$ , the Sinkhorn distance [Cuturi, 2013, Feydy et al., 2019] between r and c is defined as the optimum of the problem

$$d_M(m{r},m{c}) = \min_{m{P} \in U_lpha(m{r},m{c})} \langle m{P},m{M} 
angle$$

where  $U_{\alpha}(\mathbf{r}, \mathbf{c}) = \{\mathbf{P} \in U(\mathbf{r}, \mathbf{c}); \mathrm{KL}(\mathbf{P} || \mathbf{r} \mathbf{c}^T) \leq \alpha\} \subset U(\mathbf{r}, \mathbf{c})$ . It was shown by [Cuturi, 2013] that for a large enough  $\alpha$ , the Sinkhorn distance is equal to the Wasserstein distance. In practice, the constraint of KL divergence is usually relaxed to a regularizer called entropic regularization.

**Maximum mean discrepancy** Distinguishing two distributions by finite samples is known as *Two-Sample Test* in statistics. Maximum mean distance (MMD) is exactly a common way to conduct two-sample test [Gretton et al., 2012]. Given two distributions P and Q, the MMD in  $\mathcal{H}_k$  between two distributions P and Q over  $\mathcal{X}$  associated to a kernel k is defined by

$$\mathbf{MMD}_{k}^{2}(P,Q) = \|\mu_{P} - \mu_{Q}\|_{k}^{2} = \mathbb{E}_{P \otimes P}[k(\boldsymbol{x}, \boldsymbol{x}')] - 2\mathbb{E}_{P \otimes Q}[k(\boldsymbol{x}, \boldsymbol{y})] + \mathbb{E}_{Q \otimes Q}[k(\boldsymbol{y}, \boldsymbol{y}')]$$

In practice, we use finite samples  $X = \{x_1, \dots, x_m\}$  and  $Y = \{y_1, \dots, y_m\}$  from P and Q to estimate the MMD distance. That is,

$$\widehat{\text{MMD}}_{k}^{2}(X,Y) = \frac{1}{\binom{m}{2}} \sum_{i=1}^{m} \sum_{j \neq i}^{m} k(\boldsymbol{x}_{i}, \boldsymbol{x}_{j}) - \frac{2}{\binom{m}{2}} \sum_{i=1}^{m} \sum_{j=1}^{m} k(\boldsymbol{x}_{i}, \boldsymbol{y}_{j}) + \frac{1}{\binom{m}{2}} \sum_{i=1}^{m} \sum_{j \neq i}^{m} k(\boldsymbol{y}_{i}, \boldsymbol{y}_{j})$$

The aforementioned three distances have been applied to many machine learning problems such as generative modeling [Masud et al., 2023, Arjovsky et al., 2017, Gulrajani et al., 2017, Li et al., 2017], domain adaptation [Baktashmotlagh et al., 2016, Ben-David et al., 2006, Courty et al., 2016, Weiss et al., 2016, Shen et al., 2018], and discrete distribution clustering [Li and Wang, 2008, Ye et al., 2017], and graph learning [Chen et al., 2020, Sun and Fan, 2024]. For instance, Arjovsky et al. [2017] proposed the Wasserstein generative adversarial networks (WGAN), where the Wasserstein distance was used to compare the distance between the distribution of real data and generated data. Li et al. [2017] proposed the MMD-GAN. Shen et al. [2018] proposed Wasserstein distance-guided representation learning for domain adaption. Li and Wang [2008] and Ye et al. [2017] proposed to use Wasserstein barycenter [Agueh and Carlier, 2011] to cluster discrete distributions such as images and text. Wang et al. [2024] used Wasserstein distance, Sinkhorn distance, or MMD to construct a similarity matrix of discrete distribution and then conduct spectral clustering. Sun and Fan [2024] proposed a graph kernel based on MMD and graph neural network.

As discussed before, Wasserstein distance, Sinkhorn distance, and MMD do not exploit the potential manifold property of data and hence are not effective in measuring the dissimilarity between the two distributions in the form of manifolds. To exploit the potential manifold structure of the data, we propose mutual regression distance. It is known that, on a manifold, the smoothness property implies that every data point can be well represented as a linear combination of its a few neighbors. This principle has been widely used in manifold learning and data clustering. If the two manifolds are closer to each other, we can represent every point on one manifold using a small number of points on the other manifold more accurately. This inspires us to use the regression error to quantify the dissimilarity between two distributions.

Note that our work is different from subspace distance [Sun et al., 2007, Ye and Lim, 2016] and manifold alignment [Ham et al., 2003, Wang and Mahadevan, 2009]. Subspace distance is usually based on the principal angles or Golub-Werman distance, which results in information loss when the data distributions are complex. Manifold alignment aims to find two projections to map the data points on two manifolds to a new space while preserving the neighborhood relationships. Most manifold alignment algorithms assume the correspondences between data points on two manifolds are known or partially known, which never holds when comparing two distributions. Although the method proposed by [Wang and Mahadevan, 2009] does not require known correspondence, it isn't easy to use the method as a distance metric between two distributions.

# **3** Mutual Regression Distance

In this section, we first define a mutual regression problem and then show that it satisfies some axioms of metric. Based on it, we define the mutual regression distance.

#### 3.1 Mutual regression problem

Suppose the columns of  $X_1 \in \mathbb{R}^{m \times n_1}$  and  $X_2 \in \mathbb{R}^{m \times n_2}$  are drawn from some unknown distributions  $\mathcal{D}_1$  and  $\mathcal{D}_2$  respectively. We would like to measure how different between  $X_1$  and  $X_2$  or even between  $\mathcal{D}_1$  and  $\mathcal{D}_2$ . First, we define a mutual regression problem (MRP) as follows.

**Definition 3.1** (Mutual regression problem). Assume  $w_1, w_2 \in \mathbb{R}_+$  such that  $w_1 + w_2 = 1$ , let  $X_1 \in \mathbb{R}^{m \times n_1}$ ,  $X_2 \in \mathbb{R}^{m \times n_2}$ ,  $S_{12} \in \mathbb{R}^{n_2 \times n_1}$ ,  $S_{21} \in \mathbb{R}^{n_1 \times n_2}$ , and  $S_2^{\leq 1} = \{S \in \mathbb{R}^{n \times n'} : \|S\|_2 \leq 1, n \in \mathbb{N}^*, n' \in \mathbb{N}^*\}$ , then a mutual regression problem can be defined as

$$\underset{S_{12},S_{21}}{\text{minimize}} \quad \sqrt{w_1 \| X_1 - X_2 S_{12} \|_F^2 + w_2 \| X_2 - X_1 S_{21} \|_F^2 }$$

$$\text{subject to } \{ S_{12}, S_{21} \} \subseteq \mathcal{S}_2^{\leq 1}$$

$$(1)$$

In MRP, we perform linear regression between the columns of  $X_1$  and  $X_2$  mutually, where the coefficients matrices  $S_1$  and  $S_2$  are required to have unit spectral norms. The mutual regressions mean that we try to use the columns of  $X_2$  to represent the columns  $X_1$  and vice versa. Some simple properties of MRP are as follows.

**Lemma 3.2** (Feasible set is convex). Assume  $S_1, S_2 \in S_2^{\leq 1}$ , and  $\lambda \in [0, 1]$ , let  $S = \lambda S_1 + (1 - \lambda)S_2$ , then  $\|S\|_2 \in S_2^{\leq 1}$ .

Lemma 3.3. MRP is a convex optimization problem

Without loss of generality, in MRP, for convenience, we let  $w_1 = w_2 = \frac{1}{2}$ , and define the mutual regression distance (MRD) as follows.

**Definition 3.4** (MRD). With the same notations as Definition 3.1, the MRD between  $X_1$  and  $X_2$  is defined as

$$MRD(\boldsymbol{X}_{1}, \boldsymbol{X}_{2}) = \min_{\{\boldsymbol{S}_{12}, \boldsymbol{S}_{21}\} \subseteq \mathcal{S}_{2}^{\leq 1}} \sqrt{\frac{1}{2} \|\boldsymbol{X}_{1} - \boldsymbol{X}_{2}\boldsymbol{S}_{12}\|_{F}^{2}} + \frac{1}{2} \|\boldsymbol{X}_{2} - \boldsymbol{X}_{1}\boldsymbol{S}_{21}\|_{F}^{2}$$
(2)

**Theorem 3.5** (MRD is a pseudometric).  $MRD(\cdot, \cdot)$  satisfies all three axioms of pseudometric. Namely, for any  $X_1, X_2, X_3 \in \mathbb{R}^{m \times n}$ , the following properties hold.

- Non-negativity:  $MRD(\cdot, \cdot) \ge 0$  and  $MRD(X_1, X_2) = 0$  if  $X_1 = X_2$
- Symmetry:  $MRD(X_1, X_2) = MRD(X_2, X_1)$
- Triangle inequality:  $MRD(X_1, X_3) \leq MRD(X_1, X_2) + MRD(X_2, X_3)$

It is worth noting that the theorem does not explicitly take into account the case that there exists a permutation matrix P on the columns of  $X_1$  or  $X_2$  such that the three axioms hold. Therefore, MRD is permutation-invariant. MRD does not satisfy the separation property, i.e.,  $d(X_1, X_2) = 0$  does not imply  $X_1 = X_2$  or  $X_1 = X_2P$  for some permutation P. This, however, is a useful property of MRD. We provide an example.

**Example 3.6.** Suppose the columns of  $X_1$  and  $X_2$  are drawn from a subspace in  $\mathbb{R}^m$ , where the orthogonal bases are  $U = [u_1, \ldots, u_d]$  and  $d \leq \min\{m, n_1, n_2\}$ . Suppose  $X_1 = UZ_1$  and  $X_2 = UZ_2$ . Then  $U = X_2Z_2^{\top}(Z_2Z_2^{\top})^{-1}$ . This indicates that  $X_1 = X_2S_{12}$ , where  $S_{12} = Z_2^{\top}(Z_2Z_2^{\top})^{-1}Z_1$ . It is possible that the spectral norm of  $S_{12}$  is less than or equal to 1 (e.g., both  $\|Z_2^{\top}(Z_2Z_2^{\top})^{-1}\|_2$  and  $\|Z_1\|_2$  are no larger than 1). Similarly, we can find an  $S_{21}$  such that  $X_2 = X_1S_{21}$  and  $\|S_{21}\|_2 \leq 1$ . These show that even when the columns of  $X_1$  and  $X_2$  are different,  $MRD(X_1, X_2)$  is still possible to be zero.

Note that the constraints on the spectral norms of  $S_{12}$  and  $S_{21}$  can make it inefficient to solve this corresponding problem. To make it smooth, we can tighten the constraints by replacing matrix 2-norm with Frobenius norm because  $||S||_F \leq 1$  implies  $||S||_2 \leq 1$ . Therefore, we can consider the following version.

**Definition 3.7** (Tightened MRD). Assume  $X_1 \in \mathbb{R}^{m \times n_1}$ ,  $X_2 \in \mathbb{R}^{m \times n_2}$ ,  $S_{12} \in \mathbb{R}^{n_2 \times n_1}$ ,  $S_{21} \in \mathbb{R}^{n_1 \times n_2}$ , and  $S_F^{\leq 1} = \{ S \in \mathbb{R}^{m \times n} : \|S\|_F \leq 1, m \in \mathbb{N}^*, n \in \mathbb{N}^* \}$ , the tightened MRD is defined as

$$MRD_{t}(\boldsymbol{X}_{1}, \boldsymbol{X}_{2}) = \min_{\{\boldsymbol{S}_{12}, \boldsymbol{S}_{21}\} \subseteq \mathcal{S}_{F}^{\leq 1}} \sqrt{\frac{1}{2} \|\boldsymbol{X}_{1} - \boldsymbol{X}_{2}\boldsymbol{S}_{12}\|_{F}^{2}} + \frac{1}{2} \|\boldsymbol{X}_{2} - \boldsymbol{X}_{1}\boldsymbol{S}_{21}\|_{F}^{2}}$$
(3)

Obviously, it still satisfies the properties in Theorem 3.5. However, in this case, the mutual regression errors may not be sufficiently small especially when  $n_1$  and  $n_2$  are large.

Note that in some scenarios such as generative modeling, the distance between two distributions is not necessarily a metric or pseudo-metric. Instead, one only needs to measure the dissimilarity between the source and target distributions. Therefore, we provide the following simplified MRD.

**Definition 3.8** (Simplified MRD). Assume  $X_1 \in \mathbb{R}^{m \times n_1}$ ,  $X_2 \in \mathbb{R}^{m \times n_2}$ ,  $S_{12} \in \mathbb{R}^{n_2 \times n_1}$ , and  $S_{21} \in \mathbb{R}^{n_1 \times n_2}$ , the simplified MRD is defined as

$$MRD_{s}(\boldsymbol{X}_{1}, \boldsymbol{X}_{2}) = \sqrt{\frac{1}{2}} \|\boldsymbol{X}_{1} - \boldsymbol{X}_{2}\boldsymbol{S}_{12}^{*}\|_{F}^{2} + \frac{1}{2} \|\boldsymbol{X}_{2} - \boldsymbol{X}_{1}\boldsymbol{S}_{21}^{*}\|_{F}^{2}$$

where  $S_{12}^* = \operatorname{argmin}_{S_{12}} \frac{1}{2} \| X_1 - X_2 S_{12} \|_F^2 + \frac{\lambda_{12}}{2} \| S_{21} \|_F^2$  and  $S_{21}^* = \operatorname{argmin}_{S_{21}} \frac{1}{2} \| X_2 - X_1 S_{21} \|_F^2 + \frac{\lambda_{21}}{2} \| S_{21} \|_F^2$ .

The simplified MRD has a closed-form solution, i.e.,  $S_{12}^* = (X_2^T X_2 + \lambda_{12} I_{n_2})^{-1} X_2^T X_1$  and  $S_{21}^* = (X_1^T X_1 + \lambda_{21} I_{n_1})^{-1} X_1^T X_2$ . This greatly improves the computational efficiency.

**Algorithm 1** Heuristic algorithm for searching for feasible  $\lambda_{12}$ 

```
Input: X_1, X_2, tol
 1: Initialization: l = 0, r = \|\mathbf{X}_{2}^{T}\mathbf{X}_{1}\|_{2} - \|\mathbf{X}_{2}^{T}\mathbf{X}_{2}\|_{2};
  2: c = (l+r)/2;
  3: while True do
              \begin{split} \|S_{12}\|_2 &= \|(\boldsymbol{X}_2^T\boldsymbol{X}_2 + c\boldsymbol{I}_{n_2})^{-1}\boldsymbol{X}_2^T\boldsymbol{X}_1\|_2 \\ \text{if } \text{abs}(\|S_{12}\|_2 - 1) < tol \text{ then} \end{split}
  4:
  5:
  6:
                     break;
  7:
              end if
  8:
              if ||S_{12}||_2 > 1 then
  9:
                     l = c;
10:
              else
11:
                     r = c;
              end if
12:
              c = (l+r)/2;
13:
14: end while
Output: \lambda_{12} = c
```

#### 3.2 Optimization

Although the proposed MRD is a convex optimization problem, it may not be that efficient to solve such a constrained problem. However, we can take advantage of MRD<sub>t</sub> and MRD<sub>s</sub> to obtain MRD approximately and efficiently. Our idea is searching  $\lambda_{12}$  and  $\lambda_{21}$  using MRD<sub>s</sub> such that  $S_{12}$  and  $S_{21}$  have a unit spectral norm, which is detailed in the following context.

The following lemma provides guidance for searching  $\lambda_{12}$ .

**Lemma 3.9** (Upper bound on regularization coefficient). Assume  $X_1 \in \mathbb{R}^{m \times n_1}$  and  $X_2 \in \mathbb{R}^{m \times n_2}$ , there exists a unique  $\lambda_{12}$  in [0, r] such that

$$\|\boldsymbol{S}_{12}(\lambda_{12})\|_{2} = \|(\boldsymbol{X}_{2}^{T}\boldsymbol{X}_{2} + \lambda_{12}\boldsymbol{I}_{n_{2}})^{-1}\boldsymbol{X}_{2}^{T}\boldsymbol{X}_{1}\|_{2} = 1$$
(4)

where  $r = \| \mathbf{X}_{2}^{T} \mathbf{X}_{1} \|_{2} - \sigma_{min}(\mathbf{X}_{2}^{T} \mathbf{X}_{2}).$ 

By Lemma 3.9, we can construct a sequence of regularized least square estimators  $S_{12}(\lambda_{12}^{(k)})$ ,  $k \in \mathbb{N}$  to get a feasible solution to the MRD by the heuristic Algorithm 1, and so is  $S_{21}(\lambda_{21})$ . Then, we can evaluate the MRD between  $X_1$  and  $X_2$  efficiently.

For this algorithm, we have to evaluate the spectral norm of  $S_{12}(\lambda_{12})$  or  $S_{21}(\lambda_{21})$  with multiple times. It may be very time-consuming when either  $n_1$  or  $n_2$  is large. One way to improve it is based on Sherman-Woodbury-Morrison formula if  $m \ll \min\{n_1, n_2\}$ . Another alternative is to precompute the SVD before the search loop starts. Specifically, assume  $X_2^T X_2 = V \Sigma V^T$ , one has

$$\|\boldsymbol{S}_{12}\|_{2} = \|(\boldsymbol{X}_{2}^{T}\boldsymbol{X}_{2} + c\boldsymbol{I}_{n_{2}})^{-1}\boldsymbol{X}_{2}^{T}\boldsymbol{X}_{1}\|_{2} = \|(\boldsymbol{V}\boldsymbol{\Sigma}\boldsymbol{V}^{T} + c\boldsymbol{I}_{n_{2}})^{-1}\boldsymbol{X}_{2}^{T}\boldsymbol{X}_{1}\|_{2} = \|[\boldsymbol{V}(\boldsymbol{\Sigma} + c\boldsymbol{I}_{n_{2}})\boldsymbol{V}^{T}]^{-1}\boldsymbol{X}_{2}^{T}\boldsymbol{X}_{1}\|_{2} = \|\boldsymbol{V}(\boldsymbol{\Sigma} + c\boldsymbol{I}_{n_{2}})^{-1}\boldsymbol{V}^{T}\boldsymbol{X}_{2}^{T}\boldsymbol{X}_{1}\|_{2}$$
(5)

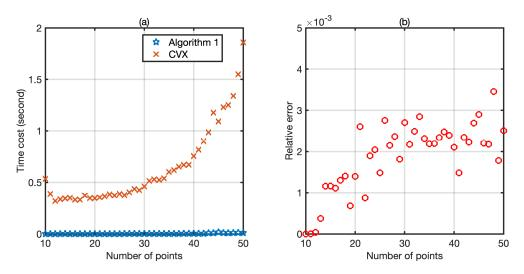


Figure 1: Comparison of constrained optimization solved by CVX and Algorithm 1

where  $(\Sigma + cI_{n_2})^{-1}$  is easy to evaluate since both  $\Sigma$  and  $I_{n_2}$  are diagonal matrices.

To show the effectiveness of Algorithm 1, we generate a toy example by drawing samples from two Gaussian distributions with different means and the same variance. We compare Algorithm 1 with the constrained optimization solved by CVX in MATLAB. The time cost comparison when the number of samples increases from 10 to 50 is shown in Figure 1(a). We see that Algorithm 1 is much faster than the constrained optimization solved by CVX. Figure 1(b) shows the relative error, defined as (MRD<sub>Alg1</sub>-MRD<sub>CVX</sub>)/MRD<sub>CVX</sub>. We see that the relative error is always less than 0.5%, which demonstrates the high accuracy of Algorithm 1.

### 3.3 Kernel MRD

We can equip the proposed MRD with some kernel functions (e.g., polynomial and Gaussian kernels), which can further augment its discriminative power because the kernel implicitly maps the data into a very high dimensional vector space in which the mapped data may be easier to identify.

**Definition 3.10** (Kernel MRD). Using the same notations as Definition 3.1 and letting  $\phi : \mathbb{R}^m \to \mathbb{R}^M$  be a feature map induced by a kernel function  $\mathcal{K}(\cdot, \cdot)$ , the kernel MRD is defined as

$$\begin{aligned} & \textit{KMRD}(\boldsymbol{X}_{1}, \boldsymbol{X}_{2}) = \min_{\{\boldsymbol{S}_{12}, \boldsymbol{S}_{21}\} \subseteq \mathcal{S}_{2}^{\leq 1}} \sqrt{\frac{1}{2}} \| \boldsymbol{\phi}(\boldsymbol{X}_{1}) - \boldsymbol{\phi}(\boldsymbol{X}_{2}) \boldsymbol{S}_{12} \|_{F}^{2} + \frac{1}{2} \| \boldsymbol{\phi}(\boldsymbol{X}_{2}) - \boldsymbol{\phi}(\boldsymbol{X}_{1}) \boldsymbol{S}_{21} \|_{F}^{2} \\ &= \min_{\{\boldsymbol{S}_{12}, \boldsymbol{S}_{21}\} \subseteq \mathcal{S}_{2}^{\leq 1}} \left\{ \frac{1}{2} \operatorname{Tr} \left( \mathcal{K}(\boldsymbol{X}_{1}, \boldsymbol{X}_{1}) - 2\mathcal{K}(\boldsymbol{X}_{1}, \boldsymbol{X}_{2}) \boldsymbol{S}_{12} + \boldsymbol{S}_{12}^{T} \mathcal{K}(\boldsymbol{X}_{2}, \boldsymbol{X}_{2}) \boldsymbol{S}_{12} \right) \\ &+ \frac{1}{2} \operatorname{Tr} \left( \mathcal{K}(\boldsymbol{X}_{2}, \boldsymbol{X}_{2}) - 2\mathcal{K}(\boldsymbol{X}_{2}, \boldsymbol{X}_{1}) \boldsymbol{S}_{21} + \boldsymbol{S}_{21}^{T} \mathcal{K}(\boldsymbol{X}_{1}, \boldsymbol{X}_{1}) \boldsymbol{S}_{21} \right) \right\}^{1/2} \end{aligned}$$
(6)

Clearly, it still satisfies the properties in Theorem 3.5. Analogously, we define a tightened kernel MRD as follows. **Definition 3.11** (Tightened Kernel MRD). Assume  $X_1 \in \mathbb{R}^{m \times n_1}$ ,  $X_2 \in \mathbb{R}^{m \times n_2}$ ,  $S_{12} \in \mathbb{R}^{n_2 \times n_1}$ ,  $S_{21} \in \mathbb{R}^{n_1 \times n_2}$ , and  $S_F^{\leq 1} = \{ S \in \mathbb{R}^{m \times n}; \|S\|_F \leq 1, m \in \mathbb{N}^*, n \in \mathbb{N}^* \}$ , the tightened kernel MRD is defined as

$$KMRD_{t}(\boldsymbol{X}_{1}, \boldsymbol{X}_{2}) = \min_{\boldsymbol{S}_{1,2}} \sqrt{\frac{1}{2} \|\phi(\boldsymbol{X}_{1}) - \phi(\boldsymbol{X}_{2})\boldsymbol{S}_{12}\|_{F}^{2}} + \frac{1}{2} \|\phi(\boldsymbol{X}_{2}) - \phi(\boldsymbol{X}_{1})\boldsymbol{S}_{21}\|_{F}^{2}}$$

$$s.t. \ \boldsymbol{S}_{1,2} = \{\boldsymbol{S}_{12}, \boldsymbol{S}_{21}\} \subseteq \mathcal{S}_{F}^{\leq 1}$$
(7)

Similar to the simplified MRD, we can define a simplified kernel MRD.

**Definition 3.12** (Simplified KMRD). Assume  $X_1 \in \mathbb{R}^{m \times n_1}$ ,  $X_2 \in \mathbb{R}^{m \times n_2}$ ,  $S_{12} \in \mathbb{R}^{n_2 \times n_1}$ , and  $S_{21} \in \mathbb{R}^{n_1 \times n_2}$ , the simplified kernel MRD is defined as

$$\mathsf{KMRD}_s(\boldsymbol{X}_1, \boldsymbol{X}_2) = \sqrt{rac{1}{2}} \|\phi(\boldsymbol{X}_1) - \phi(\boldsymbol{X}_2)\boldsymbol{S}_{12}^*\|_F^2 + rac{1}{2} \|\phi(\boldsymbol{X}_2) - \phi(\boldsymbol{X}_1)\boldsymbol{S}_{21}^*\|_F^2$$

where  $S_{12}^* = \operatorname{argmin}_{S_{12}} \frac{1}{2} \|\phi(X_1) - \phi(X_2)S_{12}\|_F^2 + \frac{\lambda_{12}}{2} \|S_{21}\|_F^2$  and  $S_{21}^* = \operatorname{argmin}_{S_{21}} \frac{1}{2} \|\phi(X_2) - \phi(X_1)S_{21}\|_F^2 + \frac{\lambda_{21}}{2} \|S_{21}\|_F^2$ .

The simplified MRD has a closed-form solution, i.e.,  $S_{12}^* = (\mathcal{K}(X_2, X_2) + \lambda_{12}I_{n_2})^{-1}\mathcal{K}(X_2, X_1)$  and  $S_{21}^* = (\mathcal{K}(X_1, X_1) + \lambda_{21}I_{n_1})^{-1}\mathcal{K}(X_1, X_2)$ . This greatly improves the computational efficiency. Analogously, we can use the heuristic Algorithm 1 to help evaluate the kernel MRD between  $X_1$  and  $X_2$ .

Compared to the linear MRD, kernel MRD is able to handle data with more complex structures. The following provides an example of nonlinear data for which the kernel MRD archives zero value.

**Example 3.13.** Suppose the columns of  $X_1$  and  $X_2$  are generated by an  $\alpha$ -order polynomial model on a d-dimensional latent variable, meaning that they are lying on the same manifold. Let  $\mathcal{K}$  be a q-order polynomial kernel. Then the ranks of  $\phi(X_1)$  and  $\phi(X_2)$  are both no larger than  $\min\left\{\binom{d+\alpha q}{\alpha q}, \binom{m+q}{q}, n\right\}$ . Thus we can write  $\phi(X_1) = UZ_1$  and  $\phi(X_2) = UZ_2$ , where  $\operatorname{rank}(U) \leq \binom{d+\alpha q}{\alpha q}$  provided that  $n \gg m \gg d$  and  $\alpha, q$  are not too large. We have  $\phi(X_1) = \phi(X_2)S_{12}$ , where  $S_{12} = Z_2^{\top}(Z_2Z_2^{\top})^{-1}Z_1$ . It is possible that the spectral norm of  $S_{12}$  is less than or equal to 1. Similar results can be obtained for  $S_{21}$ . In this case, KMRD is zero.

### **4** Theoretical Analysis

As real data are often noisy, a reliable distance measure between distributions shouldn't be too sensitive to noise or perturbations. Therefore, in this section, we investigate the robustness of MRD to perturbations.

The following theorem shows the robustness of linear MRD to Gaussian noise.

**Theorem 4.1** (Perturbation analysis on MRD). Given  $X_1 \in \mathbb{R}^{m \times n_1}, X_2 \in \mathbb{R}^{m \times n_2}$ , let  $\tilde{X}_1 = X_1 + \Delta_1$  and  $\tilde{X}_2 = X_2 + \Delta_2$  be respectively the perturbed data of  $X_1$  and  $X_2$  where all entries of  $\Delta_1 = (e_{i,j}^{(1)})_{i \in [m], j \in [n_1]}$  and  $\Delta_2 = (e_{i,j}^{(2)})_{i \in [m], j \in [n_2]}$  are sampled from  $\mathcal{N}(0, \sigma^2)$ . Then with probability at least  $1 - e^{-t}$ , the perturbed MRD between  $\tilde{X}_1$  and  $\tilde{X}_2$  is bounded as

$$|MRD(\boldsymbol{X}_1 + \boldsymbol{\Delta}_1, \boldsymbol{X}_2 + \boldsymbol{\Delta}_2) - MRD(\boldsymbol{X}_1, \boldsymbol{X}_2)| \le 2\sigma\xi_{m, n_1, n_2}\sqrt{w_1 + w_2}$$
(8)

where  $\xi_{m,n_1,n_2} = \sqrt{m \max\{n_1,n_2\} + 2\sqrt{m \max\{n_1,n_2\}t} + 2t}$ .

To present the robustness of kernel MRD, we first show the robustness of the kernel matrix to Gaussian noises in the following lemma.

**Lemma 4.2** (Perturbation error on kernel matrix). Given  $X_1 \in \mathbb{R}^{m \times n_1}$ ,  $X_2 \in \mathbb{R}^{m \times n_2}$ , let  $\tilde{X}_1 = X_1 + \Delta_1$  and  $\tilde{X}_2 = X_2 + \Delta_2$  be respectively the perturbed data of  $X_1$  and  $X_2$  where all entries of  $\Delta_1 = (e_{i,j}^{(1)})_{i \in [m], j \in [n_1]}$  and  $\Delta_2 = (e_{i,j}^{(2)})_{i \in [m], j \in [n_2]}$  are sampled from  $\mathcal{N}(0, \sigma^2)$ . Then with the probability at least  $1 - n_1 n_2 e^{-t}$ , the perturbation error on the Gaussian kernel matrix is bounded as

$$\|\mathcal{K}(\tilde{\mathbf{X}}_{1}, \tilde{\mathbf{X}}_{2}) - \mathcal{K}(\mathbf{X}_{1}, \mathbf{X}_{2})\|_{\infty} \leq \frac{1}{r^{2}} \left[ \left( \sigma \xi_{m} + \frac{\|\mathcal{D}(\mathbf{X}_{1}, \mathbf{X}_{2})\|_{\infty}}{\sqrt{2}} \right)^{2} - \frac{\|\mathcal{D}(\mathbf{X}_{1}, \mathbf{X}_{2})\|_{\infty}^{2}}{2} \right]$$
(9)

where  $\xi_m = \sqrt{m + 2\sqrt{mt} + 2t}$ , r is the hyperparameter of the Gaussian kernel controlling the smoothness, and  $\|\mathcal{D}(\mathbf{X}_1, \mathbf{X}_2)\|_{\infty}$  is the maximum entry of the pairwise distance matrix between  $\mathbf{X}_1$  and  $\mathbf{X}_2$ .

**Theorem 4.3** (Perturbation analysis on kernel MRD). Given  $X_1 \in \mathbb{R}^{m \times n_1}$ ,  $X_2 \in \mathbb{R}^{m \times n_2}$ , let  $\tilde{X}_1 = X_1 + \Delta_1$  and  $\tilde{X}_2 = X_2 + \Delta_2$  be respectively the perturbed data of  $X_1$  and  $X_2$  where all entries of  $\Delta_1 = (e_{i,j}^{(1)})_{i \in [m], j \in [n_1]}$  and  $\Delta_2 = (e_{i,j}^{(2)})_{i \in [m], j \in [n_2]}$  are sampled from  $\mathcal{N}(0, \sigma^2)$ . Then with probability at least  $1 - (n_1 + n_2)^2 e^{-t}$ , the perturbed kernel MRD between  $\tilde{X}_1$  and  $\tilde{X}_2$  is bounded as

$$|KMRD(\boldsymbol{X}_1 + \boldsymbol{\Delta}_1, \boldsymbol{X}_2 + \boldsymbol{\Delta}_2) - KMRD(\boldsymbol{X}_1, \boldsymbol{X}_2)| \le \psi_{\varepsilon}(n_1, n_2)$$
(10)

where  $\psi_{\varepsilon}(n_1, n_2) = 2\sqrt{(w_1 + w_2)\varepsilon n_1 n_2}$ ,  $\varepsilon = \max\{\varepsilon_{11}, \varepsilon_{12}, \varepsilon_{21}, \varepsilon_{22}\}$  for  $\varepsilon_{ij} = \frac{1}{r^2} \left[ \left( \sigma \xi_m + \frac{\|\mathcal{D}(\mathbf{X}_i, \mathbf{X}_j)\|_{\infty}}{\sqrt{2}} \right)^2 - \frac{\|\mathcal{D}(\mathbf{X}_i, \mathbf{X}_j)\|_{\infty}^2}{2} \right]$ , and  $\xi_m = \sqrt{m + 2\sqrt{mt} + 2t}$ .

# 5 Applications of MRD

# 5.1 Distribution transformation

Given a dataset  $X \in \mathcal{X}$  with the empirical data distribution  $P_{\mathcal{X}}$ , it is natural to learn an approximation distribution that closely matches the data distribution, enabling efficient sampling from a standard Gaussian distribution  $\mathcal{N}(\mathbf{0}, \mathbf{I})$ . Substanial progress has been made in probabilistic generative models, such as Autoregressive models [Van Den Oord et al., 2016], RealNVP [Dinh et al., 2016], and Generative Adversarial Networks [Gulrajani et al., 2017, Arbel et al., 2018]. Here, we simply focus on a straightforward task where a neural network  $f_{\theta}$  is used to learn an approximation distribution that aligns closely with the target distribution  $P_{\mathcal{X}}$ , guided by a probability distance metric as the loss function. The details are presented in Algorithm 2.

# Algorithm 2 Distribution transformation using MRD

```
Input: \{x_i\}_{i=1}^N, MRD(\cdot, \cdot)

1: Initialization: \theta, initial generator's parameters; \alpha, initial learning rate.

2: while \theta has not converged do

3: Sample a mini-batch \{x_j\}_{j\in\mathcal{B}} \subseteq \{x_i\}_{i=1}^N

4: Sample a mini-batch \{z_j\}_{j\in[|\mathcal{B}|]} from \mathcal{N}(\mathbf{0}, \mathbf{I})

5: \{\tilde{x}_j\}_{j\in[|\mathcal{B}|]} = f(\{z_j\}_{j\in[|\mathcal{B}|]}; \theta)

6: \ell = \text{MRD}(\{x_j\}_{j\in\mathcal{B}}, \{\tilde{x}_j\}_{j\in[|\mathcal{B}|]})

7: \theta \leftarrow \theta - \alpha \cdot \frac{\partial \ell}{\partial \theta}

8: end while
```

```
Output: \theta.
```

# 5.2 Discrete distribution spectral clustering using MRD

Given a set of distributions  $\{\mu_i\}_{i \in [N]}$  in  $\mathbb{R}^m$  that can be organized into K groups  $\{C_i\}_{i \in [K]}$ , suppose  $X_i = [x_1, x_2, \dots, x_{n_i}] \in \mathbb{R}^{m \times n_i}$  are independently drawn from  $\{\mu_i\}_{i \in [N]}$ , the discrete distribution spectral clustering aims at constructing a pairwise distance matrix based on a distance metric  $d(\cdot, \cdot)$  and perform vanilla spectral clustering algorithm [Shi and Malik, 2000, Ng et al., 2001, Von Luxburg, 2007] on it to partition  $\{X_i\}_{i \in [N]}$  into K groups corresponding to  $\{C_i\}_{i \in [K]}$ , respectively [Wang et al., 2024]. Here, we present the discrete distribution spectral clustering clustering (DDSC) based on MRD in Algorithm 3.

Algorithm 3 Discrete distribution spectral clustering using MRD

```
Input: \{X_1, X_2, ..., X_N\}, MRD(\cdot, \cdot), K, \tau
  1: Initialization: D = \mathbf{0}_{N \times N}
  2: for i = 1, 2, ..., N do
              for j = i + 1, i + 2, ..., N do
  3:
                     D_{ij} = \mathsf{MRD}(\boldsymbol{X}_i, \boldsymbol{X}_j)
  4:
  5:
              end for
  6: end for
  7: \boldsymbol{D} = (\boldsymbol{D} + \boldsymbol{D}^{\top})/2
8: \boldsymbol{A} = \left[ \exp(-\gamma D_{ij}^{2'}) \right]_{N \times N} - \boldsymbol{I}_N

9: \boldsymbol{S} = \operatorname{diag}(\sum_i A_{i1}, \sum_i A_{i2}, \dots, \sum_i A_{iN})

10: \boldsymbol{L} = \boldsymbol{I}_N - \boldsymbol{S}^{-1/2} \boldsymbol{A} \boldsymbol{S}^{-1/2}
11: Eigenvalue decomposition: L = V \Lambda V^{\top}, where \lambda_1 \leq \lambda_2 \cdots \leq \lambda_N
12: V_K = [v_1, v_2, \dots, v_K]
 13: Normalize the rows of V_K to have unit \ell_2 norm.
14: Perform K-means on V_K.
Output: K clusters: C_1, \ldots, C_K.
```

# 5.3 SMRDGAN

Consider a random variable  $X \in \mathcal{X}$  with an empirical data distribution  $P_{\mathcal{X}}$  to be learned, our discriminator D processes both real and generated samples, similar to the approach used like SMMDGAN [Arbel et al., 2018]. It maps these

samples into a latent space and maximizes their Kernel MRD. Conversely, the generator G aims to minimize the Kernel MRD between the real and generated samples. Consequently, the loss function of our proposed SMRDGAN is

$$SMRD: \frac{KMRD(D(\boldsymbol{X}), D(G(\boldsymbol{Z})))}{1 + 10\mathbb{E}_{\hat{\mathbb{P}}} \|\nabla D(\boldsymbol{X})\|_{F}^{2}}$$
(11)

where  $X \sim P_X$ ,  $Z \sim P_Z$ . In particular, the denominator incorporates gradient and smooth penalties on  $\phi \circ D$ , as proposed by Arbel et al. [2018], to enforce the necessary constraint for kernel-based IPM loss.

#### 5.4 Domain adaptation

In unsupervised domain adaptation, we are given a source domain  $\mathcal{D}_s = \{(\boldsymbol{x}_s^s, y_i^s)\}_{i=1}^{n_s}$  with  $n_s$  labeled examples and a target domain  $\mathcal{D}_t = \{\boldsymbol{x}_j^t\}_{j=1}^{n_t}$  with  $n_t$  unlabeled examples. The source domain and target domain are characterized by probability measures  $p_s(\boldsymbol{x})$  and  $q_t(\boldsymbol{x})$  which typically differ due to the domain shift. Let  $f_\theta : \mathcal{X} \to \mathcal{Z}$  denote the feature extractor (*e.g.*, ResNet-50), which maps input samples to a feature space  $\mathcal{Z}$ . The resulting feature distributions are denoted as  $p_s^f = f_\theta \# p_s$  and  $p_t^f = f_\theta \# p_t$  where  $f_\theta \#$  denote the pushforward measure induced by the feature extractor. The objective of feature alignment is to minimize the divergence between the source and target domains, *i.e.*,  $\min_f d(p_s^f, p_t^f)$  where  $d(\cdot, \cdot)$  is a suitable divergence measure (*e.g.*, MRD). For image classification tasks on the unlabeled target domain, this objective is typically combined with a cross-entropy loss (classification loss) on the labeled source domain. It can be formalized by

$$\min_{\theta} \frac{1}{n_s} \sum_{i=1}^{n_s} J(f_{\theta}(\boldsymbol{x}_i^s), y_i^s) + \lambda \text{MRD}(\{\boldsymbol{x}_j^s\}_{j=1}^{n_s}, \{\boldsymbol{x}_j^t\}_{j=1}^{n_t})$$
(12)

where  $J(\cdot, \cdot)$  is the classification loss function, and  $\lambda \in \mathbb{R}_{++}$  is the trade-off parameter that balance the classification loss and the domain adaptation loss.

# 6 Numerical results

#### 6.1 Distribution transformation

We compared the discriminative utility of our MRD on synthetic distributions against other distances including Wasserstein distance, Sinkhorn distance, and MMD. Specifically, we used these distances as loss functions in a multilayer perceptron (MLP) to transform a 2D Gaussian distribution into various synthetic target distributions. Details of experimental setup are provided in Appendix A.2.

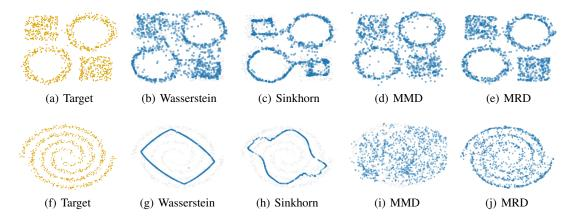


Figure 2: Distribution transformation on a toy example

As shown in Figure 2, our proposed MRD outperforms all other distances on the first target distribution that consists of two squares and two circles. However, in the spiral dataset, both the optimal transport distance and the Sinkhorn distance fail to serve as effective loss functions for transforming Gaussian noise into the target distribution. Similarly, MMD did not produce satisfactory results. In contrast, our MRD performed well on this non-convex data distribution, which demonstrated its potential for better capturing and leveraging the manifold properties of complex data.

### 6.2 Text clustering

We checked the utility of our proposed MRD for text clustering on three widely-used text datasets including BBC News, the domain-specific BBC Sports, and a subset of Reuters. Details of them can be found in Appendices A.1 and A.2. Additionally, we compared our method against existing approaches. Specifically, Ye et al. [2017] and Huang et al. [2021] introduced fast D2 clustering and PD2 clustering, respectively, while Wang et al. [2024] explored the performance of various distances (*i.e.*, Wasserstein distance, Sinkhorn distance, MMD) in DDSC. The latter also proposed using linear optimal transport to construct affinity matrices on large datasets.

	BBC-Sp	orts abstr.	BBCNe	ws abstr.	Reuters	Subsets	Averag	e Score
Methods	AMI	ARI	AMI	ARI	AMI	ARI	AMI	ARI
K-means	0.3408	0.3213	0.5328	0.4950	0.4783	0.4287	0.4506	0.4150
K-means*	0.4276	-	0.3877	-	0.4627	-	0.4260	-
SC	0.3646	0.2749	0.4891	0.4659	0.3955	0.3265	0.4164	0.3558
D2	0.6234	0.4665	0.6111	0.5572	0.4244	0.3966	0.5530	0.4734
D2*	0.6510	-	0.6095	-	0.4200	-	0.5602	-
PD2	0.6300	0.4680	0.6822	0.6736	0.4958	0.3909	0.6027	0.5108
PD2*	0.6892	-	0.6557	-	0.4713	-	0.6054	-
DDSC <sub>MMD</sub>	0.6724	0.5399	0.7108	0.6479	0.5803	0.5105	0.6545	0.5661
<b>DDSC</b> <sub>Sinkhorn</sub>	0.7855	0.7514	0.7579	0.7642	0.6096	0.5457	0.7177	0.6871
DDSC <sub>W</sub>	0.7755	0.7424	0.7549	0.7585	0.6096	0.5457	0.7133	0.6802
DDSC <sub>LOT</sub>	0.7150	0.6712	0.7265	0.7499	0.5290	0.4325	0.6580	0.6129
DDSC <sub>MRD</sub>	0.7668	0.8078	0.7777	0.7795	0.6385	0.6324	0.7277	0.7399

Table 1: Clustering results on real text datasets

From Table 1, one can easily observe that DDSC-class methods consistently outperform other approaches, such as like K-means, spectral clustering, PD2. Notably, our proposed MRD further enhances the performance of DDSC with significant improvements observed from the Adjusted Rand Index (ARI).

#### 6.3 Image generation

We evaluated the effectiveness of SMRDGAN on the image generation task and compared it with baselines, including SMMDGAN [Arbel et al., 2018] and WGAN-GP [Gulrajani et al., 2017]. More details about the experimental setup can be found in Appendix A.2. Figure 3 showcases sample images generated by three GAN models. Additionally, we report the inception score and FID metrics in Table 2 for all three models on the MNIST, Fashion-MNIST, CIFAR10, and CelebA datasets. More generated samples of MNIST and Fashion-MNIST can be found in Appendix A.4.

Table 2: Mean (Standard deviation) of score estimators, based on 10000 samples from each model

Method	MNIST IS ↑	$\mathrm{FID}\downarrow$	Fashion-MI IS ↑	NIST FID↓	CIFAR10 IS ↑	$FID\downarrow$	CelebA IS ↑	$FID\downarrow$
WGAN-GP SMMDGAN SMRDGAN	$2.1\pm0.0$	$7.7\pm0.4$	$3.9\pm0.1$	$\begin{array}{c} 24.3 \pm 1.0 \\ 22.7 \pm 0.7 \\ \textbf{16.9} \pm \textbf{0.8} \end{array}$	0.1 - 0.1	$57.6 \pm 1.7$	$2.5\pm0.0$	$37.6\pm3.0$

From Table 2, it is evident that our SMRDGAN consistently outperforms both SMMDGAN and WGAN-GP in most cases across three benchmark datasets. Moreover, the proposed SMRDGAN achieved comparable performance to the existing models on MNIST, Fashion-MNIST, and CelebA in terms of the inception score. These results highlight that our proposed MRD serves as a robust alternative to optimal transport distances and MMD for IPM-based GAN models. As our focus is on evaluating the effectiveness of MRD, MMD, and OT distances, we did not include comparisons between SMRDGAN and diffusion models. More work may be done in the future.

#### 6.4 Domain adaptation

We evaluated the utility of MRD as a matching measure for feature alignment in domain adaptation on Office-31 classification. The details of the experimental setup can be found in Appendix A. We present the classification result in




Figure 3: Samples from WGAN-GP, SMMDGAN, and our SMRDGAN. Top:  $32 \times 32$  CIFAR-10; bottom:  $64 \times 64$  CelebA.

Table 3. It can be found that all metrics take themself into effect in such a standard task. Our MRD outperforms all compared metrics, especially significantly for  $A \to W$  and  $A \to D$ . It is well known that the other four transfer tasks including  $W \to A, D \to A, D \to W, W \to D$  are more challenging, but MRD is comparable to those metrics in these tasks. In total, our MRD is more powerful in such transfer learning tasks.

Table 3: Accuracy on Office-31 of unsupervised domain adaptation with different metrics

	Source only	Wasserstein	Sinkhorn	MMD	MRD
$A \to W$	$0.7996 \pm 0.0048$	$0.9009 \pm 0.0055$	$0.9152 \pm 0.0045$	$0.8765 \pm 0.0057$	$0.9187 \pm 0.0028$
$W \to A$	$0.6753 \pm 0.0022$	$0.7235 \pm 0.0051$	$0.7184 \pm 0.0034$	$0.7042 \pm 0.0042$	$\textbf{0.7395} \pm 0.0039$
$A \to D$	$0.8301 \pm 0.0082$	$0.8622 \pm 0.0058$	$0.8618 \pm 0.0074$	$0.8588 \pm 0.0038$	$0.9102 \pm 0.0039$
$D \to A$	$0.6743 \pm 0.0037$	$0.7108 \pm 0.0058$	$0.7029 \pm 0.0086$	$0.6960 \pm 0.0035$	$\textbf{0.7498} \pm 0.0062$
$D \to W$	$0.9823 \pm 0.0017$	$0.9493 \pm 0.0052$	$0.9541 \pm 0.0048$	$0.9800 \pm 0.0023$	$\textbf{0.9870} \pm 0.0016$
$W \to D$	$0.9986 \pm 0.0017$	$0.9954 \pm 0.0014$	$0.9960 \pm 0.0023$	$0.9974 \pm 0.0010$	$\textbf{1.0000} \pm 0.0000$
Average	$  0.8267 \pm 0.0020$	$0.8570 \pm 0.0025$	$0.8581 \pm 0.0020$	$0.8521 \pm 0.0018$	$0.8842 \pm 0.0015$

# 7 Conclusion

This work proposed a novel distance measure called MRD between two distributions. As constrained optimization is costly, we proposed tightened MRD, simplified MRD, and a heuristic algorithm for MRD, which is more efficient than the CVX solver. We also present kernel versions of MRD such as simplified KMRD that is able to hand data with nonlinear structures. We studied the robustness of MRDs theoretically. The experiments of distribution transformation

on synthetic data, discrete distribution clustering, generative modeling, and domain adaptation demonstrated the effectiveness of our method in comparison to the baselines.

#### Acknowledgments

This work was supported by the National Natural Science Foundation of China under Grant No.62376236. The authors declare that they have no known competing financial interests or personal relationships that could have appeared to influence the work reported in this paper.

# References

- Lenaic Chizat, Pierre Roussillon, Flavien Léger, François-Xavier Vialard, and Gabriel Peyré. Faster wasserstein distance estimation with the sinkhorn divergence. *Advances in Neural Information Processing Systems*, 33:2257–2269, 2020.
- Ilya O Tolstikhin, Bharath K Sriperumbudur, and Bernhard Schölkopf. Minimax estimation of maximum mean discrepancy with radial kernels. Advances in Neural Information Processing Systems, 29, 2016.
- Martin Arjovsky, Soumith Chintala, and Léon Bottou. Wasserstein generative adversarial networks. In *International conference on machine learning*, pages 214–223. PMLR, 2017.
- Titouan Vayer and Rémi Gribonval. Controlling wasserstein distances by kernel norms with application to compressive statistical learning. *Journal of Machine Learning Research*, 24(149):1–51, 2023.
- Liu Yang and Rong Jin. Distance metric learning: A comprehensive survey. Michigan State University, 2(2):4, 2006.
- Ulrike Von Luxburg. A tutorial on spectral clustering. Statistics and computing, 17:395–416, 2007.
- Laurens Van der Maaten and Geoffrey Hinton. Visualizing data using t-sne. *Journal of machine learning research*, 9 (11), 2008.
- Brian Kulis et al. Metric learning: A survey. Foundations and Trends® in Machine Learning, 5(4):287–364, 2013.
- Mahmut Kaya and Hasan Şakir Bilge. Deep metric learning: A survey. Symmetry, 11(9):1066, 2019.
- Solomon Kullback and Richard A Leibler. On information and sufficiency. *The annals of mathematical statistics*, 22(1): 79–86, 1951.
- Ayanendranath Basu, Ian R Harris, Nils L Hjort, and MC Jones. Robust and efficient estimation by minimising a density power divergence. *Biometrika*, 85(3):549–559, 1998.
- Mark S Pinsker. Information and information stability of random variables and processes. Holden-Day, 1964.
- Jean Feydy, Thibault Séjourné, François-Xavier Vialard, Shun-ichi Amari, Alain Trouvé, and Gabriel Peyré. Interpolating between optimal transport and mmd using sinkhorn divergences. In *The 22nd International Conference on Artificial Intelligence and Statistics*, pages 2681–2690. PMLR, 2019.
- Cédric Villani et al. Optimal transport: old and new, volume 338. Springer, 2009.
- Marco Cuturi. Sinkhorn distances: Lightspeed computation of optimal transport. Advances in neural information processing systems, 26, 2013.
- Arthur Gretton, Karsten Borgwardt, Malte Rasch, Bernhard Schölkopf, and Alex Smola. A kernel method for the two-sample-problem. *Advances in neural information processing systems*, 19, 2006.
- Arthur Gretton, Karsten M Borgwardt, Malte J Rasch, Bernhard Schölkopf, and Alexander Smola. A kernel two-sample test. *The Journal of Machine Learning Research*, 13(1):723–773, 2012.
- Thibault Modeste and Clément Dombry. Characterization of translation invariant mmd on rd and connections with wasserstein distances. *Journal of Machine Learning Research*, 25(237):1–39, 2024.
- Rohit Agrawal and Thibaut Horel. Optimal bounds between f-divergences and integral probability metrics. *Journal of Machine Learning Research*, 22(128):1–59, 2021.
- Antonin Schrab, Ilmun Kim, Mélisande Albert, Béatrice Laurent, Benjamin Guedj, and Arthur Gretton. Mmd aggregated two-sample test. *Journal of Machine Learning Research*, 24(194):1–81, 2023.
- Leonid V Kantorovich. Mathematical methods of organizing and planning production. *Management science*, 6(4): 366–422, 1960.
- Yossi Rubner, Carlo Tomasi, and Leonidas J Guibas. The earth mover's distance as a metric for image retrieval. *International journal of computer vision*, 40:99–121, 2000.
- Martial Agueh and Guillaume Carlier. Barycenters in the wasserstein space. *SIAM Journal on Mathematical Analysis*, 43(2):904–924, 2011.

- Ishaan Gulrajani, Faruk Ahmed, Martin Arjovsky, Vincent Dumoulin, and Aaron C Courville. Improved training of wasserstein gans. *Advances in neural information processing systems*, 30, 2017.
- Doron Haviv, Russell Zhang Kunes, Thomas Dougherty, Cassandra Burdziak, Tal Nawy, Anna Gilbert, and Dana Pe'Er. Wasserstein wormhole: Scalable optimal transport distance with transformers. *ArXiv*, pages arXiv–2404, 2024.
- Aude Genevay, Lénaic Chizat, Francis Bach, Marco Cuturi, and Gabriel Peyré. Sample complexity of sinkhorn divergences. In *The 22nd international conference on artificial intelligence and statistics*, pages 1574–1583. PMLR, 2019.
- Jason Altschuler, Jonathan Niles-Weed, and Philippe Rigollet. Near-linear time approximation algorithms for optimal transport via sinkhorn iteration. *Advances in neural information processing systems*, 30, 2017.
- Aude Genevay, Gabriel Peyré, and Marco Cuturi. Learning generative models with sinkhorn divergences. In International Conference on Artificial Intelligence and Statistics, pages 1608–1617. PMLR, 2018.
- Gintare Karolina Dziugaite, Daniel M Roy, and Zoubin Ghahramani. Training generative neural networks via maximum mean discrepancy optimization. *arXiv preprint arXiv:1505.03906*, 2015.
- Zixiao Wang, Dong Qiao, and Jicong Fan. Spectral clustering for discrete distributions. *arXiv preprint arXiv:2401.13913*, 2024.
- Chun-Liang Li, Wei-Cheng Chang, Yu Cheng, Yiming Yang, and Barnabás Póczos. Mmd gan: Towards deeper understanding of moment matching network. Advances in neural information processing systems, 30, 2017.
- Mikołaj Bińkowski, Danica J Sutherland, Michael Arbel, and Arthur Gretton. Demystifying mmd gans. arXiv preprint arXiv:1801.01401, 2018.
- Michael Arbel, Danica J Sutherland, Mikołaj Bińkowski, and Arthur Gretton. On gradient regularizers for mmd gans. *Advances in neural information processing systems*, 31, 2018.
- Mahsa Baktashmotlagh, Mehrtash Har, Mathieu Salzmann, et al. Distribution-matching embedding for visual domain adaptation. *Journal of Machine Learning Research*, 17(108):1–30, 2016.
- Victor M Panaretos and Yoav Zemel. Statistical aspects of wasserstein distances. Annual review of statistics and its application, 6:405–431, 2019.
- François-Pierre Paty and Marco Cuturi. Subspace robust wasserstein distances. In International conference on machine learning, pages 5072–5081. PMLR, 2019.
- Khai Nguyen, Tongzheng Ren, Huy Nguyen, Litu Rout, Tan Nguyen, and Nhat Ho. Hierarchical sliced wasserstein distance. *arXiv preprint arXiv:2209.13570*, 2022.
- Nicolas Bonneel, Julien Rabin, Gabriel Peyré, and Hanspeter Pfister. Sliced and radon wasserstein barycenters of measures. *Journal of Mathematical Imaging and Vision*, 51:22–45, 2015.
- Soheil Kolouri, Kimia Nadjahi, Umut Simsekli, Roland Badeau, and Gustavo Rohde. Generalized sliced wasserstein distances. *Advances in neural information processing systems*, 32, 2019.
- Shoaib Bin Masud, Matthew Werenski, James M Murphy, and Shuchin Aeron. Multivariate soft rank via entropyregularized optimal transport: Sample efficiency and generative modeling. *Journal of Machine Learning Research*, 24(160):1–65, 2023.
- Shai Ben-David, John Blitzer, Koby Crammer, and Fernando Pereira. Analysis of representations for domain adaptation. *Advances in neural information processing systems*, 19, 2006.
- Nicolas Courty, Rémi Flamary, Devis Tuia, and Alain Rakotomamonjy. Optimal transport for domain adaptation. *IEEE transactions on pattern analysis and machine intelligence*, 39(9):1853–1865, 2016.
- Karl Weiss, Taghi M Khoshgoftaar, and DingDing Wang. A survey of transfer learning. *Journal of Big data*, 3:1–40, 2016.
- Jian Shen, Yanru Qu, Weinan Zhang, and Yong Yu. Wasserstein distance guided representation learning for domain adaptation. In Proceedings of the Thirty-Second AAAI Conference on Artificial Intelligence and Thirtieth Innovative Applications of Artificial Intelligence Conference and Eighth AAAI Symposium on Educational Advances in Artificial Intelligence, AAAI'18/IAAI'18/EAAI'18. AAAI Press, 2018. ISBN 978-1-57735-800-8.
- Jia Li and James Z. Wang. Real-time computerized annotation of pictures. IEEE Transactions on Pattern Analysis and Machine Intelligence, 30(6):985–1002, June 2008. ISSN 1939-3539. doi:10.1109/TPAMI.2007.70847.
- Jianbo Ye, Panruo Wu, James Z Wang, and Jia Li. Fast discrete distribution clustering using wasserstein barycenter with sparse support. *IEEE Transactions on Signal Processing*, 65(9):2317–2332, 2017.

- Benson Chen, Gary Bécigneul, Octavian-Eugen Ganea, Regina Barzilay, and Tommi Jaakkola. Optimal transport graph neural networks. *arXiv preprint arXiv:2006.04804*, 2020.
- Yan Sun and Jicong Fan. MMD graph kernel: Effective metric learning for graphs via maximum mean discrepancy. In *The Twelfth International Conference on Learning Representations*, 2024. URL https://openreview.net/forum?id=GZ6AcZwA8r.
- Xichen Sun, Liwei Wang, and Jufu Feng. Further results on the subspace distance. *Pattern recognition*, 40(1):328–329, 2007.
- Ke Ye and Lek-Heng Lim. Schubert varieties and distances between subspaces of different dimensions. SIAM Journal on Matrix Analysis and Applications, 37(3):1176–1197, 2016.
- Ji Hun Ham, Daniel D Lee, and Lawrence K Saul. Learning high dimensional correspondences from low dimensional manifolds. In *International Conference on Machine Learning*, 2003.
- Chang Wang and Sridhar Mahadevan. Manifold alignment without correspondence. In IJCAI, volume 2, page 3, 2009.
- Aaron Van Den Oord, Sander Dieleman, Heiga Zen, Karen Simonyan, Oriol Vinyals, Alex Graves, Nal Kalchbrenner, Andrew Senior, Koray Kavukcuoglu, et al. Wavenet: A generative model for raw audio. arXiv preprint arXiv:1609.03499, 12, 2016.
- Laurent Dinh, Jascha Sohl-Dickstein, and Samy Bengio. Density estimation using real nvp. arXiv preprint arXiv:1605.08803, 2016.
- Jianbo Shi and Jitendra Malik. Normalized cuts and image segmentation. *IEEE Transactions on pattern analysis and machine intelligence*, 22(8):888–905, 2000.
- Andrew Ng, Michael Jordan, and Yair Weiss. On spectral clustering: Analysis and an algorithm. In T. Dietterich, S. Becker, and Z. Ghahramani, editors, *Advances in Neural Information Processing Systems*, volume 14. MIT Press, 2001.
- Minhui Huang, Shiqian Ma, and Lifeng Lai. Projection robust wasserstein barycenters. In International Conference on Machine Learning, pages 4456–4465. PMLR, 2021.
- Derek Greene and Pádraig Cunningham. Practical solutions to the problem of diagonal dominance in kernel document clustering. In *Proc. 23rd International Conference on Machine learning (ICML'06)*, pages 377–384. ACM Press, 2006.
- David Lewis. Reuters-21578 Text Categorization Collection. UCI Machine Learning Repository, 1987. DOI: https://doi.org/10.24432/C52G6M.
- Yann LeCun, Léon Bottou, Yoshua Bengio, and Patrick Haffner. Gradient-based learning applied to document recognition. *Proceedings of the IEEE*, 86(11):2278–2324, 1998.
- Han Xiao, Kashif Rasul, and Roland Vollgraf. Fashion-mnist: a novel image dataset for benchmarking machine learning algorithms. *arXiv preprint arXiv:1708.07747*, 2017.
- Alex Krizhevsky, Geoffrey Hinton, et al. Learning multiple layers of features from tiny images. 2009.
- Ziwei Liu, Ping Luo, Xiaogang Wang, and Xiaoou Tang. Deep learning face attributes in the wild. In *Proceedings of International Conference on Computer Vision (ICCV)*, December 2015.
- Kate Saenko, Brian Kulis, Mario Fritz, and Trevor Darrell. Adapting visual category models to new domains. In Computer Vision–ECCV 2010: 11th European Conference on Computer Vision, Heraklion, Crete, Greece, September 5-11, 2010, Proceedings, Part IV 11, pages 213–226. Springer, 2010.
- Jindong Wang et al. Everything about transfer learning and domain adapation. http://transferlearning.xyz.
- Mingsheng Long, Yue Cao, Jianmin Wang, and Michael Jordan. Learning transferable features with deep adaptation networks. In *International conference on machine learning*, pages 97–105. PMLR, 2015.
- Yongchun Zhu, Fuzhen Zhuang, Jindong Wang, Guolin Ke, Jingwu Chen, Jiang Bian, Hui Xiong, and Qing He. Deep subdomain adaptation network for image classification. *IEEE transactions on neural networks and learning systems*, 32(4):1713–1722, 2020.
- Mingsheng Long, Han Zhu, Jianmin Wang, and Michael I Jordan. Deep transfer learning with joint adaptation networks. In *International conference on machine learning*, pages 2208–2217. PMLR, 2017.
- Martin Heusel, Hubert Ramsauer, Thomas Unterthiner, Bernhard Nessler, and Sepp Hochreiter. Gans trained by a two time-scale update rule converge to a local nash equilibrium. *Advances in neural information processing systems*, 30, 2017.
- William A Falcon. Pytorch lightning. GitHub, 3, 2019.

Beatrice Laurent and Pascal Massart. Adaptive estimation of a quadratic functional by model selection. *Annals of statistics*, pages 1302–1338, 2000.

# A More details on numerical experiments

#### A.1 Datasets

Synthetic datasets are used to intuitively show the effectiveness of the proposed method. The first dataset consists of some simple convex polygons: two circles and two squares. Assume that we sample N points and that each polygon includes n = N/4 points, this dataset can be generated as follows.

- Step 1: Sample  $\theta \in \mathbb{R}^{n \times 1}$  from Uniform(0, 1), set  $c = 2\pi \theta$ , and generate the lower-left circle by  $\mathbb{R}^{n \times 2} \ni X_1 = (r \cos(c) + e, r \sin(c) + e')$  where  $e, e' \in \mathbb{R}^{n \times 1}$  are sampled from  $\mathcal{N}(0, 0.01)$ ;
- Step 2: Sample  $\theta \in \mathbb{R}^{n \times 1}$  from Uniform(0, 1), set  $c = 2\pi\theta$ , and generate the upper-right circle by  $\mathbb{R}^{n \times 2} \ni X_2 = (r \cos(c) + 2 + e, r \sin(c) + 2 + e')$  where  $e, e' \in \mathbb{R}^{n \times 1}$  are sampled from  $\mathcal{N}(0, 0.01)$ ;
- Step 3: Sample  $\boldsymbol{x}, \boldsymbol{x}' \in \mathbb{R}^{n \times 2}$  from Uniform(0, 1) and generate the lower-right square by  $\mathbb{R}^{n \times 2} \ni \boldsymbol{X}_3 = (1.5\boldsymbol{x} + 1.5, 1.5\boldsymbol{x}' 1);$
- Step 4: Sample  $x, x' \in \mathbb{R}^{n \times 2}$  from Uniform(0, 1) and generate the upper-left square by  $\mathbb{R}^{n \times 2} \ni X_4 = (1.5x 1, 1.5x' + 1.5);$

The second one is a spiral dataset. Assume that we sample N points and that each spiral curve has n = N/2 points, it can be generated by

- Step 1: Sample  $\theta \in \mathbb{R}^{n \times 1}$  from Uniform(0, 1) and set  $c = 4\pi \sqrt{\theta}$ ;
- Step 2: Calculate  $r_1 = 2c + \pi$  and generate one of the spiral curves by  $X_1 = (r_1 \cos(c) + e, r_1 \sin(c) + e')$ where  $e, e' \in \mathbb{R}^{n \times 1}$  are sampled from  $\mathcal{N}(0, 0.64)$ ;
- Step 3: Calculate  $r_2 = -2c \pi$  and generate the other spiral curve by  $X_2 = (r_2 \cos(c) + e, r_2 \sin(c) + e')$ where  $e, e' \in \mathbb{R}^{n \times 1}$  are sampled from  $\mathcal{N}(0, 0.64)$ ;

**BBC** News abstract dataset is created by concatenating the title and the first sentence of news posts from BBC News [Greene and Cunningham, 2006] comprised of 2225 articles, each labeled under one of 5 categories: business, entertainment, politics, sport or tech. For each article, we retain the first 16 high-frequency words, each of which is converted into a 300-dimensional vector by some natural language processing tools (*e.g.*, NLTK, and Gensim).

**BBC Sports abstract dataset** is a domain-specific dataset [Greene and Cunningham, 2006] that consists of 737 documents with 5 classes and also comes from BBC and is similarly constructed as the BBC News abstract dataset.

**Reuters subset** is a 5-class subset of the Reuters from Reuters financial news services [Lewis, 1987]. We preprocess it as the BBC News abstract dataset.

**MNIST, Fashion-MNIST, CIFAR10, and CelebA** are the common datasets for machine learning tasks [LeCun et al., 1998, Xiao et al., 2017, Krizhevsky et al., 2009, Liu et al., 2015].

**Office-31** is a computer vision classification dataset with 31 classes from Saenko et al. [2010] with images from three domains: amazon (A), webcam (W), and dslr (D). It is a *de facto* standard for domain adaptation algorithms in computer vision. Amazon, the largest domain, is a composition of 2817 images. Webcam and dslr have 795 and 498 images, respectively.

#### A.2 Experimental setup

**Distribution transformation** is based on two synthetic datasets, each with 1024 data points. We use a multilayer perceptron (MLP) to transform a 2-D Gaussian distribution into the synthetic target distributions. This MLP consists of four fully connected linear layers, each followed by the hyperbolic tangent activation function except the last one. That is, the MLP has the structure: Linear $(2, nz) \rightarrow \text{Tanh} \rightarrow \text{Linear}(nz, nz) \rightarrow \text{Tanh} \rightarrow \text{Linear}(nz, nz) \rightarrow \text{Tanh} \rightarrow \text{Linear}(nz, nz)$ . In experiment, we set nz = 255 to ensure MLP has enough capacity for all compared metrics.

**Text clustering** is based on three text datasets: BBC News abstract dataset, BBC Sports abstract dataset, and Reuters subset. We perform DDSC on those text datasets. As described in Algorithm 3, the computation of Gaussian kernel occurs in both MRD and spectral clustering. We adaptively estimate the bandwidth  $\sigma$  by averaging all entries of the

pairwise distance matrix in both scenarios. That is, we do not have to fine-tune those hyperparameters for improving the performance of DDSC. The results of other methods are directly referenced from Wang et al. [2024].

**Image generation** is based on four image datasets: MNIST, Fashion-MNIST, CIFAR-10, and CelebA. For MNIST, Fashion-MNIST, and CIFAR-10, we used a 4-layer DCGAN discriminator and a 6-layer ResNet generator. For CelebA, we used a 5-layer DCGAN discriminator and a 8-layer ResNet generator (See A.5). The input codes for the generator are drawn from a standard Gaussian  $\mathcal{N}(\mathbf{0}, \mathbf{I}_{128})$ . The output dimension of the discriminators across all GAN models was set to 1. All models were trained for 10,000 generator updates on a single GPU, using a batch size of 128 and 5 critic updates per generator step. The initial learning rate was set to 0.0001 for all datasets. As in previous literature, we used Adam optimizer with  $\beta_1 = 0.5$  and  $\beta_2 = 0.9$ .

**Domain adaptation** is based on Office-31. We adopt the unified transfer learning framework developed by Wang et al., which leverages a pretrained ResNet50 as the backbone and employs an MLP classifier for unsupervised domain adaptation. This framework is standard in deep transfer learning [Long et al., 2015, Zhu et al., 2020, Long et al., 2017]. For a fair comparison, we integrated MMD, Wasserstein distance, Sinkhorn distance, and our proposed MRD into their Python loss function module. Additionally, we enhance our MRD using a multi-kernel technique, following the approach outlined in Long et al. [2015]. Consistent with prior work, we evaluate performance across six common transfer tasks:  $A \rightarrow W$ ,  $W \rightarrow A$ ,  $A \rightarrow D$ ,  $D \rightarrow A$ ,  $D \rightarrow W$ , and  $W \rightarrow D$ . To ensure optimal performance, we fine-tuned the trade-off parameter  $\lambda$  for all four distances.

### A.3 Evaluation metrics

**Fréchet inception distance (FID)** is a common metric to assess the quality of images generated by a generative model, like a generative adversarial network (GAN) [Heusel et al., 2017]. Given a collection of real images  $(N_1, C, H, W)$  and another collection of fake images  $(N_2, C, H, W)$ , the FID score between them is computed as follows.

- Step 1: transform all the images to the shape of (3, 299, 299) which is required as the standard input of the inception v3;
- Step 2: feed the collection of real images (*resp.*, fake images) into inception v3 so as to get the corresponding collection of feature vectors (N<sub>1</sub>, 2048) (*resp.*, (N<sub>2</sub>, 2048));
- Step 3: compute  $\mu_1$  (*resp.*,  $\mu_2$ ) as the feature-wise mean of the feature vectors of real images (*resp.*, fake images) and also calculate  $C_1$  and  $C_2$  the covariance matrix for those two collections of feature vectors;
- Step 4: Calculate the FID score between two collections of feature vectors

$$d^{2} = \|\boldsymbol{\mu}_{1} - \boldsymbol{\mu}_{2}\|_{2}^{2} + \operatorname{Tr}\left(\boldsymbol{C}_{1} + \boldsymbol{C}_{2} - 2(\boldsymbol{C}_{1}\boldsymbol{C}_{2})^{1/2}\right)$$

In our image generative task, we use the test sets from MNIST, Fashion-MNIST, CIFAR10, and CelebA as collections of real images. The generator produces an equal number of fake images, forming a corresponding collection of generated images. Then, we calculate the FID score between the real and generated image sets, assessing the performance of the generator. For this computation, we employed the TorchMetrics library [Falcon, 2019].

### A.4 More generated samples

We presented more samples generated by WGAN-GP, SMMDGAN, and our SMRDGAN trained on MNIST and Fashion-MNIST in Figure 4.

### A.5 Network architectures

For the image generation tasks on CelebA, we used the following network architectures. For MNIST, Fashion-MNIST, and CIFAR-10, we simplify those two network architectures accordingly.

It is worth noting that batch normalization is not employed in the discriminator of WGAN-GP [Gulrajani et al., 2017], whereas SMMDGAN in Arbel et al. [2018] utilizes spectral normalization to its convolutional layers. In our proposed SMRDGAN, we incorporate batch normalization on the top of convolutional layers, preceding the Leaky ReLU activation. These strategies are thoughtfully considered to enhance the performance of their respective models.

# **B Proof for Lemma 3.2**

*Proof.* Assume  $S_1, S_2 \in S_2^{\leq 1}$ , and  $\lambda \in [0, 1]$ , let  $S = \lambda S_1 + (1 - \lambda)S_2$ , then it has




Figure 4: Samples from WGAN-GP, SMMDGAN, and our SMRDGAN. Top:  $32 \times 32$  MNIST; bottom:  $32 \times 32$  Fashion-MNIST. Table 4: ResNet Generator

Layer Type	Kernel Size	Stride	Padding	<b>Output Channels</b>	Output Shape
Input	_	_	_	-	128
Unflatten	_	_	_	128	$128 \times 1 \times 1$
Deconv 1	$4 \times 4$	1	0	512	$512 \times 4 \times 4$
Residual Block 1	$4 \times 4$	2	1	256	$256 \times 8 \times 8$
Residual Block 2	$4 \times 4$	2	1	128	$128 \times 16 \times 16$
Residual Block 3	$4 \times 4$	2	1	64	$64 \times 32 \times 32$
Deconv 2	$4 \times 4$	2	1	3	$3\times 64\times 64$

Table 5: DCGAN Discriminator

Layer Type	Kernel Size	Stride	Padding	<b>Output Channels</b>	Output Shape
Input	_	_	_	3	$3 \times 64 \times 64$
Conv 1	$4 \times 4$	2	1	64	$64 \times 32 \times 32$
Conv 2	$4 \times 4$	2	1	128	$128 \times 16 \times 16$
Conv 3	$4 \times 4$	2	1	256	$256 \times 8 \times 8$
Conv 4	$4 \times 4$	2	1	512	$512 \times 4 \times 4$
Conv 5	$4 \times 4$	1	0	ndod	$ndod \times 1 \times 1$
Flatten	_	_	-	-	ndod

$$\|\boldsymbol{S}\|_{2} = \|\lambda \boldsymbol{S}_{1} + (1-\lambda)\boldsymbol{S}_{2}\|_{2} \\ \leq \lambda \|\boldsymbol{S}_{1}\|_{2} + (1-\lambda)\|\boldsymbol{S}_{2}\|_{2} \\ \leq 1$$
(13)

# C Proof for Lemma 3.3

*Proof.* Since the feasible set is convex, we only need to show that the objective function is convex. Consider the objective function as  $f(\mathbf{X} = \mathbf{X}) = f(\mathbf{X} = \mathbf{X})$ 

$$g(\mathbf{S}_{12}, \mathbf{S}_{21}) = f(\mathbf{X}_1, \mathbf{X}_2)$$
  
=  $\sqrt{w_1 \|\mathbf{X}_1 - \mathbf{X}_2 \mathbf{S}_{12}\|_F^2 + w_2 \|\mathbf{X}_2 - \mathbf{X}_1 \mathbf{S}_{21}\|_F^2}$  (14)

$$g(\mathbf{S}_{12}, \mathbf{S}_{21}) = \sqrt{\|[\sqrt{w_1}(\mathbf{X}_1 - \mathbf{X}_2 \mathbf{S}_{12}), \sqrt{w_2}(\mathbf{X}_2 - \mathbf{X}_1 \mathbf{S}_{21})]\|_F^2} \\ = \|[\sqrt{w_1}(\mathbf{X}_1 - \mathbf{X}_2 \mathbf{S}_{12}), \sqrt{w_2}(\mathbf{X}_2 - \mathbf{X}_1 \mathbf{S}_{21})]\|_F \\ = \|[\sqrt{w_1}\mathbf{X}_1, \sqrt{w_2}\mathbf{X}_2] - [\sqrt{w_1}\mathbf{X}_2 \mathbf{S}_{12}, \sqrt{w_2}\mathbf{X}_1 \mathbf{S}_{21}]\|_F \\ = \left\|[\sqrt{w_1}\mathbf{X}_1, \sqrt{w_2}\mathbf{X}_2] - [\sqrt{w_1}\mathbf{X}_2, \sqrt{w_2}\mathbf{X}_1] \begin{bmatrix} \mathbf{S}_{12} & \mathbf{O} \\ \mathbf{O} & \mathbf{S}_{21} \end{bmatrix} \right\|_F$$
(15)

Thus, we have

$$g(\lambda \mathbf{S}_{12} + (1-\lambda)\mathbf{S}'_{12}, \lambda \mathbf{S}_{21} + (1-\lambda)\mathbf{S}'_{21}) = \left\| \begin{bmatrix} \sqrt{w_1} \mathbf{X}_1, \sqrt{w_2} \mathbf{X}_2 \end{bmatrix} - \begin{bmatrix} \sqrt{w_1} \mathbf{X}_2, \sqrt{w_2} \mathbf{X}_1 \end{bmatrix} \begin{bmatrix} \lambda \mathbf{S}_{12} + (1-\lambda)\mathbf{S}'_{12} & \mathbf{O} \\ \mathbf{O} & \lambda \mathbf{S}_{21} + (1-\lambda)\mathbf{S}'_{21} \end{bmatrix} \right\|_F \\ \leq \lambda \left\| \begin{bmatrix} \sqrt{w_1} \mathbf{X}_1, \sqrt{w_2} \mathbf{X}_2 \end{bmatrix} - \begin{bmatrix} \sqrt{w_1} \mathbf{X}_2, \sqrt{w_2} \mathbf{X}_1 \end{bmatrix} \begin{bmatrix} \mathbf{S}_{12} & \mathbf{O} \\ \mathbf{O} & \mathbf{S}_{21} \end{bmatrix} \right\|_F \\ + (1-\lambda) \left\| \begin{bmatrix} \sqrt{w_1} \mathbf{X}_1, \sqrt{w_2} \mathbf{X}_2 \end{bmatrix} - \begin{bmatrix} \sqrt{w_1} \mathbf{X}_2, \sqrt{w_2} \mathbf{X}_1 \end{bmatrix} \begin{bmatrix} \mathbf{S}'_{12} & \mathbf{O} \\ \mathbf{O} & \mathbf{S}'_{21} \end{bmatrix} \right\|_F \\ = \lambda g(\mathbf{S}_{12}, \mathbf{S}_{21}) + (1-\lambda) g(\mathbf{S}'_{12}, \mathbf{S}'_{21}) \end{cases}$$
(16)

Therefore, it is a convex optimization.

# **D Proof for Theorem 3.5**

*Proof.* (1) ( $\Leftarrow$ ) If  $X_1 = X_2$ ,

$$d(\mathbf{X}_{1}, \mathbf{X}_{1}) = \min_{\mathbf{S}_{1,1}} \sqrt{w_{1} \| \mathbf{X}_{1} - \mathbf{X}_{1} \mathbf{S}_{11} \|_{F}^{2}} + w_{2} \| \mathbf{X}_{1} - \mathbf{X}_{1} \mathbf{S}_{11} \|_{F}^{2}}$$
s.t.  $\mathbf{S}_{1,1} = \{ \mathbf{S}_{11} \} \subseteq \mathcal{S}_{2}^{\leq 1}$ 
(17)

It is clear that  $d(X_1, X_2) = d(X_1, X_1) = d(X_2, X_2) = 0$  at  $S_{11} = I$ . ( $\Rightarrow$ ) If  $d(X_1, X_2) = 0$ , it has

$$\begin{aligned} X_1 - X_2 S_{12} &= 0 \\ X_2 - X_1 S_{21} &= 0 \end{aligned}$$
(18)

which implies that  $X_1 \sim X_2$  which can be indistinguishable. (2)

$$d(\mathbf{X}_{1}, \mathbf{X}_{2}) = \min_{\mathbf{S}_{1,2}} \sqrt{w_{1} \| \mathbf{X}_{1} - \mathbf{X}_{2} \mathbf{S}_{12} \|_{F}^{2}} + w_{2} \| \mathbf{X}_{2} - \mathbf{X}_{1} \mathbf{S}_{21} \|_{F}^{2}}$$
s.t.  $\mathbf{S}_{1,2} = \{ \mathbf{S}_{12}, \mathbf{S}_{21} \} \subseteq \mathcal{S}_{2}^{\leq 1}$ 
(19)

$$d(\mathbf{X}_{2}, \mathbf{X}_{1}) = \min_{\mathbf{S}_{2,1}} \sqrt{w_{1} \|\mathbf{X}_{2} - \mathbf{X}_{1} \mathbf{S}_{21}\|_{F}^{2} + w_{2} \|\mathbf{X}_{1} - \mathbf{X}_{2} \mathbf{S}_{12}\|_{F}^{2}}$$
s.t.  $\mathbf{S}_{2,1} = \{\mathbf{S}_{21}, \mathbf{S}_{12}\} \subseteq \mathcal{S}_{2}^{\leq 1}$ 
(20)

When  $w_1 = w_2 = 1/2$ , both of them are the same optimization problem. Hence,  $d(X_1, X_2) = d(X_2, X_1)$  for equally distributed weights.

(3)

$$\begin{aligned} d(\mathbf{X}_{1}, \mathbf{X}_{3}) &\leq f(\mathbf{X}_{1}, \mathbf{X}_{3}) \\ &= \sqrt{w_{1} \| \mathbf{X}_{1} - \mathbf{X}_{3} \mathbf{S}_{13} \|_{F}^{2} + w_{2} \| \mathbf{X}_{3} - \mathbf{X}_{1} \mathbf{S}_{31} \|_{F}^{2}} \\ &= \sqrt{\| \left[ \sqrt{w_{1}} (\mathbf{X}_{1} - \mathbf{X}_{3} \mathbf{S}_{13}), \sqrt{w_{2}} (\mathbf{X}_{3} - \mathbf{X}_{1} \mathbf{S}_{31}) \right] \|_{F}^{2}} = \| \left[ \sqrt{w_{1}} (\mathbf{X}_{1} - \mathbf{X}_{3} \mathbf{S}_{13}), \sqrt{w_{2}} (\mathbf{X}_{3} - \mathbf{X}_{1} \mathbf{S}_{31}) \right] \|_{F} \\ &= \| \left[ \sqrt{w_{1}} (\mathbf{X}_{1} - \mathbf{X}_{2} \mathbf{S}_{12} + \mathbf{X}_{2} \mathbf{S}_{12} - \mathbf{X}_{3} \mathbf{S}_{13}), \sqrt{w_{2}} (\mathbf{X}_{3} - \mathbf{X}_{2} \mathbf{S}_{32} + \mathbf{X}_{2} \mathbf{S}_{32} - \mathbf{X}_{1} \mathbf{S}_{31}) \right] \|_{F} \\ &= \| \left[ \sqrt{w_{1}} (\mathbf{X}_{1} - \mathbf{X}_{2} \mathbf{S}_{12}), \sqrt{w_{2}} (\mathbf{X}_{2} \mathbf{S}_{32} - \mathbf{X}_{1} \mathbf{S}_{31}) \right] + \left[ \sqrt{w_{1}} (\mathbf{X}_{2} \mathbf{S}_{12} - \mathbf{X}_{3} \mathbf{S}_{13}), \sqrt{w_{2}} (\mathbf{X}_{3} - \mathbf{X}_{2} \mathbf{S}_{32}) \right] \|_{F} \\ &\leq \| \left[ \sqrt{w_{1}} (\mathbf{X}_{1} - \mathbf{X}_{2} \mathbf{S}_{12}), \sqrt{w_{2}} (\mathbf{X}_{2} \mathbf{S}_{32} - \mathbf{X}_{1} \mathbf{S}_{31}) \right] \|_{F} \\ &+ \| \left[ \sqrt{w_{1}} (\mathbf{X}_{2} \mathbf{S}_{12} - \mathbf{X}_{3} \mathbf{S}_{13}), \sqrt{w_{2}} (\mathbf{X}_{3} - \mathbf{X}_{2} \mathbf{S}_{32}) \right] \|_{F} \\ &= \sqrt{\| \left[ \sqrt{w_{1}} (\mathbf{X}_{1} - \mathbf{X}_{2} \mathbf{S}_{12}), \sqrt{w_{2}} (\mathbf{X}_{2} \mathbf{S}_{32} - \mathbf{X}_{1} \mathbf{S}_{23}) \right] \|_{F}^{2}} \\ &= \sqrt{\| \left[ \sqrt{w_{1}} (\mathbf{X}_{1} - \mathbf{X}_{2} \mathbf{S}_{12}), \sqrt{w_{2}} (\mathbf{X}_{2} \mathbf{S}_{32} - \mathbf{X}_{1} \mathbf{S}_{23}) \right] \|_{F}^{2}} \\ &= \sqrt{\| \left[ \sqrt{w_{1}} (\mathbf{X}_{2} \mathbf{S}_{12} - \mathbf{X}_{3} \mathbf{S}_{3} \mathbf{S}_{12}), \sqrt{w_{2}} (\mathbf{X}_{3} - \mathbf{X}_{2} \mathbf{S}_{32}) \right] \|_{F}^{2}} \\ &= \sqrt{w_{1} \| \mathbf{X}_{1} - \mathbf{X}_{2} \mathbf{S}_{12} \|_{F}^{2} + w_{2} \| \mathbf{X}_{2} \mathbf{S}_{32} - \mathbf{X}_{1} \mathbf{S}_{23} \|_{F}^{2}} \\ &+ \sqrt{w_{1} \| \mathbf{X}_{2} \mathbf{S}_{12} - \mathbf{X}_{3} \mathbf{S}_{23} \mathbf{S}_{12} \|_{F}^{2} + w_{2} \| \mathbf{X}_{3} - \mathbf{X}_{2} \mathbf{S}_{32} \|_{F}^{2}} \\ &+ \sqrt{w_{1} \| \mathbf{X}_{2} \mathbf{S}_{12} - \mathbf{X}_{3} \mathbf{S}_{23} \mathbf{S}_{12} \|_{F}^{2} + w_{2} \| \mathbf{X}_{3} - \mathbf{X}_{2} \mathbf{S}_{32} \|_{F}^{2}} \end{aligned}$$

where we use the following lemma for the penultimate identity.

Lemma D.1 (Gluing lemma with norm constraint). Assume  $S_{12}, S_{21}S_{23}, S_{32} \in S_2^{\leq 1}$ , it has

$$S_{13} = S_{23}S_{12} \in S_2^{\leq 1} \text{ and } S_{31} = S_{21}S_{32} \in S_2^{\leq 1}$$
 (22)

Proof.

$$\|\boldsymbol{S}_{13}\|_{2} = \|\boldsymbol{S}_{23}\boldsymbol{S}_{12}\|_{2} \leq \|\boldsymbol{S}_{23}\|_{2}\|\boldsymbol{S}_{12}\|_{2} \leq 1$$
(23)

Similarly,  $\|S_{31}\|_2 \leq 1$ . They both imply that  $S_{13}, S_{31} \in \mathcal{S}_2^{\leq 1}$ .

To derive the final triangle inequality, we use two facts here.

$$\| \boldsymbol{X}_{2} \boldsymbol{S}_{32} - \boldsymbol{X}_{1} \boldsymbol{S}_{21} \boldsymbol{S}_{32} \|_{F}^{2} \leq \| \boldsymbol{X}_{2} - \boldsymbol{X}_{1} \boldsymbol{S}_{21} \|_{F}^{2} \| \boldsymbol{S}_{32} \|_{2}^{2} \leq \| \boldsymbol{X}_{2} - \boldsymbol{X}_{1} \boldsymbol{S}_{21} \|_{F}^{2}$$

$$\| \boldsymbol{X}_{2} \boldsymbol{S}_{12} - \boldsymbol{X}_{3} \boldsymbol{S}_{23} \boldsymbol{S}_{12} \|_{F}^{2} \leq \| \boldsymbol{X}_{2} - \boldsymbol{X}_{3} \boldsymbol{S}_{23} \|_{F}^{2} \| \boldsymbol{S}_{12} \|_{2}^{2} \leq \| \boldsymbol{X}_{2} - \boldsymbol{X}_{3} \boldsymbol{S}_{23} \|_{F}^{2}$$

$$(24)$$

where we use the fact that  $\|AB\|_F \le \|A\|_F \|B\|_2$  and  $f(x) = x^2$  is non-decreasing. Furthermore, since  $\|S\|_F \le 1 \implies \|S\|_2 = \sigma_1(S) \le 1$ , our constraints are of a relaxation but cannot be relaxed further otherwise we cannot derive the triangle inequality.

Thus, it has

$$d(\mathbf{X}_{1}, \mathbf{X}_{3}) \leq \sqrt{w_{1} \|\mathbf{X}_{1} - \mathbf{X}_{2} \mathbf{S}_{12}\|_{F}^{2} + w_{2} \|\mathbf{X}_{2} \mathbf{S}_{32} - \mathbf{X}_{1} \mathbf{S}_{21} \mathbf{S}_{32}\|_{F}^{2}} + \sqrt{w_{1} \|\mathbf{X}_{2} \mathbf{S}_{12} - \mathbf{X}_{3} \mathbf{S}_{23} \mathbf{S}_{12}\|_{F}^{2} + w_{2} \|\mathbf{X}_{3} - \mathbf{X}_{2} \mathbf{S}_{32}\|_{F}^{2}} \leq \sqrt{w_{1} \|\mathbf{X}_{1} - \mathbf{X}_{2} \mathbf{S}_{12}\|_{F}^{2} + w_{2} \|\mathbf{X}_{2} - \mathbf{X}_{1} \mathbf{S}_{21}\|_{F}^{2}} + \sqrt{w_{1} \|\mathbf{X}_{2} - \mathbf{X}_{3} \mathbf{S}_{23}\|_{F}^{2} + w_{2} \|\mathbf{X}_{3} - \mathbf{X}_{2} \mathbf{S}_{32}\|_{F}^{2}}$$

$$(25)$$

where we got the second inequality by using the above two inequalities and the non-decreasing property of  $f(x) = \sqrt{x}$  for this second inequality.

Since  $\{ \boldsymbol{S}_{12}, \boldsymbol{S}_{21}, \boldsymbol{S}_{23}, \boldsymbol{S}_{32} \}$  are all arbitrary, we have

$$d(\mathbf{X}_{1}, \mathbf{X}_{3}) \leq \inf_{\substack{\|\mathbf{S}_{12}\|_{2} \leq 1 \\ \|\mathbf{S}_{21}\|_{2} \leq 1}} \sqrt{w_{1} \|\mathbf{X}_{1} - \mathbf{X}_{2} \mathbf{S}_{12}\|_{F}^{2} + w_{2} \|\mathbf{X}_{2} - \mathbf{X}_{1} \mathbf{S}_{21}\|_{F}^{2}} + \inf_{\substack{\|\mathbf{S}_{23}\|_{2} \leq 1 \\ \|\mathbf{S}_{32}\|_{2} \leq 1}} \sqrt{w_{1} \|\mathbf{X}_{2} - \mathbf{X}_{3} \mathbf{S}_{23}\|_{F}^{2} + w_{2} \|\mathbf{X}_{3} - \mathbf{X}_{2} \mathbf{S}_{32}\|_{F}^{2}}$$

$$= d(\mathbf{X}_{1}, \mathbf{X}_{2}) + d(\mathbf{X}_{2}, \mathbf{X}_{3})$$

$$(26)$$

# E Proof for Theorem E.1

**Theorem E.1.** *The optimality condition of*  $MRD_t$  *has a form of* 

$$S_{12}(\lambda_{12}) = (X_2^T X_2 + \lambda_{12} I_{n_2})^{-1} X_2^T X_1$$
(27)

$$\boldsymbol{S}_{21}(\lambda_{21}) = (\boldsymbol{X}_1^T \boldsymbol{X}_1 + \lambda_{21} \boldsymbol{I}_{n_1})^{-1} \boldsymbol{X}_1^T \boldsymbol{X}_2$$

$$(28)$$

$$\|\boldsymbol{S}_{12}(\lambda_{12})\|_F^2 = 1, \qquad \|\boldsymbol{S}_{21}(\lambda_{21})\|_F^2 = 1$$
 (29)

Proof. The dual objective function is

$$d(\lambda_{12}, \lambda_{21}) = \inf_{\mathbf{S}_{1,2}} \left\{ \frac{1}{2} \| \mathbf{X}_1 - \mathbf{X}_2 \mathbf{S}_{12} \|_F^2 + \frac{1}{2} \| \mathbf{X}_2 - \mathbf{X}_1 \mathbf{S}_{21} \|_F^2 + \frac{\lambda_{12}}{2} (\| \mathbf{S}_{12} \|_F^2 - 1) + \frac{\lambda_{21}}{2} (\| \mathbf{S}_{21} \|_F^2 - 1) \right\}$$
(30)

which is an unconstrained least square problem with the following solution.

$$S_{12}(\lambda_{12}) = (X_2^T X_2 + \lambda_{12} I_{n_2})^{-1} X_2^T X_1$$
  

$$S_{21}(\lambda_{21}) = (X_1^T X_1 + \lambda_{21} I_{n_1})^{-1} X_1^T X_2$$
(31)

where we consider optimization variables  $S_{12}$  and  $S_{21}$  as functions of the regularization parameter  $\lambda_{12}$  and  $\lambda_{21}$ . Hence, it has

$$d(\lambda_{12},\lambda_{21}) = \frac{1}{2} \| \mathbf{X}_1 - \mathbf{X}_2 \mathbf{S}_{12}(\lambda_{12}) \|_F^2 + \frac{1}{2} \| \mathbf{X}_2 - \mathbf{X}_1 \mathbf{S}_{21}(\lambda_{21}) \|_F^2 + \frac{\lambda_{12}}{2} (\| \mathbf{S}_{12}(\lambda_{12}) \|_F^2 - 1) + \frac{\lambda_{21}}{2} (\| \mathbf{S}_{21}(\lambda_{21}) \|_F^2 - 1) = \frac{1}{2} \operatorname{Tr}(\mathbf{X}_1^T \mathbf{X}_1 - 2\mathbf{X}_1^T \mathbf{X}_2 \mathbf{S}_{12}(\lambda_{12}) + \mathbf{S}_{12}^T (\lambda_{12}) \mathbf{X}_2^T \mathbf{X}_2 \mathbf{S}_{12}(\lambda_{12})) + \frac{1}{2} \operatorname{Tr}(\mathbf{X}_2^T \mathbf{X}_2 - 2\mathbf{X}_2^T \mathbf{X}_1 \mathbf{S}_{21}(\lambda_{21}) + \mathbf{S}_{21}^T (\lambda_{21}) \mathbf{X}_1^T \mathbf{X}_1 \mathbf{S}_{21}(\lambda_{21})) + \frac{\lambda_{12}}{2} (\operatorname{Tr}(\mathbf{S}_{12}^T (\lambda_{12}) \mathbf{S}_{12}(\lambda_{12})) - 1) + \frac{\lambda_{21}}{2} (\operatorname{Tr}(\mathbf{S}_{21}^T (\lambda_{21}) \mathbf{S}_{21}(\lambda_{21})) - 1)$$
(32)

One of the partial derivatives is

$$\frac{\partial d(\lambda_{12}, \lambda_{21})}{\partial \lambda_{12}} = -\operatorname{Tr}(\boldsymbol{X}_{1}^{T} \boldsymbol{X}_{2} \boldsymbol{S}_{12}'(\lambda_{12})) + \operatorname{Tr}(\boldsymbol{S}_{12}^{T}(\lambda_{12}) \boldsymbol{X}_{2}^{T} \boldsymbol{X}_{2} \boldsymbol{S}_{12}'(\lambda_{12})) \\
+ \frac{1}{2} (\operatorname{Tr}(\boldsymbol{S}_{12}^{T}(\lambda_{12}) \boldsymbol{S}_{12}(\lambda_{12})) - 1) + \lambda_{12} \operatorname{Tr}(\boldsymbol{S}_{12}^{T}(\lambda_{12}) \boldsymbol{S}_{12}'(\lambda_{12})) \\
= -\operatorname{Tr}(\boldsymbol{X}_{1}^{T} \boldsymbol{X}_{2} \boldsymbol{S}_{12}'(\lambda_{12})) + \operatorname{Tr}(\boldsymbol{S}_{12}^{T}(\lambda_{12}) (\boldsymbol{X}_{2}^{T} \boldsymbol{X}_{2} + \lambda_{12} \boldsymbol{I}_{n_{2}}) \boldsymbol{S}_{12}'(\lambda_{12})) \\
+ \frac{1}{2} (\operatorname{Tr}(\boldsymbol{S}_{12}^{T}(\lambda_{12}) \boldsymbol{S}_{12}(\lambda_{12})) - 1) \\
= -\operatorname{Tr}(\boldsymbol{X}_{1}^{T} \boldsymbol{X}_{2} \boldsymbol{S}_{12}'(\lambda_{12})) + \operatorname{Tr}(\boldsymbol{X}_{1}^{T} \boldsymbol{X}_{2} \boldsymbol{S}_{12}'(\lambda_{12})) \\
+ \frac{1}{2} (\operatorname{Tr}(\boldsymbol{S}_{12}^{T}(\lambda_{12}) \boldsymbol{S}_{12}(\lambda_{12})) - 1) \\
= \frac{1}{2} (\|\boldsymbol{S}_{12}(\lambda_{12})\|_{F}^{2} - 1)$$
(33)

Similarly, the other partial derivative is

$$\frac{\partial d(\lambda_{12}, \lambda_{21})}{\partial \lambda_{21}} = \frac{1}{2} (\|\boldsymbol{S}_{21}(\lambda_{21})\|_F^2 - 1)$$
(34)

Therefore, the optimality conditions for the tightened MRD can be summarized as follows.

$$\boldsymbol{S}_{12}(\lambda_{12}) = (\boldsymbol{X}_{2}^{T} \boldsymbol{X}_{2} + \lambda_{12} \boldsymbol{I}_{n_{2}})^{-1} \boldsymbol{X}_{2}^{T} \boldsymbol{X}_{1}$$
(35)

$$S_{21}(\lambda_{21}) = (\boldsymbol{X}_1^T \boldsymbol{X}_1 + \lambda_{21} \boldsymbol{I}_{n_1})^{-1} \boldsymbol{X}_1^T \boldsymbol{X}_2$$
(36)

$$\frac{\partial d(\lambda_{12}, \lambda_{21})}{\partial \lambda_{12}} = \frac{1}{2} (\|\boldsymbol{S}_{12}(\lambda_{12})\|_F^2 - 1) = 0$$
(37)

$$\frac{\partial d(\lambda_{12}, \lambda_{21})}{\partial \lambda_{21}} = \frac{1}{2} (\|\boldsymbol{S}_{21}(\lambda_{21})\|_F^2 - 1) = 0$$
(38)

which are exactly of Theorem E.1.

# F Proof for Lemma 3.9

Proof. If  $\|\mathbf{S}_{12}(0)\|_2 = \|(\mathbf{X}_2^T\mathbf{X}_2)^{-1}\mathbf{X}_2^T\mathbf{X}_1\|_2 = 1$  for  $\lambda_{12} = 0$ , then the proof is done. Assume  $\|\mathbf{S}_{12}(0)\|_2 = \|(\mathbf{X}_2^T\mathbf{X}_2)^{-1}\mathbf{X}_2^T\mathbf{X}_1\|_2 > 1$ , note that  $\|\mathbf{S}_{12}(\lambda_{12})\|_2 = \|(\mathbf{X}_2^T\mathbf{X}_2 + \lambda_{12}\mathbf{I}_{n_2})^{-1}\mathbf{X}_2^T\mathbf{X}_1\|_2 \to \lambda_{12}^{-1}\|\mathbf{X}_2^T\mathbf{X}_1\|_2$  as  $\lambda_{12}$  is large enough. Thus, it suffices to assert that there exists  $\lambda' \in \mathbb{R}_+$  such that  $\|\mathbf{S}_{12}(\lambda_{12})\|_2 < 1$  for all  $\lambda_{12} > \lambda'_{12}$ . By intermediate value theorem, there exists  $c \in [0, \lambda'_{12}]$  such that  $\|\mathbf{S}_{12}(c)\|_2 = \|(\mathbf{X}_2^T\mathbf{X}_2 + c\mathbf{I}_{n_2})^{-1}\mathbf{X}_2^T\mathbf{X}_1\|_2 = 1$ . Since  $\nabla_{\lambda_{12}}(\|\mathbf{S}_{12}(\lambda_{12})\|_2) \ge 0$ , *i.e.*,  $\|\mathbf{S}_{12}(\lambda_{12})\|_2$  is non-decreasing with respect to  $\lambda_{12}$  on  $[0, \infty)$ , c is also unique. We can give a candidate for such a  $\lambda'_{12}$  by the property of triangle inequality of matrix 2-norm. Specifically, assume  $\sigma_{min}(\mathbf{X}_2^T\mathbf{X}_2)$  is the smallest singular value of  $\mathbf{X}_2^T\mathbf{X}_2$ , since

$$\begin{split} \|S_{12}(\lambda_{12})\|_{2} &= \|(X_{2}^{T}X_{2} + \lambda_{12}I_{n_{2}})^{-1}X_{2}^{T}X_{1}\|_{2} \\ \leq \|(X_{2}^{T}X_{2} + \lambda_{12}I_{n_{2}})^{-1}\|_{2}\|X_{2}^{T}X_{1}\|_{2} &= \frac{\|X_{2}^{T}X_{1}\|_{2}}{\sigma_{min}(X_{2}^{T}X_{2} + \lambda_{12}I_{n_{2}})} \\ &= \frac{\|X_{2}^{T}X_{1}\|_{2}}{\sigma_{min}(X_{2}^{T}X_{2}) + \lambda_{12}}, \end{split}$$
(39)

we choose  $\lambda'_{12}$  such that  $\frac{\|\boldsymbol{X}_2^T\boldsymbol{X}_1\|_2}{\sigma_{min}(\boldsymbol{X}_2^T\boldsymbol{X}_2)+\lambda'_{12}} = 1$  (*i.e.*,  $\lambda'_{12} = \|\boldsymbol{X}_2^T\boldsymbol{X}_1\|_2 - \sigma_{min}(\boldsymbol{X}_2^T\boldsymbol{X}_2)$ ), which immediately implies that  $\|\boldsymbol{S}_{12}(\lambda'_{12})\|_2 \leq 1$ . Therefore, by the preceding part, we can conclude that there exists a unique  $\lambda_{12} \in [0, \lambda'_{12}]$  such that  $\|\boldsymbol{S}_{12}(\lambda_{12})\|_2 = 1$ .

# G Proof for Lemma 4

*Proof.* First, we derive an upper bound on  $d(\tilde{X}_1, \tilde{X}_2) = d(X_1 + \Delta_1, X_2 + \Delta_2)$ . Let  $(S_{12}, S_{21})$  be the corresponding coefficient matrices in computing  $d(X_1, X_2)$ . We have the following derivations:

$$d(\mathbf{X}_{1} + \mathbf{\Delta}_{1}, \mathbf{X}_{2} + \mathbf{\Delta}_{2}) \leq \sqrt{w_{1} \| (\mathbf{X}_{1} + \mathbf{\Delta}_{1}) - (\mathbf{X}_{2} + \mathbf{\Delta}_{2}) \mathbf{S}_{12} \|_{F}^{2} + w_{2} \| (\mathbf{X}_{2} + \mathbf{\Delta}_{2}) - (\mathbf{X}_{1} + \mathbf{\Delta}_{1}) \mathbf{S}_{21} \|_{F}^{2}} = \sqrt{\| [\sqrt{w_{1}}(\mathbf{X}_{1} - \mathbf{X}_{2}\mathbf{S}_{12}) + \sqrt{w_{1}}(\mathbf{\Delta}_{1} - \mathbf{\Delta}_{2}\mathbf{S}_{12}), \sqrt{w_{2}}(\mathbf{X}_{2} - \mathbf{X}_{1}\mathbf{S}_{21}) + \sqrt{w_{2}}(\mathbf{\Delta}_{2} - \mathbf{\Delta}_{1}\mathbf{S}_{21}) \|_{F}^{2}} = \| [\sqrt{w_{1}}(\mathbf{X}_{1} - \mathbf{X}_{2}\mathbf{S}_{12}) + \sqrt{w_{1}}(\mathbf{\Delta}_{1} - \mathbf{\Delta}_{2}\mathbf{S}_{12}), \sqrt{w_{2}}(\mathbf{X}_{2} - \mathbf{X}_{1}\mathbf{S}_{21}) + \sqrt{w_{2}}(\mathbf{\Delta}_{2} - \mathbf{\Delta}_{1}\mathbf{S}_{21}) \|_{F}} = \| [\sqrt{w_{1}}(\mathbf{X}_{1} - \mathbf{X}_{2}\mathbf{S}_{12}), \sqrt{w_{2}}(\mathbf{X}_{2} - \mathbf{X}_{1}\mathbf{S}_{21})] + [\sqrt{w_{1}}(\mathbf{\Delta}_{1} - \mathbf{\Delta}_{2}\mathbf{S}_{12}), \sqrt{w_{2}}(\mathbf{\Delta}_{2} - \mathbf{\Delta}_{1}\mathbf{S}_{21}) ] \|_{F}} \leq \| [\sqrt{w_{1}}(\mathbf{X}_{1} - \mathbf{X}_{2}\mathbf{S}_{12}), \sqrt{w_{2}}(\mathbf{X}_{2} - \mathbf{X}_{1}\mathbf{S}_{21})] \|_{F} + \| [\sqrt{w_{1}}(\mathbf{\Delta}_{1} - \mathbf{\Delta}_{2}\mathbf{S}_{12}), \sqrt{w_{2}}(\mathbf{\Delta}_{2} - \mathbf{\Delta}_{1}\mathbf{S}_{21}) ] \|_{F}} = d(\mathbf{X}_{1}, \mathbf{X}_{2}) + \| [\sqrt{w_{1}}(\mathbf{\Delta}_{1} - \mathbf{\Delta}_{2}\mathbf{S}_{12}), \sqrt{w_{2}}(\mathbf{\Delta}_{2} - \mathbf{\Delta}_{1}\mathbf{S}_{21})] \|_{F}$$

$$(40)$$

Next, we derive an upper bound on the above second term. We have

$$\begin{aligned} &\|[\sqrt{w_{1}}(\boldsymbol{\Delta}_{1}-\boldsymbol{\Delta}_{2}\boldsymbol{S}_{12}),\sqrt{w_{2}}(\boldsymbol{\Delta}_{2}-\boldsymbol{\Delta}_{1}\boldsymbol{S}_{21})]\|_{F} \\ &=\|[\sqrt{w_{1}}\boldsymbol{\Delta}_{1},\sqrt{w_{2}}\boldsymbol{\Delta}_{2}] - [\sqrt{w_{1}}\boldsymbol{\Delta}_{2}\boldsymbol{S}_{12},\sqrt{w_{2}}\boldsymbol{\Delta}_{1}\boldsymbol{S}_{21}]\|_{F} \\ &\leq \|[\sqrt{w_{1}}\boldsymbol{\Delta}_{1},\sqrt{w_{2}}\boldsymbol{\Delta}_{2}]\|_{F} + \|[\sqrt{w_{1}}\boldsymbol{\Delta}_{2}\boldsymbol{S}_{12},\sqrt{w_{2}}\boldsymbol{\Delta}_{1}\boldsymbol{S}_{21}]\|_{F} \\ &=\sqrt{w_{1}}\|\boldsymbol{\Delta}_{1}\|_{F}^{2} + w_{2}\|\boldsymbol{\Delta}_{2}\|_{F}^{2} + \sqrt{w_{1}}\|\boldsymbol{\Delta}_{2}\boldsymbol{S}_{12}\|_{F}^{2} + w_{2}\|\boldsymbol{\Delta}_{1}\boldsymbol{S}_{21}\|_{F}^{2} \\ &\leq \sqrt{w_{1}}\|\boldsymbol{\Delta}_{1}\|_{F}^{2} + w_{2}\|\boldsymbol{\Delta}_{2}\|_{F}^{2} + \sqrt{w_{1}}\|\boldsymbol{\Delta}_{2}\|_{F}^{2}\|\boldsymbol{S}_{12}\|_{2}^{2} + w_{2}\|\boldsymbol{\Delta}_{1}\|_{F}^{2}\|\boldsymbol{S}_{21}\|_{2}^{2} \\ &\leq \sqrt{w_{1}}\|\boldsymbol{\Delta}_{1}\|_{F}^{2} + w_{2}\|\boldsymbol{\Delta}_{2}\|_{F}^{2} + \sqrt{w_{1}}\|\boldsymbol{\Delta}_{2}\|_{F}^{2} + w_{2}\|\boldsymbol{\Delta}_{1}\|_{F}^{2} \\ &= 2\sqrt{w_{1}}\|\boldsymbol{\Delta}_{1}\|_{F}^{2} + w_{2}\|\boldsymbol{\Delta}_{2}\|_{F}^{2} \end{aligned}$$
(41)

where we got the first inequality by using the subadditivity of Frobenius norm, got the second inequality based on the definition of operator norm, and got the third inequality by using the constraints  $\|S_{12}\|_2 \le 1$  and  $\|S_{21}\|_2 \le 1$ .

By symmetry, we also have from the above result that

$$d(\mathbf{X}_{1}, \mathbf{X}_{2}) \leq d(\mathbf{X}_{1} + \mathbf{\Delta}_{1}, \mathbf{X}_{2} + \mathbf{\Delta}_{2}) + 2\sqrt{w_{1}\|-\mathbf{\Delta}_{1}\|_{F}^{2} + w_{2}\|-\mathbf{\Delta}_{2}\|_{F}^{2}}$$

$$= d(\mathbf{X}_{1} + \mathbf{\Delta}_{1}, \mathbf{X}_{2} + \mathbf{\Delta}_{2}) + 2\sqrt{w_{1}\|\mathbf{\Delta}_{1}\|_{F}^{2} + w_{2}\|\mathbf{\Delta}_{2}\|_{F}^{2}}$$
(42)

This actually gives a lower bound on  $d(X_1 + \Delta_1, X_2 + \Delta_2)$ , i.e.,

$$d(\mathbf{X}_{1} + \mathbf{\Delta}_{1}, \mathbf{X}_{2} + \mathbf{\Delta}_{2}) \ge d(\mathbf{X}_{1}, \mathbf{X}_{2}) - 2\sqrt{w_{1}\|\mathbf{\Delta}_{1}\|_{F}^{2} + w_{2}\|\mathbf{\Delta}_{2}\|_{F}^{2}}$$
(43)

In summary, it has a range of

$$|d(\mathbf{X}_{1} + \mathbf{\Delta}_{1}, \mathbf{X}_{2} + \mathbf{\Delta}_{2}) - d(\mathbf{X}_{1}, \mathbf{X}_{2})| \le 2\sqrt{w_{1}\|\mathbf{\Delta}_{1}\|_{F}^{2} + w_{2}\|\mathbf{\Delta}_{2}\|_{F}^{2}}$$
(44)

Since  $\Delta_1$  and  $\Delta_2$  are both unknown, we can only observe  $\tilde{X}_1$  and  $\tilde{X}_2$ . Here, we further deduce an upper bound on the pure noise term  $2\sqrt{w_1 \|\Delta_1\|_F^2 + w_2 \|\Delta_2\|_F^2}$ . Since

$$2\sqrt{w_1 \|\boldsymbol{\Delta}_1\|_F^2 + w_2 \|\boldsymbol{\Delta}_2\|_F^2} = 2\sqrt{w_1 \sigma^2 \frac{1}{\sigma^2} \|\boldsymbol{\Delta}_1\|_F^2 + w_2 \sigma^2 \frac{1}{\sigma^2} \|\boldsymbol{\Delta}_2\|_F^2}$$

$$= 2\sqrt{w_1 \sigma^2 \sum_{i=1}^{n_1} \sum_{j=1}^{n_1} \left(\frac{e_{i,j}^{(1)}}{\sigma}\right)^2 + w_2 \sigma^2 \sum_{i=1}^{n_2} \sum_{j=1}^{n_2} \left(\frac{e_{i,j}^{(2)}}{\sigma}\right)^2},$$
(45)

where we know  $\frac{1}{\sigma^2} \| \mathbf{\Delta}_1 \|_F^2 = \sum_{i=1}^m \sum_{j=1}^{n_1} \left( \frac{e_{i,j}^{(1)}}{\sigma} \right)^2 \sim \chi_{mn_1}^2$  and  $\frac{1}{\sigma^2} \| \mathbf{\Delta}_2 \|_F^2 = \sum_{i=1}^m \sum_{j=1}^{n_2} \left( \frac{e_{i,j}^{(2)}}{\sigma} \right)^2 \sim \chi_{mn_2}^2$  by the assumption. According to Laurent and Massart [2000], we know that for any positive t,

$$\mathbb{P}\left(\frac{1}{\sigma^2} \|\boldsymbol{\Delta}_1\|_F^2 > mn_1 + 2\sqrt{mn_1t} + 2t\right) \le 1 - e^{-t}$$

$$\mathbb{P}\left(\frac{1}{\sigma^2} \|\boldsymbol{\Delta}_2\|_F^2 > mn_2 + 2\sqrt{mn_2t} + 2t\right) \le 1 - e^{-t}$$
(46)

with  $t \in \mathbb{R}_+.$  Thus, one has with probability at least  $1-2e^{-t}+e^{-2t}$ 

$$2\sqrt{w_{1}}\|\boldsymbol{\Delta}_{1}\|_{F}^{2} + w_{2}\|\boldsymbol{\Delta}_{2}\|_{F}^{2}$$

$$= 2\sqrt{w_{1}\sigma^{2}}\frac{1}{\sigma^{2}}\|\boldsymbol{\Delta}_{1}\|_{F}^{2} + w_{2}\sigma^{2}\frac{1}{\sigma^{2}}\|\boldsymbol{\Delta}_{2}\|_{F}^{2}}$$

$$\leq 2\sqrt{w_{1}\sigma^{2}(mn_{1} + 2\sqrt{mn_{1}t} + 2t) + w_{2}\sigma^{2}(mn_{2} + 2\sqrt{mn_{2}t} + 2t)}$$

$$\leq 2\left\{w_{1}\sigma^{2}(m\max\{n_{1}, n_{2}\} + 2\sqrt{m\max\{n_{1}, n_{2}\}t} + 2t) + w_{2}\sigma^{2}(m\max\{n_{1}, n_{2}\} + 2\sqrt{m\max\{n_{1}, n_{2}\}t} + 2t)\right\}^{1/2}$$

$$= 2\sqrt{(w_{1} + w_{2})\sigma^{2}\left(m\max\{n_{1}, n_{2}\} + 2\sqrt{m\max\{n_{1}, n_{2}\}t} + 2t\right)}$$

$$(47)$$

Setting 
$$\xi_{m,n_1,n_2} = \sqrt{m \max\{n_1,n_2\} + 2\sqrt{m \max\{n_1,n_2\}t} + 2t}$$
, one immediately has  
 $|d(\mathbf{X}_1 + \mathbf{\Delta}_1, \mathbf{X}_2 + \mathbf{\Delta}_2) - d(\mathbf{X}_1, \mathbf{X}_2)| \le 2\sigma \xi_{m,n_1,n_2} \sqrt{w_1 + w_2}$  (48)

# H Proof of Lemma 4.2

Proof. Since 
$$\mathbf{X}_{1} = \mathbf{X}_{1} + \mathbf{\Delta}_{1}$$
 and  $\mathbf{X}_{2} = \mathbf{X}_{2} + \mathbf{\Delta}_{2}$ , one has  

$$\begin{aligned} \left\| \mathcal{K}(\tilde{\mathbf{X}}_{1}, \tilde{\mathbf{X}}_{2}) - \mathcal{K}(\mathbf{X}_{1}, \mathbf{X}_{2}) \right\|_{\infty} \\ &= \max_{i,j} \left\| \mathcal{K}(\tilde{\mathbf{x}}_{i}^{(1)}, \tilde{\mathbf{x}}_{j}^{(2)}) - \mathcal{K}(\mathbf{x}_{i}^{(1)}, \mathbf{x}_{j}^{(2)}) \right\|_{\infty} \\ &= \max_{i,j} \left\| \exp\left( -\frac{\left\| (\mathbf{x}_{i}^{(1)} + \mathbf{e}_{i}^{(1)}) - (\mathbf{x}_{j}^{(2)} + \mathbf{e}_{j}^{(2)}) \right\|_{2}^{2}}{2r^{2}} \right) - \exp\left( -\frac{\left\| \mathbf{x}_{i}^{(1)} - \mathbf{x}_{j}^{(2)} \right\|_{2}^{2}}{2r^{2}} \right) \right\| \\ &\leq \max_{i,j} \frac{1}{2r^{2}} \left| - \left\| (\mathbf{x}_{i}^{(1)} + \mathbf{e}_{i}^{(1)}) - (\mathbf{x}_{j}^{(2)} + \mathbf{e}_{j}^{(2)}) \right\|_{2}^{2} + \left\| \mathbf{x}_{i}^{(1)} - \mathbf{x}_{j}^{(2)} \right\|_{2}^{2} \right\| \\ &= \max_{i,j} \frac{1}{2r^{2}} \left\| \left\| (\mathbf{x}_{i}^{(1)} - \mathbf{x}_{j}^{(2)}) + (\mathbf{e}_{i}^{(1)} - \mathbf{e}_{j}^{(2)}) \right\|_{2}^{2} - \left\| \mathbf{x}_{i}^{(1)} - \mathbf{x}_{j}^{(2)} \right\|_{2}^{2} \right\| \\ &= \max_{i,j} \frac{1}{2r^{2}} \left\| \left\| \mathbf{e}_{i}^{(1)} - \mathbf{e}_{j}^{(2)} \right\|_{2}^{2} + 2 \langle \mathbf{x}_{i}^{(1)} - \mathbf{x}_{j}^{(2)}, \mathbf{e}_{i}^{(1)} - \mathbf{e}_{j}^{(2)} \rangle \right\| \\ &\leq \max_{i,j} \frac{1}{2r^{2}} \left( \left\| \mathbf{e}_{i}^{(1)} - \mathbf{e}_{j}^{(2)} \right\|_{2}^{2} + 2 \left\| \mathbf{x}_{i}^{(1)} - \mathbf{x}_{j}^{(2)} \right\|_{2} \left\| \mathbf{e}_{i}^{(1)} - \mathbf{e}_{j}^{(2)} \right\|_{2}^{2} \right), \end{aligned}$$
(49)

where for the first inequality we have used the fact that the exponential function is locally Lipschitz continuous, i.e.,  $|e^x - e^y| < |x - y|$  for x, y < 0.

Note that

$$\left\|\boldsymbol{e}_{i}^{(1)} - \boldsymbol{e}_{j}^{(2)}\right\|_{2}^{2} = \sum_{k=1}^{m} (e_{k,i}^{(1)} - e_{k,j}^{(2)})^{2} = 2\sigma^{2} \sum_{k=1}^{m} \left(\frac{e_{k,i}^{(1)} - e_{k,j}^{(2)}}{\sqrt{2}\sigma}\right)^{2}$$
(50)

for which  $e_{k,i}^{(1)}$  and  $e_{k,j}^{(2)}$  denote the (k,i)-entry of  $\Delta_1$  and (k,j)-entry of  $\Delta_2$ , respectively. Since  $\frac{e_{k,i}^{(1)}-e_{k,j}^{(2)}}{\sqrt{2}\sigma} \sim \mathcal{N}(0,1)$ , we define a random variable here

$$Q = \sum_{k=1}^{m} \left( \frac{e_{k,i}^{(1)} - e_{k,j}^{(2)}}{\sqrt{2}\sigma} \right)^2 \sim \chi_m^2.$$
(51)

From [Laurent and Massart, 2000], one knows that the Chi-squared variable Q satisfies

$$\mathbb{P}(Q > m + 2\sqrt{mt} + 2t) \le 1 - e^{-t}$$
(52)

with  $t \in \mathbb{R}_+$ . Thus, one can bound  $\left\| \boldsymbol{e}_i^{(1)} - \boldsymbol{e}_j^{(2)} \right\|_2^2$  with probability  $1 - e^{-t}$  as

$$\left\| \boldsymbol{e}_{i}^{(1)} - \boldsymbol{e}_{j}^{(2)} \right\|_{2}^{2} = 2\sigma^{2}Q \le 2\sigma^{2}(m + 2\sqrt{mt} + 2t)$$
(53)

which implies the union bound

$$\max_{i,j} \left\| \boldsymbol{e}_i^{(1)} - \boldsymbol{e}_j^{(2)} \right\|_2^2 = 2\sigma^2 Q \le 2\sigma^2 (m + 2\sqrt{mt} + 2t)$$
(54)

holds with probability at least  $1 - n_1 n_2 e^{-t}$ . Since  $\forall i \in [n_1], j \in [n_2], \left\| \mathbf{x}_i^{(1)} - \mathbf{x}_j^{(2)} \right\|_2 \le \| \mathcal{D}(\mathbf{X}_1, \mathbf{X}_2) \|_{\infty}$  where  $\mathcal{D}(\mathbf{X}_1, \mathbf{X}_2)$  is the pairwise distance between  $\mathbf{X}_1$  and  $\mathbf{X}_2$ , and let  $\xi_m = \sqrt{m + 2\sqrt{mt} + 2t}$ , it follows that with probability at least  $1 - n_1 n_2 e^{-t}$ 

$$\begin{aligned} \left\| \mathcal{K}(\tilde{\boldsymbol{X}}_{1}, \tilde{\boldsymbol{X}}_{2}) - \mathcal{K}(\boldsymbol{X}_{1}, \boldsymbol{X}_{2}) \right\|_{\infty} &\leq \frac{1}{2r^{2}} \left[ 2\sigma^{2}\xi_{m}^{2} + 2\|\mathcal{D}(\boldsymbol{X}_{1}, \boldsymbol{X}_{2})\|_{\infty}\sqrt{2}\sigma\xi_{m} \right] \\ &= \frac{1}{r^{2}} \left[ \sigma^{2}\xi_{m}^{2} + 2\frac{\|\mathcal{D}(\boldsymbol{X}_{1}, \boldsymbol{X}_{2})\|_{\infty}}{\sqrt{2}}\sigma\xi_{m} \right] \\ &= \frac{1}{r^{2}} \left[ \left( \sigma\xi_{m} + \frac{\|\mathcal{D}(\boldsymbol{X}_{1}, \boldsymbol{X}_{2})\|_{\infty}}{\sqrt{2}} \right)^{2} - \frac{\|\mathcal{D}(\boldsymbol{X}_{1}, \boldsymbol{X}_{2})\|_{\infty}^{2}}{2} \right] \end{aligned}$$
(55)

as desired.

# I Proof of Theorem 4.3

To derive an upper bound on the perturbed MRD, some necessary lemmas are used here.

**Lemma I.1.** Given  $A, B \in \mathcal{M}_{m,n}$  and  $C \in \mathcal{M}_{n,p}(\mathbb{R}_+)$ , if  $A \leq B$  (i.e.,  $\forall i \in [m], j \in [n], A_{i,j} \leq B_{i,j}$ ), then it holds that

$$AC \le BC$$
 (56)

*Proof.* By the assumption, one can verify  $AC - BC = (A - B)C \le O$  where  $O \in \mathcal{M}_{m,p}(\mathbb{R})$  is the zero matrix.  $\Box$ 

**Lemma I.2.** Given  $A, B \in \mathcal{M}_{m,n}$  and  $C \in \mathcal{M}_{p_1,n}(\mathbb{R}_+), D \in \mathcal{M}_{n,p_2}(\mathbb{R}_+)$ , if  $A \leq B$  (i.e.,  $\forall i \in [m], j \in [n], A_{i,j} \leq B_{i,j}$ ), then it holds that

$$CAD \le CBD$$
 (57)

*Proof.* By the assumption, one can verify  $CAD - CBD = C(A - B)D \le O$  where  $O \in \mathcal{M}_{p_1,p_2}(\mathbb{R})$  is the zero matrix.

**Lemma I.3.** Given  $a, b \in \mathbb{R}_+$ ,

$$\sqrt{a+b} \le \sqrt{a} + \sqrt{b} \tag{58}$$

*Proof.* Since  $(\sqrt{a}+\sqrt{b})^2 - (\sqrt{a+b})^2 = a+b+2\sqrt{ab} - (a+b) = 2\sqrt{ab} \ge 0$ , one immediately has  $\sqrt{a}+\sqrt{b} \ge \sqrt{a+b}$  by the monotonicity of  $f(x) = \sqrt{x}$ .

Proof of Theorem 4.3.

Since

$$d(\mathbf{X}_{1} + \mathbf{\Delta}_{1}, \mathbf{X}_{2} + \mathbf{\Delta}_{2}) \\ \leq \sqrt{w_{1} \| \phi(\mathbf{X}_{1} + \mathbf{\Delta}_{1}) - \phi(\mathbf{X}_{2} + \mathbf{\Delta}_{2}) \mathbf{S}_{12} \|_{F}^{2} + w_{2} \| \phi(\mathbf{X}_{2} + \mathbf{\Delta}_{2}) - \phi(\mathbf{X}_{1} + \mathbf{\Delta}_{1}) \mathbf{S}_{21} \|_{F}^{2}} \\ = \begin{cases} w_{1} \mathrm{Tr}(\underbrace{\mathcal{K}(\mathbf{X}_{1} + \mathbf{\Delta}_{1}, \mathbf{X}_{1} + \mathbf{\Delta}_{1})}_{=T_{1}} \underbrace{-2\mathcal{K}(\mathbf{X}_{1} + \mathbf{\Delta}_{1}, \mathbf{X}_{2} + \mathbf{\Delta}_{2}) \mathbf{S}_{12}}_{=T_{2}} + \underbrace{\mathbf{S}_{12}^{T} \mathcal{K}(\mathbf{X}_{2} + \mathbf{\Delta}_{2}, \mathbf{X}_{2} + \mathbf{\Delta}_{2}) \mathbf{S}_{12}}_{=T_{3}} \\ w_{2} \mathrm{Tr}(\underbrace{\mathcal{K}(\mathbf{X}_{2} + \mathbf{\Delta}_{2}, \mathbf{X}_{2} + \mathbf{\Delta}_{2})}_{=T_{4}} \underbrace{-2\mathcal{K}(\mathbf{X}_{2} + \mathbf{\Delta}_{2}, \mathbf{X}_{1} + \mathbf{\Delta}_{1}) \mathbf{S}_{12}}_{=T_{5}} + \underbrace{\mathbf{S}_{21}^{T} \mathcal{K}(\mathbf{X}_{1} + \mathbf{\Delta}_{1}, \mathbf{X}_{1} + \mathbf{\Delta}_{1}) \mathbf{S}_{21}}_{=T_{6}} \right)^{1/2},$$
(59)

we provide some upper bounds on  $T_i, i \in [6]$  as follows.

By Lemma 4.2, with probability at least  $1 - n_1^2 e^{-t}$ , one has

$$\left\|\mathcal{K}\left(\boldsymbol{X}_{1}+\boldsymbol{\Delta}_{1},\boldsymbol{X}_{1}+\boldsymbol{\Delta}_{1}\right)-\mathcal{K}\left(\boldsymbol{X}_{1},\boldsymbol{X}_{1}\right)\right\|_{\infty}\leq\varepsilon_{11}$$
(60)

where 
$$\varepsilon_{11} = \frac{1}{r^2} \left[ \left( \sigma \xi + \frac{\|\mathcal{D}(\boldsymbol{X}_1, \boldsymbol{X}_1)\|_{\infty}}{\sqrt{2}} \right)^2 - \frac{\|\mathcal{D}(\boldsymbol{X}_1, \boldsymbol{X}_1)\|_{\infty}^2}{2} \right]$$
. It implies that  
 $\mathcal{K}(\boldsymbol{X}_1, \boldsymbol{X}_1) - \varepsilon_{11} \mathbb{I}_{n_1} \mathbb{I}_{n_1}^T \le \mathcal{K}(\boldsymbol{X}_1 + \boldsymbol{\Delta}_1, \boldsymbol{X}_1 + \boldsymbol{\Delta}_1) \le \mathcal{K}(\boldsymbol{X}_1, \boldsymbol{X}_1) + \varepsilon_{11} \mathbb{I}_{n_1} \mathbb{I}_{n_1}^T$ 
(61)

Analogously, with probability at least  $1 - n_2^2 e^{-t}$ ,  $T_4$  admits

$$\mathcal{K}(\boldsymbol{X}_{2},\boldsymbol{X}_{2}) - \varepsilon_{22}\mathbb{I}_{n_{2}}\mathbb{I}_{n_{2}}^{T} \leq \mathcal{K}(\boldsymbol{X}_{2} + \boldsymbol{\Delta}_{2},\boldsymbol{X}_{2} + \boldsymbol{\Delta}_{2}) \leq \mathcal{K}(\boldsymbol{X}_{2},\boldsymbol{X}_{2}) + \varepsilon_{22}\mathbb{I}_{n_{2}}\mathbb{I}_{n_{2}}^{T}$$
(62)

where 
$$\varepsilon_{22} = \frac{1}{r^2} \left[ \left( \sigma \xi + \frac{\|\mathcal{D}(\boldsymbol{X}_2, \boldsymbol{X}_2)\|_{\infty}}{\sqrt{2}} \right)^2 - \frac{\|\mathcal{D}(\boldsymbol{X}_2, \boldsymbol{X}_2)\|_{\infty}^2}{2} \right].$$

In terms of  $T_2$ , with probability at least  $1 - n_1 n_2 e^{-t}$ , we have by Lemma 4.2 that

$$\mathcal{K}(\boldsymbol{X}_{1},\boldsymbol{X}_{2}) - \varepsilon_{12}\mathbb{I}_{n_{1}}\mathbb{I}_{n_{2}}^{T} \leq \mathcal{K}(\boldsymbol{X}_{1} + \boldsymbol{\Delta}_{1},\boldsymbol{X}_{2} + \boldsymbol{\Delta}_{2}) \leq \mathcal{K}(\boldsymbol{X}_{1},\boldsymbol{X}_{2}) + \varepsilon_{12}\mathbb{I}_{n_{1}}\mathbb{I}_{n_{2}}^{T}$$

$$\begin{bmatrix} \left( \langle \boldsymbol{\varepsilon}_{1} \rangle + \|\mathcal{D}(\boldsymbol{X}_{1},\boldsymbol{X}_{2})\|_{\infty} \right)^{2} & \|\mathcal{D}(\boldsymbol{X}_{1},\boldsymbol{X}_{2})\|_{\infty}^{2} \end{bmatrix}$$

$$(63)$$

where  $\varepsilon_{12} = \frac{1}{r^2} \left[ \left( \sigma \xi + \frac{\|\mathcal{D}(\boldsymbol{X}_1, \boldsymbol{X}_2)\|_{\infty}}{\sqrt{2}} \right)^2 - \frac{\|\mathcal{D}(\boldsymbol{X}_1, \boldsymbol{X}_2)\|_{\infty}^2}{2} \right]$ 

However, since both  $S_{12}$  and  $S_{21}$  may have positive or negative entries, it is a little difficult to directly use Lemma 4.2 to deduce some bounds on  $T_2$  and  $T_5$ . One way introduced here is to use the decomposition that  $S = S^+ - S^-$  for any given matrix  $S \in \mathcal{M}_{m,n}(\mathbb{R})$  where  $S^+ = [\max(0, S_{i,j})]_{i \in [m], j \in [n]}$  and  $S^- = [\max(0, -S_{i,j})]_{i \in [m], j \in [n]}$ . Clearly, both  $S^+$  and  $S^-$  are nonnegative matrices. Besides, one can verify  $[|S_{i,j}|]_{i \in [m], j \in [n]} = |S| = S^+ + S^-$ .

That is, we have

$$S_{12} = S_{12}^+ - S_{12}^-$$
 and  $S_{21} = S_{21}^+ - S_{21}^-$  (64)

where  $S_{12}^+, S_{12}^-, S_{21}^+, S_{21}^-$  are all nonnegative matrices.

Then, it follows from Lemmas 4.2 and I.1 that

$$-2\mathcal{K}(\mathbf{X}_{1} + \mathbf{\Delta}_{1}, \mathbf{X}_{2} + \mathbf{\Delta}_{2})\mathbf{S}_{12}$$

$$= -2\mathcal{K}(\mathbf{X}_{1} + \mathbf{\Delta}_{1}, \mathbf{X}_{2} + \mathbf{\Delta}_{2})(\mathbf{S}_{12}^{+} - \mathbf{S}_{12}^{-})$$

$$= -2\mathcal{K}(\mathbf{X}_{1} + \mathbf{\Delta}_{1}, \mathbf{X}_{2} + \mathbf{\Delta}_{2})\mathbf{S}_{12}^{+} + 2\mathcal{K}(\mathbf{X}_{1} + \mathbf{\Delta}_{1}, \mathbf{X}_{2} + \mathbf{\Delta}_{2})\mathbf{S}_{12}^{-}$$

$$\leq -2(\mathcal{K}(\mathbf{X}_{1}, \mathbf{X}_{2}) - \varepsilon_{12}\mathbb{I}_{n_{1}}\mathbb{I}_{n_{2}}^{T})\mathbf{S}_{12}^{+} + 2\mathcal{K}(\mathbf{X}_{1}, \mathbf{X}_{2}) + \varepsilon_{12}\mathbb{I}_{n_{1}}\mathbb{I}_{n_{2}}^{T})\mathbf{S}_{12}^{-}$$

$$= -2\mathcal{K}(\mathbf{X}_{1}, \mathbf{X}_{2})\mathbf{S}_{12}^{+} + 2\varepsilon_{12}\mathbb{I}_{n_{1}}\mathbb{I}_{n_{2}}^{T}\mathbf{S}_{12}^{+} + 2\mathcal{K}(\mathbf{X}_{1}, \mathbf{X}_{2})\mathbf{S}_{12}^{-} + 2\varepsilon_{12}\mathbb{I}_{n_{1}}\mathbb{I}_{n_{2}}^{T}\mathbf{S}_{12}^{-}$$

$$= -2\mathcal{K}(\mathbf{X}_{1}, \mathbf{X}_{2})(\mathbf{S}_{12}^{+} - \mathbf{S}_{12}^{-}) + 2\varepsilon_{12}\mathbb{I}_{n_{1}}\mathbb{I}_{n_{2}}^{T}(\mathbf{S}_{12}^{+} + \mathbf{S}_{12}^{-})$$

$$= -2\mathcal{K}(\mathbf{X}_{1}, \mathbf{X}_{2})\mathbf{S}_{12} + 2\varepsilon_{12}\mathbb{I}_{n_{1}}\mathbb{I}_{n_{2}}^{T}|\mathbf{S}_{12}|$$
(65)

where we used the fact that for a nonnegative C,  $B_l C \leq AC \leq B_u C$  if  $B_l \leq A \leq B_u$ .

#### A PREPRINT

Analogously,  $T_5$  admits

$$-2\mathcal{K}(\boldsymbol{X}_{2}+\boldsymbol{\Delta}_{2},\boldsymbol{X}_{1}+\boldsymbol{\Delta}_{1})\boldsymbol{S}_{12} \leq -2\mathcal{K}(\boldsymbol{X}_{2},\boldsymbol{X}_{1})\boldsymbol{S}_{21}+2\varepsilon_{21}\mathbb{I}_{n_{2}}\mathbb{I}_{n_{1}}^{T}|\boldsymbol{S}_{21}|$$

$$\tag{66}$$

where  $\varepsilon_{21} = \frac{1}{r^2} \left[ \left( \sigma \xi + \frac{\|\mathcal{D}(\boldsymbol{X}_2, \boldsymbol{X}_1)\|_{\infty}}{\sqrt{2}} \right)^2 - \frac{\|\mathcal{D}(\boldsymbol{X}_2, \boldsymbol{X}_1)\|_{\infty}^2}{2} \right]$ . By observing that  $\|\mathcal{D}(\boldsymbol{X}_1, \boldsymbol{X}_2)\|_{\infty} = \|\mathcal{D}(\boldsymbol{X}_2, \boldsymbol{X}_1)\|_{\infty}$ , we also have  $\varepsilon_{12} = \varepsilon_{21}$ .

For  $T_3$ , it follows from Lemma 4.2 that

$$S_{12}^{T}\mathcal{K}(\mathbf{X}_{2} + \mathbf{\Delta}_{2}, \mathbf{X}_{2} + \mathbf{\Delta}_{2})S_{12}$$

$$= (S_{12}^{+} - S_{12}^{-})^{T}\mathcal{K}(\mathbf{X}_{2} + \mathbf{\Delta}_{2}, \mathbf{X}_{2} + \mathbf{\Delta}_{2})(S_{12}^{+} - S_{12}^{-})$$

$$= ((S_{12}^{+})^{T} - (S_{12}^{-})^{T})\mathcal{K}(\mathbf{X}_{2} + \mathbf{\Delta}_{2}, \mathbf{X}_{2} + \mathbf{\Delta}_{2})(S_{12}^{+} - S_{12}^{-})$$

$$= \underbrace{(S_{12}^{+})^{T}\mathcal{K}(\mathbf{X}_{2} + \mathbf{\Delta}_{2}, \mathbf{X}_{2} + \mathbf{\Delta}_{2})S_{12}^{+}}_{=T_{7}} \underbrace{-(S_{12}^{+})^{T}\mathcal{K}(\mathbf{X}_{2} + \mathbf{\Delta}_{2}, \mathbf{X}_{2} + \mathbf{\Delta}_{2})S_{12}^{-}}_{=T_{8}}$$

$$\underbrace{-(S_{12}^{-})^{T}\mathcal{K}(\mathbf{X}_{2} + \mathbf{\Delta}_{2}, \mathbf{X}_{2} + \mathbf{\Delta}_{2})S_{12}^{+}}_{=T_{9}} + \underbrace{(S_{12}^{-})^{T}\mathcal{K}(\mathbf{X}_{2} + \mathbf{\Delta}_{2}, \mathbf{X}_{2} + \mathbf{\Delta}_{2})S_{12}^{-}}_{=T_{10}}$$
(67)

For  $T_7$ , it follows from Lemmas 4.2 and I.2 that

$$(\mathbf{S}_{12}^{+})^{T} \mathcal{K}(\mathbf{X}_{2} + \mathbf{\Delta}_{2}, \mathbf{X}_{2} + \mathbf{\Delta}_{2}) \mathbf{S}_{12}^{+}$$

$$\leq (\mathbf{S}_{12}^{+})^{T} (\mathcal{K}(\mathbf{X}_{2}, \mathbf{X}_{2}) + \varepsilon_{22} \mathbb{I}_{n_{2}} \mathbb{I}_{n_{2}}^{T}) \mathbf{S}_{12}^{+}$$

$$= (\mathbf{S}_{12}^{+})^{T} \mathcal{K}(\mathbf{X}_{2}, \mathbf{X}_{2}) \mathbf{S}_{12}^{+} + \varepsilon_{22} (\mathbf{S}_{12}^{+})^{T} \mathbb{I}_{n_{2}} \mathbb{I}_{n_{2}}^{T} \mathbf{S}_{12}^{+}$$
(68)

Analogously,  $T_{10}$  admits

$$(\boldsymbol{S}_{12}^{-})^{T} \mathcal{K}(\boldsymbol{X}_{2} + \boldsymbol{\Delta}_{2}, \boldsymbol{X}_{2} + \boldsymbol{\Delta}_{2}) \boldsymbol{S}_{12}^{-} \leq (\boldsymbol{S}_{12}^{-})^{T} \mathcal{K}(\boldsymbol{X}_{2}, \boldsymbol{X}_{2}) \boldsymbol{S}_{12}^{-} + \varepsilon_{22} (\boldsymbol{S}_{12}^{-})^{T} \mathbb{I}_{n_{2}} \mathbb{I}_{n_{2}}^{T} \boldsymbol{S}_{12}^{-}.$$
(69) one has

In terms of  $T_8$ , one has

$$- (\mathbf{S}_{12}^{+})^{T} \mathcal{K} (\mathbf{X}_{2} + \mathbf{\Delta}_{2}, \mathbf{X}_{2} + \mathbf{\Delta}_{2}) \mathbf{S}_{12}^{-}$$

$$\leq - (\mathbf{S}_{12}^{+})^{T} (\mathcal{K} (\mathbf{X}_{2}, \mathbf{X}_{2}) - \varepsilon_{22} \mathbb{I}_{n_{2}} \mathbb{I}_{n_{2}}^{T}) \mathbf{S}_{12}^{-}$$

$$= - (\mathbf{S}_{12}^{+})^{T} \mathcal{K} (\mathbf{X}_{2}, \mathbf{X}_{2}) \mathbf{S}_{12}^{-} + \varepsilon_{22} (\mathbf{S}_{12}^{+})^{T} \mathbb{I}_{n_{2}} \mathbb{I}_{n_{2}}^{T} \mathbf{S}_{12}^{-}$$
(70)

Analogously,  $T_9$  admits

$$-(S_{12}^{-})^{T}\mathcal{K}(X_{2}+\Delta_{2},X_{2}+\Delta_{2})S_{12}^{+} \leq -(S_{12}^{-})^{T}\mathcal{K}(X_{2},X_{2})S_{12}^{+} + \varepsilon_{22}(S_{12}^{-})^{T}\mathbb{I}_{n_{2}}\mathbb{I}_{n_{2}}^{T}S_{12}^{+}$$
(71)  
we have

Thus, for  $T_3$ , we have

$$S_{12}^{T}\mathcal{K}(\mathbf{X}_{2} + \mathbf{\Delta}_{2}, \mathbf{X}_{2} + \mathbf{\Delta}_{2})S_{12}$$

$$\leq (S_{12}^{+})^{T}\mathcal{K}(\mathbf{X}_{2}, \mathbf{X}_{2})S_{12}^{+} + \varepsilon_{22}(S_{12}^{+})^{T}\mathbb{I}_{n_{2}}\mathbb{I}_{n_{2}}^{T}S_{12}^{+}$$

$$- (S_{12}^{+})^{T}\mathcal{K}(\mathbf{X}_{2}, \mathbf{X}_{2})S_{12}^{-} + \varepsilon_{22}(S_{12}^{-})^{T}\mathbb{I}_{n_{2}}\mathbb{I}_{n_{2}}^{T}S_{12}^{-}$$

$$- (S_{12}^{-})^{T}\mathcal{K}(\mathbf{X}_{2}, \mathbf{X}_{2})S_{12}^{+} + \varepsilon_{22}(S_{12}^{-})^{T}\mathbb{I}_{n_{2}}\mathbb{I}_{n_{2}}^{T}S_{12}^{+}$$

$$+ (S_{12}^{-})^{T}\mathcal{K}(\mathbf{X}_{2}, \mathbf{X}_{2})S_{12}^{-} + \varepsilon_{22}(S_{12}^{-})^{T}\mathbb{I}_{n_{2}}\mathbb{I}_{n_{2}}^{T}S_{12}^{-}$$

$$= (S_{12}^{+} - S_{12}^{-})^{T}\mathcal{K}(\mathbf{X}_{2}, \mathbf{X}_{2})(S_{12}^{+} - S^{-})$$

$$+ \varepsilon_{22}(S_{12}^{+} + S_{12}^{-})^{T}\mathbb{I}_{n_{2}}\mathbb{I}_{n_{2}}^{T}(S_{12}^{+} + S^{-})$$

$$= S_{12}^{T}\mathcal{K}(\mathbf{X}_{2}, \mathbf{X}_{2})S_{12} + \varepsilon_{22}|S_{12}|^{T}\mathbb{I}_{n_{2}}\mathbb{I}_{n_{2}}^{T}|S_{12}|$$
(72)

Analogously,  $T_6$  admits

$$\boldsymbol{S}_{21}^{T}\mathcal{K}(\boldsymbol{X}_{1}+\boldsymbol{\Delta}_{1},\boldsymbol{X}_{1}+\boldsymbol{\Delta}_{1})\boldsymbol{S}_{21} \leq \boldsymbol{S}_{21}^{T}\mathcal{K}(\boldsymbol{X}_{1},\boldsymbol{X}_{1})\boldsymbol{S}_{21}+\varepsilon_{11}|\boldsymbol{S}_{21}|^{T}\mathbb{I}_{n_{1}}\mathbb{I}_{n_{1}}^{T}|\boldsymbol{S}_{21}|$$
(73)

Thus, we have

$$\begin{aligned} &\|\phi(\boldsymbol{X}_{1} + \boldsymbol{\Delta}_{1}) - \phi(\boldsymbol{X}_{2} + \boldsymbol{\Delta}_{2})\boldsymbol{S}_{12}\|_{F}^{2} \\ = &\operatorname{Tr}(T_{1} + T_{2} + T_{3}) = \operatorname{Tr}(T_{1}) + \operatorname{Tr}(T_{2}) + \operatorname{Tr}(T_{3}) \\ &\leq &\operatorname{Tr}(\mathcal{K}(\boldsymbol{X}_{1}, \boldsymbol{X}_{1}) + \varepsilon_{11}\mathbb{I}_{n_{1}}\mathbb{I}_{n_{1}}^{T}) + \operatorname{Tr}(-2\mathcal{K}(\boldsymbol{X}_{1}, \boldsymbol{X}_{2})\boldsymbol{S}_{12} + 2\varepsilon_{12}\mathbb{I}_{n_{1}}\mathbb{I}_{n_{2}}^{T} \,|\boldsymbol{S}_{12}|) \\ &+ &\operatorname{Tr}(\boldsymbol{S}_{12}^{T}\mathcal{K}(\boldsymbol{X}_{2}, \boldsymbol{X}_{2})\boldsymbol{S}_{12} + \varepsilon_{22}|\boldsymbol{S}_{12}|^{T}\mathbb{I}_{n_{2}}\mathbb{I}_{n_{2}}^{T}|\boldsymbol{S}_{12}|) \\ = &\operatorname{Tr}(\mathcal{K}(\boldsymbol{X}_{1}, \boldsymbol{X}_{1}) - 2\mathcal{K}(\boldsymbol{X}_{1}, \boldsymbol{X}_{2})\boldsymbol{S}_{12} + \boldsymbol{S}_{12}^{T}\mathcal{K}(\boldsymbol{X}_{2}, \boldsymbol{X}_{2})\boldsymbol{S}_{12}) \\ &+ &\operatorname{Tr}(\varepsilon_{11}\mathbb{I}_{n_{1}}\mathbb{I}_{n_{1}}^{T} + 2\varepsilon_{12}\mathbb{I}_{n_{1}}\mathbb{I}_{n_{2}}^{T} \,|\boldsymbol{S}_{12}| + \varepsilon_{22}|\boldsymbol{S}_{12}|^{T}\mathbb{I}_{n_{2}}\mathbb{I}_{n_{2}}^{T}|\boldsymbol{S}_{12}|) \end{aligned}$$
(74)

If setting  $\varepsilon = \max{\{\varepsilon_{11}, \varepsilon_{12}, \varepsilon_{21}, \varepsilon_{22}\}}$ , we will be able to further simplify the preceding result as

$$\|\phi(\mathbf{X}_{1}+\boldsymbol{\Delta}_{1})-\phi(\mathbf{X}_{2}+\boldsymbol{\Delta}_{2})\mathbf{S}_{12}\|_{F}^{2} \leq \|\phi(\mathbf{X}_{1})-\phi(\mathbf{X}_{2})\mathbf{S}_{12}\|_{F}^{2} + \varepsilon \left\||\mathbf{S}_{12}|^{T}\mathbb{I}_{n_{2}}+\mathbb{I}_{n_{1}}\right\|_{2}^{2}$$
(75)

Analogously, we have

$$\|\phi(\mathbf{X}_{2} + \mathbf{\Delta}_{2}) - \phi(\mathbf{X}_{1} + \mathbf{\Delta}_{1})\mathbf{S}_{21}\|_{F}^{2} \le \|\phi(\mathbf{X}_{2}) - \phi(\mathbf{X}_{1})\mathbf{S}_{21}\|_{F}^{2} + \varepsilon \left\||\mathbf{S}_{21}|^{T}\mathbb{I}_{n_{1}} + \mathbb{I}_{n_{2}}\right\|_{2}^{2}$$
(76)

Therefore,

$$d(\mathbf{X}_{1} + \mathbf{\Delta}_{1}, \mathbf{X}_{2} + \mathbf{\Delta}_{2})$$

$$\leq \sqrt{w_{1} \| \phi(\mathbf{X}_{1} + \mathbf{\Delta}_{1}) - \phi(\mathbf{X}_{2} + \mathbf{\Delta}_{2}) \mathbf{S}_{12} \|_{F}^{2}} + w_{2} \| \phi(\mathbf{X}_{2} + \mathbf{\Delta}_{2}) - \phi(\mathbf{X}_{1} + \mathbf{\Delta}_{1}) \mathbf{S}_{21} \|_{F}^{2}}$$

$$\leq \left\{ w_{1}(\| \phi(\mathbf{X}_{1}) - \phi(\mathbf{X}_{2}) \mathbf{S}_{12} \|_{F}^{2} + \varepsilon \left\| |\mathbf{S}_{12}|^{T} \mathbb{I}_{n_{2}} + \mathbb{I}_{n_{1}} \right\|_{2}^{2} \right\}^{1/2}$$

$$+ w_{2}(\| \phi(\mathbf{X}_{2}) - \phi(\mathbf{X}_{1}) \mathbf{S}_{21} \|_{F}^{2} + \varepsilon \left\| |\mathbf{S}_{21}|^{T} \mathbb{I}_{n_{1}} + \mathbb{I}_{n_{2}} \right\|_{2}^{2} \right\}^{1/2}$$

$$\leq \sqrt{w_{1} \| \phi(\mathbf{X}_{1}) - \phi(\mathbf{X}_{2}) \mathbf{S}_{12} \|_{F}^{2} + w_{2} \| \phi(\mathbf{X}_{2}) - \phi(\mathbf{X}_{1}) \mathbf{S}_{21} \|_{F}^{2}}$$

$$+ \sqrt{w_{1} \varepsilon \| |\mathbf{S}_{12}|^{T} \mathbb{I}_{n_{2}} + \mathbb{I}_{n_{1}} \|_{2}^{2} + w_{2} \varepsilon \| |\mathbf{S}_{21}|^{T} \mathbb{I}_{n_{1}} + \mathbb{I}_{n_{2}} \|_{2}^{2}}$$

$$= d(\mathbf{X}_{1}, \mathbf{X}_{2}) + \sqrt{w_{1} \varepsilon \| |\mathbf{S}_{12}|^{T} \mathbb{I}_{n_{2}} + \mathbb{I}_{n_{1}} \|_{2}^{2} + w_{2} \varepsilon \| |\mathbf{S}_{21}|^{T} \mathbb{I}_{n_{1}} + \mathbb{I}_{n_{2}} \|_{2}^{2}}$$
(77)

In the derivation above, we use the Lemma I.3 for the third inequality and get the last inequality by setting both  $S_{12}$  and  $S_{21}$  to be the values such that  $\sqrt{w_1 \|\phi(X_1) - \phi(X_2)S_{12}\|_F^2} + w_2 \|\phi(X_2) - \phi(X_1)S_{21}\|_F^2}$  is exactly  $d(X_1, X_2)$  because  $S_{12}$  and  $S_{21}$  are both arbitrary here.

By symmetry, one immediately has

$$d(\mathbf{X}_{1} + \mathbf{\Delta}_{1}, \mathbf{X}_{2} + \mathbf{\Delta}_{2}) \ge d(\mathbf{X}_{1}, \mathbf{X}_{2}) - \sqrt{w_{1}\varepsilon \left\| |\mathbf{S}_{12}|^{T} \mathbb{I}_{n_{2}} + \mathbb{I}_{n_{1}} \right\|_{2}^{2} + w_{2}\varepsilon \left\| |\mathbf{S}_{21}|^{T} \mathbb{I}_{n_{1}} + \mathbb{I}_{n_{2}} \right\|_{2}^{2}}$$
(78)

Nevertheless, since  $S_{12}$  and  $S_{21}$  are both unknown, we further give a bound on the second term in the last equality:

$$\begin{aligned} \| |\mathbf{S}_{12}|^{T} \mathbb{I}_{n_{2}} + \mathbb{I}_{n_{1}} \|_{2}^{2} &\leq (\| |\mathbf{S}_{12}|^{T} \mathbb{I}_{n_{2}} \|_{2} + \| \mathbb{I}_{n_{1}} \|_{2})^{2} \\ &\leq (\| |\mathbf{S}_{12}|^{T} \|_{F} \| \mathbb{I}_{n_{2}} \|_{2} + \| \mathbb{I}_{n_{1}} \|_{2})^{2} \\ &= (\| \mathbf{S}_{12} \|_{F} \| \mathbb{I}_{n_{2}} \|_{2} + \| \mathbb{I}_{n_{1}} \|_{2})^{2} \\ &\leq (\sqrt{\operatorname{Rank}(\mathbf{S}_{12})} \| \mathbf{S}_{12} \|_{2} \| \mathbb{I}_{n_{2}} \|_{2} + \| \mathbb{I}_{n_{1}} \|_{2})^{2} \\ &\leq (\sqrt{\operatorname{Rank}(\mathbf{S}_{12})} \| \mathbf{S}_{12} \|_{2} \| \mathbb{I}_{n_{2}} \|_{2} + \| \mathbb{I}_{n_{1}} \|_{2})^{2} \\ &\leq (\sqrt{\operatorname{Rank}(\mathbf{S}_{12})} \| \mathbf{S}_{12} \|_{2} \| \mathbb{I}_{n_{2}} \|_{2} + \| \mathbb{I}_{n_{1}} \|_{2})^{2} \\ &\leq (\sqrt{\operatorname{Rank}(\mathbf{S}_{12})} \| \mathbf{S}_{12} \|_{2} \| \mathbb{I}_{n_{2}} \|_{2} + \| \mathbb{I}_{n_{1}} \|_{2})^{2} \\ &\leq (\sqrt{\operatorname{Rank}(\mathbf{S}_{12})} \| \mathbf{S}_{12} \|_{2} + \| \mathbb{I}_{n_{1}} \|_{2})^{2} \\ &\leq (\sqrt{\operatorname{Rank}(\mathbf{S}_{12})} \| \mathbf{S}_{12} \|_{2} + \sqrt{\operatorname{Rank}(\mathbf{S}_{12})} \|_{2}^{2} \\ &\leq (\sqrt{\operatorname{Rank}(\mathbf{S}_{12})} \| \mathbf{S}_{12} \|_{2} + \| \mathbb{I}_{n_{1}} \|_{2})^{2} \\ &\leq (\sqrt{\operatorname{Rank}(\mathbf{S}_{12})} \| \mathbf{S}_{12} \|_{2} + \| \mathbb{I}_{n_{1}} \|_{2})^{2} \\ &\leq (\sqrt{\operatorname{Rank}(\mathbf{S}_{12})} \| \mathbf{S}_{12} \|_{2} \| \mathbf{S}_{12} \|_{2} + \| \mathbb{I}_{n_{1}} \|_{2})^{2} \\ &\leq (\sqrt{\operatorname{Rank}(\mathbf{S}_{12})} \| \mathbf{S}_{12} \|_{2} + \sqrt{\operatorname{Rank}(\mathbf{S}_{12})} \|_{2}^{2} \\ &\leq (\sqrt{\operatorname{Rank}(\mathbf{S}_{12})} \| \mathbf{S}_{12} \|_{2} + \| \mathbb{I}_{n_{1}} \|_{2})^{2} \\ &\leq (\sqrt{\operatorname{Rank}(\mathbf{S}_{12})} \| \mathbf{S}_{12} \|_{2} \| \mathbf{S}_{12} \|_{2} \| \mathbf{S}_{12} \|_{2} \| \mathbf{S}_{12} \|_{2}^{2} \| \mathbf{S}_$$

Analogously, we have

$$\||\boldsymbol{S}_{21}|^T \mathbb{I}_{n_1} + \mathbb{I}_{n_2}\|_2^2 \le 4n_1 n_2$$
(80)

Thus,

$$\sqrt{w_1 \varepsilon} \| |\mathbf{S}_{12}|^T \mathbb{I}_{n_2} + \mathbb{I}_{n_1} \|_2^2 + w_2 \varepsilon} \| |\mathbf{S}_{21}|^T \mathbb{I}_{n_1} + \mathbb{I}_{n_2} \|_2^2$$
(81)

$$\leq \sqrt{w_1\varepsilon \cdot 4n_1n_2 + w_2\varepsilon \cdot 4n_1n_2} = 2\sqrt{(w_1 + w_2)\varepsilon n_1n_2}$$

Finally, we conclude

where  $\psi_{\varepsilon}(n_1, n_2) = 2\sqrt{(w_1 + w_2)\varepsilon n_1 n_2}$ .