Optical-Flow Guided Prompt Optimization for Coherent Video Generation

Hyelin Nam^{*}, Jaemin Kim^{*}, Dohun Lee, Jong Chul Ye Kim Jaechul Graduate School of AI, KAIST

*: Equal Contribution

{hyelin.nam, kjm981995, leedh7, jong.ye}@kaist.ac.kr

Base	Ours	Base	Ours
"Close up video c	of japanese food."	"Person dancing	in a dark room."
Base	Ours	Base	Ours

"Time lapse video of a farm during sunset."

"Video of a train tracks."

Figure 1. **MotionPrompt** enhances temporal consistency and motion smoothness in text-to-video diffusion models by combining optical flow guidance with prompt optimization. It can be combined with a range of text-to-video diffusion models to produce visually coherent video sequences that closely align with intended motion while preserving content fidelity. *Best viewed with Acrobat Reader. Click each image to play the video clip.*

Abstract

While text-to-video diffusion models have made significant strides, many still face challenges in generating videos with temporal consistency. Within diffusion frameworks, guidance techniques have proven effective in enhancing output quality during inference; however, applying these methods to video diffusion models introduces additional complexity of handling computations across entire sequences. To address this, we propose a novel framework called **MotionPrompt** that guides the video generation process via optical flow. Specifically, we train a discriminator to distinguish optical flow between random pairs of frames from real videos and generated ones. Given that prompts can influence the entire video, we optimize learnable token embeddings during reverse sampling steps by using gradients from a trained discriminator applied to random frame pairs. This approach allows our method to generate visually coherent video sequences that closely reflect natural motion dynamics, without compromising the fidelity of the generated content. We demonstrate the effectiveness of our approach across various models. Project Page: https://motionprompt.github.io/

1. Introduction

Recently, diffusion models have become the de-facto standard for image generation. In particular, text-to-image (T2I) diffusion models [7, 27] have gained significant attention due to their ability to enable users control over the generation process via text prompts.

Building on these advancements, research has now progressed toward text-to-video (T2V) diffusion models [3, 13, 34] that generate videos which are both visually engaging and contextually coherent. Despite these advances, achieving temporally consistent videos remains a challenge in many T2V models. Although recent work has attempted to address this, many proposed methods rely on fine-tuning [10] or introduce unnecessary interventions that can potentially adversely impact [4, 19].

In diffusion frameworks, guidance is a commonly used technique to obtain samples aligned with specific objectives during inference. For example, in diffusion inverse solvers (DIS) [5, 18, 31], the guidance is usually given in the form of the likelihood function from the data consistency terms. However, a key technical issue in diffusion model guidance is that intermediate samples are corrupted by the additive Gaussian noise from the forward diffusion processes, making the computation of the likelihood term computationally prohibitive [5]. To address this issue, diffusion posterior sampling (DPS) [5] approximates the likelihood function around the posterior mean, computed using Tweedie's formula [9]. Another way to applying guidance is fine-tuning of the underlying diffusion models. For example, in DiffusionCLIP [17], the diffusion model for reverse sampling is fine-tuned using a directional CLIP guidance to generate images that align with a target text prompt.

However, applying these well-established techniques to video diffusion models (VDM) poses significant technical challenges. Unlike image generation, VDMs require the modeling of dependencies of across frames. For instance, if DPS is applied to VDMs, backpropagation must occur across all frames, making the process not only computationally expensive but also prone to instability. Applying fine-tuning of a VDM is even more challenging due to the model's large size. As a result, there remains a lack of a reliable, computationally efficient guidance mechanism that ensures temporal coherence across frames-a crucial factor in generating realistic videos.

Recently, semantic-preserving prompt optimization method has been proposed for generating minority images [33]. This approach integrates learnable tokens into a given prompt P and updates their embeddings on-the-fly during inference based on specific optimization criteria.

While the original motivation of this work was different from reducing computational burden, we found that this onthe-fly prompt optimization concept aligns well with VDM guidance as a novel and computationally efficient guidance method, as the text prompt can influence all frames simultaneously.

Specifically, our new method, *MotionPrompt*, is designed to enhance temporal consistency in video generation while preserving the semantics through inference-time prompt optimization. By leveraging the global influence of the text prompt, MotionPrompt reduces the computational demands of entire sequence guidance, enabling indirect control over the latent video representation through gradients computed from only a subset of frames. Specifically, we append a placeholder string *S* to the prompt *P* similar to [33], which serves as a marker for the learnable tokens. This approach preserves desired attributes across the video sequence and maintain the semantic meaning of the original prompt.

To further enhance temporal coherence in generated videos while preserving semantic integrity, our method incorporates a discriminator that uses optical flow to evaluate temporal consistency and guide prompt optimization. Specifically, we first train a discriminator to distinguish optical flow between random pairs of frames from real and generated videos. During sampling, a subset of generated frames is evaluated by the discriminator to assess the realism of their relative motion, as measured by optical flow. This process enables MotionPrompt to refine generated frames, achieving more natural and realistic motion patterns. In summary, our contributions are as follows:

- We propose MotionPrompt-a novel video guidance method that uses on-the-fly semantic prompt optimization to enhance temporal consistency and motion coherence in generated videos, without requiring diffusion models retraining or gradient calculations for every frame.
- By utilizing an optical flow-based discriminator to guide prompt optimization, we enforce temporal consistency in generated videos, enabling smoother, more realistic motion by aligning flows with real-world patterns while minimizing impact on samples already close to real videos.

2. Related Works

Video Latent Diffusion Models. Video latent diffusion models [14] have gained attraction for their ability to efficiently generate videos by operating within a compressed latent space, thereby reducing the computational cost and memory demands associated with high-resolution video generation. Building on this approach, VideoCrafter [2, 3], Animated-Diff [13] and Lavie [34] extended latent diffusion to handle text-to-video generation to produce contextually relevant and controllable video outputs. While these advancements have significantly improved video generation, ensuring temporal consistency remains challenging. FreeInit [37] alleviates this problem by refining the initial noise to ensure low-frequency information. While temporal consistency is increased, the process of iteratively obtaining clean videos is computationally expensive and can result in a loss of detail. UniCtrl [4] and VideoGuide [19] address this issue by introducing attention injection and leveraging different pre-trained video diffusion models, respectively. However, these approaches can sometimes negatively impact performance: UniCtrl's injection mechanism struggles with handle color changes, while VideoGuide depends on the performance of the additional pre-trained model. Nevertheless, these methods are orthogonal to ours, as we optimize the prompt, and can be combined to further enhance video generation quality.

Video Synthesis with Optical Flow. Optical flow is a vector field that captures pixel-level motion patterns between two images. It has long been used to extract and control motion in visual data [11, 28, 29]. In the context of video synthesis, optical flow is particularly useful for guiding the generation of coherent and smooth motion. In image-to-video generation, several methods bypass the challenge of directly producing videos with natural motion by first generating optical flow and then using it as a basis for video synthesis [21, 23, 24]. Similarly in video inpainting, optical flow completion models are used prior to full video inpainting to produce natural and temporally consistent videos [12, 20]. FlowVid [22] trained a video diffusion models (VDM) that leverages optical flow as a temporal cue to achieve consistent video-to-video synthesis. Inspired by these, we hypothesize that improving the optical flow of the generated video would directly enhance its temporal consistency and motion smoothness in T2V generation with VDMs. Unlike previous approaches that use a separate optical flow generation module or reference optical flow, we employ a discriminator trained to assess the realism of the input optical flow and to guide sampling towards more realistic optical flow.

Prompt Optimization. Prompting is an effective inferencetime technique for enhancing pre-trained model performance on specific subtasks by guiding model responses with carefully crafted inputs. Widely used in modern language and vision-language models [35, 39, 40], this concept has also been extended to text-to-image diffusion models, proving effective across diverse tasks such as image editing [25, 36], minority sampling [33], and inverse problem solving [6]. However, these works mainly focus on image domain, and prompt optimization remains under-explored in the context of video generation. To the best of our knowledge, this is the first work to apply on-the-fly prompt tuning to VDMs.

3. Main Contribution: MotionPrompt

3.1. Conditional Video Diffusion

Video latent diffusion models encode N-frame clean video, $\{\boldsymbol{x}^{(i)}\}_{i=1}^{N} \in \mathbb{R}^{N \times C \times H \times W}$, to $\{\boldsymbol{z}_{0}^{(i)}\}_{i=1}^{N}$ using an encoder \mathcal{E} , where C, H and W represent channel, height and width of the video, respectively. Unless otherwise noted, we simply denote \boldsymbol{z}_{0} as $\{\boldsymbol{z}_{0}^{(i)}\}_{i=1}^{N}$ for convenience and $\boldsymbol{z}_{0} \sim p_{0}(\boldsymbol{z})$.

The diffusion model aims to estimate the noise in the noised latent z_t from the forward diffusion process [7]

$$q(\boldsymbol{z}_t | \boldsymbol{z}_0) = \mathcal{N}(\boldsymbol{z}_t; \sqrt{1 - \bar{\alpha}_t} \, \boldsymbol{z}_0, \bar{\alpha}_t \mathbf{I}), \tag{1}$$

where $\bar{\alpha}_t$ is the noise scheduling coefficient at timestep *t*. In the text-to-video diffusion model, the text condition is provided as an additional input. Given a prompt *P*, the text embedding **c** is obtained through the text encoder $\mathcal{E}_{\text{text}}$, i.e., $\mathbf{c} = \mathcal{E}_{\text{text}}(P)$. Then, the training objective is to minimize

$$\mathbb{E}_{\mathbf{z}_0,\boldsymbol{\epsilon},t,\mathbf{c}}\left[\|\boldsymbol{\epsilon}-\boldsymbol{\epsilon}_{\theta}(\mathbf{z}_t,t,\mathbf{c})\|^2\right],$$
(2)

where $\boldsymbol{\epsilon} \sim \mathcal{N}(0, \mathbf{I})$, and $\boldsymbol{\epsilon}_{\theta}(\mathbf{z}_t, t, \mathbf{c})$ denotes the diffusion model parameterized by θ with the text condition \mathbf{c} and the noisy latent \mathbf{z}_t at t. Once the diffusion model is trained, reverse diffusion sampling is performed. For example, in DDIM [30], the reverse diffusion follows:

$$\boldsymbol{z}_{t-1} = \sqrt{\alpha_{t-1}} \hat{\boldsymbol{z}}_t + \sqrt{1 - \alpha_{t-1}} \boldsymbol{\epsilon}_{\boldsymbol{\theta}}(\boldsymbol{z}_t, t, \boldsymbol{c}) \qquad (3)$$

$$\hat{\boldsymbol{z}}_t = \frac{1}{\sqrt{\alpha_t}} \left(\boldsymbol{z}_t - \sqrt{1 - \alpha_t} \boldsymbol{\epsilon}_{\theta}(\boldsymbol{z}_t, t, \boldsymbol{c}) \right), \quad (4)$$

where \hat{z}_t denotes the denoised sample at t, is obtained from Tweedie's formula [9]. To enhance the impact of the text condition, we applied classifier-free guidance (CFG) [15] to all ϵ predictions. The modified prediction is given by:

$$\boldsymbol{\epsilon}_{\theta}^{w}(\mathbf{z}_{t}, t, \mathbf{c}) = \boldsymbol{\epsilon}_{\theta}(\mathbf{z}_{t}, t, \emptyset) + w \left[\boldsymbol{\epsilon}_{\theta}(\mathbf{z}_{t}, t, \mathbf{c}) - \boldsymbol{\epsilon}_{\theta}(\mathbf{z}_{t}, t, \emptyset)\right],$$
⁽⁵⁾

where w denotes the guidance scale and \emptyset represents the null text prompt. Thus, unless specified otherwise, $\epsilon_{\theta}(\cdot)$ denotes terms with CFG applied.

So far, we have discussed text conditioned diffusion sampling. Moving beyond this, to navigate the sampling process in a way that minimizes a general loss function $\ell(z)$, it is essential to find the solution on the correct clean manifold:

$$\min_{\boldsymbol{z} \in \mathcal{M}} \ell(\boldsymbol{z}) \tag{6}$$

where \mathcal{M} represents the clean data manifold sampled from the unconditional distribution $p_0(z)$. In DPS [5], this is achieved by enforcing the updated estimate from the noisy sample $x_t \in \mathcal{M}_t$ to be constrained to stay on the same noisy manifold \mathcal{M}_t .

$$\boldsymbol{z}_{t-1} = \sqrt{\bar{\alpha}_{t-1}} \left(\boldsymbol{z}_t - \gamma_t \nabla_{\boldsymbol{z}_t} \ell(\hat{\boldsymbol{z}}_t) \right) + \sqrt{1 - \bar{\alpha}_{t-1}} \boldsymbol{\epsilon}_{\theta}(\boldsymbol{z}_t, t, \boldsymbol{c})$$
(7)

where $\gamma_t > 0$ denotes the step size.

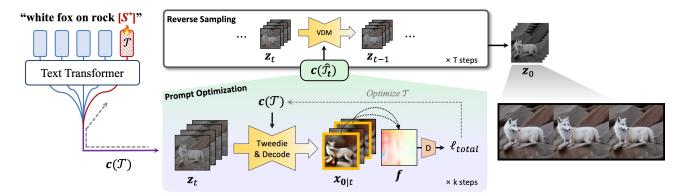


Figure 2. **Overall pipeline of MotionPrompt**. MotionPrompt enhances temporal consistency in text-to-video diffusion models by combining prompt optimization with an optical flow-based discriminator. Leveraging gradients from a subset of frames and aligning optical flow with real-world motion patterns, MotionPrompt efficiently generates videos with smooth, realistic motion and strong contextual coherence.

3.2. Prompt Optimization for Video Guidance

While direct guidance of the latent representation using (7) has proven effective in image generation, calculating $\nabla_{z_t} \ell(\hat{z}_t)$ in the video domain poses significant challenges. Specifically, calculating the gradient of all frames is computationally expensive. Providing guidance for only selected frames may reduce memory usage, but this can disrupt frame-to-frame consistency, resulting in inconsistencies in appearance, motion, and coherence throughout the video.

To address this, we employ the prompt optimization method and extend it to capitalize the text prompt's influence across the entire video. This approach enables indirect control of the latent video representation by using gradients derived from only a subset of frames, rather than necessitating gradients for every frame. Specifically, instead of using (6) for the latent, we introduce an inference-time optimization problem with respect to the text embedding c:

$$\hat{\boldsymbol{c}}_t = \arg\min_{\boldsymbol{c}} \ell(\boldsymbol{z}_t, \boldsymbol{c}) \tag{8}$$

One of the most important advantages of this approach is that it enables the use of a simple reverse diffusion process:

$$\boldsymbol{z}_{t-1} = \sqrt{\bar{\alpha}_{t-1}} \boldsymbol{z}_t(\hat{\boldsymbol{c}}_t) + \sqrt{1 - \bar{\alpha}_{t-1}} \boldsymbol{\epsilon}_{\theta}(\boldsymbol{z}_t, t, \hat{\boldsymbol{c}}_t) \quad (9)$$

$$\hat{\boldsymbol{z}}_t(\hat{\boldsymbol{c}}_t) = \left(\boldsymbol{z}_t - \sqrt{1 - \alpha_t} \boldsymbol{\epsilon}_{\theta}(\boldsymbol{z}_t, t, \hat{\boldsymbol{c}}_t)\right) / \sqrt{\alpha_t}$$
(10)

Furthermore, to preserve the semantic meaning of the original prompt, rather than optimizing the entire text embedding c, we follow the approach introduced in Um and Ye [33], attaching learnable token embeddings to the end of the prompt and optimizing only these embeddings. Specifically, we first add new text tokens $S = \{S_i\}_{i=1}^n$ to the tokenizer vocabulary and initialize their embeddings with words that can help improve video quality, such as "authentic" and "real". We then append these learnable tokens to the end of the given text prompt (e.g., "White fox on the rock." \rightarrow "White fox on the rock $S_1 \dots S_n$."). We denote this modified prompt

as P + S. This leads to the following modified optimization problem:

$$\hat{\boldsymbol{c}}_t := \boldsymbol{c}(\hat{\mathcal{T}}_t), \quad \hat{\mathcal{T}}_t = \operatorname*{arg\,min}_{\mathcal{T}} \ell(\boldsymbol{z}_t, \boldsymbol{c}(\mathcal{T})), \quad (11)$$

where \mathcal{T} denotes the embeddings of tokens *S*, and $c(\mathcal{T}) := \mathcal{E}_{\text{text}}(P + S)$. This optimization occurs at each timestep *t* within the defined range, causing \mathcal{T} to evolve over time and, consequently, making $c(\mathcal{T})$ vary with each timestep. By preserving the other token embeddings in the original text prompt, we ensure that essential text information is retained without loss and ensure the diffusion sampling trajectory on the correct manifold. After the specified range, we revert to the original prompt *P* to maintain the overall appearance and structure of the initial video.

3.3. Defining Loss Function from Optical Flow

In this section, we introduce the objective function $\ell(z)$ to ensure the temporal coherence in the generated video. The total objective function is formulated as follows:

$$\begin{split} \ell_{\text{total}}(\boldsymbol{z}_t, \mathcal{T}) &:= \lambda_1 \ell_{\text{disc}}(\boldsymbol{z}_t, \boldsymbol{c}(\mathcal{T})) + \lambda_2 \ell_{\text{TV}}(\boldsymbol{z}_t, \boldsymbol{c}(\mathcal{T})) \\ &+ \lambda_3 ||\mathcal{T} - \mathcal{T}_0||_2^2, \end{split}$$

where λ_1 , λ_2 and λ_3 are regularization parameters. The l_2 loss term in ℓ_{total} is to ensure that the optimized token embedding is not far from the original token embedding space. The other two loss terms ℓ_{disc} and ℓ_{TV} will be explained in detail soon. See Algorithms for the pseudo-code of the generation processes with our prompt optimization.

Optical flow discriminator loss. The main idea of MotionPrompt is to utilize the realistic optical flow to guide the diffusion model to generate temporally coherent video. Unfortunately, the primary challenge of utilizing optical flow in generation tasks lies in the inherent lack of paired supervised optical flow data. To address this, we aim to guide the sampling process toward aligning the optical flow of the generated video with that of real videos.

Require: $\epsilon_{\theta}, P, T, \mathcal{E}_{text}, \mathcal{D}, \text{TimeCond}(t)T$ 1: $\boldsymbol{z}_T \sim \mathcal{N}(0, \mathbf{I})$ 2: for t = T to 1 do 3: if TimeCond(t) then $\boldsymbol{c} \leftarrow OptEmb(\boldsymbol{z}_t, \boldsymbol{\epsilon}_{\theta}, P + S, \mathcal{E}_{text})$ 4: 5: else $\boldsymbol{c} \leftarrow \mathcal{E}_{text}(\boldsymbol{P})$ 6: 7: end if $\epsilon_t \leftarrow \text{CFG from (5)}$ 8: 9: $z_t \leftarrow \text{Reverse sampling from (3)}$ 10: end for 11: return $\mathcal{D}(\boldsymbol{z}_0)$

Specifically, we employ a discriminator trained to distinguish between optical flow derived from generated videos and that from real ones. Note that by optimizing the prompt rather than the latent representation directly, we can design the optical flow discriminator to take a single flow as input, rather than requiring flow from entire video sequences. Specifically, given an optical flow model OF(x) that estimates the optical flow between two frames, the discriminator $\phi_d(\cdot) : \mathbb{R}^{2 \times H \times W} \to [0, 1]$ is trained to minimize

$$\min_{\theta} -\mathbb{E}_{\mathbf{f}_r,\mathbf{f}_f} \left[\log \phi_{\theta}(\mathbf{f}_r) + \log(1 - \phi_{\theta}(\mathbf{f}_f)) \right], \qquad (12)$$

where $\mathbf{f}_r := OF(\mathbf{x}_r)$, $\mathbf{f}_f := OF(\mathbf{x}_f)$ are optical flows calculated between two selected frames from real and generated (fake) videos, \mathbf{x}_r and \mathbf{x}_f , respectively. For further training details, please refer to the implementation section (Subsec. 4.1) and supplementary material.

Once the discriminator is trained, we use it to guide the video samples toward more realistic and temporally consistent outputs. Since the discriminator operates in the clean video frames, we use the denoised video obtained via Tweedie's formula, defined as $\hat{x}_t(c(\mathcal{T})) := \mathcal{D}(\hat{z}_t(c_t(\mathcal{T})))$ using (10). Then, we select a subset of frames and decode it. Let's assume we choose two frames, denoted as $\hat{x}_t^1(c(\mathcal{T}))$ and $\hat{x}_t^2(c(\mathcal{T}))$. While we exemplified with two frames, it is also possible to calculate the optical flow across more frames and use the mean of their individual losses as the total loss. Subsequently, we compute the optical flow between two frames $\mathbf{f}(\hat{x}_t(c(\mathcal{T}))) := OF(\hat{x}_t^1(c(\mathcal{T})), \hat{x}_t^2(c(\mathcal{T})))$, and feed it into the trained discriminator. The sampling process is then adjusted to steer the output toward samples that the discriminator classifies as real:

$$\ell_{\text{disc}}(\boldsymbol{z}_t, \boldsymbol{c}(\mathcal{T})) := \log(1 - \phi_{\theta^*}(\mathbf{f}(\hat{\boldsymbol{x}}_t(\boldsymbol{c}(\mathcal{T}))))). \quad (13)$$

where θ^* denotes the optimized discriminator weight.

TV loss for optical flow. Additionally, to ensure that the optical flow adheres to the assumption of a smooth field,

Algorithm 2 Prompt Optimization 1: function OPTEMB($z_t, \epsilon_{\theta}, P + S, \mathcal{E}_{text}$) for k = 1 to K do 2: 3: $c(\mathcal{T}) \leftarrow \mathcal{E}_{text}(P+S)$ 4: $\epsilon_t(\boldsymbol{c}(\mathcal{T})) \leftarrow \text{CFG from (5)}$ 5: $\hat{\boldsymbol{z}}_t(\boldsymbol{c}(\mathcal{T})) \leftarrow$ Tweedie's formula from (4) Select & Decode frames: $\hat{x}_t^1(\boldsymbol{c}(\mathcal{T})), \hat{x}_t^2(\boldsymbol{c}(\mathcal{T}))$ 6: $\mathbf{f} \leftarrow OF(\hat{\boldsymbol{x}}_t^1(\boldsymbol{c}(\mathcal{T})), \hat{\boldsymbol{x}}_t^2(\boldsymbol{c}(\mathcal{T})))$ 7: $\ell_{total} \leftarrow \lambda_1 \ell_{disc}(\mathbf{f}) + \lambda_2 \ell_{TV}(\mathbf{f}) \\ + \lambda_3 ||\mathcal{T} - \mathcal{T}_0||_2^2$ 8: $\mathcal{T} \leftarrow \mathcal{T} - \eta \nabla_{\mathcal{T}} \mathcal{L}_{total}$ 9: 10: end for $\hat{c} \leftarrow \mathcal{E}_{text}(P+S)$ 11: return \hat{c} 12: 13: end function

we incorporate total variation (TV) loss as an additional regularization term. For simplicity, in the following equation, we will denote $\mathbf{f}(\hat{x}_t(\mathbf{c}(\mathcal{T})))$ as \mathbf{f} . This TV loss is then defined as

$$\ell_{TV}(\boldsymbol{z}_t, \boldsymbol{c}(\mathcal{T})) := \sum_{i=1}^{H} \sum_{j=1}^{W} \left(|\mathbf{f}_{i,j} - \mathbf{f}_{i+1,j}| + |\mathbf{f}_{i,j} - \mathbf{f}_{i,j+1}| \right),$$
(14)

where $\mathbf{f}_{i,j}$ is the value at the position (i, j) of \mathbf{f} .

4. Experiments

4.1. Implementation Details

Baselines. To evaluate our method across different frameworks, we test it with open-source text-to-video diffusion models, including Lavie [34], AnimateDiff [13], and Videocrafter2 [3]. For AnimateDiff, we use the RealisticVision pre-trained model¹. We generate videos using a DDIM sampler with 50 steps and 800 prompts from VBench [16], ensuring both the baselines and our method use the same seed.

Discriminator training. For discriminator training, we sample videos from each model using the same set of 800 prompts. Leveraging our prompt optimization, the discriminator operates on single images rather than full videos. We fine-tune a pre-trained Vision Transformer (ViT) [8] as an image encoder, adding a projection layer to adapt two-channel optical flow for ViT and using a 3-layer MLP as the classifier. This setup achieved rapid convergence in under 20 epochs. Optical flow was extracted with RAFT [32] from real videos selected from the DAVIS [26] and WebVid [1], as well as from generated videos. Finally, we train and deploy a separate discriminator for each video model. All training

https://civitai.com/models/4201?modelVersionId=29460




Figure 3. Qualitative comparison against three baselines. Additional results are provided in the supplementary material.

and experiments were conducted on a single 40GB NVIDIA A100 GPU.

4.2. Results

Qualitative comparisons. We provide visual comparisons of our method against three baselines in Fig. 3. The baselines struggle with maintaining temporal consistency, often failing to preserve the appearance or quantity of objects, and sometimes resulting in objects that suddenly appear or disappear. In contrast, the proposed framework effectively suppresses appearance changes and sudden shifts in video generation. Additionally, our method maintains a consistent color tone across all frames and accurately captures the scene attributes and details intended by the original prompts.

Quantitative comparisons. For quantitative comparison, we evaluate five key metrics from VBench [16]—subject consistency, background consistency, temporal flickering,

motion smoothness, and dynamic degree—to assess improvements in consistency and motion. We also measure overall consistency to confirm that prompt optimization maintains fidelity to the text prompt. Table 1 shows that our method improves object consistency, reduces temporal flickering, and enhances motion smoothness with minimal impact on text alignment. We are aware that there may exist a trade-off between consistency and motion dynamics in the proposed method. However, visualization results demonstrate that our method balances dynamics and coherence effectively. See supplementary materials for more details.

User study. Additionally, we conduct a user study to evaluate our method's effectiveness in overall quality, temporal quality, and text alignment. We select three videos from each of the three models, totaling nine videos, and 20 participants rated them on a scale of 1 to 5. As shown in Table 2, our method achieved higher ratings in all aspects, demonstrating its ability to produce visually appealing, temporally

	Temporal Quality					Text Alignment
Method	Subject	Background	Temporal	Motion	Dynamic	Overall
	Consistency (↑)	Consistency (↑)	Flickering (†)	Smoothness (†)	Degree (↑)	Consistency (†)
Lavie [34]	0.9599	0.9739	0.9487	0.9690	0.5150	0.2506
Lavie + Ours	0.9646	0.9781	0.9625	0.9765	0.3963	0.2415
AnimateDiff [13]	0.9488	0.9755	0.9228	0.9578	0.4700	0.2532
AnimateDiff + Ours	0.9528	0.9763	0.9258	0.9599	0.4125	0.2529
VideoCrafter2 [3]	0.9736	0.9559	0.9559	0.9750	0.4088	0.2498
VideoCrafter2 + Ours	0.9745	0.9774	0.9588	0.9759	0.3938	0.2451

Table 1. Quantitative evaluation of text-to-video generation. Bold: Best.

Aspects	Baselines	Ours
Overall Quality	2.65	4.32
Temporal Quality	2.71	4.29
Text Alignment	3.33	4.56

Table 2. User study result. Bold: Best

consistent, and well-aligned videos.

5. Additional Experiments

We performed additional analysis to support the effectiveness of our method and to analyze the design components of the proposed approach, focusing on the AnimateDiff [34].

5.1. Token Variations

To demonstrate that the improvement in temporal consistency is not simply due to the addition of prompt, we measure the cosine similarity between the initial token embedding \mathcal{T} and the optimized embedding at each timestep t. As shown in Fig. 4, the cosine similarity decreases with sampling step and the rate of change gradually converging. Additionally, we compare the average cosine similarity using the top 50 videos and lowest 50 videos based on the subject consistency scores. We observe that videos with higher consistency exhibited less token variation, indicating that our method performs less optimization on videos which the discriminator judges to be closer to real video, thereby preserving their original characteristics.

5.2. Ablation Study

Analysis of hyperparameters. In Table 3, we examine how key hyperparameters affect our framework's performance, focusing on the optimal number of iterations per optimization step and the most effective stage within the 50-step sampling process. For iteration count, a single iteration was insufficient, while 7 iterations smoothed motion but reduced dynamic degree and overall consistency, as well as increasing computation time. An effective balance was achieved with 3 iterations. Similarly, starting optimization early improved motion smoothness but reduced consistency,

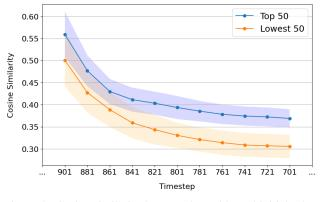


Figure 4. Cosine similarity between learnable and initial token embeddings. The cosine similarity decreases over time t, with more variation in embeddings observed for videos that initially exhibit lower subject consistency.

while delaying it too late weakened its impact. Based on these findings, we established an optimal range for applying optimization. Except for the hyperparameters being compared, all other settings use the optimal hyperparameters listed in the supplementary materials.

	Optimization Iterations					
iter	Motion	Dynamic	Overall			
nei	Smoothness (†)	Degree (†)	Consistency (†)			
1	0.9593	0.4550	0.2527			
3	<u>0.9599</u>	<u>0.4125</u>	0.2529			
7	0.9614	0.3950	0.2505			

Optimization Range						
timastan	Motion	Dynamic	Overall			
timestep	Smoothness (†)	Degree (†)	Consistency (†)			
t < 15	0.9601	0.3600	0.2502			
3 < t < 15	<u>0.9599</u>	0.4125	0.2529			
7 < t < 15	0.9581	0.4173	0.2530			

Table 3. VBench metrics by hyperparameter. t = 0 represents the initial noise. The highlighted row shows the final hyperparameter configuration, yielding well-balanced results. **Bold**: Best, Underline: Second Best.

Analysis of each loss component. We analyze our loss components to demonstrate the effectiveness of each in Fig. 5.




Figure 5. Analysis of each loss component. Our final loss demonstrates improved appearance fidelity and temporal coherence of motion relative to the original video.

We observed that ℓ_{disc} effectively promotes natural motion and regulates excessively changing objects. However, some objects still fail to maintain consistency, or they remain as residual artifacts. When we additionally apply ℓ_{TV} , i.e., our final loss ℓ_{total} , these issues are significantly reduced, allowing us to reliably generate cleaner videos.

5.3. Extensions: Image-to-Video Diffusion Model

To further verify our framework's capabilities, we extended it to an image-to-video (I2V) diffusion model, DynamiCrafter [38], which also uses text prompts as input. Although the vanilla model produced relatively consistent videos due to the reference image, issues arose with differences in appearance details and artifacts around objects. When combined with our method during sampling, these issues were significantly mitigated (Fig. 6).




Figure 6. Comparison of video results generated by the vanilla DynamiCrafter model and our method.

6. Conclusion

In this work, we introduced MotionPrompt, addressing the fundamental challenge in text-to-video models: generating temporally consistent and natural motion. Specifically, we leveraged optical flow, specifically using a discriminator trained to distinguish between optical flow from real videos and that from generated (i.e., fake) videos. By incorporating text optimization, our approach effectively addressed inefficiencies in guiding video models. Qualitative and quantitative experiments demonstrated the effectiveness of our proposed method.

Limitations. While our approach improves baseline model results, it requires slightly more generation time. However, optimization is applied to only 10 to 15 steps, keeping costs low relative to performance gains. Additionally, since our objective function is not grounded in physics, improvements may not always produce physically plausible outcomes. We anticipate that as foundational models capable of assessing physical plausibility using representations extracted from video—such as optical flow or point correspondence—advance, this limitation can be mitigated.

References

 Max Bain, Arsha Nagrani, Gül Varol, and Andrew Zisserman. Frozen in time: A joint video and image encoder for end-toend retrieval. In Proceedings of the IEEE/CVF international conference on computer vision, pages 1728–1738, 2021. 5

- [2] Haoxin Chen, Menghan Xia, Yingqing He, Yong Zhang, Xiaodong Cun, Shaoshu Yang, Jinbo Xing, Yaofang Liu, Qifeng Chen, Xintao Wang, Chao Weng, and Ying Shan. Videocrafter1: Open diffusion models for high-quality video generation, 2023. 2
- [3] Haoxin Chen, Yong Zhang, Xiaodong Cun, Menghan Xia, Xintao Wang, Chao Weng, and Ying Shan. Videocrafter2: Overcoming data limitations for high-quality video diffusion models, 2024. 2, 5, 7, 3, 6
- [4] Xuweiyi Chen, Tian Xia, and Sihan Xu. Unictrl: Improving the spatiotemporal consistency of text-to-video diffusion models via training-free unified attention control. *arXiv preprint arXiv:2403.02332*, 2024. 2, 3
- [5] Hyungjin Chung, Jeongsol Kim, Michael Thompson Mccann, Marc Louis Klasky, and Jong Chul Ye. Diffusion posterior sampling for general noisy inverse problems. In *International Conference on Learning Representations*, 2023. 2, 3
- [6] Hyungjin Chung, Jong Chul Ye, Peyman Milanfar, and Mauricio Delbracio. Prompt-tuning latent diffusion models for inverse problems. In *ICML*. OpenReview.net, 2024. 3
- [7] Prafulla Dhariwal and Alexander Quinn Nichol. Diffusion models beat GANs on image synthesis. In Advances in Neural Information Processing Systems, 2021. 2, 3
- [8] Alexey Dosovitskiy, Lucas Beyer, Alexander Kolesnikov, Dirk Weissenborn, Xiaohua Zhai, Thomas Unterthiner, Mostafa Dehghani, Matthias Minderer, Georg Heigold, Sylvain Gelly, Jakob Uszkoreit, and Neil Houlsby. An image is worth 16x16 words: Transformers for image recognition at scale. In *International Conference on Learning Representations*, 2021. 5
- [9] Bradley Efron. Tweedie's formula and selection bias. *Journal* of the American Statistical Association, 106(496):1602–1614, 2011. 2, 3
- [10] Songwei Ge, Seungjun Nah, Guilin Liu, Tyler Poon, Andrew Tao, Bryan Catanzaro, David Jacobs, Jia-Bin Huang, Ming-Yu Liu, and Yogesh Balaji. Preserve your own correlation: A noise prior for video diffusion models. In *Proceedings of the IEEE/CVF International Conference on Computer Vision*, pages 22930–22941, 2023. 2
- [11] Daniel Geng and Andrew Owens. Motion guidance: Diffusion-based image editing with differentiable motion estimators. In *The Twelfth International Conference on Learning Representations*, 2024. 3
- [12] Bohai Gu, Yongsheng Yu, Heng Fan, and Libo Zhang. Flow-guided diffusion for video inpainting. arXiv preprint arXiv:1903.04480, 2023. 3
- [13] Yuwei Guo, Ceyuan Yang, Anyi Rao, Zhengyang Liang, Yaohui Wang, Yu Qiao, Maneesh Agrawala, Dahua Lin, and Bo Dai. Animatediff: Animate your personalized text-to-image diffusion models without specific tuning. *International Conference on Learning Representations*, 2024. 2, 5, 7, 1, 3, 4
- [14] Yingqing He, Tianyu Yang, Yong Zhang, Ying Shan, and Qifeng Chen. Latent video diffusion models for high-fidelity long video generation. arXiv preprint arXiv:2211.13221, 2022. 2

- [15] Jonathan Ho and Tim Salimans. Classifier-free diffusion guidance. In *NeurIPS 2021 Workshop on Deep Generative Models and Downstream Applications*, 2021. 3
- [16] Ziqi Huang, Yinan He, Jiashuo Yu, Fan Zhang, Chenyang Si, Yuming Jiang, Yuanhan Zhang, Tianxing Wu, Qingyang Jin, Nattapol Chanpaisit, Yaohui Wang, Xinyuan Chen, Limin Wang, Dahua Lin, Yu Qiao, and Ziwei Liu. VBench: Comprehensive benchmark suite for video generative models. In Proceedings of the IEEE/CVF Conference on Computer Vision and Pattern Recognition, 2024. 5, 6
- [17] Gwanghyun Kim, Taesung Kwon, and Jong Chul Ye. Diffusionclip: Text-guided diffusion models for robust image manipulation. In Proceedings of the IEEE/CVF Conference on Computer Vision and Pattern Recognition, pages 2426– 2435, 2022. 2
- [18] Jeongsol Kim, Geon Yeong Park, and Jong Chul Ye. Dreamsampler: Unifying diffusion sampling and score distillation for image manipulation. *arXiv preprint arXiv:2403.11415*, 2024. 2
- [19] Dohun Lee, Bryan S Kim, Geon Yeong Park, and Jong Chul Ye. Videoguide: Improving video diffusion models without training through a teacher's guide, 2024. 2, 3
- [20] Minhyeok Lee, Suhwan Cho, Chajin Shin, Jungho Lee, Sunghun Yang, and Sangyoun Lee. Video Diffusion Models are Strong Video Inpainter. arXiv preprint arXiv:1903.04480, 2024. 3
- [21] Yijun Li, Chen Fang, Jimei Yang, Zhaowen Wang, Xin Lu, and Ming-Hsuan Yang. Flow-grounded spatial-temporal video prediction from still images. In *European Conference* on Computer Vision, 2018. 3
- [22] Feng Liang, Bichen Wu, Jialiang Wang, Licheng Yu, Kunpeng Li, Yinan Zhao, Ishan Misra, Jia-Bin Huang, Peizhao Zhang, Peter Vajda, and Diana Marculescu. FlowVid: Taming imperfect optical flows for consistent video-to-video synthesis. In Proceedings of the IEEE/CVF Conference on Computer Vision and Pattern Recognition, 2024. 3
- [23] Haomiao Ni, Changhao Shi, Kai Li, Sharon X Huang, and Martin Renqiang Min. Conditional image-to-video generation with latent flow diffusion models. In *Proceedings of the IEEE/CVF Conference on Computer Vision and Pattern Recognition*, pages 18444–18455, 2023. 3
- [24] Junting Pan, Chengyu Wang, Xu Jia, Jing Shao, Lu Sheng, Junjie Yan, and Xiaogang Wang. Video generation from single semantic label map. *arXiv preprint arXiv:1903.04480*, 2019. 3
- [25] Geon Yeong Park, Jeongsol Kim, Beomsu Kim, Sang Wan Lee, and Jong Chul Ye. Energy-based cross attention for bayesian context update in text-to-image diffusion models. *Advances in Neural Information Processing Systems*, 36, 2024. 3
- [26] Jordi Pont-Tuset, Federico Perazzi, Sergi Caelles, Pablo Arbeláez, Alex Sorkine-Hornung, and Luc Van Gool. The 2017 davis challenge on video object segmentation. arXiv preprint arXiv:1704.00675, 2017. 5
- [27] Robin Rombach, Andreas Blattmann, Dominik Lorenz, Patrick Esser, and Björn Ommer. High-resolution image synthesis with latent diffusion models. In *Proceedings of*

the IEEE/CVF Conference on Computer Vision and Pattern Recognition, pages 10684–10695, 2022. 2

- [28] Aliaksandr Siarohin, Stéphane Lathuilière, Sergey Tulyakov, Elisa Ricci, and Nicu Sebe. Animating arbitrary objects via deep motion transfer. In *The IEEE Conference on Computer Vision and Pattern Recognition (CVPR)*, 2019. 3
- [29] Aliaksandr Siarohin, Stéphane Lathuilière, Sergey Tulyakov, Elisa Ricci, and Nicu Sebe. First order motion model for image animation. In *Conference on Neural Information Processing Systems (NeurIPS)*, 2019. 3
- [30] Jiaming Song, Chenlin Meng, and Stefano Ermon. Denoising diffusion implicit models. arXiv preprint arXiv:2010.02502, 2020. 3
- [31] Jiaming Song, Arash Vahdat, Morteza Mardani, and Jan Kautz. Pseudoinverse-guided diffusion models for inverse problems. In *International Conference on Learning Repre*sentations, 2023. 2
- [32] Zachary Teed and Jia Deng. Raft: Recurrent all-pairs field transforms for optical flow. In *Computer Vision–ECCV 2020:* 16th European Conference, Glasgow, UK, August 23–28, 2020, Proceedings, Part II 16, pages 402–419. Springer, 2020.
- [33] Soobin Um and Jong Chul Ye. Minorityprompt: Text to minority image generation via prompt optimization. *arXiv* preprint arXiv:2410.07838, 2024. 2, 3, 4, 1
- [34] Yaohui Wang, Xinyuan Chen, Xin Ma, Shangchen Zhou, Ziqi Huang, Yi Wang, Ceyuan Yang, Yinan He, Jiashuo Yu, Peiqing Yang, et al. Lavie: High-quality video generation with cascaded latent diffusion models. arXiv preprint arXiv:2309.15103, 2023. 2, 5, 7, 3
- [35] Jason Wei, Xuezhi Wang, Dale Schuurmans, Maarten Bosma, brian ichter, Fei Xia, Ed H. Chi, Quoc V Le, and Denny Zhou. Chain of thought prompting elicits reasoning in large language models. In Advances in Neural Information Processing Systems, 2022. 3
- [36] Yuxin Wen, Neel Jain, John Kirchenbauer, Micah Goldblum, Jonas Geiping, and Tom Goldstein. Hard prompts made easy: Gradient-based discrete optimization for prompt tuning and discovery. In *Thirty-seventh Conference on Neural Information Processing Systems*, 2023. 3
- [37] Tianxing Wu, Chenyang Si, Yuming Jiang, Ziqi Huang, and Ziwei Liu. Freeinit: Bridging initialization gap in video diffusion models. In *European Conference on Computer Vision (ECCV)*, 2024. 2
- [38] Jinbo Xing, Menghan Xia, Yong Zhang, Haoxin Chen, Wangbo Yu, Hanyuan Liu, Gongye Liu, Xintao Wang, Ying Shan, and Tien-Tsin Wong. Dynamicrafter: Animating opendomain images with video diffusion priors. In *European Conference on Computer Vision*, pages 399–417. Springer, 2025. 8, 3
- [39] Kaiyang Zhou, Jingkang Yang, Chen Change Loy, and Ziwei Liu. Conditional prompt learning for vision-language models. In *IEEE/CVF Conference on Computer Vision and Pattern Recognition (CVPR)*, 2022. 3
- [40] Kaiyang Zhou, Jingkang Yang, Chen Change Loy, and Ziwei Liu. Learning to prompt for vision-language models. *International Journal of Computer Vision (IJCV)*, 2022. 3

Optical-Flow Guided Prompt Optimization for Coherent Video Generation

Supplementary Material

The supplementary sections are organized as follows. Suppl Sec. A delves into the details on our training, inference configurations and evaluation setups. Suppl Sec. B presents additional experimental analyses. Finally, Suppl Sec. C provides further results obtained from our framework.

A. Implementation and Evaluation Details

A.1. Training Details of the Discriminator

The discriminator was trained to distinguish between real and generated optical flow representations, aiming to enhance temporal consistency in video generation. For training, we use a batch size of 32 and the SGD optimizer with a learning rate of 0.0005 and a momentum of 0.9. The training process spans approximately 20 epochs, with the model parameters from the epoch achieving the best validation loss being selected.

A.2. Hyperparameters for Evaluation

Table 4 lists the hyperparameters used for our quantitative evaluation. The '# of frames' denotes the number of video frames decoded into pixels and used for optical flow calculation. Specifically, if the value is 6, this indicates that 3 sets of adjacent frames were sampled, resulting in 3 optical flows being used to compute the corresponding loss.

	Lavie	AnimateDiff	VideoCrafter2
# of tokens	1	1	1
K (opt iter)	3	3	3
opt range	5 <t<15< td=""><td>3<t<15< td=""><td>3<t<20< td=""></t<20<></td></t<15<></td></t<15<>	3 <t<15< td=""><td>3<t<20< td=""></t<20<></td></t<15<>	3 <t<20< td=""></t<20<>
# of frames	6	2	6
λ_1	1.0	1.0	1.0
λ_2	1.0	5.0	5.0
λ_3	10.0	10.0	3.0
η (lr)	0.0005	0.005	0.001

Table 4. Evaluation hyperparameters used for each model.

A.3. User study

For the user study, we utilize videos presented in the paper and on the project webpage. Participants are asked to evaluate the videos based on the following questions: (1) **Overall Quality**: Does the generated video exhibit good overall quality? (2) **Motion Smoothness**: Are the motions and transitions in the generated video smooth? (3) **Text Alignment**: Does the generated video align well with the given textual conditions?

B. Additional Analysis

In this section, we present additional analyses to evaluate the generalization capability and performance of our approach across various scenarios. The experiments primarily focus on AnimateDiff [13].

B.1. Ablation on Token Optimization

Here, we conduct an ablation study to investigate the impact of various configurations related to token optimization on the overall performance (Table 5). Except for the factors being examined, all other settings were kept consistent with the values in Table 4.

The number of tokens First, we examine whether increasing the number of tokens enhances the optimization effect. Specifically, we added three additional tokens initialized as "authentic", "real" and "clear". Although this increased the factors that could potentially improve temporal quality, leading to an improvement in some temporal quality metrics, it also resulted in a decline in dynamic degree and overall consistency. Consequently, we determined that the benefits were not significant enough and chose to use a single token as the default setting.

The placement of tokens In addition, we investigate the effect of the learnable token's placement. Instead of appending the learnable token to the end of the given prompt, we placed it at the front of the prompt to evaluate its impact. Similar to the observations in Um and Ye [33], we also find that appending the token to the end of the given prompt is more effective. This aligns with the general practice of structuring sentences where content-related information is stated first, followed by descriptive elements like adjectives.

Robustness to Initialization Words In main paper, we demonstrate that the cosine similarity with the initialization token starts sufficiently low and gradually decreases over time, indicating that the improvement is not merely a result of adding tokens. To further support this, we initialize the token with a seemingly unrelated word, 'the', and assess its impact on video generation quality. While the performance improvement was smaller compared to our final configuration, it still outperformed the baseline. This further reinforces the effectiveness and robustness of our method.

B.2. Exploring Discriminator Generalization

We primarily use a discriminator trained on paired data. In this setup, the model generating fake data for discrimi-

	Temporal Quality				Text Alignment	
Method	Subject Consistency (↑)	Background Consistency (↑)	Temporal Flickering (†)	Motion Smoothness (†)	Dynamic Degree (↑)	Overall Consistency (↑)
Baseline Baseline+ Ours	$0.9488 \\ 0.9528$	$0.9755 \\ 0.9763$	$0.9228 \\ 0.9258$	$0.9578 \\ 0.9599$	$0.4700 \\ 0.4125$	$0.2532 \\ 0.2529$
Increased Tokens (3) Tokens Placed at Front Init with 'the'	$0.9530 \\ 0.9507 \\ 0.9509$	$0.9760 \\ 0.9730 \\ 0.9760$	$\begin{array}{c} 0.9259 \\ 0.9244 \\ 0.9263 \end{array}$	$0.9605 \\ 0.9615 \\ 0.9599$	$\begin{array}{c} 0.3938 \\ 0.3730 \\ 0.4438 \end{array}$	$\begin{array}{c} 0.2498 \\ 0.2423 \\ 0.2527 \end{array}$

Table 5. Ablation results comparing the baseline, default setting, increased token count (3 tokens), tokens placed at the front, and tokens initialized with the word 'the'. Evaluation metrics are reported for subject consistency, background consistency, temporal flickering, motion smoothness, dynamic degree, and overall consistency.

nator training matches the model used during inference. To explore the impact of the discriminator's training approach and evaluate its generalization capability, we conduct inference using a discriminator trained on a different dataset, referred to as cross-dataset inference.

Table 6 presents the results of this evaluation. Surprisingly, we observe a general improvement in performance when using a discriminator trained on different data (i.e., videos generated by Lavie [34] and VideoCrafter2 [3]). We conjecture that this is because the baseline performance of Lavie and VideoCrafter2 is higher compared to AnimateDiff, making it more challenging for the discriminator to differentiate these videos from real ones. This likely resulted in stricter training, which may have contributed to the improved performance observed during inference. These findings suggest the potential for further performance enhancements through improved discriminator training strategies.

Source Model for Fake Data	AD (Defualt)	Lavie	VC2
Subject Consistency	0.9528	0.9625	0.9535
Background Consistency	0.9763	0.9753	0.9764
Temporal Flickering	0.9258	0.9490	0.9283
Motion Smoothness	0.9599	0.9691	0.9617
Dynamic Degree	0.4125	0.4088	0.4100
Overall Consistency	0.2529	0.2473	0.2509

Table 6. Quantitative results obtained using a discriminator trained on a different dataset. AD and VC2 denote AnimateDiff and VideoCrafter 2, respectively.

B.3. Synergies with the Existing Method

We demonstrate how our approach can be combined with orthogonal methods to achieve enhanced performance. For instance, while FreeInit [37] focuses on initializing noise, our method emphasizes guidance through prompt optimization. These complementary mechanisms allow the two approaches to work synergistically. In this section, we present the results obtained by using both methods together, highlighting their combined potential.

While FreeInit significantly improves temporal quality, it does so at the expense of overall video quality. Specifically,



Figure 7. Qualitative comparison between the baseline, FreeInit, and FreeInit combined with our method. When FreeInit is used repeatedly, videos tend to lose detail and exhibit saturation issues. In contrast, combining our method with a single application of FreeInit mitigates these problems while improving temporal quality.

	FI(1) + Ours	FI(2)	FI(4)
Subject Consistency	0.9669	0.9662	0.9711
Background Consistency	<u>0.9834</u>	0.9828	0.9854
Temporal Flickering	<u>0.9579</u>	0.9571	0.9672
Motion Smoothness	<u>0.9776</u>	0.9771	0.9823
Dynamic Degree	0.2850	0.2988	0.2600
Overall Consistency	0.2469	0.2463	0.2424
Image Quality	0.6768	0.6756	0.6435

Table 7. Quantitative results of FreeInit and FreeInit combined with our method. FI denotes FreeInit, and the number in parentheses indicates the number of noise initialization steps performed. **Bold**: Best, <u>Underline</u>: Second Best.

Table 7 demonstrates that increasing the number of initialization steps leads to a sharp decline in metrics related to video generation quality, such as Overall Consistency and Image Quality. Fig. 7 further reveal that, compared to the baseline, the videos generated with FreeInit often lose high-frequency details and exhibit noticeable saturation. However, by applying our method after a single noise initialization step, we observed an improvement in temporal quality while relatively minimizing the compromise in video quality, compared to the FreeInit approach where noise initialization is applied multiple times.

C. Additional Results

In this section, we provide additional result images to further demonstrate the performance and effectiveness of our approach across different models. First, we present additional results for DynamiCrafter [38], an image-to-video model that takes prompts as input (Fig. 8). Furthermore, we provide results for AnimateDiff [13], Lavie [34], and VideoCrafter2 [3].

We observe that our method enhances temporal quality without significantly altering the generated content across these three models. Notably, in Lavie [34], the last frame often deviates significantly from the preceding frames (see rows 3, 6, and 9 in Fig. 10). Our approach effectively mitigates this issue to a large extent.




Figure 8. Additional results of DynamicCrafter [38].



Figure 9. Additional results of AnimateDiff [13].



Figure 10. Additional results of Lavie [34].




Figure 11. Additional results of VideoCrafter2 [3].