# MMD Two-sample Testing in the Presence of Arbitrarily Missing Data

Yijin Zeng Niall M. Adams Dean A. Bodenham

Department of Mathematics, Imperial College London,

South Kensington Campus, London SW7 2AZ, U.K.

yijin.zeng20@imperial.ac.uk, n.adams@imperial.ac.uk, dean.bodenham@imperial.ac.uk

#### Abstract

In many real-world applications, it is common that a proportion of the data may be missing or only partially observed. We develop a novel two-sample testing method based on the Maximum Mean Discrepancy (MMD) which accounts for missing data in both samples, without making assumptions about the missingness mechanism. Our approach is based on deriving the mathematically precise bounds of the MMD test statistic after accounting for all possible missing values. To the best of our knowledge, it is the only two-sample testing method that is guaranteed to control the Type I error for both univariate and multivariate data where data may be arbitrarily missing. Simulation results show that our method has good statistical power, typically for cases where 5% to 10% of the data are missing. We highlight the value of our approach when the data are missing not at random, a context in which either ignoring the missing values or using common imputation methods may not control the Type I error.

### 1 Introduction

Two-sample hypothesis testing is a fundamental statistical method used to determine if two samples of data are different. Numerous two-sample testing methods are available, including Student's t-test [31], the Wilcoxon-Mann-Whitney U test [18], the Kolmogorov-Smirnov test [13], the Energy Distance [23], and the Maximum Mean Discrepancy (MMD) test [9]. These methods have proven useful in various fields including medicine [32, 20], finance [17, 12], psychology [22] and machine learning [9, 10, 28]. Nearly all two-sample testing methods are designed solely for samples that are fully observed. However, in many real-world datasets, a subset of univariate values may be missing or multivariate values may only be partially observed.

When data are missing, common practices are either to ignore all missing values or impute these values using some imputation scheme. Following this step, the data is treated as complete, allowing any standard two-sample testing method to be used. However, except in special cases, such as when the missing data are missing completely at random [24], these practices are often invalid as they risk increasing the probability of a Type I error occurring. Under certain assumptions, such as when the data are missing completely at random, missing at random, or when the data are missing not at random but the missingness mechanisms (the samples can be subject to different missingness mechanisms) can be explicitly specified [27], then certain sophisticated missing data methods exist, such as the expectation-maximization algorithm and the multiple imputation method [26]. However, without these assumptions, relying on these methods is fraught with risk.

Recently a two-sample testing method for data with univariate missing values was proposed which does not rely on a specific imputation procedure [33]. This method, based the Wilcoxon-Mann-Whitney test, rejects the null hypothesis after accounting for all possible values of the missing data by deriving bounds for the U statistic. This approach avoids ignoring or imputing the missing data and is shown to control the Type I error without making assumptions about the missing data is around 10%. However, this approach is restricted to univariate samples and can only detect location shifts since it is based on the Wilcoxon-Mann-Whitney test.

In this paper, we propose a novel two-sample testing method based on the MMD test in the presence of missing data that makes no assumption about the missingness mechanisms, following the approach in [33]. However, our approach can be used for both univariate and multivariate samples, and can detect any distributional change since it is based on the MMD test.

Our approach, named **MMD-Miss**, is based on deriving the bounds of the unbiased MMD test statistic [9] in the presence of missing data. To do so, we use the Laplacian kernel, a popular choice of characteristic kernel that enables MMD to detect any distributional shift [30]. To compute the *p*-value for the test, we either use Monte Carlo sampling from the permuation distribution of the observed data or, in the case of high-dimensional multivariate data, we use the normality approximation recently derived in [8]. We prove that this approach controls the Type I error, regardless of the values of the missing data. Numerical simulations are presented, showing that our method has good testing power when the proportion of missing data is around 5% to 10%, while controlling the Type I error.

Two-sample testing for a small proportion of missing data In the context of performing two-sample testing with missing data, a common misunderstanding is that when the proportion of missing data is small, e.g. 5% as suggested by [26, 11], the testing result will not be skewed by missing data after either ignoring or imputing these values. While these practices may be justified under certain conditions, such as when the data are missing completely at random [24], we provide experiments in Section 5 showing that these practices can lead to a Type I error asymptotically equals to 1 even with a small proportion (5%) of missing data, when the data are missing not at random.

## 2 Background

**Related Work** Various approaches have been proposed to mitigate the issue of missing data for two-sample hypothesis testing. When the missing data are missing at random, rank-based two-sample testing methods have been proposed which control the Type I error and achieve good testing power [5, 4]. Paired two-sample testing with missing data are

studied in [19, 6], under the assumption that data are missing completely at random and at least one of the paired samples is observed. When part of the samples are interval-censored, i.e. the samples are bounded within an interval, [21] proposed an algorithm based on multiple imputation [16] by employing approximate Bayesian bootstrap [25]. A method for detecting a change in the mean of high-dimensional normal data assumes the two samples share the same missingness mechanism [29]. By considering certain unobserved samples as the "worst case", [14] proposes a test method based on rank called the worst rank test.

**Missingness Mechanisms.** Missingness mechanisms are typically classified as missing completely at random (MCAR), missing at random (MAR), and missing not at random (MNAR) [24]. Let  $Z_{\text{com}} = (z_1, \ldots, z_n)^T$  denote the complete data, where each  $z_i$  is a  $\mathbb{R}^d$  real value. The complete data  $Z_{\text{com}}$  can be split into observed parts  $Z_{\text{obs}}$  and missing parts  $Z_{\text{miss}}$ . Let R be a binary indicator matrix matching the dimensions of  $Z_{\text{com}}$ , with elements indicating observed (1) or missing (0) values. The core idea of [24] is to admit R as a probabilistic phenomenon.

The mechanism is MCAR if  $P(R|Z_{\text{com}}) = P(R)$ , meaning R is independent of data values, justifying the practice of ignoring missing data. It is MAR if  $P(R|Z_{\text{com}}) = P(R|Z_{\text{obs}})$ , where R depends only on observed data, making certain imputation methods viable. If neither condition holds, the mechanism is MNAR. For known mechanisms [24, 14], specific imputations might be justified. However, with unknown mechanisms, ignoring or imputing data can lead to invalid results, as shown in our simulations (Section 5). Notably, our method does not depend on the missing data values, ensuring valid results regardless of the missingness mechanism.

**Two-Sample Testing.** A two-sample testing method is used to determine whether two groups of data are statistically significantly different. Consider two samples of observations  $X = \{x_1, \ldots, x_{n_1}\}$  and  $Y = \{y_1, \ldots, y_{n_2}\}$ , where each observation is in  $\mathbb{R}^d$ , and suppose that X, Y are independent random samples from distributions p, q, respectively. We define the null hypothesis  $H_0$  as p = q and the alternative hypothesis  $H_1$  as  $p \neq q$ . The two-sample testing method first computes a statistic based on the data, and then a p-value based on the statistic. After comparing the p-value to a pre-specified significance threshold  $\alpha$ , the null hypothesis  $H_0$  is either rejected or fails to be rejected.

A Type I error occurs when the null hypothesis  $H_0$  is true but the test incorrectly rejects it. Conversely, a Type II error occurs when  $H_0$  is false but the test fails to reject it. A two-sample testing method is usually derived so that, under  $H_0$ , the Type I error is not larger than the pre-specified significance threshold  $\alpha \in (0, 1)$ . In this case, we say the test controls the Type I error. For a given  $\alpha$ , a two-sample testing method is preferred if it has a lower probability of making a Type II error, denoted by  $\beta$ . The power is defined as  $1 - \beta$ , and a two-sample testing method is more desirable if it demonstrates higher power. Two-sample testing methods are usually assessed on their power, given that the Type I error is controlled.

**Maximum Mean Discrepancy.** The Maximum Mean Discrepancy (MMD) is a kernelbased measure of distance between two distributions p and q, by comparing their mean embeddings in a reproducing kernel Hilbert space [1]. More formally, let  $\mathcal{H}_k$  denote a reproducing kernel Hilbert space with kernel function k, the MMD between p and q is defined as [9]

$$\mathrm{MMD}^{2}[\mathcal{H}_{k}, p, q] = \sup_{f \in \mathcal{H}_{k}: ||f|| \leq 1} (\mathbb{E}_{X \sim p}[f(X)] - \mathbb{E}_{Y \sim q}[f(Y)]).$$

In the context of two-sample testing, an unbiased estimate of  $MMD^2[\mathcal{H}_k, p, q]$  is:

$$MMD_u^2(X,Y) = \frac{1}{n_1(n_1-1)} \sum_{i=1}^{n_1} \sum_{\substack{j=1\\j\neq i}}^{n_2} k(x_i,x_j) + \frac{1}{n_2(n_2-1)} \sum_{i=1}^{n_2} \sum_{\substack{j=1\\j\neq i}}^{n_2} k(y_i,y_j) - \frac{2}{n_1n_2} \sum_{i=1}^{n_1} \sum_{j=1}^{n_2} k(x_i,y_j).$$

The MMD test rejects the null hypothesis when  $\text{MMD}_u^2(X, Y)$  exceeds certain threshold, usually chosen to control the probability of Type I error under a pre-specified number  $\alpha \in (0, 1)$ . It is shown in [9] that when k is a characteristic kernel [30],  $\text{MMD}^2[\mathcal{H}_k, p, q] = 0$  if and only if p = q, otherwise  $\text{MMD}^2[\mathcal{H}_k, p, q] > 0$ . Hence, when a characteristic kernel is used, the MMD test is able to detect any distribution changes. However, on finite sample sizes, the choices of kernel have significant impact on the power of MMD test [2]. Two popular choices of characteristic kernels are Laplacian and Gaussian kernels, which are defined as

$$k_L(x,y) = \exp(-\beta ||x-y||_1), \quad k_G(x,y) = \exp(-\gamma ||x-y||_2),$$

respectively, where  $\gamma > 0$  and  $\beta > 0$  are hyperparameters.

**Permutation Test.** The permutation test is a common numerical procedure for approximating the distribution of  $MMD_u^2(X, Y)$  under the null hypothesis and deciding the test threshold. It is proved to be able to control the Type I error of MMD test non-asymptotically [28]. Let  $X = \{x_1, \ldots, x_{n_1}\}$  and  $Y = \{y_1, \ldots, y_{n_2}\}$ , where each sample is  $\mathbb{R}^d$  real value. The permutation test begins with uniformly sampling B i.i.d. permutations from  $\{1, \ldots, n_1 + n_2\}$ . Let us denote the B samplings as  $(\sigma^{(1)}, \ldots, \sigma^{(B)})$ , where each  $\sigma^{(i)} = (\sigma^{(i)}(1), \ldots, \sigma^{(i)}(n_1+n_2))$ ,  $i = 1, \ldots, B$ . Subsequently, define  $z_1 = x_1, \ldots, z_{n_1} = x_{n_1}, z_{n_1+1} = y_1, \ldots, z_{n_1+n_2} = y_{n_2}$  and for any  $i = 1, \ldots, B$ , denote

$$X_{\sigma^{(i)}} = \{z_{\sigma^{(i)}(1)}, \dots, z_{\sigma^{(i)}(n_1)}\}, Y_{\sigma^{(i)}} = \{z_{\sigma^{(i)}(n_1+1)}, \dots, z_{\sigma^{(i)}(n_1+n_2)}\}.$$

The test threshold of MMD test, using  $MMD_u^2(X, Y)$  as test statistic with significance level  $0 < \alpha < 1$ , is then computed as the  $\lceil \alpha(B+1) \rceil$ -th largest numbers in the set

$$\left\{\mathrm{MMD}_{u}^{2}(X,Y)\right\} \cup \left\{\mathrm{MMD}_{u}^{2}(X_{\sigma^{(i)}},Y_{\sigma^{(i)}}), i=1,\ldots,B\right\}.$$

If  $MMD_u^2(X, Y)$  exceeds this threshold, the MMD test rejects the null hypothesis. Otherwise, the null hypothesis is not rejected.

**Normality Approximation.** It is well known that for fixed dimension d, the asymptotic distribution of  $MMD_u^2(X, Y)$  under the null hypothesis (i.e. p = q) takes the form of an infinite weighted sum of  $\chi^2$  random variables with the weights depending on p [9], which are normally unknown. An estimation of the asymptotic distribution of  $MMD_u^2(X, Y)$  is establish

in [10], which is proved asymptotically correct regardless of the distribution p under certain conditions. However, empirical experiments show this estimation is rather conservative.

It was recently shown [8] that the studentized  $MMD_u^2(X, Y)$  given by Equation (3) convergences to normal distribution when all  $n, m, d \to \infty$ . This result holds for a wide range of kernels, including Laplacian and Gaussian kernels. This normality approximation is proved empirically rather accurate [8] even for relatively small n, m, d, e.g. n = m = 25, d = 50, and the higher approximation accuracy is shown for larger n, m, d.

## **3** Bounding MMD with Missing Data

In this section, we provide bounds for the MMD test statistic in the presence of missing data. To do so, we use the Laplacian kernel which is a characteristic kernel [7] and able to detect any change in distribution. In the following, k(x, y) will be used to denote the Laplacian kernel only.

Univariate Samples. If not all samples in X and Y are observed, the  $MMD_u^2(X, Y)$  statistic cannot be directly computed. However, for any two given real values x and y, the Laplacian kernel  $k(x, y) = \exp(-\beta | x - y|)$  is bounded by (0, 1] since  $\beta > 0$  and |x - y| > 0. Hence, a straightforward way to obtain a lower bound of  $MMD_u^2(X, Y)$  is to let  $k(x_i, x_j) = 0$  if at least one sample of  $x_i$  and  $x_j$  is unobserved. Similarly, if at least one sample of  $y_i$  and  $y_j$  is unobserved, let  $k(x_i, x_j) = 0$ . On the other hand, to minimize  $-k(x_i, y_j)$ , we can let  $-k(x_i, y_j) = -1$  if either  $x_i$  or  $y_j$  is unobserved. The upper bound of  $MMD_u^2(X, Y)$  can be obtained following the similar manner. This simplistic method, while providing an theoretically correct bound of  $MMD_u^2(X, Y)$ , yields bounds that are too conservative for effective two-sample testing in practice. In the following, we construct tighter bounds of  $MMD_u^2(X, Y)$  in order to make it useful for the two-sample testing problem. One starts by decomposing  $MMD_u^2(X, Y)$  into terms which have either none, one or both arguments of the kernel function missing; see Appendix A.1 for details. Given this decomposition, one only needs to bound functions of the form in Equation (1) below.

**Lemma 1.** Let  $x_1, \ldots, x_{\ell_1}$  and  $y_1, \ldots, y_{\ell_2}$  be real values, that are observed. Suppose  $a_1, \ldots, a_{\ell_1}$ ,  $b_1, \ldots, b_{\ell_2}$  and  $\beta$  are positive constants. Define

$$T(z) = \sum_{i=1}^{\ell_1} a_i \exp(-\beta |x_i - z|) - \sum_{i=1}^{\ell_2} b_i \exp(-\beta |y_i - z|)$$
(1)

as a function of  $z \in \mathbb{R}$ . Subsequently, for any given  $z_0 \in \mathbb{R}$ ,

 $T(z_0) \ge \min\{0, T(x_1), \dots, T(x_{\ell_1}), T(y_1), \dots, T(y_{\ell_2})\},\$ 

and

$$T(z_0) \le \max\{0, T(x_1), \dots, T(x_{\ell_1}), T(y_1), \dots, T(y_{\ell_2})\}.$$

This lemma is proved in Appendix A.2. It provides a linear time algorithm for computing the bounds of T(z) by computing all the values in the set  $\{T(z) : z \in \{x_1, \ldots, x_{\ell_1}, y_1, \ldots, y_{\ell_2}\}\}$  and identifying the maximum and minimum values.

**Multivariate Samples.** We now consider the case where  $X = \{x_1, \ldots, x_{n_1}\}$ ,  $Y = \{y_1, \ldots, y_{n_2}\}$  and  $X, Y \in \mathbb{R}^d$  with d > 1. For each sample  $x_i$  in X, denote  $x_i = (x_i(1), \ldots, x_i(d))$ , where  $x_i(l) \in \mathbb{R}$  is the value the *l*th component of  $x_i$ . Similarly, for each sample  $y_i$  in Y, denote  $y_i = (y_i(1), \ldots, y_i(d))$ . We now provide notation for which components of a *d*-dimensional observation are missing and define what it means to impute such a value.

**Definition 1.** For a value  $z = (z(1), \ldots, z(d)) \in \mathbb{R}^d$ , let  $U_z$  denote the set of components of z that are missing; in other words  $\{z(j) : j \in U_z\}$  are missing.

**Definition 2.** For a value  $z \in \mathbb{R}^d$ , that has missing components,  $z^*$  is called an imputation of z if  $z^* \in \mathbb{R}^d$  is fully observed and  $z^*(j) = z(j)$  for all  $j \in \{1, \ldots, d\} \setminus U_z$ .

We can now extend Lemma 1 to the d-dimensional case:

**Lemma 2.** Let  $x_1, \ldots, x_{\ell_1}, y_1, \ldots, y_{\ell_2} \in \mathbb{R}^d$  be values that are fully observed. Suppose  $a_1, \ldots, a_{\ell_1}, b_1, \ldots, b_{\ell_2}, \beta$  are positive constants. For  $z = (z(1), \ldots, z(d)) \in \mathbb{R}^d$  with missing components, define

$$T(\{z(j) : j \in U_z\}) = \sum_{i=1}^{\ell_1} a_i \exp\left(-\beta \sum_{j \in U_z} |x_i(j) - z(j)|\right) - \sum_{i=1}^{\ell_2} b_i \exp\left(-\beta \sum_{j \in U_z} |y_i(j) - z(j)|\right)$$

as a function of the unobserved components of z and let

 $\mathcal{X} = \{ T(\{z(j) : j \in U_z\}) : z(i) \in \{x_1(i), \dots, x_{\ell_1}(i), y_1(i), \dots, y_{\ell_2}(i)\}, i \in U_z \}.$ 

Then, for any possible imputation  $z^*$  of z,

$$\min\{0,\min\mathcal{X}\} \le T(\{z^*(j) : j \in U_z\}) \le \max\{0,\max\mathcal{X}\}\$$

Lemma 2 is proved in Appendix A.3. It shows that in order to compute the maximum and minimum values of  $T(\{z(j) : j \in U_z\})$  for  $z \in \mathbb{R}^d$ , we only need to check the imputations of z where its missing components are imputed using the components of  $x_1, \ldots, x_{\ell_1}, y_1, \ldots, y_{\ell_2}$ . However, computing  $T(\{z(j) : j \in U_z\})$  for all possible imputations using Lemma 2 is  $(\ell_1 + \ell_2)^{|U_{x_i}|}$ , which is exponential in the number of unobserved components of z and impractical to compute. To address this computational challenge, we propose to further bound min  $\mathcal{X}$ and max  $\mathcal{X}$ , using the following lemma:

Lemma 3. Following the notation and definitions in Lemma 2, denote

$$\tilde{x}_i(j) = \max\{|x_i(j) - x_1(j)|, \dots, |x_i(j) - x_{\ell_1}(j)|, |x_i(j) - y_1(j)|, \dots, |x_i(j) - y_{\ell_2}(j)|\}$$

for any  $i \in \{1, \ldots, \ell_1\}, j \in U_z$ ; denote

$$\tilde{y}_i(j) = \max\{|y_i(j) - \ell_1(j)|, \dots, |y_i(j) - x_{n_1}(j)|, |y_i(j) - y_1(j)|, \dots, |y_i(j) - y_{\ell_2}(j)|\}$$

for any  $i \in \{1, \ldots, \ell_2\}, j \in U_z$ . Subsequently,

$$\min \mathcal{X} \ge \sum_{i=1}^{\ell_1} a_i \exp\left(-\beta \sum_{j \in U_z} \tilde{x}_i(j)\right) - \sum_{i=1}^{\ell_2} b_i, \quad \max \mathcal{X} \le \sum_{i=1}^{\ell_1} a_i - \sum_{i=1}^{\ell_2} b_i \exp\left(-\beta \sum_{j \in U_z} \tilde{y}_i(j)\right).$$

This lemma is proved in Appendix A.4. It can be seen that for each  $i \in \{1, \ldots, \ell_1\}, j \in U_z$ ,  $|\tilde{x}_i(j)| = \ell_1 + \ell_2$  according to its definition. Hence, to bound min  $\mathcal{X}$ , the computation times  $|U_z|\ell_1(\ell_1 + \ell_2)$  are needed, which is of order  $O(dn_1(n_1 + n_2))$ . Similarly, to bound max  $\mathcal{X}$ , the order of computation complexity is  $O(dn_2(n_1 + n_2))$ . This computational cost reduction, compared with Lemma 2, which grows exponentially with  $|U_z|$ , makes bounding  $MMD_u^2(X, Y)$  possible in practice.

**Bounds for MMD statistic** The bounds derived above do not depend on the missing data mechanisms. Combining Lemmas 1, 2 and 3, we have our main result:

**Theorem 1.** For data  $x_1, \ldots, x_{n_1} \in \mathbb{R}^d$  and  $y_1, \ldots, y_{n_2} \in \mathbb{R}^d$  with missing values, bounds for the MMD statistic with the Laplacian kernel can be computed in  $O(n_1 + n_2)$  when d = 1 and  $O(d(n_1 + n_2)^2)$  when d > 1.

This theorem is proved by a series of results in Appendix A.5 and A.6.

## 4 Two-Sample Testing in the Presence of Arbitrarily Missing Data

In this section, we discuss methods for employing bounds derived in Section 3 to develop valid two-sample testing methods. Besides computing the test statistic, we also need a method for computing a p-value from the test statistic.

**Bounding** *p*-value using permutations. The permutation test, as discussed in Section 2, is a numerical procedure that can be used to a *p*-value for any statistic based on the observed data. Instead of computing the threshold as in Section 2, an equivalent approach to compute the *p*-value of the MMD test is

$$p = \frac{1}{B+1} \left( 1 + \sum_{i=1}^{B} I(MMD_{u}^{2}(X_{\sigma^{(i)}}, Y_{\sigma^{(i)}}) \ge MMD_{u}^{2}(X, Y)) \right).$$
(2)

The null hypothesis is rejected if p is smaller or equal to the pre-specified significance level  $\alpha$ .

Using the bounds of MMD in the presence of missing data, we proceed by providing bounds of the *p*-value, using the following theorem:

**Theorem 2.** Suppose  $X = \{x_1, ..., x_{n_1}\}, Y = \{y_1, ..., y_{n_2}\} \in \mathbb{R}^d$ . Let  $(\sigma^{(1)}, ..., \sigma^{(B)})$  be B i.i.d. random permutations of  $\{1, ..., n_1+n_2\}$  and denoted as  $\sigma^{(i)} = (\sigma^{(i)}(1), ..., \sigma^{(i)}(n_1+n_2)),$ i = 1, ..., B. Subsequently, let  $z_1 = x_1, ..., z_{n_1} = x_{n_1}, z_{n_1+1} = y_1, ..., z_{n_1+n_2} = y_{n_2}$  and for any i = 1, ..., B, denote

$$X_{\sigma^{(i)}} = \{z_{\sigma^{(i)}(1)}, \dots, z_{\sigma^{(i)}(n_1)}\}, Y_{\sigma^{(i)}} = \{z_{\sigma^{(i)}(n_1+1)}, \dots, z_{\sigma^{(i)}(n_1+n_2)}\},\$$

and define p according to Equation (2). Suppose further

$$\underline{MMD}_{u}^{2}(X,Y) \leq MMD_{u}^{2}(X,Y), \ MMD_{u}^{2}(X_{\sigma^{(i)}},Y_{\sigma^{(i)}}) \leq \overline{MMD}_{u}^{2}(X_{\sigma^{(i)}},Y_{\sigma^{(i)}}), \ i = 1,\ldots, B.$$

Define

$$\overline{p} = \frac{1}{B+1} \left( 1 + \sum_{i=1}^{B} I(\overline{MMD}_{u}^{2}(X_{\sigma^{(i)}}, Y_{\sigma^{(i)}}) \geq \underline{MMD}_{u}^{2}(X, Y)) \right).$$

Then, we must have  $\overline{p} \geq p$ .

The proof of this theorem is included in Appendix A.7. In the presence of missing data,  $MMD_u^2(X, Y)$  cannot be computed directly. However, as shown in Section 3, the lower and upper bounds of  $MMD_u^2(X, Y)$  can be computed when the Laplacian kernel is used. Then, Theorem 2 can be applied to compute  $\overline{p}$ , a value that is bounded by p, defined in Equation (2). It is proved in [28] that, under the null hypothesis, computing the p-value using permutations controls the Type I error. Therefore, using the approach described in Theorem 2 will also control the Type I error, since the bounds were derived without any assumptions about the missing data mechanisms.

**Bounding** *p*-value using normality approximation. In the above, we have proposed a testing procedure based on permutation test in the presence of missing data. Notably, this procedure provides a valid test procedure for any given  $n_1, n_2, d$ . When both  $n_1, n_2, d$  are large enough, an alternative method to compute a *p*-value is to use the normality approximation [8]. It is suggested in [8] that this approximation is effective when  $n_1, n_2 \ge 25, d \ge 50$ .

To more formally describe the normality approximation proposed in [8], we will follow their notation in this section. Let us denote the sample sizes for X and Y as n, m, respectively, rather than  $n_1, n_2$ . It is proved in [8] the studentized  $MMD_u^2(X, Y)$ , taking the form as

$$\frac{\mathrm{MMD}_{u}^{2}(X,Y)}{\sqrt{c_{n,m}}\mathcal{V}_{n,m}^{k*}},$$
(3)

where  $c_{n,m} = 2/(n(n-1)) + 4/(nm) + 2/(m(m-1))$ , and  $\mathcal{V}_{n,m}^{k*}$  is defined in Proposition 10 in [8], convergence to standard normal distribution under the null (see Theorem 16 in [8]). In order to use this result, it is necessary to compute the estimation of variance of  $\text{MMD}_u^2(X, Y)$ , i.e.  $c_{n,m}\mathcal{V}_{n,m}^{k*}$ , which can not be computed directly with missing data. To overcome this problem, we propose to first bound  $\mathcal{V}_{n,m}^{k*}$ , leading to the following theorem:

**Theorem 3.** A lower bound for the studentized MMD statistic in Equation 3 can be computed, and this provides an upper bound for the p-value computed via the normality approximation, when not all data are fully missing.

This theorem is proved in Appendix A.8, and provides an approach for using the normality approximation to compute the *p*-value, when data are missing.

### 5 Experiments

In this section, we investigate the Type I error and statistical power of MMD-Miss proposed in Section 4 and compare it with three common missing data approaches: case deletion, mean imputation and hot deck imputation. These other three approaches are described in further detail in Appendix B.2. Asymptotic Type I error for a small proportion of missing data (5%). The first experiment investigates the Type I error of the proposed methods and common missing data approaches, with increasing sample sizes for a given proportion (5%) of missing data, where data are missing not at random (MNAR). To assess the Type I error, random samples  $X = \{x_1, \ldots, x_{n_1}\}, Y = \{y_1, \ldots, y_{n_2}\}$  are independently generated from a *d*-dimensional normal distribution with mean vector  $\mu = (0, \ldots, 0)^T$  and covariance matrix equal to the identity matrix. Subsequently, 5% of samples will be selected in both X and Y to be labeled as missing (for d = 1), or incomplete (for d > 1). When an observation is labeled as incomplete, 30% of its components will be missing values.

In this experiment,  $d \in \{1, 10, 50\}$  will be considered. When the dimension d = 1, only observations  $x_i \in X$  with  $x_i < 0$  will be randomly selected to possibly be missing, while only observations  $y_i \in Y$  with  $y_i > 0$  will be randomly selected to possibly be missing; in this case the data are missing not at random (MNAR), i.e. the data are informatively missing. For higher dimensions  $d \in \{10, 50\}$ , the observations in X that will possibly be partially missing are those with  $\sum_{l=1}^{d} x_i(l)/\sqrt{d} < -0.8$ , and then for each chosen sample, 30% of its components with values smaller than median $(x_i(1), \ldots, x_i(d))$  will be randomly selected to be missing. On the other hand, only observations in Y with  $\sum_{l=1}^{d} y_i(l)/\sqrt{d} > 0.8$  will possibly be partially missing and again for each chosen observation, 30% its components with values larger than median $(y_i(1), \ldots, y_i(d))$  will be randomly selected to be missing. We use these missingness mechanisms, since if only the fully observed observations are taken into account, the two samples will appear to be different.

Since using the normality approximation with MMD-Miss may not be suitable when  $d \in \{1, 10\}$ , we only assess its performance when d = 50, the dimension suggested by [8] for when the approximation will be effective. Figure 1 shows that the Type I error of all common missing data approaches increases with increasing sample sizes. In particular, when the sample sizes equals to 5000, the Type I error approaches to 1. In contrast, MMD-Miss controls the Type I error. The significance level is  $\alpha = 0.05$ .

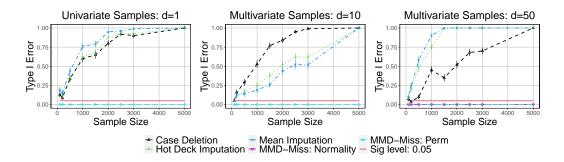


Figure 1: The Type I error of the proposed method and common missing data methods when data are missing not at random. (Left): d = 1; (Middle): d = 10; (Right): d = 50. MMD-Miss only uses the normality approximation when d = 50. For all figures, the significance level is  $\alpha = 0.05$ , and 5% of the data are missing or partially observed. The plotted values show the average times of the null hypothesis is rejected over 100 repetitions. The error bars represent one standard error of the mean.

**Type I error and power for univariate data.** The second experiment considers the Type I error and power of MMD-Miss and common missing data approaches for univariate samples where data are missing not at random (MNAR). To assess the Type I error, the data  $X = \{x_1, \ldots, x_{n_1}\}$  and  $Y = \{y_1, \ldots, y_{n_2}\}$  are independently sampled from a standard normal distribution N(0, 1). To assess the statistical power, the X data are sampled independently from N(0, 1) the Y data are sampled independently from either (a) N(1, 1) or (b) N(1.5, 1). Then, a proportion  $s \in \{0, 0.01, \ldots, 0.20\}$  of samples are selected in X and Y to be missing. The missingness mechanisms are the same as for Figure 1 when d = 1; only observations  $x_i \in X$  with  $x_i < 0$  and observations  $y_i \in Y$  with  $y_i > 0$  will be randomly selected to possibly be missing.

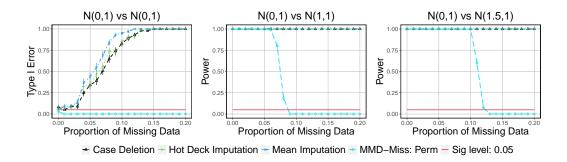


Figure 2: The Type I error and power of the proposed method and common missing data methods for univariate samples when data are missing not at random. (Left): N(0, 1) vs N(0, 1); (Middle): N(0, 1) vs N(1, 1); (Right): N(0, 1) vs N(1.5, 1). A significance level  $\alpha = 0.05$  and sample sizes  $n_1 = n_2 = 500$  are used. The plotted values show the average times of the null hypothesis is rejected over 100 repetitions. The error bars represent one standard error of the mean.

Figure 2 shows that the Type I error is not controlled by the case deletion, hot deck imputation or mean imputation methods. When the proportion of missing data is s = 5%, the Type I error is above 25% for each of these three methods, and when the s = 10% the Type I error of these three methods is beyond 75%. On the other hand, the proposed method MMD-Miss controls the Type I error, regardless of the proportion of missing data. While all the common missing data methods have good statistical power, the power of the proposed method decreases significantly when there are more than 5% missing data for alternative N(0, 1) vs N(1, 1), and when there are more than 10% missing data for alternative N(0, 1)vs N(1.5, 1). This experiment demonstrates that MMD-Miss is useful when the proportion of missing data is in the range 5% to 10%, while the three common missing data approaches fail to control the Type I error.

**Type I error and power for multivariate data.** The third experiment compares the Type I error and power of MMD-Miss and the three common missing data approaches for multivariate observations. For a value  $a \in \mathbb{R}$ , let  $\mu_{a,d} = (a, a, \ldots, a)^T$  be a mean vector with d components all equal to a. To assess the Type I error, observations  $X = \{x_1, \ldots, x_{n_1}\}$  and  $Y = \{y_1, \ldots, y_{n_2}\}$  are independently sampled from the d-dimensional normal distribution with

zero mean vector  $\mu_{0,d} = (0, 0, \dots, 0)^T$  and covariance matrix  $\Sigma = I_d$ , the identity matrix. To assess the statistical power, the X data are independently sampled from  $N(\mu_{0,d}, I_d)$  and either (a)  $N(\mu_{1,d}, I_d)$  or (b)  $N(\mu_{1.5,d}, I_d)$ . Then, a proportion  $s \in [0, 0.2]$  of observations from both X and Y will be randomly selected to be partially missing. The missingness mechanisms follows the same approach used for Figure 1 when d > 1, with each partially missing observation having 30% missing components. The results displayed in Figure 3 show a similar pattern to the results for univariate case: (i) the three common missing data approaches cannot control the Type I error although they all demonstrate good power, while (ii) MMD-Miss controls the Type I error, while also have good power when proportion of missing data is around 5% to 10%. Notably, in the case where d = 50, MMD-Miss with the normality approximation has better statistical power than when it uses permutations to compute the p-value. For the alternative  $N((1.5, \ldots, 1.5)^T, I_d)$ , MMD-Miss with the normality approximation has good power when 15% of the data have missing values.

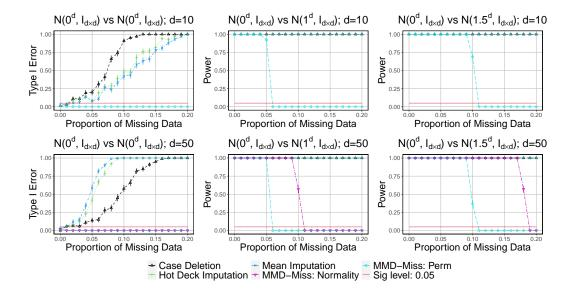


Figure 3: The Type I error and power of MMD-Miss and the three common missing data approaches for multivariate samples when data are missing not at random. when the dimension of the data is either d = 10 or d = 50. When d = 50, the normality approximation can be used with MMD-Miss. A significance level  $\alpha = 0.05$ , and sample sizes  $n_1 = n_2 = 500$  are used. The plotted values show the average times of the null hypothesis is rejected over 100 repetitions. The error bars represent one standard error of the mean.

**MNIST dataset.** We evaluate the performance of MMD-Miss on real-world data using MNIST images [15], with examples shown in Figure 4 in Appendix B.3. Each image in the MNIST dataset has dimensions of  $28 \times 28$  pixels and is labeled from 0 to 9. For our analysis, the pixel values of each image are scaled between 0 and 1. To assess Type I error, datasets X and Y are generated by randomly sampling with replacement from MNIST training set images labeled as 3. For evaluating power, X is generated by randomly sampling with

replacement from images labeled as 0, while Y continues to be sampled from images labeled as 3. A proportion  $s \in [0, 0.25]$  of the samples in Y are then randomly selected and labeled as incomplete if there are more than 85 non-zero pixels in the region defined by rows 1 to 14 and columns 8 to 21 (i.e. a sub-block in the upper half of each image), which will be marked as missing. In other words, images with more non-zero pixels in the specified region are more likely to be partially observed. Examples of these incompletely observed images are shown in Figure 5 in Appendix B.3 Table 1 shows that the three common missing data approaches cannot control the Type I error for this task. On the other hand, MMD-Miss controls the Type I error while enjoying good power. For MMD-Miss based on normality approximation, the power is good except for the case when 25% images from Y are missing.

Table 1: Comparison of Type I error and power on MNIST dataset. NA stands for MMD-Miss with the normality approximation; PT for MMD-Miss with a permutation test; CD stands for case deletion; MI stands for mean imputation; HD stands for hot deck imputation. A significance level  $\alpha = 0.05$ , and sample sizes  $n_1 = n_2 = 500$  are used. The values in the table are the average times the null hypothesis is rejected over 100 repetitions.

Proportion	Type I Error					Power				
of Missing	MMD-Miss		Common			MMD-Miss		Common		
Data $(s)$	NA	PT	CD	MI	HD	NA	PT	CD	MI	HD
0.00	0.07	0.07	0.06	0.07	0.07	1.00	1.00	1.00	1.00	1.00
0.05	0.00	0.00	0.08	1.00	1.00	1.00	1.00	1.00	1.00	1.00
0.10	0.00	0.00	0.21	1.00	1.00	1.00	1.00	1.00	1.00	1.00
0.15	0.00	0.00	0.64	1.00	1.00	1.00	0.00	1.00	1.00	1.00
0.20	0.00	0.00	0.91	1.00	1.00	0.96	0.00	1.00	1.00	1.00
0.25	0.00	0.00	1.00	1.00	1.00	0.00	0.00	1.00	1.00	1.00

## 6 Conclusion

The proposed method MMD-Miss can perform two-sample testing on both univariate and multivariate data with missing values. It has good statistical power, typically when 5% to 10% of the data are missing, while controlling the Type I error.

Limitations First, a limitation of MMD-Miss is that it is restricted to the Laplacian kernel for computational reasons. However since the Laplacian kernel is characteristic, MMD with this kernel can detect any distributional change. Moreover, MMD-Miss will be effective for other kernels if appropriate bounds can be derived and computed efficiently. Second, MMD-Miss is only suitable when up to 20% of the values are not fully observed, and typically performs best when 5% to 10% of the data are missing. However, using imputation methods when even 5% of the data are informatively missing leads to the Type I error being out of control.

## 7 Acknowledgements

Yijin Zeng is funded by a Roth Studentship from the Department of Mathematics, Imperial College London and the EPSRC CDT in Statistics and Machine Learning.

## **Overview of Appendix**

Appendix A. Mathematical details of developing bounds of  $MMD_u^2(X, Y)$  in Section 3 and constructing valid two-sample testing method in Section 4 are given.

Appendix B. Details of experiments in Section 5 are provided.

Appendix C. Additional experiments are given for further investigating the power of the proposed methods.

## A Mathematical Details

#### A.1 Decomposition of MMD

Without loss of generality, let us assume  $x_1, \ldots, x_{m_1}, y_1, \ldots, y_{m_2}$  are samples that are not observed, or not fully observed. Then,  $\text{MMD}_u^2(X, Y)$  can be decomposed, using the following lemma:

**Lemma 4.** Suppose  $X = \{x_1, \ldots, x_{n_1}\}, Y = \{y_1, \ldots, y_{n_2}\}$  are subsets of  $\mathbb{R}^d$ , where  $d \ge 1$ . Suppose that  $MMD_u^2(X, Y)$  is unbiased MMD test statistic defined as

$$MMD_{u}^{2}(X,Y) = \frac{1}{n_{1}(n_{1}-1)} \sum_{i=1}^{n_{1}} \sum_{\substack{j=1\\j\neq i}}^{n_{2}} k(x_{i},x_{j}) + \frac{1}{n_{2}(n_{2}-1)} \sum_{i=1}^{n_{2}} \sum_{\substack{j=1\\j\neq i}}^{n_{2}} k(y_{i},y_{j}) - \frac{2}{n_{1}n_{2}} \sum_{i=1}^{n_{1}} \sum_{j=1}^{n_{2}} k(x_{i},y_{j}),$$

with k denoting the Laplacian kernel. Then, for any two positive integers  $m_1$ ,  $m_2$  such that  $m_1 \leq n_1$ ,  $m_2 \leq n_2$ ,  $MMD_u^2(X,Y)$  can be rewritten as:

$$MMD_u^2(X,Y) = A_1 + A_2 + A_3 + A_4,$$

where  $c_1 = \frac{2}{n_1(n_1-1)}$ ,  $c_2 = \frac{2}{n_2(n_2-1)}$ ,  $c_3 = \frac{2}{n_1n_2}$ , and

$$\begin{aligned} A_1 &= c_1 \sum_{i=1}^{m_1} \sum_{j=i+1}^{m_1} k(x_i, x_j) + c_2 \sum_{i=1}^{m_2} \sum_{j=i+1}^{m_2} k(y_i, y_j) - c_3 \sum_{i=1}^{m_1} \sum_{j=1}^{m_2} k(x_i, y_j), \\ A_2 &= c_1 \sum_{i=m_1+1}^{n_1-1} \sum_{j=i+1}^{n_1} k(x_i, x_j) + c_2 \sum_{i=m_2+1}^{n_2-1} \sum_{j=i+1}^{n_2} k(y_i, y_j) - c_3 \sum_{i=m_1+1}^{n_1} \sum_{j=m_2+1}^{n_2} k(x_i, y_j), \\ A_3 &= c_1 \sum_{i=1}^{m_1} \sum_{j=m_1+1}^{n_1} k(x_i, x_j) - c_3 \sum_{i=1}^{m_1} \sum_{j=m_2+1}^{n_2} k(x_i, y_j), \\ A_4 &= c_2 \sum_{i=1}^{m_2} \sum_{j=m_2+1}^{n_2} k(y_i, y_j) - c_3 \sum_{i=m_1+1}^{n_1} \sum_{j=1}^{m_2} k(x_i, y_j). \end{aligned}$$

*Proof.* To start, for any x, y of  $\mathbb{R}^d$  real values, the Laplacian kernel is defined as follows

$$k(x,y) = \exp(-\beta ||x - y||_1).$$

It can be seen that k is symmetric, i.e. k(x, y) = k(y, x). Subsequently, according to Lemma 2 in [3], the  $MMD_u^2(X, Y)$  can then be rewritten as

$$\begin{split} \mathrm{MMD}_{u}^{2}(X,Y) &:= \frac{2}{n_{1}(n_{1}-1)} \sum_{i=1}^{n_{1}} \sum_{j=1}^{i-1} k(x_{i},x_{j}) + \frac{2}{n_{2}(n_{2}-1)} \sum_{i=1}^{n_{2}} \sum_{j=1}^{i-1} k(y_{i},y_{j}) \\ &- \frac{2}{n_{1}n_{2}} \sum_{i=1}^{n_{1}} \sum_{j=1}^{n_{2}} k(x_{i},y_{j}). \end{split}$$

Notice that

$$\sum_{i=1}^{n_1} \sum_{j=1}^{i-1} k(x_i, x_j) = \sum_{i=1}^{n_1-1} \sum_{j=i+1}^{n_1} k(x_i, x_j),$$
$$\sum_{i=1}^{n_2} \sum_{j=1}^{i-1} k(y_i, y_j) = \sum_{i=1}^{n_2-1} \sum_{j=i+1}^{n_2} k(y_i, y_j).$$

Thus, we further have

$$MMD_u^2(X,Y) := \frac{2}{n_1(n_1-1)} \sum_{i=1}^{n_1-1} \sum_{j=i+1}^{n_1} k(x_i, x_j) + \frac{2}{n_2(n_2-1)} \sum_{i=1}^{n_2-1} \sum_{j=i+1}^{n_2} k(y_i, y_j) - \frac{2}{n_1 n_2} \sum_{i=1}^{n_1} \sum_{j=1}^{n_2} k(x_i, y_j).$$

Let  $m_1, m_2$  be any two positive integers such that  $m_1 \leq n_1, m_2 \leq n_2$ . Denote  $c_1 = \frac{2}{n_1(n_1-1)}$ . Subsequently,

$$\frac{2}{n_1(n_1-1)} \sum_{i=1}^{n_1-1} \sum_{j=i+1}^{n_1} k(x_i, x_j) = c_1 \sum_{i=1}^{m_1} \sum_{j=i+1}^{n_1} k(x_i, x_j) + c_1 \sum_{i=m_1+1}^{n_1-1} \sum_{j=i+1}^{n_1} k(x_i, x_j)$$
$$= c_1 \sum_{i=1}^{m_1} \sum_{j=i+1}^{m_1} k(x_i, x_j) + c_1 \sum_{i=1}^{m_1} \sum_{j=m_1+1}^{n_1} k(x_i, x_j)$$
$$+ c_1 \sum_{i=m_1+1}^{n_1-1} \sum_{j=i+1}^{n_1} k(x_i, x_j).$$

Also, denote  $c_2 = \frac{2}{n_2(n_2-1)}$ , it follows

$$\frac{2}{n_2(n_2-1)} \sum_{i=1}^{n_2-1} \sum_{j=i+1}^{n_2} k(y_i, y_j) = c_2 \sum_{i=1}^{m_2} \sum_{j=i+1}^{n_2} k(y_i, y_j) + c_2 \sum_{i=m_2+1}^{n_2-1} \sum_{j=i+1}^{n_2} k(y_i, y_j)$$
$$= c_2 \sum_{i=1}^{m_2} \sum_{j=i+1}^{m_2} k(y_i, y_j) + c_2 \sum_{i=1}^{m_2} \sum_{j=m_2+1}^{n_2} k(y_i, y_j)$$
$$+ c_2 \sum_{i=m_2+1}^{n_2-1} \sum_{j=i+1}^{n_2} k(y_i, y_j).$$

Denote  $c_3 = \frac{2}{n_1 n_2}$ , then

$$\frac{2}{n_1 n_2} \sum_{i=1}^{n_1} \sum_{j=1}^{n_2} k(x_i, y_j) = c_3 \sum_{i=1}^{m_1} \sum_{j=1}^{n_2} k(x_i, y_j) + c_3 \sum_{i=m_1+1}^{n_1} \sum_{j=1}^{n_2} k(x_i, y_j)$$
$$= c_3 \sum_{i=1}^{m_1} \sum_{j=1}^{m_2} k(x_i, y_j) + c_3 \sum_{i=1}^{m_1} \sum_{j=m_2+1}^{n_2} k(x_i, y_j)$$
$$+ c_3 \sum_{i=m_1+1}^{n_1} \sum_{j=1}^{m_2} k(x_i, y_j) + c_3 \sum_{i=m_1+1}^{n_1} \sum_{j=m_2+1}^{n_2} k(x_i, y_j).$$

Combine the above together,  $\mathrm{MMD}^2_u(X,Y)$  can be rewritten as

$$\begin{split} \operatorname{MMD}_{u}^{2}(X,Y) &= c_{1} \sum_{i=1}^{m_{1}} \sum_{j=i+1}^{m_{1}} k(x_{i},x_{j}) + c_{1} \sum_{i=1}^{m_{1}} \sum_{j=m_{1}+1}^{n_{1}} k(x_{i},x_{j}) \\ &+ c_{1} \sum_{i=m_{1}+1}^{n_{1}-1} \sum_{j=i+1}^{n_{1}} k(x_{i},x_{j}) + c_{2} \sum_{i=1}^{m_{2}} \sum_{j=i+1}^{m_{2}} k(y_{i},y_{j}) \\ &+ c_{2} \sum_{i=1}^{m_{2}} \sum_{j=m_{2}+1}^{n_{2}} k(y_{i},y_{j}) + c_{2} \sum_{i=m_{2}+1}^{n_{2}-1} \sum_{j=i+1}^{n_{2}} k(y_{i},y_{j}) \\ &- c_{3} \sum_{i=1}^{m_{1}} \sum_{j=1}^{m_{2}} k(x_{i},y_{j}) - c_{3} \sum_{i=1}^{m_{1}} \sum_{j=m_{2}+1}^{n_{2}} k(x_{i},y_{j}) \\ &- c_{3} \sum_{i=m_{1}+1}^{n_{1}} \sum_{j=1}^{m_{2}} k(x_{i},y_{j}) - c_{3} \sum_{i=m_{1}+1}^{n_{1}} \sum_{j=m_{2}+1}^{n_{2}} k(x_{i},y_{j}) \end{split}$$

By rearranging the above equation, we conclude

$$\begin{split} \mathrm{MMD}_{u}^{2}(X,Y) &= c_{1} \sum_{i=1}^{m_{1}} \sum_{j=i+1}^{m_{1}} k(x_{i},x_{j}) + c_{2} \sum_{i=1}^{m_{2}} \sum_{j=i+1}^{m_{2}} k(y_{i},y_{j}) - c_{3} \sum_{i=1}^{m_{1}} \sum_{j=1}^{m_{2}} k(x_{i},y_{j}) \\ &+ c_{1} \sum_{i=m_{1}+1}^{n_{1}-1} \sum_{j=i+1}^{n_{1}} k(x_{i},x_{j}) + c_{2} \sum_{i=m_{2}+1}^{n_{2}-1} \sum_{j=i+1}^{n_{2}} k(y_{i},y_{j}) - c_{3} \sum_{i=m_{1}+1}^{n_{1}} \sum_{j=m_{2}+1}^{n_{2}} k(x_{i},y_{j}) \\ &+ c_{1} \sum_{i=1}^{m_{1}} \sum_{j=m_{1}+1}^{n_{1}} k(x_{i},x_{j}) - c_{3} \sum_{i=1}^{m_{1}} \sum_{j=m_{2}+1}^{n_{2}} k(x_{i},y_{j}) \\ &- c_{2} \sum_{i=1}^{m_{2}} \sum_{j=m_{2}+1}^{n_{2}} k(y_{i},y_{j}) - c_{3} \sum_{i=m_{1}+1}^{n_{1}} \sum_{j=1}^{m_{2}} k(x_{i},y_{j}), \end{split}$$

which proves our result.

This lemma divides the  $MMD_u^2(X, Y)$  into four parts: the first part  $A_1$  includes the unobserved samples in X and Y only; on the contrary, the second part  $A_2$  includes observed samples in X and Y only; the third and the fourth terms  $A_3$  and  $A_4$  involve mixed terms

where one group (either X or Y) contains only unobserved samples while the corresponding samples in the other group are all observed.

In order to bound  $\text{MMD}_u^2(X, Y)$ , we propose to bound the four terms  $A_1, A_2, A_3$  and  $A_4$  separately. Given that  $A_2$  includes the observed samples only, we focus on bounding  $A_1, A_2$  and  $A_4$ . For the first term  $A_1$ , where all samples are unobserved, it can be seen that  $1 \ge k(x, y) > 0$  for any  $x, y \in \mathbb{R}$ . Hence, we have  $m_1(m_1 - 1)/2 \ge \sum_{i=1}^{m_1} \sum_{j=i+1}^{m_1} k(x_i, x_j) > 0$ ,  $m_2(m_2 - 1)/2 \ge \sum_{i=1}^{m_2} \sum_{j=i+1}^{m_2} k(y_i, y_j) > 0$ , and  $m_1m_2 \ge \sum_{i=1}^{m_1} \sum_{j=1}^{m_2} k(x_i, y_j) > 0$ , which then according to the definition of  $A_1$  in Lemma 4, follows

$$\frac{m_1(m_1-1)}{n_1(n_1-1)} + \frac{m_2(m_2-1)}{n_2(n_2-1)} > A_1 > -\frac{2}{n_1 n_2} m_1 m_2.$$
(4)

The primary challenge of bounding  $MMD_u^2(X, Y)$  lies in providing tight bounds for terms  $A_3$  and  $A_4$ , where both observed and unobserved samples are presented. We focus on the term  $A_3$ , with the understanding that a similar approach can be applied to the term  $A_4$ . To start, we notice that the term  $A_3$  can be rewritten as

$$A_3 = \sum_{i=1}^{m_1} \left( c_1 \sum_{j=m_1+1}^{n_1} k(x_i, x_j) - c_3 \sum_{j=m_2+1}^{n_2} k(x_i, y_j) \right),$$
(5)

where  $c_1 = \frac{2}{n_1(n_1-1)}$  and  $c_3 = \frac{2}{n_1n_2}$ . Here, we introduce  $T_1(z)$ , defined as

$$T_1(z) = c_1 \sum_{j=m_1+1}^{n_1} k(z, x_j) - c_3 \sum_{j=m_2+1}^{n_2} k(z, y_j).$$

Thus,  $A_3$  can be further expressed as:

$$A_3 = \sum_{i=1}^{m_1} T_1(x_i), \tag{6}$$

i.e.  $A_3$  is the summation of the function values  $T_1(z)$  applied to all unobserved samples in X. This expression implies that in order to bound  $A_3$ , it is sufficient to study bounds of function  $T_1(z)$ . We proceed by examining  $T_1(z)$ 's behavior, using the following lemma:

#### A.2 Proof of Lemma 1

**Lemma 1.** Let  $x_1, \ldots, x_{\ell_1}$  and  $y_1, \ldots, y_{\ell_2}$  be univariate real values, that are observed. Suppose  $a_1, \ldots, a_{\ell_1}, b_1, \ldots, b_{\ell_2}$  and  $\beta$  are positive constants. Define

$$T(z) = \sum_{i=1}^{\ell_1} a_i \exp(-\beta |x_i - z|) - \sum_{i=1}^{\ell_2} b_i \exp(-\beta |y_i - z|)$$

as a function of  $z \in \mathbb{R}$ . Subsequently, for any given  $z_0 \in \mathbb{R}$ ,

$$T(z_0) \ge \min\{0, T(x_1), \dots, T(x_{\ell_1}), T(y_1), \dots, T(y_{\ell_2})\}.$$
(7)

On the other hand,

$$T(z_0) \le \max\{0, T(x_1), \dots, T(x_{\ell_1}), T(y_1), \dots, T(y_{\ell_2})\}.$$
(8)

*Proof.* We will first prove that inequality (7) holds. Let  $z_1 = \min\{x_1, \ldots, x_{\ell_1}, y_1, \ldots, y_{\ell_2}\}$ . When  $z < z_1$ , it follows

$$T(z) = \sum_{i=1}^{\ell_1} a_i \exp(-\beta(x_i - z)) - \sum_{i=1}^{\ell_2} b_i \exp(-\beta(y_i - z))$$
  
=  $\sum_{i=1}^{\ell_1} a_i \exp(-\beta(x_i - z_1 + z_1 - z)) - \sum_{i=1}^{\ell_2} b_i \exp(-\beta(y_i - z_1 + z_1 - z))$   
=  $\sum_{i=1}^{\ell_1} a_i \exp(-\beta(x_i - z_1)) \exp(-\beta(z_1 - z)) - \sum_{i=1}^{\ell_2} b_i \exp(-\beta(y_i - z_1)) \exp(-\beta(z_1 - z)))$   
=  $\exp(-\beta(z_1 - z)) \left\{ \sum_{i=1}^{\ell_1} a_i \exp(-\beta(x_i - z_1)) - \sum_{i=1}^{\ell_2} b_i \exp(-\beta(y_i - z_1)) \right\}$   
=  $\exp(-\beta(z_1 - z))T(z_1).$ 

Notice that, since  $\beta > 0$  and  $z < z_1$ ,

$$0 < \exp(-\beta(z_1 - z)) < 1.$$

Hence, if  $T(z_1) \ge 0$ ,

$$0 \le \exp(-\beta(z_1 - z))T(z_1) \le T(z_1);$$
  
$$\Rightarrow 0 \le T(z)$$

if  $T(z_1) < 0$ ,

$$0 > \exp(-\beta(z_1 - z))T(z_1) > T(z_1);$$
  
$$\Rightarrow T(z) > T(z_1).$$

Thus, for any given  $z_0 \in \mathbb{R}$ , if  $z_0 \in (-\infty, z_1)$ , we have

 $T(z_0) \ge \min\{0, T(z_1)\},\$ 

which proves (7) when  $z_0 \in (-\infty, z_1)$ . Similarly, let  $z_2 = \max\{x_1, \ldots, x_{\ell_1}, y_1, \ldots, y_{\ell_2}\}$ . When  $z > z_2$ , it follows

$$T(z) = \sum_{i=1}^{\ell_1} a_i \exp(-\beta(z-x_i)) - \sum_{i=1}^{\ell_2} b_i \exp(-\beta(z-y_i))$$
  
=  $\sum_{i=1}^{\ell_1} a_i \exp(-\beta(z-z_2+z_2-x_i)) - \sum_{i=1}^{\ell_2} b_i \exp(-\beta(z-z_2+z_2-y_i))$   
=  $\sum_{i=1}^{\ell_1} a_i \exp(-\beta(z_2-x_i)) \exp(-\beta(z-z_2)) - \sum_{i=1}^{\ell_2} b_i \exp(-\beta(z_2-y_i)) \exp(-\beta(z-z_2)))$   
=  $\exp(-\beta(z-z_2)) \left\{ \sum_{i=1}^{\ell_1} a_i \exp(-\beta(z_2-x_i)) - \sum_{i=1}^{\ell_2} b_i \exp(-\beta(z_2-y_i)) \right\}$   
=  $\exp(-\beta(z-z_2))T(z_2).$ 

Notice that, since  $\beta > 0$  and  $z > z_2$ ,

$$0 < \exp(-\beta(z - z_2)) < 1.$$

Hence, if  $T(z_2) \ge 0$ ,

$$0 \le \exp(-\beta(z-z_2))T(z_2) \le T(z_2);$$
  
$$\Rightarrow 0 \le T(z)$$

if  $T(z_1) < 0$ ,

$$0 > \exp(-\beta(z - z_2))T(z_2) > T(z_2);$$
  
$$\Rightarrow T(z) > T(z_2).$$

Thus, for any given  $z_0 \in \mathbb{R}$ , if  $z_0 \in (z_2, \infty)$ , we have

$$T(z_0) > \min\{0, T(z_2)\},\$$

which proves (7) when  $z_0 \in (z_2, \infty)$ .

Suppose  $z_1 < z_0 < z_2$  and  $z_0 \notin \{x_1, \ldots, x_{\ell_1}, y_1, \ldots, y_{\ell_2}\}$ . Then, there must be at least one number in  $\{x_1, \ldots, x_{\ell_1}, y_1, \ldots, y_{\ell_2}\}$  smaller than z, and at least one number larger than z. Subsequently, denote  $z_3$  as the maximum number in  $\{x_1, \ldots, x_{\ell_1}, y_1, \ldots, y_{\ell_2}\}$  smaller than  $z_0$ ; denote  $z_4$  as the minimum number in  $\{x_1, \ldots, x_{\ell_1}, y_1, \ldots, y_{\ell_2}\}$  larger than  $z_0$ .

Notice that

$$T(z) = \sum_{i=1}^{\ell_1} a_i \exp(-\beta |x_i - z|) - \sum_{i=1}^{\ell_2} b_i \exp(-\beta |y_i - z|)$$
  
=  $\sum_{i=1}^{\ell_1} a_i I(x_i \le z_3) \exp(-\beta |x_i - z|) + \sum_{i=1}^{\ell_1} a_i I(x_i > z_3) \exp(-\beta |x_i - z|)$   
-  $\sum_{i=1}^{\ell_2} b_i I(y_i \le z_3) \exp(-\beta |y_i - z|) - \sum_{i=1}^{\ell_2} b_i I(y_i > z_3) \exp(-\beta |y_i - z|).$ 

When  $z_3 < z < z_4$ , according to the definition of  $z_3$  and  $z_4$ , for any  $x_i, y_i \leq z_3$ , it follows  $z > x_i, y_i$ . On the other hand, for for any  $x_i, y_i > z_3$ , it follows  $x_i, y_i \geq z_4$ , which gives  $z < x_i, y_i$ .

Hence, when  $z_3 < z < z_4$ ,

$$T(z) = \sum_{i=1}^{\ell_1} a_i \mathbf{I}(x_i \le z_3) \exp(-\beta(z - x_i)) + \sum_{i=1}^{\ell_1} a_i \mathbf{I}(x_i > z_3) \exp(-\beta(x_i - z)) - \sum_{i=1}^{\ell_2} b_i \mathbf{I}(y_i \le z_3) \exp(-\beta(z - y_i)) - \sum_{i=1}^{\ell_2} b_i \mathbf{I}(y_i > z_3) \exp(-\beta(y_i - z)).$$

Further,

$$\begin{split} T(z) &= \sum_{i=1}^{\ell_1} a_i I(x_i \le z_3) \exp(-\beta(z - z_3 + z_3 - x_i)) + \sum_{i=1}^{\ell_1} a_i I(x_i > z_3) \exp(-\beta(x_i - z_4 + z_4 - z))) \\ &- \sum_{i=1}^{\ell_2} b_i I(y_i \le z_3) \exp(-\beta(z - z_3 + z_3 - y_i)) - \sum_{i=1}^{\ell_2} b_i I(y_i > z_3) \exp(-\beta(y_i - z_4 + z_4 - z))). \\ &= \exp(-\beta(z - z_3)) \sum_{i=1}^{\ell_1} a_i I(x_i \le z_3) \exp(-\beta(z_3 - x_i))) \\ &+ \exp(-\beta(z_4 - z)) \sum_{i=1}^{\ell_1} a_i I(x_i > z_3) \exp(-\beta(x_i - z_4))) \\ &- \exp(-\beta(z - z_3)) \sum_{i=1}^{\ell_2} b_i I(y_i \le z_3) \exp(-\beta(z_3 - y_i))) \\ &- \exp(-\beta(z_4 - z)) \sum_{i=1}^{\ell_2} b_i I(y_i > z_3) \exp(-\beta(z_3 - y_i))) \\ &= \exp(-\beta(z - z_3)) \left\{ \sum_{i=1}^{\ell_1} a_i I(x_i \le z_3) \exp(-\beta(z_3 - x_i)) - \sum_{i=1}^{\ell_2} b_i I(y_i \le z_3) \exp(-\beta(z_3 - y_i)) \right\} \\ &+ \exp(-\beta(z_4 - z)) \left\{ \sum_{i=1}^{\ell_1} a_i I(x_i \le z_3) \exp(-\beta(z_3 - x_i)) - \sum_{i=1}^{\ell_2} b_i I(y_i \le z_3) \exp(-\beta(z_3 - y_i)) \right\} \\ &+ \exp(-\beta(z_4 - z)) \left\{ \sum_{i=1}^{\ell_1} a_i I(x_i > z_3) \exp(-\beta(x_i - z_4)) - \sum_{i=1}^{\ell_2} b_i I(y_i > z_3) \exp(-\beta(y_i - z_4)) \right\} \right\}$$

For notation ease, let us denote

$$A := \left\{ \sum_{i=1}^{\ell_1} a_i \mathbf{I}(x_i \le z_3) \exp(-\beta(z_3 - x_i)) - \sum_{i=1}^{\ell_2} b_i \mathbf{I}(y_i \le z_3) \exp(-\beta(z_3 - y_i)) \right\},\$$
$$B := \left\{ \sum_{i=1}^{\ell_1} a_i \mathbf{I}(x_i > z_3) \exp(-\beta(x_i - z_4)) - \sum_{i=1}^{\ell_2} b_i \mathbf{I}(y_i > z_3) \exp(-\beta(y_i - z_4)) \right\}.$$

Thus,

$$T(z) = A \exp(-\beta(z - z_3)) + B \exp(-\beta(z_4 - z)).$$

Notice that if B = 0, for any  $z_3 < z < z_4$ ,  $T(z) = A \exp(-\beta(z-z_3))$  is a monotonic increasing function in  $(z_3, z_4)$  when A < 0, or a monotonic decreasing function in  $(z_3, z_4)$  when A > 0, or a constant function in  $(z_3, z_4)$  when A = 0. Thus, we always have min $\{T(z_3), T(z_4)\} \leq T(z_0)$  for  $z_0 \in (z_3, z_4)$ , which proves inequality (7) directly.

If, however,  $B \neq 0$ , let T(z) = 0, we have

$$A \exp(-\beta(z-z_3)) = -B \exp(-\beta(z_4-z))$$
$$\Rightarrow -\frac{A}{B} = \frac{\exp(-\beta(z_4-z))}{\exp(-\beta(z-z_3))}.$$

When  $-\frac{A}{B} \leq 0$ , since  $\frac{\exp(-\beta(z_4-z))}{\exp(-\beta(z-z_3))} > 0$ , then T(z) cannot take 0 in  $(z_3, z_4)$ . If however,  $-\frac{A}{B} > 0$ , we further have

$$\log\left(-\frac{A}{B}\right) = -\beta(z_4 - z) - \{-\beta(z - z_3)\}$$
$$\Rightarrow \log\left(-\frac{A}{B}\right) = -\beta z_4 + \beta z + \beta z - \beta z_3$$
$$\Rightarrow z = \frac{1}{\beta}\log\left(-\frac{A}{B}\right) + z_4 + z_3.$$

That is, T(z) = 0 when  $z = \frac{1}{\beta} \log \left(-\frac{A}{B}\right) + z_4 + z_3 \in (z_3, z_4)$ . Overall, we have shown T(z) takes 0 at most once in  $(z_3, z_4)$  when  $B \neq 0$ . This result will be used subsequently for proving our final conclusion.

Now, taking derivative of T(z) of z,

$$\frac{\partial T(z)}{\partial z} = -\beta A \exp(-\beta(z-z_3)) + \beta B \exp(-\beta(z_4-z))$$

Further, taking derivative of  $\frac{\partial T(z)}{\partial z}$  of z,

$$\frac{\partial^2 T(z)}{\partial^2 z} = \beta^2 A \exp(-\beta(z-z_3)) + \beta^2 B \exp(-\beta(z_4-z))$$
$$= \beta^2 T(z).$$

We are going to prove  $T(z_0) \ge \min\{0, T(z_3), T(z_4)\}$  when  $B \ne 0$  using contradiction. Let us assume that

$$T(z_0) < \min\{0, T(z_3), T(z_4)\}.$$
 (9)

Then, since  $\beta > 0$ , it must have

$$\left. \frac{\partial^2 T(z)}{\partial^2 z} \right|_{z_0} = \beta^2 T(z_0) < 0.$$

For  $\frac{\partial T(z)}{\partial z}\Big|_{z_0}$ , it is either  $(i): \frac{\partial T(z)}{\partial z}\Big|_{z_0} < 0$  or  $(ii): \frac{\partial T(z)}{\partial z}\Big|_{z_0} \ge 0$ . We are going to discuss the two cases separately.

Suppose  $(i): \frac{\partial T(z)}{\partial z}\Big|_{z_0} < 0$ . If for any  $z \in [z_0, z_4), \frac{\partial^2 T(z)}{\partial^2 z} < 0$ . Then,  $\frac{\partial T(z)}{\partial z}$  is a monotonic decreasing function of z in  $[z_0, z_4)$ . Hence, for any  $z \in [z_0, z_4)$ ,

$$\frac{\partial T(z)}{\partial z} < \frac{\partial T(z)}{\partial z} \bigg|_{z_0} < 0$$

Thus, T(z) is a monotonic decreasing function in  $z \in [z_0, z_4)$ , giving us

$$T(z_0) > T(z_4),$$

which is contradicted to the assumption (9).

If, however, for any  $z \in [z_0, z_4)$ ,  $\frac{\partial^2 T(z)}{\partial^2 z} < 0$  does not holds, recall that we have shown T(z) take 0 at most once in  $(z_3, z_4)$  when  $B \neq 0$ . This then implies there is only one point  $t \in [z_0, z_4)$  such that  $\frac{\partial^2 T(z)}{\partial^2 z}\Big|_t = 0$ . Since  $\frac{\partial^2 T(z)}{\partial^2 z}$  is a continuous function and  $\frac{\partial^2 T(z)}{\partial^2 z}\Big|_{z_0} < 0$ , we have

$$\frac{\partial^2 T(z)}{\partial^2 z} < 0, \ z \in [z_0, t).$$

Thus,  $\frac{\partial T(z)}{\partial z}$  is a monotonic decreasing function in  $z \in [z_0, t)$ , giving us

$$\frac{\partial T(z)}{\partial z} < \frac{\partial T(z)}{\partial z}\Big|_{z_0} < 0, \ z \in [z_0, t).$$
(10)

However, notice that we also have

$$\begin{aligned} \frac{\partial^2 T(z)}{\partial^2 z} \Big|_t &= 0 > \left. \frac{\partial^2 T(z)}{\partial^2 z} \right|_{z_0}, \\ \Rightarrow T(t) &= 0 > T(z_0) \\ \Rightarrow \exists t' \in (z_0, t) \text{ such that } \left. \frac{\partial T(z)}{\partial z} \right|_{t'} &= \frac{T(t) - T(z_0)}{t - z_0} > 0, \quad (\text{mean value theorem}) \end{aligned}$$

which contradicts (10).

Suppose  $(ii): \frac{\partial T(z)}{\partial z}\Big|_{z_0} \ge 0$ . The prove method is similar as to when (i) holds.

If for any  $z \in (z_3, z_0]$ ,  $\frac{\partial^2 T(z)}{\partial^2 z} < 0$ . Then,  $\frac{\partial T(z)}{\partial z}$  is a monotonic decreasing function of z in  $(z_3, z_0]$ . Hence, for any  $z \in (z_3, z_0]$ ,

$$\frac{\partial T(z)}{\partial z} > \left. \frac{\partial T(z)}{\partial z} \right|_{z_0} \ge 0.$$

Thus, T(z) is a monotonic increasing function in  $z \in (z_3, z_0]$ , giving

$$T(z_3) < T(z_0),$$

which contradicts to the assumption (9).

If, however, for any  $z \in (z_3, z_0]$ ,  $\frac{\partial^2 T(z)}{\partial z_z} < 0$  does not holds, recall that we have shown T(z) taken 0 at most once in  $(z_3, z_4)$ . This then implies there is only one point  $t \in (z_3, z_0]$  such that  $\frac{\partial^2 T(z)}{\partial^2 z}\Big|_t = 0$ . Since  $\frac{\partial^2 T(z)}{\partial^2 z}\Big|_t$  is a continuous function and  $\frac{\partial^2 T(z)}{\partial^2 z}\Big|_{z_0} < 0$ , we have

$$\frac{\partial^2 T(z)}{\partial^2 z} < 0, \ z \in (t, z_0]$$

Thus,  $\frac{\partial T(z)}{\partial z}$  is a monotonic decreasing function in  $z \in (t, z_0]$ , giving us

$$\frac{\partial T(z)}{\partial z} > \left. \frac{\partial T(z)}{\partial z} \right|_{z_0} \ge 0, \ z \in (t, z_0].$$
(11)

However, notice that we also have

$$\begin{split} & \left. \frac{\partial^2 T(z)}{\partial^2 z} \right|_t = 0 > \left. \frac{\partial^2 T(z)}{\partial^2 z} \right|_{z_0}, \\ \Rightarrow T(t) = 0 > T(z_0) \\ \Rightarrow \exists t' \in (t, z_0) \text{ such that } \left. \frac{\partial T(z)}{\partial z} \right|_{t'} = \frac{T(t) - T(z_0)}{t - z_0} < 0. \end{split}$$
(mean value theorem)

which contradicts (11). Hence, we finish our prove for inequality (7).

We now prove inequality (8). Notice that

$$-T(z) = \sum_{i=1}^{\ell_2} b_i \exp(-\beta |y_i - z|) - \sum_{i=1}^{\ell_1} a_i \exp(-\beta |x_i - z|).$$

Subsequently, using the result of inequality (7), we have

$$-T(z_0) \ge \min\{0, -T(x_1), \dots, -T(x_{\ell_1}), -T(y_1), \dots, -T(y_{\ell_2})\}$$
  
$$\Rightarrow T(z_0) \le -\min\{0, -T(x_1), \dots, -T(x_{\ell_1}), -T(y_1), \dots, -T(y_{\ell_2})\}$$
  
$$\Rightarrow T(z_0) \le \max\{0, T(x_1), \dots, T(x_{\ell_1}), T(y_1), \dots, T(y_{\ell_2})\},$$

which proves inequality (8).

This lemma provides a linear time algorithm for computing the bounds of T(z), be checking all the function values of T(z) to the set  $\{x_1, \ldots, x_{\ell_1}, y_1, \ldots, y_{\ell_2}\}$  and comparing all these function values with 0. Notice that  $T_1(z)$  is a special form of T(z) by letting all  $a_1, \ldots, a_{\ell_1}$  in Lemma 1 equal to  $c_1$  and all  $b_1, \ldots, b_{\ell_2}$  equal to  $c_2$ , where  $c_1 = \frac{2}{n_1(n_1-1)}$ ,  $c_2 = \frac{2}{n_2(n_2-1)}$ . Hence, Lemma 1 allows us to compute the bounds of  $T_1(z)$  efficiently, which then gives the bounds of  $A_3$  according to Equation (6). This result, combining with Equation (4), allows us to conclude the bounds of MMD for univariate samples, which is proved in Theorem 4.

#### A.3 Proof of Lemma 2

This section proves Lemma 2, which extends Lemma 1 into higher dimensions.

**Lemma 2.** Let  $x_1, \ldots, x_{\ell_1}, y_1, \ldots, y_{\ell_2} \in \mathbb{R}^d$  be values that are fully observed. Suppose  $a_1, \ldots, a_{\ell_1}, b_1, \ldots, b_{\ell_2}, \beta$  are positive constants. For  $z = (z(1), \ldots, z(d)) \in \mathbb{R}^d$  with missing components, define

$$T(\{z(j) : j \in U_z\}) = \sum_{i=1}^{\ell_1} a_i \exp\left(-\beta \sum_{j \in U_z} |x_i(j) - z(j)|\right) - \sum_{i=1}^{\ell_2} b_i \exp\left(-\beta \sum_{j \in U_z} |y_i(j) - z(j)|\right)$$

as a function of the unobserved components of z and let

 $\mathcal{X} = \{T(\{z(j) : j \in U_z\}) : z(i) \in \{x_1(i), \dots, x_{\ell_1}(i), y_1(i), \dots, y_{\ell_2}(i)\}, i \in U_z\}.$ 

Then, for any possible imputation  $z^*$  of z,

$$T(\{z^*(j) : j \in U_z\}) \ge \min\{0, \min \mathcal{X}\},\tag{12}$$

and

$$T(\{z^*(j) : j \in U_z\}) \le \max\{0, \max \mathcal{X}\}.$$
(13)

*Proof.* We will only prove inequality (12) and inequality (13) can be proved following the same method.

Let us prove inequality (12) using mathematical induction. When  $|U_z| = 1$ , this lemma is exactly Lemma 1, which has already been shown. Suppose when  $|U_z| = l - 1$ , where l is any integer such that  $1 \leq l$ , inequality (12) holds. We are going to show when  $|U_z| = l$ , inequality (12) still holds.

Without loss of generality, let us assume (after relabeling) that  $U_z = 1, \ldots, l$ . Subsequently, for any given  $(z_1^*, \ldots, z_l^*) \in \mathbb{R}^l$ , it follows

$$T(z_1^*, \dots, z_l^*) = \sum_{i=1}^{\ell_1} a_i \exp\left(-\beta \sum_{j=1}^l |x_i(j) - z_j^*|\right) - \sum_{i=1}^{\ell_2} b_i \exp\left(-\beta \sum_{j=1}^l |y_i(j) - z_j^*|\right)$$
$$= \sum_{i=1}^{\ell_1} a_i \exp\left(-\beta |x_i(1) - z_1^*|\right) \exp\left(-\beta \sum_{j=2}^l |x_i(j) - z_j^*|\right)$$
$$- \sum_{i=1}^{\ell_2} b_i \exp\left(-\beta |y_i(1) - z_1^*|\right) \exp\left(-\beta \sum_{j=2}^l |y_i(j) - z_j^*|\right).$$

Denote

$$a'_{i} = a_{i} \exp\left(-\beta |x_{i}(1) - z_{1}^{*}|\right), \ i = 1, \dots, \ell_{1},$$
  
$$b'_{i} = b_{i} \exp\left(-\beta |y_{i}(1) - z_{1}^{*}|\right), \ i = 1, \dots, \ell_{2}.$$

Consider a new function

$$T'(z_2,\ldots,z_l) = \sum_{i=1}^{\ell_1} a'_i \exp\left(-\beta \sum_{j=2}^l |x_i(j) - z_j|\right) - \sum_{i=1}^{\ell_2} b'_i \exp\left(-\beta \sum_{j=2}^l |y_i(j) - z_j|\right).$$

Let

$$\mathcal{X}' = \{ T'(z_2, \dots, z_l) | z_j \in \{ x_1(j), \dots, x_{\ell_1}(j), y_1(j), \dots, y_{\ell_2}(j) \}, j = 2, \dots, l \}.$$

Then, using the assumption that when  $|U_z| = l - 1$ , inequality (12) holds, it follows that

$$T'(z_2^*,\ldots,z_l^*) \ge \min\{0,\min\mathcal{X}'\},\$$

Notice that

$$T'(z_{2},...,z_{l}) = \sum_{i=1}^{l} a'_{i} \exp\left(-\beta \sum_{j=2}^{l} |x_{i}(j) - z_{j}|\right) - \sum_{i=1}^{l} b'_{i} \exp\left(-\beta \sum_{j=2}^{l} |y_{i}(j) - z_{j}|\right)$$
$$= \sum_{i=1}^{l} a_{i} \exp\left(-\beta |x_{i}(1) - z^{*}_{1}|\right) \exp\left(-\beta \sum_{j=2}^{l} |x_{i}(j) - z_{j}|\right)$$
$$- \sum_{i=1}^{l} b_{i} \exp\left(-\beta |y_{i}(1) - z^{*}_{1}|\right) \exp\left(-\beta \sum_{j=2}^{l} |y_{i}(j) - z_{j}|\right)$$
$$= T(z^{*}_{1}, z_{2}, ..., z_{l}).$$
(14)

Hence,

$$T'(z_2^*, \dots, z_l^*) = T(z_1^*, \dots, z_l^*).$$

We therefore have

$$T(z_1^*, \dots, z_l^*) \ge \min\{0, \min\chi'\}.$$
 (15)

Further, let us denote

$$(z'_2, \dots, z'_l) = \operatorname*{arg\,min}_{z_i \in \{x_1(i), \dots, x_{\ell_1}(i), y_1(i), \dots, y_{\ell_2}(i)\}, i=2, \dots, l} T'(z_2, \dots, z_l).$$
(16)

That is,

$$T'(z'_2,\ldots,z'_l)=\min \mathcal{X}'.$$

Applying (14), it follows

$$T(z_1^*, z_2', \dots, z_l') = T'(z_2', \dots, z_l') = \min \mathcal{X}'.$$
 (17)

Denote

$$a_i'' = a_i \exp\left(-\beta \sum_{j=2}^l |x_i(j) - z_j'|\right), \ i = 1, \dots, \ell_1,$$
  
$$b_i'' = b_i \exp\left(-\beta \sum_{j=2}^l |y_i(j) - z_j'|\right) \ i = 1, \dots, \ell_2.$$

Consider a new function

$$T''(z_1) = \sum_{i=1}^{\ell_1} a_i'' \exp\left(-\beta |x_i(1) - z_1|\right) - \sum_{i=1}^{\ell_1} b_i'' \exp\left(-\beta |y_i(1) - z_1|\right).$$

Let

$$\mathcal{X}'' = \{T''(z_1) | z_1 \in \{x_1(1), \dots, x_{\ell_1}(1), y_1(1), \dots, y_{\ell_2}(1)\}\}.$$

Then, using the result that when  $|U_z| = 1$ , (12) holds, it follows

$$T''(z_1^*) \ge \min\{0, \min \mathcal{X}''\}.$$
 (18)

Notice that

$$T''(z_1) = \sum_{i=1}^{\ell_1} a_i'' \exp\left(-\beta |x_i(1) - z_1|\right) - \sum_{i=1}^{\ell_1} b_i'' \exp\left(-\beta |y_i(1) - z_1|\right)$$
$$= \sum_{i=1}^{\ell_1} a_i \exp\left(-\beta \sum_{j=2}^l |x_i(j) - z_j'|\right) \exp\left(-\beta |x_i(1) - z_1|\right)$$
$$- \sum_{i=1}^{\ell_1} b_i \exp\left(-\beta \sum_{j=2}^l |y_i(j) - z_j'|\right) \exp\left(-\beta |y_i(1) - z_1|\right)$$
$$= T(z_1, z_2', \dots, z_l').$$

According to (17),

$$T''(z_1^*) = \min \mathcal{X}'.$$

Notice that since (18) holds, we have

$$\min \mathcal{X}' \ge \min\{0, \min \mathcal{X}''\},\$$

put which back into (15), we further have

$$T(z_1^*, \dots, z_l^*) \ge \min\{0, \min \mathcal{X}'\} \ge \min\{0, \min \mathcal{X}''\}$$

Notice that

$$\min \mathcal{X}'' = \min\{T''(z_1)|z_1 \in \{x_1(1), \dots, x_{\ell_1}(1), y_1(1), \dots, y_{\ell_2}(1)\}\}\$$
  
= min{ $T(z_1, z'_2, \dots, z'_l)|z_1 \in \{x_1(1), \dots, x_{\ell_1}(1), y_1(1), \dots, y_{\ell_2}(1)\}\},\$ 

where

$$z'_i \in \{x_1(i), \dots, x_{\ell_1}(i), y_1(i), \dots, y_{\ell_2}(i)\}, i = 2, \dots, l$$

according to its definition in (16). Hence,

$$\min \mathcal{X}'' \ge \min \chi \Rightarrow T(z_1^*, \dots, z_l^*) \ge \min\{0, \min \mathcal{X}\},\$$

which proves inequality (12).

#### A.4 Proof of Lemma 3

In Lemma 1, it is proved that in order to compute the bounds of  $T(\{z(j) : j \in U_z\})$  for  $z \in \mathbb{R}^d$ , we only need to check the imputations of z where its missing components are imputed using the components of  $x_1, \ldots, x_{\ell_1}, y_1, \ldots, y_{\ell_2}$ . However, computing  $T(\{z(j) : j \in U_z\})$  for all possible imputations using Lemma 2 is  $(\ell_1 + \ell_2)^{|U_{x_i}|}$ , which is exponential in the number of unobserved components of z and impractical to compute. To address this practical computational challenge, we introduce the following lemma:

Lemma 3. Following the notation and definitions in Lemma 2, denote

 $\tilde{x}_i(j) = \max\{|x_i(j) - x_1(j)|, \dots, |x_i(j) - x_{\ell_1}(j)|, |x_i(j) - y_1(j)|, \dots, |x_i(j) - y_{\ell_2}(j)|\}$ for any  $i \in \{1, \dots, \ell_1\}, j \in U_z$ ; denote

 $\tilde{y}_i(j) = \max\{|y_i(j) - \ell_1(j)|, \dots, |y_i(j) - x_{n_1}(j)|, |y_i(j) - y_1(j)|, \dots, |y_i(j) - y_{\ell_2}(j)|\}$ 

for any  $i \in \{1, \ldots, \ell_2\}, j \in U_z$ . Subsequently,

$$\min \mathcal{X} \ge \sum_{i=1}^{\ell_1} a_i \exp\left(-\beta \sum_{j \in U_z} \tilde{x}_i(j)\right) - \sum_{i=1}^{\ell_2} b_i,\tag{19}$$

$$\max \mathcal{X} \le \sum_{i=1}^{\ell_1} a_i - \sum_{i=1}^{\ell_2} b_i \exp\left(-\beta \sum_{j \in U_z} \tilde{y}_i(j)\right).$$
(20)

*Proof.* We will only prove inequality (19) and inequality (20) can be proved similarly.

Without loss of generality, let us assume (after relabeling)  $U_z = 1, ..., l$ , where  $l = |U_z|$ . Subsequently, let

$$(z_1^*,\ldots,z_l^*) = \operatorname*{arg\,min}_{\{z_i \in \{x_1(i),\ldots,x_{\ell_1}(i),y_1(i),\ldots,y_{\ell_2}(i)\},i=1,\ldots,l\}} T(z_1,\ldots,z_l).$$

That is,

$$T(z_1^*,\ldots,z_l^*)=\min \mathcal{X}.$$

Notice that for any  $j \in \{1, \ldots, l\}$ ,

$$z_j^* \in \{x_1(j), \dots, x_{\ell_1}(j), y_1(j), \dots, y_{\ell_2}(j)\}$$

according to its definition. Hence, for any  $i \in \{1, \ldots, \ell_1\}$ ,

$$|z_j^* - x_i(j)| \le \max\{|x_i(j) - x_1(j)|, \dots, |x_i(j) - x_{\ell_1}(j)| = \tilde{x}_i(j),$$

following which

$$\sum_{j=1}^{l} \tilde{x}_{i}(j) \geq \sum_{j=1}^{l} |x_{i}(j) - z_{j}^{*}|, \ i = \{1, \dots, \ell_{1}\}$$
$$\Rightarrow -\beta \sum_{j=1}^{l} \tilde{x}_{i}(j) \leq -\beta \sum_{j=1}^{l} |x_{i}(j) - z_{j}^{*}|, \ i = \{1, \dots, \ell_{1}\}.$$

Subsequently,

$$T(z_1^*, \dots, z_l^*) = \sum_{i=1}^{\ell_1} a_i \exp\left(-\beta \sum_{j=1}^l |x_i(j) - z_j^*|\right) - \sum_{i=1}^{\ell_2} b_i \exp\left(-\beta \sum_{j=1}^l |y_i(j) - z_j^*|\right)$$
$$\geq \sum_{i=1}^{\ell_1} a_i \exp\left(-\beta \sum_{j=1}^l \tilde{x}_i(j)\right) - \sum_{i=1}^{\ell_2} b_i \exp\left(-\beta \sum_{j=1}^l |y_i(j) - z_j^*|\right)$$
$$\geq \sum_{i=1}^{\ell_1} a_i \exp\left(-\beta \sum_{j=1}^l \tilde{x}_i(j)\right) - \sum_{i=1}^{\ell_2} b_i,$$

which proves inequality (19).

#### A.5 Proof of Theorem 1 when d = 1

We can now prove our main result Theorem 1. To do so, we divide the proof of Theorem 1 into univariate case (d = 1) and multivariate case (d > 1), which are provided in Theorem 4 and Theorem 5, respectively.

**Theorem 4.** Suppose  $X = \{x_1, \ldots, x_{n_1}\}$  and  $Y = \{y_1, \ldots, y_{n_2}\}$  are univariate real values. Assume  $x_1, \ldots, x_{m_1}, y_1, \ldots, y_{m_2}$  are unobserved. Let k denote the Laplacian kernel and define

$$T_1(z) = c_1 \sum_{j=m_1+1}^{n_1} k(z, x_j) - c_3 \sum_{j=m_2+1}^{n_2} k(z, y_j),$$
  
$$T_2(z) = c_2 \sum_{j=m_2+1}^{n_2} k(z, x_j) - c_3 \sum_{j=m_1+1}^{n_1} k(z, y_j),$$

where  $c_1 = \frac{2}{n_1(n_1-1)}, c_2 = \frac{2}{n_2(n_2-1)}$  and  $c_3 = \frac{2}{n_1n_2}$ . Further, let

$$S_1 := \{0, T_1(x_{m_1+1}), \dots, T_1(x_{n_1}), T_1(y_{m_2+1}), \dots, T_1(y_{n_2})\},\$$
  
$$S_2 := \{0, T_2(x_{m_2+1}), \dots, T_2(x_{n_2}), T_2(y_{m_1+1}), \dots, T_2(y_{n_1})\}.$$

Then, the  $MMD_u^2(X,Y)$  using Laplacian kernel k is bounded as follows

$$\frac{m_1(m_1-1)}{n_1(n_1-1)} + \frac{m_2(m_2-1)}{n_2(n_2-1)} + m_1 \max S_1 + m_2 \max S_2 + A_2 > MMD_u^2(X,Y),$$
  
$$MMD_u^2(X,Y) > A_2 + m_1 \min S_1 + m_2 \min S_2 - \frac{2}{n_1 n_2} m_1 m_2,$$

where  $A_2$  is defined in lemma 4.

*Proof.* To start, in Lemma 4, it is shown that

$$MMD_u^2(X,Y) = A_1 + A_2 + A_3 + A_4,$$

where

$$A_{1} = c_{1} \sum_{i=1}^{m_{1}} \sum_{j=i+1}^{m_{1}} k(x_{i}, x_{j}) + c_{2} \sum_{i=1}^{m_{2}} \sum_{j=i+1}^{m_{2}} k(y_{i}, y_{j}) - c_{3} \sum_{i=1}^{m_{1}} \sum_{j=1}^{m_{2}} k(x_{i}, y_{j}),$$

$$A_{2} = c_{1} \sum_{i=m_{1}+1}^{n_{1}-1} \sum_{j=i+1}^{n_{1}} k(x_{i}, x_{j}) + c_{2} \sum_{i=m_{2}+1}^{n_{2}-1} \sum_{j=i+1}^{n_{2}} k(y_{i}, y_{j}) - c_{3} \sum_{i=m_{1}+1}^{n_{1}} \sum_{j=m_{2}+1}^{n_{2}} k(x_{i}, y_{j}),$$

$$A_{3} = c_{1} \sum_{i=1}^{m_{1}} \sum_{j=m_{1}+1}^{n_{1}} k(x_{i}, x_{j}) - c_{3} \sum_{i=1}^{m_{1}} \sum_{j=m_{2}+1}^{n_{2}} k(x_{i}, y_{j}),$$

$$A_{4} = c_{2} \sum_{i=1}^{m_{2}} \sum_{j=m_{2}+1}^{n_{2}} k(y_{i}, y_{j}) - c_{3} \sum_{i=m_{1}+1}^{n_{1}} \sum_{j=1}^{m_{2}} k(x_{i}, y_{j}),$$

and  $c_1 = \frac{2}{n_1(n_1-1)}$ ,  $c_2 = \frac{2}{n_2(n_2-1)}$  and  $c_3 = \frac{2}{n_1n_2}$ .

Following Equation (4), it is provided

$$\frac{m_1(m_1-1)}{n_1(n_1-1)} + \frac{m_2(m_2-1)}{n_2(n_2-1)} > A_1 > -\frac{2}{n_1n_2}m_1m_2.$$

Further, using Lemma 1, it follows

$$m_1 \max S_1 \ge A_3 \ge m_1 \min S_1,$$

and

$$m_2 \max S_2 \ge A_4 \ge m_2 \min S_2,$$

which concludes our proof.

In order to compute the bounds of  $MMD_u^2(X, Y)$  for univariate samples with missing data using Theorem 4, we need to compute min  $S_1$ , max  $S_1$ , min  $S_2$  and max  $S_2$ . Since  $|S_1| = n_1 - m_1$ and  $|S_2| = n_2 - m_2$ . The computation complexity is of order  $O(n_1 + n_2)$ .

#### A.6 Proof of Theorem 1 when d > 1

In Theorem 4, the result of Theorem 1 when d = 1 is provided. This section proves the result of Theorem 1 when d > 1. The final conclusion of this section is provided in Theorem 5. To obtain this result, we first introduce the following definition of the incomplete Laplacian kernel, which can be computed between two incomplete samples.

**Definition 3.** For any  $x, y \in \mathbb{R}^d$ , let  $U_{x,y} \subset \{1, \ldots, d\}$  be the index of dimensions for which either x or y have components that are not observed. Let k denote the Laplacian kernel with parameter  $\beta$ . Then, the incomplete Laplacian kernel is defined as

$$k^*(x,y) = \exp\left(-\beta \sum_{i \in \{1,\dots,d\} \setminus (U_x \cup U_y)} |x(i) - y(i)|\right).$$

Subsequently, we have the following result.

**Lemma 5.** Suppose x and y are two samples of  $\mathbb{R}^d$  real values and assume not all dimensions of values of x and y are observed. Denote  $[d] = \{1, \ldots, d\}$ . Let  $U_x$  be a set includes all unobserved dimensions in x and  $U_y$  be a set includes all unobserved dimensions in y. Let  $k^*$  denote the incomplete Laplacian kernel. Subsequently, it follows

$$k^*(x,y) \ge k(x,y) \ge 0.$$

*Proof.* According to the definition of the Laplacian kernel, we have

$$k(x,y) = \exp\left(-\beta \sum_{l=1}^{d} |x(l) - y(l)|\right) \ge 0.$$

Also, notice that

$$\sum_{l \in [d] \setminus (U_x \cup U_y)} |x(l) - y(l)| \le \sum_{l=1}^d |x(l) - y(l)|.$$

Then, since  $\beta > 0$ ,

$$-\beta \sum_{i \in [d] \setminus (U_x \cup U_y)} |x(i) - y(i)| \ge -\beta \sum_{l=1}^d |x(l) - y(l)|.$$

According to the definition of incomplete Laplacian kernel, we therefore have

$$k^*(x,y) = \exp\left(-\beta \sum_{l \in [d] \setminus (U_x \cup U_y)} |x(l) - y(l)|\right)$$
$$\geq \exp\left(-\beta \sum_{l=1}^d |x(l) - y(l)|\right)$$
$$= k(x,y),$$

which finishes our proof.

Recall that in Lemma 4, it is shown that  $MMD_u^2(X, Y)$  can be decomposed into four parts  $A_1, A_2, A_3$  and  $A_4$  with part  $A_1$  includes incomplete samples only,  $A_2$  includes complete samples only, and  $A_3$ ,  $A_4$  mixed with both complete and incomplete samples.

The Lemma 5 allows us to bound term  $A_1$  by bounding any two incompletely observed samples separately. Let  $U_{x_i}$  be a set including all unobserved dimensions in  $x_i$ , where  $1 \le i \le m_1$ . Similarly, let  $U_{y_i}$  be a set including all unobserved dimensions in  $y_i$ , where  $1 \le i \le m_2$ . Subsequently, according to Lemma 5, it can be seen that  $\sum_{i=1}^{m_1} \sum_{j=i+1}^{m_1} k^*(x_i, x_j) \ge$  $\sum_{i=1}^{m_1} \sum_{j=i+1}^{m_1} k(x_i, x_j) > 0, \sum_{i=1}^{m_2} \sum_{j=i+1}^{m_2} k^*(y_i, y_j) \ge \sum_{i=1}^{m_2} \sum_{j=i+1}^{m_2} k(y_i, y_j) > 0$ , and  $\sum_{i=1}^{m_1} \sum_{j=1}^{m_2} k^*(x_i, y_j) \ge$  $\sum_{i=1}^{m_1} \sum_{j=1}^{m_2} k(x_i, y_j) > 0$ . Then, according to the definition of  $A_1$  in Lemma 4, it follows

$$c_1 \sum_{i=1}^{m_1} \sum_{j=i+1}^{m_1} k^*(x_i, x_j) + c_2 \sum_{i=1}^{m_2} \sum_{j=i+1}^{m_2} k^*(y_i, y_j) > A_1 > -c_3 \sum_{i=1}^{m_1} \sum_{j=1}^{m_2} k^*(x_i, y_j),$$
(21)

where  $c_1 = \frac{2}{n_1(n_1-1)}$ ,  $c_2 = \frac{2}{n_2(n_2-1)}$  and  $c_3 = \frac{2}{n_1n_2}$ . We now bound the terms  $A_3$  and  $A_4$ . Recall that the term  $A_3$  can be rewritten as (5) in both univariate and multivariate cases. For any  $x_i$  where  $1 \le i \le m_1$ , let  $U_{x_i}$  be a set including all unobserved dimensions in  $x_i$  and let us introduce the function

$$T_1(x_i(l); l \in U_{x_i}) = c_1 \sum_{j=m_1+1}^{n_1} k(x_i, x_j) - c_3 \sum_{j=m_2+1}^{n_2} k(x_i, y_j), \ i \in \{1, \dots, m_1\}$$
(22)

where  $c_1 = \frac{2}{n_1(n_1-1)}$  and  $c_3 = \frac{2}{n_1n_2}$ . Then,  $A_3$  can be computed as

$$A_3 = \sum_{i=1}^{m_1} T_1(x_i(l); l \in U_{x_i}).$$

Subsequently, by combining Lemma 2 and Lemma 3, we have the results of bounds of  $MMD_u^2(X, Y)$  when d > 1.

**Theorem 5.** Suppose  $X = \{x_1, \ldots, x_{n_1}\}$  and  $Y = \{y_1, \ldots, y_{n_2}\}$  are samples of  $\mathbb{R}^d$  real values. Assume  $x_1, \ldots, x_{m_1}, y_1, \ldots, y_{m_2}$  are samples that are not observed completely. Let k denote the Laplacian kernel and  $k^*$  denote the incomplete Laplacian kernel defined in Definition 3. Further, denote

$$\tilde{x}_i(l) = \max\{|x_i(l) - x_{m_1+1}(l)|, \dots, |x_i(l) - x_{n_1}(l)|, |x_i(l) - y_{m_2+1}(l)|, \dots, |x_i(l) - y_{n_2}(l)|\}$$

for any  $i \in \{m_1 + 1, ..., n_1\}, l \in \{1, ..., d\}$ ; denote

$$\tilde{y}_i(l) = \max\{|y_i(l) - x_{m_1+1}(l)|, \dots, |y_i(l) - x_{n_1}(l)|, |y_i(l) - y_{m_2+1}(l)|, \dots, |y_i(l) - y_{n_2}(l)|\}$$

for any  $i \in \{m_2 + 1, \dots, n_2\}, l \in \{1, \dots, d\}$ . Let

$$C_{1} = \sum_{i=1}^{m_{1}} \max\left\{0, c_{1} \sum_{j=m_{1}+1}^{n_{1}} k^{*}(x_{i}, x_{j}) - c_{3} \sum_{j=m_{2}+1}^{n_{2}} k^{*}(x_{i}, y_{j}) \exp\left(-\beta \sum_{l \in U_{x_{i}}} \tilde{y}_{j}(l)\right)\right\},\$$

$$C_{2} = \sum_{i=1}^{m_{1}} \min\left\{0, c_{1} \sum_{j=m_{1}+1}^{n_{1}} k^{*}(x_{i}, x_{j}) \exp\left(-\beta \sum_{l \in U_{x_{i}}} \tilde{x}_{j}(l)\right) - c_{3} \sum_{j=m_{2}+1}^{n_{2}} k^{*}(x_{i}, y_{j})\right\},\$$

$$C_{3} = \sum_{i=1}^{m_{2}} \max\left\{0, c_{2} \sum_{j=m_{2}+1}^{n_{2}} k^{*}(y_{i}, y_{j}) - c_{3} \sum_{j=m_{1}+1}^{n_{1}} k^{*}(y_{i}, x_{j}) \exp\left(-\beta \sum_{l \in U_{y_{i}}} \tilde{x}_{j}(l)\right)\right\},\$$

$$C_{4} = \sum_{i=1}^{m_{2}} \min\left\{0, c_{2} \sum_{j=m_{2}+1}^{n_{2}} k^{*}(y_{i}, y_{j}) \exp\left(-\beta \sum_{l \in U_{y_{i}}} \tilde{y}_{j}(l)\right) - c_{3} \sum_{j=m_{1}+1}^{n_{1}} k^{*}(y_{i}, x_{j})\right\},\$$

where  $c_1 = \frac{2}{n_1(n_1-1)}$ ,  $c_2 = \frac{2}{n_2(n_2-1)}$  and  $c_3 = \frac{2}{n_1n_2}$ . Subsequently, the  $MMD_u^2(X,Y)$  using Laplacian kernel k is bounded as follows

$$c_{1}\sum_{i=1}^{m_{1}}\sum_{j=i+1}^{m_{1}}k^{*}(x_{i},x_{j}) + c_{2}\sum_{i=1}^{m_{2}}\sum_{j=i+1}^{m_{2}}k^{*}(y_{i},y_{j}) + A_{2} + C_{1} + C_{3} > MMD_{u}^{2}(X,Y),$$
$$MMD_{u}^{2}(X,Y) > -c_{3}\sum_{i=1}^{m_{1}}\sum_{j=1}^{m_{2}}k^{*}(x_{i},y_{j}) + A_{2} + C_{2} + C_{4},$$

where  $A_2$  is defined in Lemma 4.

*Proof.* In Lemma 4, it is proved that

$$MMD_u^2(X, Y) = A_1 + A_2 + A_3 + A_4,$$

where

$$\begin{aligned} A_1 &= c_1 \sum_{i=1}^{m_1} \sum_{j=i+1}^{m_1} k(x_i, x_j) + c_2 \sum_{i=1}^{m_2} \sum_{j=i+1}^{m_2} k(y_i, y_j) - c_3 \sum_{i=1}^{m_1} \sum_{j=1}^{m_2} k(x_i, y_j), \\ A_2 &= c_1 \sum_{i=m_1+1}^{n_1-1} \sum_{j=i+1}^{n_1} k(x_i, x_j) + c_2 \sum_{i=m_2+1}^{n_2-1} \sum_{j=i+1}^{n_2} k(y_i, y_j) - c_3 \sum_{i=m_1+1}^{n_1} \sum_{j=m_2+1}^{n_2} k(x_i, y_j), \\ A_3 &= c_1 \sum_{i=1}^{m_1} \sum_{j=m_1+1}^{n_1} k(x_i, x_j) - c_3 \sum_{i=1}^{m_1} \sum_{j=m_2+1}^{n_2} k(x_i, y_j), \\ A_4 &= c_2 \sum_{i=1}^{m_2} \sum_{j=m_2+1}^{n_2} k(y_i, y_j) - c_3 \sum_{i=m_1+1}^{n_1} \sum_{j=1}^{m_2} k(x_i, y_j), \end{aligned}$$

and  $c_1 = \frac{2}{n_1(n_1-1)}, c_2 = \frac{2}{n_2(n_2-1)}$  and  $c_3 = \frac{2}{n_1n_2}$ . According to inequality (21),

$$c_1 \sum_{i=1}^{m_1} \sum_{j=i+1}^{m_1} k^*(x_i, x_j) + c_2 \sum_{i=1}^{m_2} \sum_{j=i+1}^{m_2} k^*(y_i, y_j) > A_1 > -c_3 \sum_{i=1}^{m_1} \sum_{j=1}^{m_2} k^*(x_i, y_j).$$
(23)

Notice that

$$A_3 = \sum_{i=1}^{m_1} \left( c_1 \sum_{j=m_1+1}^{n_1} k(x_i, x_j) - c_3 \sum_{j=m_2+1}^{n_2} k(x_i, y_j) \right).$$

Let us introduce the function

$$T_1(x_i(l); l \in U_{x_i}) = c_1 \sum_{j=m_1+1}^{n_1} k(x_i, x_j) - c_3 \sum_{j=m_2+1}^{n_2} k(x_i, y_j), \ i \in \{1, \dots, m_1\}.$$

Subsequently,  $A_3$  can be computed as

$$A_3 = \sum_{i=1}^{m_1} T_1(x_i(l); l \in U_{x_i}).$$
(24)

Denote

$$\mathcal{X}_{x_i} = \{ T_1(x_i(l); l \in U_{x_i}) | x_l \in \{ x_{m_1+1}(l), \dots, x_{n_1}(l), y_{m_2+1}(l), \dots, y_{n_2}(l) \}, l \in U_{x_i} \},\$$

for any  $i = 1, ..., m_1$ . Let  $[d] = \{1, ..., d\}$ . Notice that

$$T_1(x_i(l); l \in U_{x_i}) = \sum_{j=m_1+1}^{n_1} a'_{i,j} \exp\left(-\beta \sum_{l \in U_{x_i}} |x_i(l) - x_j(l)|\right) - \sum_{j=m_2+1}^{n_2} b'_{i,j} \exp\left(-\beta \sum_{l \in U_{x_i}} |x_i(l) - y_j(l)|\right),$$

where

$$\begin{aligned} a_{i,j}' &= c_1 \exp\left(-\beta \sum_{l \in [d] \setminus U_{x_i}} |x_i(l) - x_j(l)|\right), \\ b_{i,j}' &= c_3 \exp\left(-\beta \sum_{l \in [d] \setminus U_{x_i}} |x_i(l) - y_j(l)|\right). \end{aligned}$$

Then, according to Lemma 2, it follows

$$\max\{0, \max \mathcal{X}_{x_i}\} \ge T_1(x_i(l); l \in U_{x_i}) \ge \min\{0, \min \mathcal{X}_{x_i}\}, i = 1, \dots, m_1.$$
(25)

According to Lemma 3,

$$\min \mathcal{X}_{x_i} \ge \sum_{j=m_1+1}^{n_1} a'_{i,j} \exp\left(-\beta \sum_{l \in U_{x_i}} \tilde{x}_i(l)\right) - \sum_{j=m_2+1}^{n_2} b'_{i,j},$$
$$\max \mathcal{X}_{x_i} \le \sum_{j=m_1+1}^{n_1} a'_{i,j} - \sum_{j=m_2+1}^{n_2} b'_{i,j} \exp\left(-\beta \sum_{l \in U_{x_i}} \tilde{y}_j(l)\right).$$

Notice that according to the definition of incomplete kernel in Definition 3,

$$a_{i,j}' = c_1 \exp\left(-\beta \sum_{l \in [d] \setminus U_{x_i}} |x_i(l) - x_j(l)|\right) = c_1 k^*(x_i, x_j),$$
  
$$b_{i,j}' = c_3 \exp\left(-\beta \sum_{l \in [d] \setminus U_{x_i}} |x_i(l) - y_j(l)|\right) = c_3 k^*(x_i, y_j).$$

Hence, for any  $i = 1, \ldots, m_1$ ,

$$\min \mathcal{X}_{x_i} \ge \sum_{j=m_1+1}^{n_1} c_1 k^*(x_i, x_j) \exp\left(-\beta \sum_{l \in U_{x_i}} \tilde{x}_i(l)\right) - \sum_{j=m_2+1}^{n_2} c_3 k^*(x_i, y_j),$$
$$\max \mathcal{X}_{x_i} \le \sum_{j=m_1+1}^{n_1} c_1 k^*(x_i, x_j) - \sum_{j=m_2+1}^{n_2} c_3 k^*(x_i, y_j) \exp\left(-\beta \sum_{l \in U_{x_i}} \tilde{y}_j(l)\right).$$

According to (25), we then have

$$T_1(x_i(l); l \in U_{x_i}) \ge \min\{0, \min \mathcal{X}_{x_i}\} \\ \ge \min\left\{0, \sum_{j=m_1+1}^{n_1} c_1 k^*(x_i, x_j) \exp\left(-\beta \sum_{l \in U_{x_i}} \tilde{x}_i(l)\right) - \sum_{j=m_2+1}^{n_2} c_3 k^*(x_i, y_j)\right\},\$$

and

$$T_1(x_i(l); l \in U_{x_i}) \le \max\{0, \max \mathcal{X}_{x_i}\} \le \max\left\{0, \sum_{j=m_1+1}^{n_1} c_1 k^*(x_i, x_j) - \sum_{j=m_2+1}^{n_2} c_3 k^*(x_i, y_j) \exp\left(-\beta \sum_{l \in U_{x_i}} \tilde{y}_j(l)\right)\right\}.$$

Following (24), then

$$C_1 \ge A_3 \ge C_2$$

Using the similar method, it can be prove that

$$C_3 \ge A_4 \ge C_4.$$

Combining with (25), we conclude our result.

For computing bounds of  $MMD_u^2(X, Y)$  using Theorem 5, we need to compute  $\tilde{x}_i(l)$  for any  $i \in \{m_1 + 1, \ldots, n_1\}, l \in \{1, \ldots, d\}$ , and compute  $\tilde{y}_i(l)$  for any  $i \in \{m_2 + 1, \ldots, n_2\}, l \in \{1, \ldots, d\}$ . Notice that for any  $\tilde{x}_i(l)$ , we have

$$|\{|x_i(l) - x_{m_1+1}(l)|, \dots, |x_i(l) - x_{n_1}(l)|, |x_i(l) - y_{m_2+1}(l)|, \dots, |x_i(l) - y_{n_2}(l)|\}| = n_1 - m_1 + n_2 - m_2.$$

Hence, computing all  $\tilde{x}_i(l)$  is of computational order at most  $O(dn_1(n_1 + n_2))$ . Similarly, computing all  $\tilde{y}_i(l)$  is of computational complexity order at most  $O(dn_2(n_1 + n_2))$ . After computing  $\tilde{x}_i(l)$  for any  $i \in \{m_1 + 1, \ldots, n_1\}, l \in \{1, \ldots, d\}$ , and  $\tilde{y}_i(l)$  for any  $i \in \{m_2 + 1, \ldots, n_2\}, l \in \{1, \ldots, d\}, C_1, C_2, C_3$  and  $C_4$  can be computed with computational complexity order at most  $O((n_1 + n_2))$ . Overall, the computational complexity order of computing bounds of  $MMD_u^2(X, Y)$  using Theorem 5, is  $O((n_1 + n_2))$ . This concludes our proof for Theorem 1.T

#### A.7 Proof of Theorem 2

This section provides bounds of *p*-value of MMD test statistic based on the bounds of MMD derived in Section 3, and the permutation test.

**Theorem 2.** Suppose  $X = \{x_1, \ldots, x_{n_1}\}$  and  $Y = \{y_1, \ldots, y_{n_2}\}$  are samples of  $\mathbb{R}^d$  real value. Let  $(\sigma^{(1)}, \ldots, \sigma^{(B)})$  be B i.i.d. random samplings, each being random permutation of  $\{1, \ldots, n_1 + n_2\}$  and denoted as  $\sigma^{(i)} = (\sigma^{(i)}(1), \ldots, \sigma^{(i)}(n_1 + n_2))$ ,  $i = 1, \ldots, B$ . Subsequently, let  $z_1 = x_1, \ldots, z_{n_1} = x_{n_1}, z_{n_1+1} = y_1, \ldots, z_{n_1+n_2} = y_{n_2}$  and for any  $i = 1, \ldots, B$ , denote

$$X_{\sigma^{(i)}} = \{z_{\sigma^{(i)}(1)}, \dots, z_{\sigma^{(i)}(n_1)}\}, Y_{\sigma^{(i)}} = \{z_{\sigma^{(i)}(n_1+1)}, \dots, z_{\sigma^{(i)}(n_1+n_2)}\},\$$

and define p according to equation (2). Suppose further

$$\underline{MMD}_{u}^{2}(X,Y) \leq \underline{MMD}_{u}^{2}(X,Y), \ \underline{MMD}_{u}^{2}(X_{\sigma^{(i)}},Y_{\sigma^{(i)}}) \leq \overline{MMD}_{u}^{2}(X_{\sigma^{(i)}},Y_{\sigma^{(i)}}), \ i = 1,\ldots, B.$$

Define

$$\overline{p} = \frac{1}{B+1} \left( 1 + \sum_{i=1}^{B} I(\overline{MMD}_{u}^{2}(X_{\sigma^{(i)}}, Y_{\sigma^{(i)}}) \ge \underline{MMD}_{u}^{2}(X, Y)) \right).$$

Then, we must have  $\overline{p} \geq p$ .

*Proof.* Notice that for any  $i \in \{1, \ldots, B\}$ , we have

$$I(\mathrm{MMD}_{u}^{2}(X_{\sigma^{(i)}}, Y_{\sigma^{(i)}}) \ge \mathrm{MMD}_{u}^{2}(X, Y)) = 1$$
  
$$\Rightarrow \mathrm{MMD}_{u}^{2}(X_{\sigma^{(i)}}, Y_{\sigma^{(i)}}) \ge \mathrm{MMD}_{u}^{2}(X, Y).$$

Since

$$\mathrm{MMD}_{u}^{2}(X,Y) \geq \underline{\mathrm{MMD}}_{u}^{2}(X,Y), \ \overline{\mathrm{MMD}}_{u}^{2}(X_{\sigma^{(i)}},Y_{\sigma^{(i)}}) \geq \mathrm{MMD}_{u}^{2}(X_{\sigma^{(i)}},Y_{\sigma^{(i)}}), \ i = 1,\dots, B,$$

it then follows

$$\overline{\mathrm{MMD}}_{u}^{2}(X_{\sigma^{(i)}}, Y_{\sigma^{(i)}}) \ge \mathrm{MMD}_{u}^{2}(X_{\sigma^{(i)}}, Y_{\sigma^{(i)}}) \ge \underline{\mathrm{MMD}}_{u}^{2}(X, Y),$$
$$\Rightarrow \mathrm{I}(\overline{\mathrm{MMD}}_{u}^{2}(X_{\sigma^{(i)}}, Y_{\sigma^{(i)}}) \ge \underline{\mathrm{MMD}}_{u}^{2}(X, Y)) = 1.$$

for any  $i \in \{1, ..., B\}$ .

If, for any  $i \in \{1, \ldots, B\}$ ,

$$I(MMD_u^2(X_{\sigma^{(i)}}, Y_{\sigma^{(i)}}) \ge MMD_u^2(X, Y)) = 0,$$

then we have

$$I(\overline{MMD}_{u}^{2}(X_{\sigma^{(i)}}, Y_{\sigma^{(i)}}) \ge \underline{MMD}_{u}^{2}(X, Y)) = 0 \text{ or } 1.$$

Hence, for any  $i \in \{1, \ldots, B\}$ , we have

$$I(\overline{MMD}_{u}^{2}(X_{\sigma^{(i)}}, Y_{\sigma^{(i)}}) \ge \underline{MMD}_{u}^{2}(X, Y)) \ge I(MMD_{u}^{2}(X_{\sigma^{(i)}}, Y_{\sigma^{(i)}}) \ge MMD_{u}^{2}(X, Y)).$$

According to the definitions of p and  $\overline{p}$ , we then must have  $\overline{p} \ge p$ .

#### A.8 Proof of Theorem 3

This section provides bounds of p-value of MMD test statistic based on the bounds of MMD derived in Section 3, and the normality approximation proposed in [8].

**Theorem 3.** Following the notation and definitions in Proposition 10 in [8], let k denote the Laplacian kernel. Assume  $X_1, \ldots, X_{m_1}$  and  $Y_1, \ldots, Y_{m_2}$  are not observed. For  $1 \leq s, t \leq N$  let us further denote

$$\overline{a}_{s,t}^{k} = \begin{cases} k^{*}(X_{s}, X_{t}) & 1 \leq s, t \leq n, s \neq t \\ k^{*}(X_{s}, Y_{t-n}) & 1 \leq s \leq n < t \leq N, s \neq t \\ k^{*}(X_{t}, Y_{s-n}) & 1 \leq t \leq n < s \leq N, \end{cases}, \underline{a}_{s,t}^{k} = \begin{cases} 0 & 1 \leq s \leq m_{1}, 1 \leq t \leq N, \\ 0 & 1 \leq s \leq N, n+1 \leq t \leq n+m_{2} \\ 1 & s = t \\ k^{*}(Y_{s-n}, Y_{t-n}) & n+1 < s, t \leq N, \end{cases}$$

Let  $\overline{A}_{s,t}^{k*} = \overline{a}_{s,t}^k - \underline{a}_{\cdot,t}^k - \underline{a}_{s,\cdot}^k + \overline{a}_{\cdot,\cdot}^k$ , where  $\underline{a}_{\cdot,t}^k = \frac{1}{N-2} \sum_{i=1}^N \underline{a}_{i,t}^k, \ \underline{a}_{s,\cdot}^k = \frac{1}{N-2} \sum_{j=1}^N \underline{a}_{s,j}^k, \ \overline{a}_{\cdot,\cdot}^k = \frac{1}{(N-1)(N-2)} \sum_{i,j=1}^N \overline{a}_{i,j}^k.$ Define

Define

$$\overline{\mathcal{V}}_{n,m}^{k*} = \frac{1}{N(N-3)} \sum_{s \neq t} \left(\overline{A}_{s,t}^{k*}\right)^2 - \frac{1}{(N-1)(N-3)}$$

Then, we must have  $\overline{\mathcal{V}}_{n,m}^{k*} \geq \mathcal{V}_{n,m}^{k*}$ , Further, suppose

$$0 \le \underline{MMD}_{u}^{2}(X,Y) \le MMD_{u}^{2}(X,Y),$$

we then have

$$\frac{\underline{MMD}_{u}^{2}(X,Y)}{\sqrt{c_{n,m}\overline{\mathcal{V}}_{n,m}^{k*}}} \leq \frac{\underline{MMD}_{u}^{2}(X,Y)}{\sqrt{c_{n,m}\mathcal{V}_{n,m}^{k*}}}.$$

*Proof.* To start, recall that it is proved in Lemma 5 that

$$k^*(x,y) \ge k(x,y) > 0,$$

where x, y are potentially incompletely observed  $\mathbb{R}^d$  samples. Hence, for any  $1 \leq s, t \leq N$ , we have

$$\overline{a}_{s,t}^k \geq a_{s,t}^k \geq \underline{a}_{\cdot,t}^k$$

which then gives

$$\overline{A}_{s,t}^{k*} \ge A_{s,t}^{k*}$$

where  $A_{s,t}^{k*}$  is defined in Proposition 10 in [8] as

$$A_{s,t}^{k*} := a_{s,t}^k - a_{\cdot,t}^k - a_{s,\cdot}^k + a_{\cdot,\cdot}^k.$$

Subsequently,

$$\overline{\mathcal{V}}_{n,m}^{k*} \ge \mathcal{V}_{n,m}^{k*}$$

where  $\mathcal{V}_{n,m}^{k*}$  is defined in Proposition 10 in [8] as

$$\mathcal{V}_{n,m}^{k*} = \frac{1}{N(N-3)} \sum_{s \neq t} \left( A_{s,t}^{k*} \right)^2 - \frac{1}{(N-1)(N-3)}.$$

Further, suppose

$$0 \le \underline{\mathrm{MMD}}_{u}^{2}(X, Y) \le \mathrm{MMD}_{u}^{2}(X, Y).$$

Then, we must have

$$\frac{\mathrm{MMD}_{u}^{2}(X,Y)}{\sqrt{c_{n,m}}\overline{\mathcal{V}}_{n,m}^{k*}} \leq \frac{\mathrm{MMD}_{u}^{2}(X,Y)}{\sqrt{c_{n,m}}\mathcal{V}_{n,m}^{k*}},$$

which completes our proof.

In [8], the *p*-value is defined as  $p = 1 - \Phi\left(\frac{\text{MMD}_u^2(X,Y)}{\sqrt{c_{n,m}\mathcal{V}_{n,m}^{k*}}}\right)$ , where  $\Phi$  denotes the cumulative density function of the standard normal distribution. In the presence of missing data, we can define  $\overline{p} = 1 - \Phi\left(\frac{\text{MMD}_u^2(X,Y)}{\sqrt{c_{n,m}\overline{\mathcal{V}_{n,m}^{k*}}}}\right)$ . Then, according to Theorem 3, we must have  $\overline{p} \ge p$  when  $0 \le \text{MMD}_u^2(X,Y)$ . When  $\text{MMD}_u^2(X,Y) < 0$ , it suggests that the  $\text{MMD}_u^2(X,Y)$  could potentially be smaller than 0. Hence, we then define  $\underline{p} = 1$  in this case, i.e. the null hypothesis will not be rejected if  $\underline{\text{MMD}}_u^2(X,Y) < 0$ .

## **B** Simulation Details

### **B.1** Computing Environment and Resources

The experiments were run on an high performance computing cluster with 325 compute nodes, each equipped with 2x AMD EPYC 7742 processors (128 cores, 1TB RAM per node). Each job utilized 32 cores and 64 GB of memory, with compute times varying from a couple of hours to 2-3 days, based on the samples sizes and dimensions of data of the job.

### **B.2** Simulation Settings

Median Heuristic. For all the experiments in the section 5, Laplacian kernel is used and median heuristic [9] will be used to compute the parameter  $\beta$  of the kernel. This is a popular method of computing  $\beta$ , and it generally works well [9]. For case deletion and the proposed methods, only completely observed samples will be used for computing  $\beta$ . For mean and hot deck imputation, the  $\beta$  will be computed using samples after imputations.

**Case deletion.** For univariate data, case deletion uses only the observed data for testing. For multivariate data, only data that are completely observed are used.

**Mean imputation.** In univariate data, mean imputation replaces missing values with the mean of the observed samples in the same group, X or Y. For multivariate data, the missing components of an incomplete sample are imputed with the mean of the observed components of that same sample.

Hot deck imputation. In univariate data, hot deck imputation imputes missing values with randomly selected observed values (with replacement) from the same group, X or Y. For multivariate data, the missing components of an incomplete sample are imputed with randomly selected observed components (with replacement) from that same sample.

Implementations of common missing data approaches. After performing case deletion, mean imputation, or hot deck imputation, standard MMD two-sample testing with a Laplacian kernel is conducted, with parameter  $\beta$  computed using the median heuristic. Permutation tests with B = 100 are used to compute the *p*-value.

**Implementations of proposed methods.** In Theorem 2, it is proved that the *p*-value of  $MMD_u^2(X, Y)$ , denoted as *p*, can be bounded by  $\overline{p}$ , which can be computed using the bounds of  $MMD_u^2(X, Y)$  in the presence of missing data. The bounds of  $MMD_u^2(X, Y)$  are computed according to Theorem 4 when d = 1 and according to Theorem 5 when d > 1. Permutation times B = 100 will be used. The null hypothesis is rejected when  $\overline{p}$  is larger or equal than the significance level  $\alpha$ . In Section 5, we denote this proposed method based on permutations as **MMD-Miss: Perm**.

When the sample sizes  $n_1, n_2 \ge 100, d \ge 50$ , the normality approximation proposed in [8] may be suitable for computing the *p*-value of the MMD test. In Theorem 3, we provide the upper bound the *p*-value, denoted as  $\overline{p}$ , by first bounding the value of estimation of variance and combining with the lower bounds of  $\text{MMD}_u^2(X, Y)$  provided in Section 3. The null hypothesis will then be rejected when  $\overline{p}$  is larger or equal than the significance level  $\alpha$ . In Section 5, we denote this proposed method based on normality approximation as **MMD-Miss: Normality**.

Implementations for generating missing data. The missingness mechanisms for each experiment are detailed in Section 5. If there are not enough samples in X or Y satisfying the conditions to be missing, randomly missing will be introduced. For example, in Figure 1,  $s \in \{0, ..., 0.2\}$  proportion of samples in X will be selected and labeled as missing and the missingness mechanism is that only sample smaller than 0 in X will be randomly selected. If the proportion of samples smaller than 0 in X, denoted as a, is smaller than a given s, then all samples in X smaller than 0 will be selected and  $\lfloor (s-a)n_1 \rfloor$  number of unselected samples in X will be randomly selected.

## B.3 Examples of MNIST dataset.

In this section, we present examples of MNIST images used in Section 5.




Figure 4: Examples of MNIST images [15]. Each image has dimensions of  $d = 28 \times 28$ . The labels for the images, ordered from left to right and top to bottom, are 5, 0, 4, 1, 9, 2, 1, 3, 1, 4, 3, 5, 3, 6, 1, and 7.




Figure 5: Examples of incompletely observed MNIST images, where white pixels represent unobserved values. Each image has dimensions of  $d = 28 \times 28$  and is labeled as 3. The first column shows fully observed images; the second column shows images with upper half pixels missing (rows 1 to 14 and columns 8 to 21); the third column shows images after mean imputation; and the fourth column shows images after hot deck imputation. Each row presents different variations of the same original image.

## C Additional Experiments

In this section, additional experiments are provided for investigating the power of proposed method. Different sample sizes and alternatives are considered compared to those in Section 5.

#### C.1 Univariate Data

The missingness mechanism for producing the following two figures is the same as the mechanisms used to produce Figure 2.

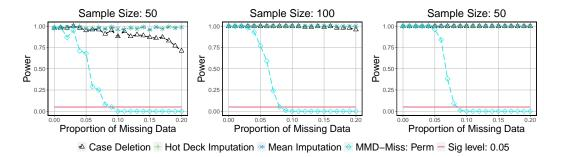


Figure 6: The power of MMD-Miss and the three common missing data approaches for univariate samples when data are missing not at random (MNAR). (Left): Sample size  $n_1 = n_2 = 50$ ; (Middle): Sample size  $n_1 = n_2 = 100$ ; (Right): Sample size  $n_1 = n_2 = 200$ . For all figures, significance level  $\alpha = 0.05$ , and alternative hypothesis N(0, 1) vs N(1, 1) are used. The plot values are the average times of rejecting the null hypothesis over 100 repetitions.

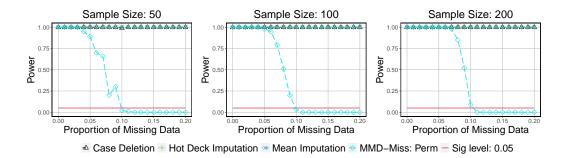


Figure 7: The power of MMD-Miss and the three common missing data approaches for univariate samples when data are missing not at random (MNAR). (Left): Sample size  $n_1 = n_2 = 50$ ; (Middle): Sample size  $n_1 = n_2 = 100$ ; (Right): Sample size  $n_1 = n_2 = 200$ . For all figures, significance level  $\alpha = 0.05$ , and alternative hypothesis N(0, 1) vs N(0, 3) are used. The plot values are the average times of rejecting the null hypothesis over 100 repetitions.

### C.2 Multivariate Data

The missingness mechanism for producing the following two figures is the same as the mechanisms used to produce Figure 3.

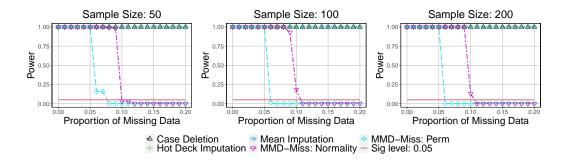


Figure 8: The power of MMD-Miss and the three common missing data approaches for multivariate samples (d = 50) when data are missing not at random (MNAR). (Left): Sample size  $n_1 = n_2 = 50$ ; (Middle): Sample size  $n_1 = n_2 = 100$ ; (Right): Sample size  $n_1 = n_2 = 200$ . For all figures, significance level  $\alpha = 0.05$ , and alternative hypothesis  $N((0, \ldots, 0)^T, I_{50})$  vs  $N((1, \ldots, 1)^T, I_{50})$  are used. The plot values are the average times of rejecting the null hypothesis over 100 repetitions.

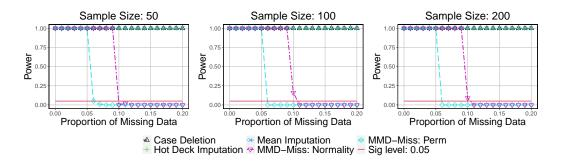


Figure 9: The power of MMD-Miss and the three common missing data approaches for multivariate samples (d = 50) when data are missing not at random (MNAR). (Left): Sample size  $n_1 = n_2 = 50$ ; (Middle): Sample size  $n_1 = n_2 = 100$ ; (Right): Sample size  $n_1 = n_2 = 200$ . For all figures, significance level  $\alpha = 0.05$ , and alternative hypothesis  $N((0, \ldots, 0)^T, I_{50})$  vs  $N((0, \ldots, 0)^T, 9I_{50})$  are used. The plot values are the average times of rejecting the null hypothesis over 100 repetitions.

## References

- N. Aronszajn. Theory of reproducing kernels. Transactions of the American mathematical society, 68(3):337–404, 1950.
- [2] F. Biggs, A. Schrab, and A. Gretton. MMD-fuse: Learning and combining kernels for two-sample testing without data splitting. Advances in Neural Information Processing Systems, 36, 2024.
- [3] D. A. Bodenham and Y. Kawahara. euMMD: Efficiently computing the mmd two-sample test statistic for univariate data. *Statistics and Computing*, 33(5):110, 2023.
- [4] S. X. Chen, J. Qin, and C. Y. Tang. Mann-Whitney test with adjustments to pretreatment variables for missing values and observational study. *Journal of the Royal Statistical Society Series B: Statistical Methodology*, 75(1):81–102, 2013.
- [5] Y. K. Cheung. Exact two-sample inference with missing data. *Biometrics*, 61(2):524–531, 2005.
- [6] Y. Fong, Y. Huang, M. P. Lemos, and M. J. McElrath. Rank-based two-sample tests for paired data with missing values. *Biostatistics*, 19(3):281–294, 2018.
- [7] K. Fukumizu, A. Gretton, B. Schölkopf, and B. K. Sriperumbudur. Characteristic kernels on groups and semigroups. *Advances in neural information processing systems*, 21, 2008.
- [8] H. Gao and X. Shao. Two sample testing in high dimension via maximum mean discrepancy. Journal of Machine Learning Research, 24(304):1–33, 2023.
- [9] A. Gretton, K. M. Borgwardt, M. J. Rasch, B. Schölkopf, and A. Smola. A kernel two-sample test. The Journal of Machine Learning Research, 13(1):723–773, 2012.
- [10] Arthur Gretton, Kenji Fukumizu, Zaid Harchaoui, and Bharath K Sriperumbudur. A fast, consistent kernel two-sample test. Advances in neural information processing systems, 22, 2009.
- [11] M. W. Heymans and J. W. R. Twisk. Handling missing data in clinical research. Journal of clinical epidemiology, 151:185–188, 2022.
- [12] J. D. Jobson and B. M. Korkie. Performance hypothesis testing with the sharpe and treynor measures. *Journal of Finance*, pages 889–908, 1981.
- [13] A. N. Kolmogorov. Sulla determinazione empirica di una legge didistribuzione. Giorn Dell'inst Ital Degli Att, 4:89–91, 1933.
- [14] J. M. Lachin. Worst-rank score analysis with informatively missing observations in clinical trials. Controlled clinical trials, 20(5):408–422, 1999.
- [15] Y. LeCun, L. Bottou, Y. Bengio, and P. Haffner. Gradient-based learning applied to document recognition. *Proceedings of the IEEE*, 86(11):2278–2324, 1998.

- [16] R. J. A. Little and D. B. Rubin. Statistical analysis with missing data, volume 793. John Wiley & Sons, 2019.
- [17] Z. Lukić and B. Milošević. A novel two-sample test within the space of symmetric positive definite matrix distributions and its application in finance. Annals of the Institute of Statistical Mathematics, pages 1–24, 2024.
- [18] H. B. Mann and D. R. Whitney. On a test of whether one of two random variables is stochastically larger than the other. *The Annals of Mathematical Statistics*, pages 50–60, 1947.
- [19] P. Martínez-Camblor, N. Corral, and J. Maria de la Hera. Hypothesis test for paired samples in the presence of missing data. *Journal of Applied Statistics*, 40(1):76–87, 2013.
- [20] P. C. O'Brien and T. R. Fleming. A multiple testing procedure for clinical trials. *Biometrics*, pages 549–556, 1979.
- [21] W. Pan. A two-sample test with interval censored data via multiple imputation. Statistics in Medicine, 19(1):1–11, 2000.
- [22] R. Pfister and M. Janczyk. Confidence intervals for two sample means: Calculation, interpretation, and a few simple rules. Advances in Cognitive Psychology, 9(2):74, 2013.
- [23] M. L. Rizzo and G. J. Székely. Energy distance. wiley interdisciplinary reviews: Computational statistics, 8(1):27–38, 2016.
- [24] D. B. Rubin. Inference and missing data. *Biometrika*, 63(3):581–592, 1976.
- [25] D. B. Rubin and N. Schenker. Multiple imputation for interval estimation from simple random samples with ignorable nonresponse. *Journal of the American statistical Association*, 81(394):366–374, 1986.
- [26] J. L. Schafer. Multiple imputation: a primer. Statistical methods in medical research, 8(1):3–15, 1999.
- [27] J. L Schafer and J. W. Graham. Missing data: our view of the state of the art. Psychological methods, 7(2):147, 2002.
- [28] A. Schrab, I. Kim, M. Albert, B. Laurent, B. Guedj, and A. Gretton. MMD aggregated two-sample test. Journal of Machine Learning Research, 24(194):1–81, 2023.
- [29] N. Shutoh, M. Kusumi, W. Morinaga, S. Yamada, and T. Seo. Testing equality of mean vectors in two sample problem with missing data. *Communications in Statistics—Simulation and Computation*, 39(3):487–500, 2010.
- [30] B. K. Sriperumbudur, K. Fukumizu, and G. R. G. Lanckriet. Universality, characteristic kernels and rkhs embedding of measures. *Journal of Machine Learning Research*, 12(7), 2011.
- [31] Student. The probable error of a mean. *Biometrika*, pages 1–25, 1908.

- [32] A. A. Tsiatis, M. Davidian, M. Zhang, and X. Lu. Covariate adjustment for two-sample treatment comparisons in randomized clinical trials: a principled yet flexible approach. *Statistics in medicine*, 27(23):4658–4677, 2008.
- [33] Y. Zeng, N. M. Adams, and D. A. Bodenham. On two-sample testing for data with arbitrarily missing values. arXiv preprint arXiv:2403.15327, 2024.