Dieter Debrauwer*, Irène Gijbels[†]*, Klaus Herrmann[‡]

May 21, 2024

Abstract

Quantiles, expectiles and extremiles can be seen as concepts defined via an optimization problem, where this optimization problem is driven by two important ingredients: the loss function as well as a distributional weight function. This leads to the formulation of a general class of functionals that contains next to the above concepts many interesting quantities, including also a subclass of distortion risks. The focus of the paper is on developing estimators for such functionals and to establish asymptotic consistency and asymptotic normality of these estimators. The advantage of the general framework is that it allows application to a very broad range of concepts, providing as such estimation tools and tools for statistical inference (for example for construction of confidence intervals) for all involved concepts. After developing the theory for the general functional we apply it to various settings, illustrating the broad applicability. In a real data example the developed tools are used in an analysis of natural disasters.

Keywords: Distortion risk measure, expected loss minimization, extremile, nonparametric estimation, risk measure, statistical functional.

1 Introduction

There is a vast literature on quantiles and expectiles, and their applications in a variety of settings, in particular as risk measures. See Artzner et al. (1999), Taylor (2008), Bellini and Di Bernardina (2017), among others. For a random variable X, its δ th quantile (with $\delta \in (0, 1)$) can be defined as

$$\underset{c \in \mathbb{R}}{\operatorname{arg\,min}} \mathbb{E}[\ell_{\delta}(X,c)] \quad \text{with} \quad \ell_{\delta}(x,c) = \left|\delta - \mathbf{1}_{\{x \le c\}}\right| |x-c|, \tag{1}$$

see for example Ferguson (1967) and Koenker and Bassett (1978). Herein 1_A denotes the indicator function on a set A, i.e., $1_A = 1$, if A holds, and zero otherwise. Expectiles, introduced and first studied by Aigner et al. (1967) and Newey and Powell (1987), are defined as follows: the δ th expectile (with $\delta \in (0, 1)$) of X is given by

$$\underset{c \in \mathbb{R}}{\operatorname{arg\,min}} \mathbb{E}[\ell_{\delta}(X,c)] \quad \text{with} \quad \ell_{\delta}(x,c) = \left|\delta - 1_{\{x \le c\}}\right| |x-c|^2.$$

$$\tag{2}$$

Quantiles can also be viewed via an alternative optimization problem, namely the τ th quantile (with $\tau \in (0, 1)$) of X (with cumulative distribution function F_X) is obtained via

$$\underset{c \in \mathbb{R}}{\operatorname{arg\,min}} \mathbb{E}[J_{\tau}(F_X(X))\ell_{\delta}(X,c)] \quad \text{with} \quad \ell_{\delta}(x,c) = |x-c|,$$
(3)

and

$$J_{\tau}(u) = \begin{cases} s(\tau)(1-u)^{s(\tau)-1} & \text{if } 0 < \tau < \frac{1}{2} \\ r(\tau)u^{r(\tau)-1} & \text{if } \frac{1}{2} \le \tau < 1, \end{cases}$$
(4)

^{*}Department of Mathematics, KU Leuven, Leuven, Belgium

[†]Corresponding Author

[‡]Département de mathématiques, Université de Sherbrooke, Sherbrooke, Canada

with $r(\tau) = s(1-\tau) = \ln(1/2)/\ln(\tau)$. This alternative formulation of quantiles can be found in Newey and Powell (1987). Consequently (1) and (3) (taking in the latter $\tau = \delta$) provides two approaches to obtain the δ th quantile of a random variable X. Recently Daouia et al. (2019) studied the class of extremiles, where the τ th extremile of X is obtained via

$$\underset{c \in \mathbb{R}}{\operatorname{arg\,min}} \mathbb{E}[J_{\tau}(F_X(X))\ell_{\delta}(X,c)] \quad \text{with} \quad \ell_{\delta}(x,c) = (x-c)^2 \quad \text{and} \quad J_{\tau} \text{ as in (4).}$$
(5)

Of interest is further to note that the function J_{τ} is in fact the derivative of a function K_{τ} , which is a specific cumulative distribution function defined on the interval [0, 1] (see expression (9) and Figure 1).

The above observations inspire to look at a more general form of an optimization problem, and to study functionals defined via

$$\underset{c \in \mathbb{R}}{\operatorname{arg\,min}} \mathbb{E}[d_{\tau}(F_X(X)) \,\ell_{\delta}(X,c)],$$

where d_{τ} is the density associated to a cumulative distribution function D_{τ} , such that $D_{\tau}(0) = 0$ and $D_{\tau}(1) = 1$. As shown in Section 2, this minimization problem can also be looked upon as $\arg \min_{c \in \mathbb{R}} \mathbb{E}[\ell_{\delta}(X_{D_{\tau}}, c)]$, where $X_{D_{\tau}}$ denotes the random variable which has as cumulative distribution function the transformed function $D_{\tau} \circ F_X$, and the expectation is taken with respect to this distributional distorted (shortly distorted) random variable $X_{D_{\tau}}$. Moreover, with $\ell_{\delta}(x, c) = (x-c)^2$, i.e. square loss, this leads to $\arg \min_{c \in \mathbb{R}} \mathbb{E}[\ell_{\delta}(X_{D_{\tau}}, c)] = \mathbb{E}[X_{D_{\tau}}]$ and subsequently $\min_{c \in \mathbb{R}} \mathbb{E}[\ell_{\delta}(X_{D_{\tau}}, c)] = \operatorname{Var}(X_{D_{\tau}})$.

In the special case of square loss, the functional thus relates to the mean of the transformed random variable $X_{D_{\tau}}$. This is linked to the probability distortions studied by Liu et al. (2021), as a particular setting of distributional transforms. The paper investigates probabilistic properties of these distributional transforms, and discusses (new) risk measures generated from such distributional transforms. In Section 5 we rely on some results of Liu et al. (2021) to study risk measures of the distorted random variable $X_{D_{\tau}}$. Distortion risk measures have found widespread application in the literature, for example, in finance, economics, insurance; see Wang (1996), Wang et al. (1997), Föllmer and Schied (2002), and Cherny and Madan (2017), among others. Our general functional involves a loss function $\ell_{\delta}(x, c)$. There are numerous examples of loss functions appearing in the literature. Tables 1 and 2, as well as Section 2.4 review some of these.

As our main contribution we introduce and study a general class of functionals, which cover and generalize these in (1), (2), (3), and (5), as special cases. This generalization allows an interesting link to distortion risks as well as to risks of non-distortion type. We call this general class of functionals *generalized extremiles*. The main contribution of this paper consists of developing estimators for generalized extremiles, and establish consistency and asymptotic normality of these estimators, with explicit expression for the asymptotic variance. This general theory can then be applied to a variety of population target quantities. The asymptotic normality result allows to construct asymptotic confidence intervals of estimators in the general framework.

Specific optimization problems capture a number of situations studied in actuarial science, financial mathematics or statistics which are a special case of our framework. For example, our framework applies if a functional ρ can be defined as the expected loss minimizer

$$\rho(Y) = \underset{c \in \mathbb{R}}{\operatorname{arg\,min}} \mathbb{E}[\ell(Y, c)] \tag{6}$$

for a suitable loss function $\ell \colon \mathbb{R} \times \mathbb{R} \to \mathbb{R}$ (where we surpressed the index δ), and a random variable Y. In this case $\rho(X_{D_{\tau}})$ can be the mean, quantile or expectile of the distorted random variable $X_{D_{\tau}}$. Equally, one could for example consider functionals defined as the expected loss minimum

$$\rho(Y) = \min_{c \in \mathbb{R}} \mathbb{E}[\ell(Y, c)], \tag{7}$$

in which case $\rho(X_{D_{\tau}})$ can for example be the variance or expected shortfall of the distorted random variable $X_{D_{\tau}}$. See Embrechts et al. (2021) for details and a discussion connecting risk measures of the form in (6) and (7).

While we present some general theory for risk functionals applied to distorted random variables $X_{D_{\tau}}$ in Section 5, our study mainly focusses on the specific case of expected loss minimizers as in (6), due to their ubiquitous nature in the literature.

The paper is organized as follows. In Section 2 we introduce the generalized extremile functionals, establish some basic properties, and explain the link with distortion risks. Section 3 deals with estimation

of the broad class of generalized extremiles, and proves consistency and asymptotic normality results. These are then applied to various settings, revealing the breath of the studied functionals. Numerical studies and real data analysis are given in Sections 4 and 6. The proofs of the main theoretical results are provided in the Appendices. Some further discussions are given in a final section. Some additional information and explanations are in the Supplementary Material.

2 Generalized extremiles and their properties

In this section we introduce the concept of generalized extremile, study its basic probabilistic properties, highlight some issues toward solving the associated optimization problem, and review and discuss some loss functions. In a final subsection we discuss how generalized extremiles link up to distortion risk measures. In Section 3 we then turn to statistical estimation of generalized extremiles.

2.1 Generalized extremiles and distorted random variables

The class of functionals that we study is based on a pair of key ingredients, denoted by $(D_{\tau}, \ell_{\delta})$, consisting of a distribution function D_{τ} and a loss function ℓ_{δ} . Their formal definitions are provided below.

Definition 2.1. Consider a set $\Delta \subset \mathbb{R}$. For every $\delta \in \Delta$ we denote by ℓ_{δ} the loss function

$$\ell_{\delta}(x,c): \mathbb{R} \times \mathbb{R} \to \mathbb{R}: (x,c) \mapsto \ell_{\delta}(x,c).$$

Where appropriate we use $\ell'_{\delta}(x,c) := \frac{\mathrm{d}}{\mathrm{d}c}\ell_{\delta}(x,c)$ to denote the partial derivative of ℓ_{δ} with respect to c.

Definition 2.2. Let T be some subset of \mathbb{R}^k where k is some positive integer. For each $\tau \in T$ denote by D_{τ} an absolutely continuous cumulative distribution function supported on [0, 1], with density d_{τ} . We denote by \mathbb{D} for the set of all such D_{τ} .

Definition 2.3 (Generalized extremile). Consider a cumulative distribution function $D_{\tau} \in \mathbb{D}$, and a loss function ℓ_{δ} . For a random variable $X \sim F_X$ we define the generalized extremile of index (τ, δ) , denoted $e_{\tau,\delta}(X; D_{\tau}, \ell_{\delta})$, as

$$e_{\tau,\delta}(X; D_{\tau}, \ell_{\delta}) \in \operatorname*{arg\,min}_{c \in \mathbb{R}} \mathbb{E}[d_{\tau}(F_X(X))(\ell_{\delta}(X, c) - \ell_{\delta}(X, 0))].$$
(8)

Taking D_{τ} , with $\boldsymbol{\tau} = \boldsymbol{\tau} \in (0, 1)$, equal to

$$K_{\tau}(u) = \begin{cases} 1 - (1 - u)^{s(\tau)} & \text{if } 0 < \tau < \frac{1}{2} \\ u^{r(\tau)} & \text{if } \frac{1}{2} \le \tau < 1, \end{cases}$$
(9)

with $r(\tau) = s(1-\tau) = \ln(1/2)/\ln(\tau)$, in minimization problem (8), leads on the one hand to the concept of τ th quantiles when taking as loss function $\ell_{\delta}(x,c) = |x-c|$ (see (3)), and on the other hand to the concept of τ th extremile with squared loss $\ell_{\delta}(x,c) = (x-c)^2$ (see (5)). We refer to the class of functionals in Definition 2.3 as generalized extremiles, since it steps away from the specific choice of the pair $(D_{\tau}, \ell_{\delta})$ in quantiles and extremiles, but having its inspiration strongly influenced by these two concepts.

Note that the choice of the distribution function D_{τ} in (9) already reveals why we allow this distribution function to depend on a parameter (vector) τ . From the viewpoint on quantiles expressed in (1) it is also clear why we allow the loss function to depend on a parameter δ . Figure 1 depicts the function K_{τ} and its derivative d_{τ} for various values of τ .

Note that in Definition 2.1 we allow a loss function to take values in \mathbb{R} . Several commonly used loss functions are restricted to take values in $[0, +\infty)$. Table 1 lists some of these. Table 2 provides some examples of real-valued loss functions. Throughout the paper we allow for a general loss function, and state explicitly when we restrict it to be nonnegative.

When defining generalized extremiles in Definition 2.3 we require the distribution function D_{τ} to be absolutely continuous admitting a density function d_{τ} . The latter can be relaxed, as we illustrate next.

Recall that $X_{D_{\tau}}$ denotes the random variable with cumulative distribution function $D_{\tau} \circ F_X$, i.e., $X_{D_{\tau}} \sim D_{\tau} \circ F_X$.

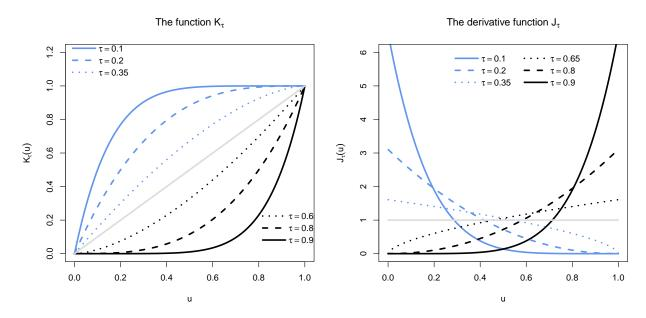


Figure 1: The functions K_{τ} in (9) and its derivative d_{τ} for various values of τ .

Proposition 2.1. Consider $X_{D_{\tau}} \sim D_{\tau} \circ F_X$. We then have

$$\underset{c \in \mathbb{R}}{\operatorname{arg\,min}} \ \mathbb{E}[d_{\tau}(F_X(X))(\ell_{\delta}(X,c) - \ell_{\delta}(X,0))] = \underset{c \in \mathbb{R}}{\operatorname{arg\,min}} \ \mathbb{E}[\ell_{\delta}(X_{D_{\tau}},c) - \ell_{\delta}(X_{D_{\tau}},0)],$$

where the expectation on the right-hand side is taken with respect to the random variable $X_{D_{\tau}}$. *Proof.* The proof is straightforward by noting that

$$\mathbb{E}[d_{\tau}(F_X(X))(\ell_{\delta}(X,c) - \ell_{\delta}(X,0)] = \int_{\mathbb{R}} d_{\tau}(F_X(x))(\ell_{\delta}(x,c) - \ell_{\delta}(x,0)) \mathrm{d}F_X(x)$$
$$= \int_{\mathbb{R}} (\ell_{\delta}(x,c) - \ell_{\delta}(x,0)) \mathrm{d}D_{\tau}(F_X(x))$$
$$= \mathbb{E}[\ell_{\delta}(X_{D_{\tau}},c) - \ell_{\delta}(X_{D_{\tau}},0)].$$

An alternative would be to define generalized extremiles as stipulated in Proposition 2.1, via

$$\underset{c \in \mathbb{R}}{\operatorname{arg\,min}} \quad \mathbb{E}[\ell_{\delta}(X_{D_{\tau}}, c) - \ell_{\delta}(X_{D_{\tau}}, 0)],$$

as such not requiring the existing of the density d_{τ} . Although this would be a slightly broader definition, it would make it more tedious to establish (asymptotic) properties when dealing with statistical inference for the studied functionals. The latter is the main goal of the paper.

In Tables 4 and 5 (see later) we indicate for each of the loss functions in Tables 1 and 2 this alternative view, with focus on the loss function applied to the random variable $X_{D_{\tau}}$. Table 3 lists a selection of distribution (distortion) functions (with their associated densities).

2.2 Generalized extremiles: properties

Before stating some probabilistic properties of generalized extremiles, we first define some properties of loss functions, as well as the notion of a dual of a cumulative distribution function D_{τ} .

Definition 2.4. Consider a loss function $\ell_{\delta} : \mathbb{R} \times \mathbb{R} \to \mathbb{R}$. It is called

	loss function	sign symmetric	shift invariant	positive homogeneous of degree k
	$\ell_{\delta}(x,c)$	$\ell_{\delta}(-x,c) = \ell_{\delta}(x,-c)$	$\ell_{\delta}(x+b,c+b) = \ell_{\delta}(x,c)$	$\ell_{\delta}(ax, ac) = a^k \ell_{\delta}(x, c)$
1	x-c absolute value loss	yes	yes	yes, of degree 1
2	$ x-c ^p$ with $p > 0$ power p absolute loss	yes	yes	yes, of degree p
3	$\left \delta - 1_{\{x \le c\}}\right x - c $ quantile loss	no	yes	yes, of degree 1
4	$ \left \delta - 1_{\{x \le c\}} \right x - c ^2 $ expectile loss	no	yes	yes, of degree 2
5	$\ell_{\delta}(x,c) = \begin{cases} 0.5(x-c)^2 & \text{if } x-c \le \delta \\ \delta(x-c -0.5\delta) & \text{if } x-c > \delta \end{cases}$ Huber loss function	yes	yes	no
6	$\ell_{\delta}(x,c) = (c-x)^2 e^{\delta x}$ Esscher loss (see Van Heerwaarden et al. (1989))	no	no	no

Table 1: Commonly used nonnegative loss functions and their basic properties.

Table 2: Commonly used real-valued loss functions and their basic properties.

	^v			1 1
	loss function	sign symmetric	shift invariant	positive homogeneous of degree k
	$\ell_{\delta}(x,c)$	$\ell_{\delta}(-x,c) = \ell_{\delta}(x,-c)$	$\ell_{\delta}(x+b,c+b) = \ell_{\delta}(x,c)$	$\ell_{\delta}(ax, ac) = a^k \ell_{\delta}(x, c)$
G1	$\ell_{\delta}(x,c) = -c(x^2 - x) + c^2/2$	no	no	no
G2	$\ell_{\delta}(x,c) = -c(x^2 - x) + c^2/2$ $\ell_{\delta}(x,c) = -c x-b ^{\delta} + c^2/2,$ (see e.g. Hürlimann (2006))			
	with $b \in \mathbb{R}$	no	no	no
G3	$\ell_{\delta}(x,c) = 1_{\{c < x\}}(x-c) + cx$	no	no	no
G4	$\ell_{\delta}(x,c) = \mathbb{1}_{\{c < x\}}(x-c) + cx$ $\ell_{\delta}(x,c) = \frac{c^2}{2} - (1+\delta)cx$ (see Dickson (2005))	yes	no	yes, of degree 2

1. sign symmetric if $\ell_{\delta}(-x,c) = \ell_{\delta}(x,-c)$ for all $x,c \in \mathbb{R}$;

- 2. shift invariant if $\ell_{\delta}(x+b,c+b) = \ell_{\delta}(x,c)$ for all $x,c,b \in \mathbb{R}$;
- 3. positive homogeneous of degree k > 0 if $\ell_{\delta}(ax, ac) = a^k \ell_{\delta}(x, c)$ for all a > 0 and $x, c \in \mathbb{R}$.

In Tables 1 and 2 we indicate for each of the listed loss functions whether they possess the property of sign symmetry, shift invariance and positive homogeneity.

For a given cumulative distribution function D_{τ} in the set \mathbb{D} it is of interest to consider its dual.

	distrib. function or distortion function $D_{\tau}(u)$ or $g_{\tau}(u) = 1 - D_{\tau}(1-u)$ and $D_{\tau}(u) = 1 - g_{\tau}(1-u)$	density $d_{\tau}(u)$	bounded density
1	$D_{\boldsymbol{\tau}}(u) = u$ uniform distr.	$d_{ au}(u) = 1$	yes
2	$D_{\tau}(u) = K_{\tau}(u)$ as in (9)	$d_{\tau}(u) = J_{\tau}(u)$ as in (4)	yes
3	$D_{\tau}(u) = [B(a,b)]^{-1} \int_0^u t^{a-1} (1-t)^{b-1} dt$	$d_{\tau}(u) = [B(a,b)]^{-1}u^{a-1}(1-u)^{b-1}$	possibly unbounded
	a, b > 0 Beta distr.		in 0 and/or 1 bounded if $a, b > 1$
4	$D_{\tau}(u) = 1 - (1 - u^a)^b$ $a, b > 0$ Kumaraswamy distr.	$d_{\tau}(u) = abu^{a-1}(1-u^a)^{b-1}$	possibly unbounded in 0 and/or 1 bounded if $a, b > 1$
5	$g_{\tau}(u) = u(1-\tau)^{-1} 1_{\{u \le 1-\tau\}} + 1_{\{u > 1-\tau\}} \tau \in [0,1]$ or $D_{\tau}(u) = (1-\tau)^{-1} (u-\tau) 1_{\{u \ge \tau\}}$ or shortly $D_{\tau} \sim \mathbf{U}[\tau,1]$ expected shortfall	$d_{\tau}(u) = (1 - \tau)^{-1} 1_{\{u > \tau\}}$	yes, for $\tau \in [0, 1)$
6	$g_{\tau}(u) = \Phi \left(\Phi^{-1}(u) + \tau \right) \tau \in \mathbb{R}$	$d_{\tau}(u) = \frac{\phi \left(\Phi^{-1}(1-u) + \tau \right)}{\phi \left(\Phi^{-1}(1-u) \right)}$	for $\tau = 0$ on $[0, 1]$
	Wang Transform risk measure		unbounded in 1 for $\tau > 0$ unbounded in 0 for $\tau < 0$
7	$g_{\tau}(u) = u^{1/\tau}$ $\tau \ge 1$ Proportional Hazard transform	$d_{\tau}(u) = \tau^{-1}(1-u)^{\{\tau^{-1}-1\}}$	unbounded in 1
8	$D_{\tau}(u) = u^{\tau+1}$, with $\tau \in \mathbb{R}_+$ MINVAR (see Cherny and Madan (2017))	$d_{\tau}(u) = (\tau + 1)u^{\tau}$	bounded
9	$D_{\tau}(u) = 1 - (1 - u)^{1/(\tau+1)}$, with $\tau \in \mathbb{R}_+$ MAXVAR (see Cherny and Madan (2017))	$d_{\tau}(u) = (\tau + 1)^{-1}(1 - u)^{-\tau/(\tau + 1)}$	unbounded in 1, unless $\tau = 0$ (but then U[0, 1])
10	$D_{\tau}(u) = \left(1 - (1 - u)^{1/(\tau+1)}\right)^{\tau+1}, \text{ with } \tau \in \mathbb{R}_+$ MINMAXVAR (see Cherny and Madan (2017))	$ \begin{vmatrix} d_{\tau}(u) \\ = \left(1 - (1 - u)^{1/(\tau + 1)}\right)^{\tau} (1 - u)^{-\tau/(\tau + 1)} $	unbounded in 1
11	$D_{\tau}(u) = 1 - (1 - u^{\tau+1})^{1/(\tau+1)}$, with $\tau \in \mathbb{R}_+$ MAXMINVAR (see Cherny and Madan (2017))	$d_{\tau}(u) = (1 - u^{\tau+1})^{-\tau/(\tau+1)} u^{\tau}$	unbounded in 1
12	$g_{\tau}(u) = G\left(G^{-1}(u) + \tau\right) \tau \ge 0$	$d_{\tau}(u) = \frac{g\left(G^{-1}(1-u) + \tau\right)}{g\left(G^{-1}(1-u)\right)}$	yes, on $(0, 1)$
	G cumul. distr. function, with $G' = g$ log-concave Junike's distortion function (see Junike (2019))		possibly unbounded in 0 or 1, depending on g
13	$g_{\tau}(u) = \tau^{-1}C(u,\tau) \tau \in (0,1]$ C(\cdot, \cdot) bivariate copula (see Yin and Zhu (2018))	$d_{\tau}(u) = \tau^{-1} \frac{\partial C}{\partial u} (1 - u; \tau)$	yes

Table 3: Commonly used distribution functions/distortion functions and their basic properties.

Definition 2.5. Given $D_{\tau} \in \mathbb{D}$ we define its dual \widetilde{D}_{τ} as $\widetilde{D}_{\tau}(t) = 1 - D_{\tau}(1-t)$.

It is clear that the dual function is again part of the set \mathbb{D} . Furthermore, the dual of \widetilde{D}_{τ} is equal to D_{τ} .

The proofs of all propositions in this section can be found in Appendix A. Proposition 2.2 provides sufficient conditions under which the expectation in Definition 2.3 is finite. The proof is straightforward and omitted.

Proposition 2.2. If the cumulative distribution function D_{τ} is differentiable with bounded density d_{τ} and $\mathbb{E}[|\ell_{\delta}(X,c) - \ell_{\delta}(X,0))|] < \infty$ for all $c \in \mathbb{R}$ then

$$\left|\mathbb{E}[d_{\tau}(F_X(X))(\ell_{\delta}(X,c)-\ell_{\delta}(X,0))]\right| < \infty$$

for all $c \in \mathbb{R}$.

Remark 2.1. The condition on the loss function (and X) in Proposition 2.2 is very mild, and fulfilled for several commonly used loss functions. In case of the absolute value loss $\ell(x,c) = |x-c|$ the reverse triangle inequality yields $||x-c| - |x|| \le |c|$ and hence $\mathbb{E}[|\ell(X,c) - \ell(X,0)|] < \infty$ for all random variables X. In case of the square loss $\ell(x,c) = (x-c)^2$ we have $|(x-c)^2 - x^2| = |c^2 - 2cx| \le c^2 + 2|c| \cdot |x|$ and hence $\mathbb{E}[|\ell(X,c) - \ell(X,0)|] < \infty$ for all random variables X with $\mathbb{E}[|\chi|] < \infty$.

From Remark 2.1 it also becomes clear why the term $\ell_{\delta}(X, 0)$ is included in (8), whereas it does not depend on the argument c. Due to the inclusion of that term we have, for example, that quantiles obtained by taking $D_{\tau} = K_{\tau}$ and $\ell_{\delta}(x, c) = |x - c|$, exist for all random variables. Similarly, expectiles of X only require the finiteness of the first absolute moment of X.

Propositions 2.3, 2.4 and 2.5 establish the behaviour of generalized extremiles when the underlying random variable is transformated either by taking the negative of it (Proposition 2.3), or by an affine transformation (Proposition 2.4), or by applying a strictly monotone function to it (Proposition 2.5). From these propositions we can conclude that generalized extremiles have similar properties as quantiles and expectiles, among others.

Proposition 2.3 (Sign symmetry). Denote by ℓ_{δ} a sign symmetric loss function. If the distribution function F_X of X is continuous then we have

$$e_{\boldsymbol{\tau},\delta}\left(X;D_{\boldsymbol{\tau}},\ell_{\delta}\right) = -e_{\boldsymbol{\tau},\delta}(-X;\widetilde{D}_{\boldsymbol{\tau}},\ell_{\delta}) \qquad and \ hence \ also \qquad e_{\boldsymbol{\tau},\delta}(X;\widetilde{D}_{\boldsymbol{\tau}},\ell_{\delta}) = -e_{\boldsymbol{\tau},\delta}(-X;D_{\boldsymbol{\tau}},\ell_{\delta}).$$

Proposition 2.4. Consider scalars a > 0 and $b \in \mathbb{R}$, and a random variable $X \sim F_X$ such that $|e_{\tau,\delta}(X; D_{\tau}, \ell_{\delta})| < \infty$. If the loss function ℓ_{δ} is shift invariant, positive homogeneous of degree k > 0 and if

$$\left|\mathbb{E}[d_{\tau}(F_X(X))(\ell_{\delta}(aX,0) - \ell_{\delta}(aX+b,0))]\right| < \infty$$
(10)

then

$$e_{\tau,\delta}(aX+b; D_{\tau}, \ell_{\delta}) = ae_{\tau,\delta}(X; D_{\tau}, \ell_{\delta}) + b.$$

If in addition the loss function ℓ_{δ} is sign symmetric, F_X is continuous and (10) holds for a < 0 and $b \in \mathbb{R}$ then

 $e_{\tau,\delta}(aX+b;D_{\tau},\ell_{\delta}) = ae_{\tau,\delta}(X;\widetilde{D}_{\tau},\ell_{\delta}) + b \qquad and \ hence \ also \qquad e_{\tau,\delta}(aX+b;\widetilde{D}_{\tau},\ell_{\delta}) = ae_{\tau,\delta}(X;D_{\tau},\ell_{\delta}) + b.$

Proposition 2.5 (Monotone transformations). Suppose $\alpha : \mathbb{R} \to \mathbb{R}$ is a strictly increasing function and hence measurable function, then

$$e_{\tau,\delta}(\alpha(X); D_{\tau}, \ell_{\delta}) = e_{\tau,\delta}(X; D_{\tau}, \widetilde{\ell}_{\delta}),$$

where $\tilde{\ell}_{\delta}(x,c) = \ell_{\delta}(\alpha(x),c)$. If $\alpha : \mathbb{R} \to \mathbb{R}$ is strictly decreasing and X is a random variable with continuous F_X then

$$e_{\tau,\delta}(\alpha(X); D_{\tau}, \ell_{\delta}) = e_{\tau,\delta}(X; D_{\tau}, \ell_{\delta}).$$

When a random variable X is symmetric and has finite expectation it is possible to express this mean in terms of differences or sums of generalized extremiles, as stated in Proposition 2.6.

Proposition 2.6 (Mean symmetry). Denote by ℓ_{δ} a shift invariant loss function. If $\mathbb{E}[X]$ is finite and X is symmetric, i.e., $X \stackrel{d}{=} -X$, then

$$\frac{1}{2}(e_{\tau,\delta}(X;D_{\tau},\ell_{\delta})-e_{\tau,\delta}(-X;D_{\tau},\ell_{\delta}))=\mathbb{E}[X]$$

If in addition ℓ_{δ} is a sign symmetric loss function and the distribution function F_X of X is continuous then

$$\frac{1}{2}\left(e_{\boldsymbol{\tau},\delta}(X;D_{\boldsymbol{\tau}},\ell_{\delta})+e_{\boldsymbol{\tau},\delta}(X;\widetilde{D}_{\boldsymbol{\tau}},\ell_{\delta})\right)=\mathbb{E}[X].$$

For two random variables X and Y, it is interesting to know how the generalized extremile of their sum, i.e., $e_{\tau,\delta}(X+Y; D_{\tau}, \ell_{\delta})$, relates to the sum of the generalized extremiles of each of the random variables. Proposition 2.7 below provides some answer to this question, establishing the property of comonotonic additivity for the absolute value and square loss functions.

Proposition 2.7 (Comonotonic additivity). Denote by $X \sim F_X$ and $Y \sim F_Y$ two random variables that have a comonotonic dependence structure, i.e., $F_{X,Y}(x,y) = \min\{F_X(x), F_Y(y)\}$. If ℓ_{δ} is either the absolute value loss or the square loss we have (assuming the considered generalized extremiles are finite) that

$$e_{\tau,\delta}(X+Y;D_{\tau},\ell_{\delta}) = e_{\tau,\delta}(X;D_{\tau},\ell_{\delta}) + e_{\tau,\delta}(Y;D_{\tau},\ell_{\delta}).$$

A final result states the equivalence of an injective transformation of a generalized extremile and a generalized extremile of the same random variable with a transformed loss function. It is similar to results in (Gneiting, 2011, see Theorem 4) and in (Osband, 1985, see p. 9) known as revelation principle.

Proposition 2.8 (Revelation principle). Let $\beta : \mathbb{R} \to \mathbb{R}$ be an injective function. Define $\tilde{\ell}_{\delta}(x,c) = \ell_{\delta}(x,\beta^{-1}(c))$, then

$$\beta(e_{\tau,\delta}(X; D_{\tau}, \ell_{\delta})) = e_{\tau,\delta}(X; D_{\tau}, \ell_{\delta}).$$

The result in Proposition 2.8 has some interesting consequences. Consider the square loss function $\ell_{\delta}(x,c) = (x-c)^2$. Then we know that

$$e_{\boldsymbol{\tau},\delta}(X; D_{\boldsymbol{\tau}}, (x-c)^2) = \mathbb{E}[X_{D_{\boldsymbol{\tau}}}].$$

Applying Proposition 2.8 with injective function $\beta : \mathbb{R} \to \mathbb{R} : x \mapsto -x$, gives that

$$e_{\boldsymbol{\tau},\delta}(X; D_{\boldsymbol{\tau}}, (x+c)^2) = -\mathbb{E}[X_{D_{\boldsymbol{\tau}}}].$$

2.3 Towards solving the minimization problem

When it comes to finding a generalized extremile, defined in (8), Proposition 2.1 is a good starting point, showing that we need to find a minimizer of $\mathbb{E}[\ell_{\delta}(X_{D_{\tau}}, c) - \ell_{\delta}(X_{D_{\tau}}, 0)]$, with respect to $c \in \mathbb{R}$. Proposition 2.9 below provides a way to find such a minimizer, and states sufficient conditions on the pair $(D_{\tau}, \ell_{\delta})$.

Proposition 2.9. Let ℓ_{δ} be a function such that $c \mapsto \ell_{\delta}(x, c)$ is (strictly) convex for every x and c. Additionally, assume that both D_{τ} and F_X are differentiable functions. Under these conditions, the function $c \mapsto \mathbb{E} \left[\ell_{\delta} \left(X_{D_{\tau}}, c \right) - \ell_{\delta} \left(X_{D_{\tau}}, 0 \right) \right]$ is (strictly) convex, and the generalized extremile is equal to any value c for which

$$\frac{\mathrm{d}}{\mathrm{d}c} \left(\int_{-\infty}^{+\infty} \ell_{\delta}(x,c) \,\mathrm{d}D_{\tau}\left(F_X(x)\right) \right) = 0, \tag{11}$$

provided the derivative exists. When the mapping $c \mapsto \ell_{\delta}(x,c)$ is strictly convex, there exists at most one c value fulfilling (11). The existence of such a c value is ensured when $c \mapsto \ell_{\delta}(x,c)$ is convex and $c \mapsto \mathbb{E}\left[\ell_{\delta}(X_{D_{\tau}},c) - \ell_{\delta}(X_{D_{\tau}},0)\right]$ is coercive.

Proof. To solve the minimization problem we want to find the value c that minimizes

$$I(c) = \mathbb{E}\left[\ell_{\delta}\left(X_{D_{\tau}}, c\right)\right] = \int_{-\infty}^{+\infty} \ell_{\delta}(x, c) d_{\tau}\left(F_X(x)\right) f_X(x) \mathrm{d}x.$$

By Boyd and Vandenberghe (2004), p. 79, we know that I(c) is convex in c if $c \mapsto \ell_{\delta}(x,c)$ is convex for every x. It is clear that strict convexity of $c \mapsto \ell_{\delta}(x,c)$ implies that I(c) is also strict convex and hence the minimum is unique (see Theorem 3.4.4 on p. 114 in Niculescu and Persson (2006)).

The existence of a value c follows by Theorem 4.4 on p. 638 in Herrmann et al. (2018).

In Proposition 2.9 uniqueness of c solving (11) is guaranteed when $c \mapsto \mathbb{E} \left[\ell_{\delta} \left(X_{D_{\tau}}, c \right) - \ell_{\delta} \left(X_{D_{\tau}}, 0 \right) \right]$ is a coercive function. Some sufficient conditions for this to hold are discussed in the following remark.

Remark 2.2. Consider a random variable Y (with associated probability measure \mathbb{P}_Y) such that $E_0 = \mathbb{E}[\ell_{\delta}(Y,0)]$ is finite. Additional to convexity, assume that $c \mapsto \ell_{\delta}(y,c)$ is (i) coercive for \mathbb{P}_Y almost all $y \in \mathbb{R}$, i.e., $\lim_{c_n \to \pm \infty} \ell_{\delta}(y,c_n) = \infty$, and (ii) bounded from below, i.e., $\exists C > 0$, such that $\ell_{\delta}(y,c) \ge C \mathbb{P}_Y$ -a.s. Then also $c \mapsto \mathbb{E}[\ell_{\delta}(Y,c) - \ell_{\delta}(Y,0)]$ is coercive. To see this consider a sequence (c_n) such that $|c_n| \to \infty$ and define $Y_n := \ell_{\delta}(Y,c_n) - C$ to have $Y_n \ge 0 \mathbb{P}_Y$ -a.s. and $Y_n \to \infty$ due to the coercivity of ℓ_{δ} . A slight modification of the monotone convergence theorem, see Feinstein (2007), then implies $\lim_{n\to\infty} \mathbb{E}[\ell_{\delta}(Y,c_n) - \ell_{\delta}(Y,0)] = \lim_{n\to\infty} \mathbb{E}[\ell_{\delta}(Y,c_n) - C] + C - E_0 = \mathbb{E}[\lim_{n\to\infty} \ell_{\delta}(Y,c_n) - C] + C - E_0 = \infty$, showing that $c \mapsto \mathbb{E}[\ell_{\delta}(Y,c) - \ell_{\delta}(Y,0)]$ is coercive. The result is now applicable in the context of Proposition 2.9 if the necessary conditions apply for the choice of $Y = X_{D_{\tau}}$.

As is clear from the above result, convexity of the function $c \mapsto \ell_{\delta}(x, c)$ will be an important requirement when it comes to calculating generalized extremiles. In addition it also makes it transparant that interchanging integral and differentiation operators will be helpful. For any random variable X (not necessarily absolutely continuous) and any distribution function D_{τ} (not necessarily admitting a density) the next theorem (stating a type of Leibniz rule) is helpful.

Theorem 2.1 (see Klenke (2013), Theorem 6.28, p. 142). Denote μ the measure induced by $D_{\tau} \circ F_X$. Suppose that a loss function $\ell_{\delta}(x,c)$ satisfies the following properties.

- For every c, the map $x \mapsto \ell_{\delta}(x, c)$ is integrable (with respect to the measure μ);
- For μ -almost all x, the map $c \mapsto \ell_{\delta}(x,c)$ is differentiable with derivative $\ell'_{\delta}(x,c)$;
- There is an integrable function $h : \mathbb{R} \to (0, \infty)$ (with respect to the measure μ) such that $|\ell'_{\delta}(x, c)| \le h(x)$ for all c and μ -almost all x.

Then for all $c \in \mathbb{R}$ we have

$$\frac{\mathrm{d}}{\mathrm{d}c} \Big(\int_{-\infty}^{+\infty} \ell_{\delta}(x,c) \mathrm{d}D_{\tau}(F_X(x)) \Big) = \int_{-\infty}^{+\infty} \ell_{\delta}'(x,c) \mathrm{d}D_{\tau}(F_X(x))$$

For absolutely continuous X with density function f_X , and D_{τ} admitting a density d_{τ} , the adaptation of this theorem is as follows.

Theorem 2.2. Consider an absolutely continuous random variable X, and a cumulative distribution function $D_{\tau} \in \mathbb{D}$ with density d_{τ} . Suppose that a loss function $\ell_{\delta}(x, c)$ satisfies the following properties.

- For every c, the map $x \mapsto \ell_{\delta}(x,c)d_{\tau}(F_X(x))f_X(x)$ is integrable;
- For almost all x, the map $c \mapsto \ell_{\delta}(x, c)$ is differentiable with derivative $\ell'_{\delta}(x, c)$;
- There is an integrable function $h : \mathbb{R} \to (0, \infty)$ (with respect to the measure μ) such that $|\ell'_{\delta}(x, c)d_{\tau}(F_X(x))f_X(x)| \leq h(x)$ for all c and almost all x.

Then for all $c \in \mathbb{R}$ we have

$$\frac{\mathrm{d}}{\mathrm{d}c} \Big(\int_{-\infty}^{+\infty} \ell_{\delta}(x,c) d_{\tau}(F_X(x)) f_X(x) \mathrm{d}x \Big) = \int_{-\infty}^{+\infty} \ell_{\delta}'(x,c) d_{\tau}(F_X(x)) f_X(x) \mathrm{d}x.$$

In Tables 4 and 5 we return to the loss functions listed in respectively Tables 1 and 2, and now focus on the properties of convexity and differentiability of these loss functions.

	loss function	alternative view	convex	differentiability	derivative
		from $X_{D_{\tau}}$	in c	in c	with respect to c
1	x - c absolute value loss	$Median(X_{D_{\tau}})$	yes	yes, for $c \neq x$	$\ell_{\delta}'(x,c) = 1_{\{x \le c\}} - 1_{\{x > c\}}$
2	$ x-c ^p$ with $p > 0$ power p absolute loss	$\mathbb{E}[X_{D_{\tau}}]$ for $p = 2$	yes, if $p \ge 1$	depends on the value of p	
3	$\left \delta - 1_{\{x \le c\}}\right x - c $ quantile loss	δ th quantile of $X_{D_{\tau}}$	yes	yes, for $c \neq x$	$\ell_{\delta}'(x,c) = 1_{\{x \le c\}} - \delta$
4	$\left \delta - 1_{\{x \le c\}}\right x - c ^2$ expectile loss	δ th expectile of $X_{D_{\tau}}$	yes	yes, $\forall c$	$ \begin{aligned} \ell'_{\delta}(x,c) \\ &= -2\delta x-c - 2(x-c) 1_{\{x \le c\}} \end{aligned} $
5	$\ell_{\delta}(x,c) = \begin{cases} 0.5(x-c)^2 & \text{if } x-c \le \delta \\ \delta(x-c -0.5\delta) & \text{if } x-c > \delta \end{cases}$ Huber loss function	(*1)	yes	yes, for c such that $ x - c \neq \delta$	$\ell_{\delta}'(x,c) = -(x-c)1_{\{ x-c \le \delta\}} -\operatorname{sign}(x-c)\delta 1_{\{ x-c > \delta\}}$
6	$\ell_{\delta}(x,c) = (c-x)^2 e^{\delta x}$ Esscher loss	$\frac{\mathbb{E}[X_{D_{\tau}}e^{\delta X_{D_{\tau}}}]}{\mathbb{E}[e^{\delta X_{D_{\tau}}}]}$	yes	yes, $\forall c$	$\ell_{\delta}'(x,c) = 2(c-x)e^{\delta x}$

Table 4: Commonly used nonnegative loss functions and basic properties (convexity, differentiability, ...).

 $^{(\star 1)}: \text{ Value c for which } c = \frac{1}{\mathbb{E}[1_{\{|X_{D_{\tau}}-c| \le \delta\}}]} \Big(\mathbb{E}[X_{D_{\tau}} 1_{\{|X_{D_{\tau}}-c| \le \delta\}}] - \delta \mathbb{E}[1_{\{X_{D_{\tau}}-c \le -\delta\}}] + \delta \mathbb{E}[1_{\{X_{D_{\tau}}-c \ge \delta\}}] \Big).$

Table 5: Commonly used rea	al-valued loss functions and bas	sic properties (convexity,	differentiability,).
----------------------------	----------------------------------	----------------------------	----------------------

	loss function	alternative view	convex	differentiability	derivative
		from $X_{D_{\tau}}$	in c	in c	with respect to c
G1	$\ell_{\delta}(x,c) = -c(x^2 - x) + c^2/2$	$\mathbb{E}[(X_{D_{\tau}})^2 - X_{D_{\tau}}]$	yes	yes, for all $c \neq x$	$\ell_{\delta}'(x,c) = -(x^2 - x) + c$
G2	$\ell_{\delta}(x,c) = -c x-b ^{\delta} + c^2/2,$	$\mathbb{E}[X_{D_{\tau}} - b ^{\delta}]$	yes	yes, $\forall c$	$\ell_{\delta}'(x,c) = - x-b ^{\delta} + c$
	with $b \in \mathbb{R}$				
G3	$\ell_{\delta}(x,c) = 1_{\{c < x\}}(x-c) + cx$	value c for which $P(X_{D_{\tau}} \ge c) = \mathbb{E}[X_{D_{\tau}}]$	yes	yes, for all $c \neq x$	$\ell_\delta'(x,c) = -1_{\{c < x\}} + x$
G4	$\ell_{\delta}(x,c) = \frac{c^2}{2} - (1+\delta)cx$	$(1+\delta)\mathbb{E}[X_{D_{\tau}}]$ expected value premium principle	yes	yes, $\forall c$	$\ell_{\delta}'(x,c) = c - (1+\delta)x$

2.4 Examples

Complementary to the loss functions listed in Tables 1 and 2 we review here some loss functions that have been proposed in recent literature, illustrating as such the broad framework we consider. Some more loss functions are given in Section S1 in the Supplementary Material (non exhaustive list).

2.4.1 Nonnegative valued loss functions

Adaptive quantile loss function for censoring

In the context of quantile estimation under right random censoring, De Backer et al. (2019) established an approach based on considering a loss function that adapts to the cumulative distribution function F_C of the censoring variable C:

$$\ell_{\delta}(x,c) = \left|\delta - \mathbb{1}_{\{x \le c\}}\right| |x-c| - (1-\delta) \int_{0}^{c} F_{C}(s) \mathrm{d}s.$$
(12)

Note that the mapping $c \mapsto \ell_{\delta}(x, c)$ is in general not convex, nor is it monotone. In case of no censoring, i.e. when $P\{C < \infty\} = 0$, the adapted loss function reduces to the usual quantile loss function.

M-quantile loss

For a function $\psi : \mathbb{R} \to [0, +\infty)$, consider the loss function

$$\ell_{\delta}(x,c) = \delta\psi(x-c)\mathbf{1}_{\{x>c\}} + (1-\delta)\psi(x-c)\mathbf{1}_{\{x\le c\}}.$$

This is the M-quantile loss function. Taking $\psi(u) = |u|^p$ leads to the power p absolute loss function, also called L_p -quantiles as defined in Chen (1996). See also Jiang et al. (2021). Obviously, the qualitative properties of $\ell_{\delta}(x, c)$ depend on the qualitative properties of the function ψ .

Generalized quantile loss

An extension of the M-quantiles are obtained by involving two different functions ψ_1 and ψ_2 . Namely consider $\psi_1, \psi_2 : [0, +\infty) \to [0, +\infty)$, convex and strictly increasing functions satisfying $\psi_j(0) = 0$ and $\psi_j(1) = 1$ for j = 1, 2. The generalized quantile loss function is then

$$\ell_{\delta}(x,c) = \delta\psi_1(x-c)\mathbf{1}_{\{x>c\}} + (1-\delta)\psi_2(x-c)\mathbf{1}_{\{x\le c\}}$$

leading to the δ th generalized quantile of a random variable. See Bellini et al. (2014). The qualitative properties of the generalized quantile loss depend on these of the functions ψ_1 and ψ_2 .

In Mao and Cai (2018), the authors further generalized this class by using rank-dependent expected utility (RDEU) theory. This corresponding class of generalized quantiles based on RDEU theory is given by

$$\underset{c \in \mathbb{R}}{\operatorname{arg\,min}} \left\{ \delta \int_{c}^{+\infty} \phi_1(x-c) dh_1(F_X(x)) + (1-\delta) \int_{-\infty}^{c} \phi_2(c-x) dh_2(F_X(x)) \right\}.$$
(13)

The functions h_1, h_2 are two distortion functions on [0, 1], which means they are right-continuous and increasing with $h_j(0) = 0$ and $h_j(1) = 1$ for j = 1, 2, with no jumps at 0 and 1. Furthermore, ϕ_1 and ϕ_2 are nondegenerate increasing convex functions on $[0, \infty)$. When $h_1 = h_2 := D_{\tau}$ we can describe (part of) this class using the generalized extremile framework. Indeed, to do so, we have to take

$$D_{\tau} = h_1 = h_2$$
 and $\ell_{\delta}(x, c) = \delta \phi_1((x - c)_+) + (1 - \delta)\phi_2((c - x)_-).$

Here we used the notations: $x_{+} = \max\{x, 0\}$ and $x_{-} = -\min\{x, 0\}$.

Generalized shortfall loss

In Mao and Cai (2018) and Mao et al. (2023), the authors study generalized shortfall risk measures. These are obtained by replacing ϕ_1, ϕ_2 with their derivatives ϕ'_1, ϕ'_2 in (13). Just as before, part of these generalized shortfall risk measures can be described in our generalized extremile framework when $h_1 = h_2 := D_{\tau}$.

Loss function for trimmed mean

The Hampel family of functions (see Hampel et al. (1986)) is defined as

$$\ell(x,c) = \begin{cases} \frac{1}{2}(x-c)^2 & \text{if } |x-c| < a\\ a(x-c-a/2) & \text{if } a \le |x-c| < b\\ \frac{a(x-c-d)^2}{2(b-d)} + a\frac{(b+d-a)}{2} & \text{if } b \le |x-c| < d\\ \frac{1}{2}a(b+d-a) & \text{if } |x-c| \ge d, \end{cases}$$

where the function ℓ depends on parameters a, b and d, with 0 < a < b < d. This is a non-convex function.

A limiting case of this family is obtained by letting a, b and d taking the limiting value $\delta > 0$, leading to the loss function (see p. 79 in Huber (1964))

$$\ell_{\delta}(x,c) = \begin{cases} (x-c)^2 & \text{if } |x-c| < \delta\\ \delta^2 & \text{if } |x-c| \ge \delta, \end{cases}$$

appearing in the context of trimmed means. Note that the function $c \mapsto \ell_{\delta}(x, c)$ is quadratic in c around x, but attributes always the same constant value (δ^2) when c is such that $|x-c| \geq \delta$. Consequently the function $c \mapsto \ell_{\delta}(x, c)$ is not convex.

2.4.2 Real-valued loss functions

Various functionals involving moments

Let $I \subset \mathbb{R}$ be an interval. Consider $r: I \to \mathbb{R}$ and $s: I \to (0, +\infty)$ measurable functions. Let ϕ be a strictly convex function with subgradient ϕ' . Let $X_{D_{\tau}}$ be a random variable supported on I such that $\mathbb{E}[r(X_{D_{\tau}})]$, $\mathbb{E}[s(X_{D_{\tau}})]$, $\mathbb{E}[s(X_{D_{\tau}})\phi'(X_{D_{\tau}})]$, $\mathbb{E}[s(X_{D_{\tau}})\phi'(X_{D_{\tau}})]$ and $\mathbb{E}[X_{D_{\tau}}s(X_{D_{\tau}})\phi'(X_{D_{\tau}})]$ exist and are finite. Consider the loss function

$$\ell(x,c) = s(x)(\phi(x) - \phi(c)) - \phi'(c)(r(x) - cs(x)) + \phi'(x)(r(x) - xs(x)).$$

The corresponding generalized extremile equals

$$\frac{\mathbb{E}[r(X_{D_{\tau}})]}{\mathbb{E}[s(X_{D_{\tau}})]}.$$

We refer to Gneiting (see e.g. Theorem 8 on p. 754 in Gneiting (2011)) for an in-depth discussion.

Taking $r(x) = x^2$, s(x) = x and $\phi(x) = x^2$ leads to the special case of

$$\frac{\mathbb{E}[(X_{D_{\tau}})^2]}{\mathbb{E}[X_{D_{\tau}}]} = \frac{\operatorname{var}(X_{D_{\tau}})}{\mathbb{E}[X_{D_{\tau}}]} + \mathbb{E}[X_{D_{\tau}}].$$

In this special case the loss function is $\ell(x,c) = x(c-x)^2$ (see also p. 83 in Heilmann (1989)). This is a convex function in c for x > 0, and the derivative of $c \mapsto \ell(x,c)$ exists for every x and is given by $\ell'_{\delta}(x,c) = -2x(x-c)$.

Consider $w : [0, +\infty) \to [0, +\infty)$; and take r(x) = xw(x) and s(x) = w(x). The interpretation of the resulting generalized extremile

$$\frac{\mathbb{E}[X_{D_{\tau}}w(X_{D_{\tau}})]}{\mathbb{E}[w(X_{D_{\tau}})]},$$

for different weighting functions w is discussed in Furman and Zitikis (2009).

2.5 Square loss and distortion risk measures

A special subclass of functionals of generalized extremiles is obtained when focussing on the square loss $\ell_{\delta}(x,c) = (x-c)^2$. Indeed, as already pointed out in Section 1, we know that $e_{\tau,\delta}(X; D_{\tau}, \ell_{\delta}) = \mathbb{E}[X_{D_{\tau}}]$ where $X_{D_{\tau}}$ is distributed with cumulative distribution function $D_{\tau} \circ F_X$. This implies that

$$e_{\tau}(X; D_{\tau}) := e_{\tau}(X, D_{\tau}, (x-c)^2) = \int_{-\infty}^0 [g(1 - F_X(y)) - 1] \mathrm{d}y + \int_0^{+\infty} g(1 - F_X(y)) \mathrm{d}y,$$
(14)

where $g(y) = 1 - D_{\tau}(1-y) = \widetilde{D}_{\tau}(y)$. An expression as in (14), with $g : [0,1] \to [0,1]$, a non-decreasing function and g(0) = 0 and g(1) = 1, is termed a distortion risk of X. For this distortion risk to be a coherent

risk measure (see for example Wang (1996) and Artzner et al. (1999)) one needs to require in addition that gis a concave function. See, for example, Wang et al. (1997) and ?. Note that generalized extremiles, in case of square loss function, can be seen as a distortion risk measure with distortion function $1 - D_{\tau}(1-y)$. This implies that

$$D_{\tau}(y) = 1 - g(1 - y).$$

Note that concavity of g is equivalent with convexity of D_{τ} . Therefore not every coherent distortion risk measure is necessarily part of our class. If the function g is differentiable then $d_{\tau}(u) = g'(1-u)$. In summary, the class of generalized extremiles contains part of the distortion risk measures, but it also contains nondistortion risk measures, for example, expectiles. Table 3 lists several distortion risk measures that can be seen as part of our general class of functionals.

3 Estimation

Based on an i.i.d. sample X_1, \ldots, X_n from X, with unknown distribution function F_X , the aim is to estimate the generalized extremile $e_{\tau,\delta}(X; D_{\tau}, \ell_{\delta})$ defined in Definition 2.3, and this for a general pair $(D_{\tau}, \ell_{\delta})$. We firstly focus on the setting of a square loss function, but with general D_{τ} ; and secondly treat the setting of a general pair $(D_{\tau}, \ell_{\delta})$. The reason is that in the former setting estimation of the generalized extremile is simpler, and subsequently establishing (asymptotic) properties for it is somewhat less involved.

3.1Square loss and general distribution function D_{τ}

As discussed in Section 2.5 in case of square loss the generalized extremile reduces to

$$e_{\tau}(X; D_{\tau}) = \mathbb{E}[X_{D_{\tau}}] = \int_{0}^{1} F_{X}^{-1}(u) \mathrm{d}D_{\tau}(u).$$
 (15)

An estimator of $e_{\tau}(X; D_{\tau})$ (and hence of the corresponding distortion risk) can be easily derived from (15). Denote by $X_{k:n}$ the kth order statistic in the random sample X_1, \ldots, X_n of size n. Let $F_n(x) =$ $(n+1)^{-1}\sum_{i=1}^{n} 1_{\{X_i \leq x\}}$ be the empirical cumulative distribution function (with factor 1/(n+1) instead of 1/n), and denote by $F_n^{-1}(p)$ the corresponding empirical quantile function, i.e. for $p \in (0,1)$, $F_n^{-1}(p) = X_{k:n}$, where k is chosen such that $(k-1)/(n+1) . A plug-in type of estimator for <math>e_{\tau}(X; D_{\tau})$ is then

$$\hat{e}_{\tau,n}^{\text{L}} = \sum_{k=1}^{n} \left(D_{\tau}(k/(n+1)) - D_{\tau}((k-1)/(n+1)) \right) X_{k:n} := \frac{1}{n+1} \sum_{k=1}^{n} w_{k,n} X_{k:n},$$

where it is thus readily seen that $\hat{e}_{\tau,n}^{L}$ is proportional (with factor n/(n+1)) to an L-statistic with weights $w_{k,n} = (n+1) \left(D_{\tau}(k/(n+1)) - D_{\tau}((k-1)/(n+1)) \right).$ A second estimator, denoted $\hat{e}_{\tau,n}^{\text{LM}}$, relies on the fact that in case of square loss we have

$$e_{\tau}(X; D_{\tau}) = \mathbb{E}[Xd_{\tau}(F_X(X))],$$

leading to the estimator

$$\widehat{e}_{\tau,n}^{\text{LM}} = \frac{1}{n} \sum_{i=1}^{n} d_{\tau} \left(\frac{i}{n+1} \right) X_{i:n}.$$

A third estimator is obtained by solving the empirical minimization problem. That is by solving

$$\underset{c \in \mathbb{R}}{\operatorname{arg\,min}} \ \frac{1}{n} \sum_{i=1}^{n} d_{\tau} \left(\frac{i}{n+1} \right) \left((X_{i:n} - c)^2 - X_{i:n}^2 \right) = \underset{c \in \mathbb{R}}{\operatorname{arg\,min}} \ \frac{1}{n} \sum_{i=1}^{n} d_{\tau} \left(\frac{i}{n+1} \right) \left(-2cX_{i:n} + c^2 \right).$$

Differentiating the objective function with respect to c and equating this to zero gives

$$\frac{1}{n}\sum_{i=1}^{n}d_{\tau}\left(\frac{i}{n+1}\right)\left(-2X_{i:n}+2c\right) = 0 \quad \Longleftrightarrow \quad c = \frac{\sum_{i=1}^{n}d_{\tau}\left(\frac{i}{n+1}\right)X_{i:n}}{\sum_{i=1}^{n}d_{\tau}\left(\frac{i}{n+1}\right)}.$$

We thus obtain a new M-type estimator

$$\widehat{e}_{\boldsymbol{\tau},n}^{\mathrm{M}} = \frac{\sum_{i=1}^{n} d_{\boldsymbol{\tau}} \left(\frac{i}{n+1}\right) X_{i:n}}{\sum_{i=1}^{n} d_{\boldsymbol{\tau}} \left(\frac{i}{n+1}\right)} = \frac{\widehat{e}_{\boldsymbol{\tau},n}^{\mathrm{LM}}}{\frac{1}{n} \sum_{i=1}^{n} d_{\boldsymbol{\tau}} \left(\frac{i}{n+1}\right)}.$$

Note that, since we work with the empirical cumulative distribution function rescaled with the factor 1/(n+1), which takes values between 1/(n+1) and n/(n+1), when evaluated in the observations X_1, \ldots, X_n , we avoid evaluation of the density d_{τ} in the endpoints 0 and 1.

All the above three estimators are consistent and have the same (first order) asymptotic distribution. The proofs of the results stated in this section are given in Appendix B.1.

Theorem 3.1. Given is a fixed index τ . Assume that D_{τ} is differentiable with density d_{τ} . Let $\hat{e}_{\tau,n}$ be any of the two estimators $\hat{e}_{\tau,n}^{LM}$ or $\hat{e}_{\tau,n}^{M}$.

(i) [Consistency] Assume $\mathbb{E}[|X|^{\kappa}] < \infty$ for some $\kappa > 1$. Let d_{τ} be continuous almost everywhere. If for some $0 < M < \infty$

$$|d_{\tau}(t)| \le M[t(1-t)]^{-1+1/\kappa+\gamma}$$
 for $t \in (0,1)$

for some $\gamma > 0$, then $\hat{e}_{\tau,n} \xrightarrow{a.s.} e_{\tau}(X; D_{\tau})$ as $n \to \infty$. If in addition d_{τ} is Lipschitz continuous or bounded (uniformly) on (0,1) then $\hat{e}_{\tau,n}^{L} \xrightarrow{a.s.} e_{\tau}(X; D_{\tau})$ as $n \to \infty$

(ii) [Asymptotic normality result] Assume $\mathbb{E}[|X|^{\kappa}] < \infty$ for some $\kappa > 2$. Suppose d'_{τ} exists and is continuous on (0,1). Furthermore, suppose there exists some $\gamma > 0$ such that

$$|d_{\tau}(t)| \le M[t(1-t)]^{-1/2+1/\kappa+\gamma}$$
 for $t \in (0,1)$

and

$$|d'_{\tau}(t)| \le M[t(1-t)]^{-3/2+1/\kappa+\gamma} \quad for \ t \in (0,1)$$

Then $\sqrt{n}(\widehat{e}_{\tau,n} - e_{\tau}(X; D_{\tau})) \xrightarrow{d} \mathcal{N}(0; \sigma_{\tau}^2)$ as $n \to \infty$ where

$$\sigma_{\tau}^2 = \int_{-\infty}^{\infty} \int_{-\infty}^{\infty} (F_X(\min(s,t)) - F_X(s)F_X(t))d_{\tau}(F_X(s))d_{\tau}(F_X(t))dsdt.$$
(16)

If in addition d_{τ} is Lipschitz continuous or bounded (uniformly) then $\sqrt{n}(\widehat{e}_{\tau,n}^{\ L} - e_{\tau}(X; D_{\tau})) \xrightarrow{d} \mathcal{N}(0; \sigma_{\tau}^2)$ as $n \to \infty$.

When d_{τ} is bounded, we obtain the almost sure convergence for any random variable X with a finite absolute κ th moment (for some $\kappa > 1$). In particular, when $D_{\tau}(u) = K_{\tau}(u)$, that is the case of extremiles, we obtain the same result as in Theorem 1(i) on p. 1370 of Daouia et al. (2019). In the case of extremiles, also the function $|d'_{\tau}(t)|t(1-t)$ is bounded. Hence, also the asymptotic normality result in Theorem 1(ii) on p. 1370 of Daouia et al. (2019) is included as a special case of Theorem 3.1 in our more general framework.

3.2 General loss functions and distribution functions

We now turn to the general setting of any pair $(D_{\tau}, \ell_{\delta})$. From now on we assume that X is an absolutely continuous random variable, i.e., F_X has an associated density function f_X . We only consider loss functions $\ell_{\delta}(x, c)$ for which $c \mapsto \ell_{\delta}(x, c)$ is convex for every x. By Proposition 2.9 we know that solving the minimization problem is equivalent to finding a value c for which

$$\frac{\mathrm{d}}{\mathrm{d}c} \Big(\int_{-\infty}^{+\infty} \ell_{\delta}(x,c) \mathrm{d}D_{\tau}(F_X(x)) \Big) = 0.$$

Since X is an absolutely continuous random variable, Theorem 2.2 then ensures the right-hand side equals

$$\frac{\mathrm{d}}{\mathrm{d}c} \Big(\int_{-\infty}^{+\infty} \ell_{\delta}(x,c) d_{\tau}(F_X(x)) f_X(x) \mathrm{d}x \Big) = \int_{-\infty}^{+\infty} \ell_{\delta}'(x,c) d_{\tau}(F_X(x)) f_X(x) \mathrm{d}x$$

We are now in the setting of an M-functional problem: finding a value c such that

$$\lambda_F(c) := \int_{-\infty}^{+\infty} d_{\tau}(F_X(x))\ell'_{\delta}(x,c)f_X(x)\mathrm{d}x = 0.$$

Given a random sample X_1, \ldots, X_n from X, the M-estimator is defined as the solution T_n to

$$\lambda_{F,n}(c) := \frac{1}{n} \sum_{i=1}^{n} d_{\tau}(F_X(X_i)) \ell_{\delta}'(X_i, c) = 0.$$

However, the appearance of F_X leads to an extra complication. Since F_X is unknown we replace it by a consistent estimator \hat{F}_n for it, for example, by its empirical version $F_n(x) = (n+1)^{-1} \sum_{i=1}^n \mathbb{1}_{\{X_i \leq x\}}$. The estimator T_n^* is then defined as the value c for which

$$\lambda_{\widehat{F}_n}^*(c) := \frac{1}{n} \sum_{i=1}^n d_{\tau}(\widehat{F}_n(X_i)) \ell_{\delta}'(X_i, c) = 0.$$

If there is no such value c, then we define T_n^* as the value minimizing $|\lambda_{\widehat{F}_n}^*(c)|$. If, in practice, there are multiple values of c for which $\lambda_{\widehat{F}}^*(c) = 0$, we take the smallest of them.

In what follows we establish the consistency and the asymptotic normality of the estimator T_n^* . Before stating the results, we introduce some assumptions, needed in various parts of the theoretical results.

(A1) 1. X is an absolutely continuous random variable;

- 2. $\lambda_F(c)$ is finite for every c and has a unique root t_0 ;
- 3. $c \mapsto \ell_{\delta}(x, c)$ is convex for every x;
- 4. $x \mapsto \ell'_{\delta}(x,c)$ is measurable for every c.
- (A2) $\mathbb{E}[|\ell'_{\delta}(X,c)|] < \infty.$
- (A3) There exist functions h_1, h_2 with $x \mapsto h_j(x, c)$ non-decreasing and left continuous for j = 1, 2 such that $\ell'_{\delta}(x, c) = h_1(x, c) h_2(x, c)$ for every c and x.
- (A4) There exists an r > 0, such that $\mathbb{E}[|h_j(X,c)|^r] < \infty$ for j = 1, 2 with h_j from (A3).
- (A5) There exist constants $M, \gamma > 0$ such that $|d_{\tau}(t)| \leq M[t(1-t)]^{-1+1/r+\gamma}$ with r from (A4).
- (A6) d_{τ} has a continuous derivative on (0, 1). Furthermore, with r from (A4) there exist $M, \gamma > 0$ such that $|d_{\tau}(t)| \leq M[t(1-t)]^{-1/2+1/r+\gamma}$ and $|d'_{\tau}(t)| \leq M[t(1-t)]^{-3/2+1/r+\gamma}$.
- (A7) d_{τ} is continuous except at possibly a finite number of points.
- (A8) 1. d_{τ} is bounded on [0, 1];

2. d_{τ} is locally uniformly continuous except at a finite number of points.

- (A9) $\lambda_F(c)$ is differentiable at t_0 with derivative $\lambda'_F(t_0) \neq 0$.
- (A10) For any sequence $\omega_n \to 0$ as $n \to \infty$

$$\sup_{|c-t_0| \le \omega_n} \frac{\sqrt{n} |\lambda_{\widehat{F}_n}^*(c) - \lambda_{\widehat{F}_n}^*(t_0) - \lambda_F(c)|}{1 + \sqrt{n} |c - t_0|} \xrightarrow{\mathbf{P}} 0.$$

Throughout this section we assume the existence (i.e. finiteness), as well as uniqueness, of the target quantity of interest $e_{\tau,\delta}(X; D_{\tau}, \ell_{\delta})$ (also shortly denoted as t_0).

Appendix B.2 contains the proofs of the results stated in the various lemmas in this section. Lemma 3.1 expresses the consistency of T_n^* when using a general estimator \hat{F}_n of F_X , satisfying some condition. Note that this lemma requires the Lipschitz continuity of d_{τ} which might be a quite restrictive condition. For this reason, we also prove the consistency of T_n^* , when using as an estimator for F_X the empirical distribution function. This then allows to show consistency under weaker conditions on d_{τ} . See Lemma 3.2.

Lemma 3.1. Suppose Assumption (A1) and Assumption (A2) hold. Furthermore, assume that d_{τ} is Lipschitz continuous. Then for any estimator \hat{F}_n of F_X for which $\sup_{x \in \mathbb{R}} |\hat{F}_n(x) - F_X(x)| \xrightarrow{a.s.} 0$ as $n \to \infty$, we have that $T_n^* \xrightarrow{a.s.} e_{\tau,\delta}(X; D_{\tau}, \ell_{\delta})$ as $n \to \infty$.

Remark 3.1. (i) Suppose in addition to the assumptions of Lemma 3.1 that $\ell'_{\delta}(x,c)$ is continuous in c in a neighborhood of $e_{\tau,\delta}(X; D_{\tau}, \ell_{\delta})$, for every x. Then $\lambda^*_{\widehat{F}_{\tau}}$ has a root and this root is equal to T^*_n .

(ii) The requirement on the nonparametric estimator \widehat{F}_n for F_X is satisfied by the usual empirical distribution function (or its rescaled version F_n). Indeed, this is expressed by the Glivenko-Cantelli theorem (see p. 62 in Serfling (1980)).

In Lemma 3.2, and in all subsequent results, we work with the estimator $\hat{F}_n(x) := F_n(x) = (n + 1)^{-1} \sum_{i=1}^n \mathbb{1}_{\{X_i \leq x\}}$. This allows us to weaken the assumption on the density d_{τ} .

Lemma 3.2. Suppose Assumptions (A1), (A3), (A4), (A5) and (A7) hold, then $T_n^* \xrightarrow{a.s.} e_{\tau,\delta}(X; D_{\tau}, \ell_{\delta})$ as $n \to \infty$.

We next turn to establishing an asymptotic normality result for the estimator T_n^* . We therefore first prove the asymptotic normality of $\lambda_{F_n}^*(t_0)$. In Lemma 3.3 this is done under, among others, the assumption that the density d_{τ} has a continuous derivative. In Lemma 3.4 this assumption is relaxed. To ease calculations in practice, we provide two equivalent expressions for the asymptotic variance in Lemma 3.3 (and subsequently Lemma 3.4).

Lemma 3.3. Suppose Assumptions (A1), (A3), (A4) and (A6) are satisfied. Then $\sqrt{n\lambda_{F_n}^*}(t_0) \xrightarrow{a} \mathcal{N}(0; \sigma_{t_0}^2)$ as $n \to \infty$, where

$$\sigma_{t_0}^2 = \int_{-\infty}^{+\infty} \int_{-\infty}^{+\infty} [F_X(\min\{x, y\}) - F_X(x)F_X(y)] \cdot d_{\tau}(F_X(x))d_{\tau}(F_X(y))d\ell_{\delta}'(x, t_0)d\ell_{\delta}'(y, t_0)$$
(17)
$$= \sum_{i,j \in \{1,2\}} (-1)^{i+j} \int_{-\infty}^{+\infty} \int_{-\infty}^{+\infty} [\min\{F_{h_i(X,t_0)}(x), F_{h_j(X,t_0)}(y)\} - F_{h_i(X,t_0)}(x)F_{h_j(X,t_0)}(y)]$$
$$\cdot d_{\tau}(F_{h_i(X,t_0)}(x))d_{\tau}(F_{h_j(X,t_0)}(y))dxdy.$$
(18)

As Lemma 3.3 does not allow for a discontinuous density d_{τ} , it does not cover the case for D_{τ} corresponding to expected shortfall (entry number 5 in Table 3). The following result covers this specific case.

Lemma 3.4. Suppose Assumptions (A1), (A3), (A4) with r > 2 and (A8) are satisfied. Then $\sqrt{n\lambda_{F_n}^*}(t_0) \xrightarrow{d} \mathcal{N}(0; \sigma_{t_0}^2)$ as $n \to \infty$.

We can now state (and prove) the asymptotic normality result for T_n^* .

Theorem 3.2. Suppose that in addition to Assumptions (A1), (A3), (A9) and (A10) one of the following sets of assumptions is satisfied

• (A4) and (A6)

```
or
```

• (A4) with r > 2 and (A8).

Then $\sqrt{n}(T_n^* - t_0) \xrightarrow{d} \mathcal{N}\left(0; \frac{\sigma_{t_0}^2}{[\lambda_F'(t_0)]^2}\right)$ as $n \to \infty$, with $\sigma_{t_0}^2$ as in (17) (or (18)) in Lemma 3.3.

Proof. This follows by Theorem 7.2 on p. 2186 in Newey and McFadden (1986). See also Theorem 3.3 on p. 1040 in Pakes and Pollard (1989). Both references state the assumption (using our notations)

$$(\lambda_{F_n}^*(T_n^*))^2 \le \inf_{c \in \mathbb{R}} \left(\lambda_{F_n}^*(c)\right)^2 + o_P(n^{-1}).$$

By definition of T_n^* this is always satisfied.

Remark 3.2. (i) Assumption (A10) is a kind of equicontinuity assumption. In Section S2 of the Supplementary Material it is shown that this assumption is satisfied for several loss functions, among which the square loss, the Esscher loss (entry number 6 in Table 1), and the loss function with entry G2 in Table 2. (ii) In Section 3.1 we established an asymptotic normality result for the considered estimators, in the specific setting of square loss ($\ell_{\delta}(x,c) = (x-c)^2$). See Theorem 3.1. Theorem 3.2 on the other hand is for general loss functions. It is easily seen that in case of square loss the expression for the asymptotic variance in (18) reduces to that in (16). Indeed, note that for the square loss function: $\ell'_{\delta}(x,c) = -2(x-c)$ and $\lambda'_F(c) = -2$. A simple substitution into (18) leads to (16). A setting with square loss was also considered in Jones and Zitikis (2003). Although the authors consider another estimator, the asymptotic variances coincide. Since Jones and Zitikis (2003) (see pp. 49–50) also discuss a consistent estimator for the asymptotic variance, this estimator can also be used in our context.

3.3 Applications of the asymptotic normality result

The asymptotic normality results established in Theorem 3.1(ii) and Theorem 3.2 allow, for example, to create asymptotic (pointwise) confidence intervals for the generalized extremile $e_{\tau,\delta}(X; D_{\tau}, \ell_{\delta})$.

In this section, we apply Theorem 3.2 for various loss functions, establishing as such results on the corresponding estimator T_n^* for the generalized extremile $e_{\tau,\delta}(X; D_{\tau}, \ell_{\delta})$ under study. In each of the illustrative examples, we focus on the asymptotic normality result and in particular the expression for the asymptotic variance.

We start by looking into the two loss functions encountered when estimating quantiles. Recall from Section 1 that quantiles of X can be obtained using at least two different pairs $(D_{\tau}, \ell_{\delta})$.

approach 1:
$$D_{\tau}(u) = u$$
 and $\ell_{\delta}(x,c) = |\delta - 1_{\{x < c\}}| |x - c|$ (19)

approach 2:
$$D_{\tau}(u) = K_{\tau}(u)$$
 in (9) and $\ell_{\delta}(x,c) = |x-c|,$ (20)

where in approach 2, one takes $\tau = \delta$ to obtain the δ th quantile of X.

In Corollary 3.1 we consider an absolute value loss function, whereas in Corollary 3.2 we apply Theorem 3.2 with the loss function $\ell_{\delta}(x,c) = |\delta - 1_{\{x \leq c\}}| |x - c|$. Before stating the first corollary we make an important remark.

Remark 3.3. Consider the absolute value loss $\ell_{\delta}(x,c) = |x-c|$. The derivative with respect to c of this function is not defined in the point c = x. In order for $x \mapsto \ell'_{\delta}(x,c)$ to be left continuous (see Assumption (A3)), we will choose ℓ'_{δ} to be the right-hand side derivative. In the specific case of the absolute value loss, this means $\ell'_{\delta}(x,c) = 1_{\{x \leq c\}} - 1_{\{x > c\}}$. This choice for the right-hand side derivative is justified since we are integrating with respect to x. Meaning that the integrand is uniquely defined almost everywhere.

Corollary 3.1. Consider the absolute value loss function $\ell_{\delta}(x, c) = |x - c|$. Consider a random variable X and a cumulative distribution function D_{τ} such that the assumptions of Theorem 3.2 are satisfied. Then the asymptotic variance reduces to

$$\frac{Median(D_{\tau})(1 - Median(D_{\tau}))}{\left[f_X\left(Median(X_{D_{\tau}})\right)\right]^2},\tag{21}$$

where $Median(D_{\tau})$ denotes the median of a random variable with cumulative distribution function D_{τ} .

Proof. We have $\ell'_{\delta}(x,c) = 1_{\{x \leq c\}} - 1_{\{x > c\}}$, with thus $x \mapsto \ell'_{\delta}(x,c)$ non-increasing. This means we can take $h_1(x,c) = 0$ and $h_2(x,c) = -\ell'_{\delta}(x,c)$ for Assumption (A3). When integrating a function, say k(s), with respect to this measure, we get

$$\int_{\mathbb{R}} k(s) \mathrm{d}\ell'_{\delta}(s,t_0) = -2k(t_0).$$

This implies $\sigma_{t_0}^2 = 4[F_X(t_0) - F_X^2(t_0)][d_{\tau}(F_X(t_0))]^2$. Further, we have that

$$\lambda_F(c) = \int_{-\infty}^c d_{\tau}(F_X(x)) f_X(x) \mathrm{d}x - \int_c^{+\infty} d_{\tau}(F_X(x)) f_X(x) \mathrm{d}x = P\{X_{D_{\tau}} \le c\} - P\{X_{D_{\tau}} > c\} = 2D_{\tau}(F_X(c)) - 1$$

from which it follows that $t_0 = \text{Median}(X_{D_{\tau}})$, and also $F_X(t_0) = \text{Median}(D_{\tau})$.

Furthermore $\lambda'_F(c) = 2f_X(c)d_{\tau}(F_X(c))$. In conclusion, $\sigma_{t_0}^2/[\lambda'_F(t_0)]^2$ leads to expression (21).

Remark 3.4. When taking $D_{\tau}(u) = K_{\tau}(u)$, expression (21) leads to the asymptotic variance for the quantile estimator, obtained via approach 2 (see (20)). It is easily seen from (9) that $Median(K_{\tau}) = \tau$ and $Median(X_{D_{\tau}}) = q_{\tau}(X)$ the τ th order quantile of X. Hence for the setting of approach 2 in (20), expression (21) reduces to

$$\frac{\tau(1-\tau)}{\left[f_X\left(q_\tau(X)\right)\right]^2},\tag{22}$$

which is the well-known asymptotic variance for the empirical quantile estimator (see p. 77 in Serfling (1980)).

We next apply Theorem 3.2 for the loss function $\ell_{\delta}(x,c) = |\delta - 1_{\{x \le c\}}| |x - c|$, leading to the statement in Corollary 3.2.

Corollary 3.2. Consider the quantile loss function $\ell_{\delta}(x,c) = |\delta - 1_{\{x \leq c\}}| |x-c|$ (with $\delta \in (0,1)$). Consider a random variable X and a cumulative distribution function D_{τ} such that the assumptions of Theorem 3.2 are satisfied. Then the asymptotic variance reduces to

$$\frac{F_X(q_\delta(X_{D_\tau}))\left[1 - F_X(q_\delta(X_{D_\tau}))\right]}{\left[f_X(q_\delta(X_{D_\tau}))\right]^2}.$$
(23)

Proof. We have $\ell'_{\delta}(x,c) = 1_{\{x \leq c\}} - \delta$ (see also Table 4), with $x \mapsto \ell'_{\delta}(x,c)$ non-increasing. This means we can take $h_1(x,c) = 0$ and $h_2(x,c) = -\ell'_{\delta}(x,c)$ for Assumption (A3). If we integrate with respect to this measure then

$$\int k(s) \mathrm{d}\ell'_{\delta}(s, t_0) = -k(t_0)$$

For this reason $\sigma_{t_0}^2 = [F_X(t_0) - F_X^2(t_0)][d_{\tau}(F_X(t_0))]^2$. Furthermore,

$$\lambda_F(c) = \int_{-\infty}^c d_{\tau}(F_X(x)) f_X(x) \mathrm{d}x - \delta = P\left\{X_{D_{\tau}} \le c\right\} - \delta_{\tau}$$

leading to $t_0 = q_\delta(X_{D_\tau})$, the δ th quantile of the random variable X_{D_τ} . Moreover, $\lambda'_F(t_0) = d_\tau(F_X(t_0))f_X(t_0)$. This concludes the proof.

Remark 3.5. When estimating a quantile, via approach 1 (see (19)), we take $D_{\tau}(u) = u$, and hence $X_{D_{\tau}} = X$, and expression (23) reduces to

$$\frac{\delta(1-\delta)}{\left[f_X(q_\delta(X))\right]^2},$$

corresponding to (22) (where herein $\tau = \delta$).

The asymptotic variance stated in Corollary 3.2 can be estimated by

$$\frac{[F_n(T_n^*) - (F_n(T_n^*))^2]}{\left[\hat{f}_X(T_n^*)\right]^2},$$
(24)

where F_n is the empirical cumulative distribution and \hat{f}_X a kernel density estimator.

Corollary 3.3 results from applying Theorem 3.2 with the loss function $\ell_{\delta}(x,c) = |\delta - 1_{\{x \le c\}}| |x - c|^2$, i.e. the expectile loss function (entry number 4 in Table 1).

Corollary 3.3. Consider the loss function $\ell_{\delta}(x,c) = |\delta - 1_{\{x \leq c\}}| |x - c|^2$ (with $\delta \in (0,1)$), corresponding to expectiles. Consider a random variable X and a cumulative distribution function D_{τ} such that the assumptions of Theorem 3.2 are satisfied. Then the asymptotic variance reduces to $\sigma_E^2 = N_E/D_E$, where

$$\begin{split} N_E &= \int_{-\infty}^{+\infty} (-2\delta 1_{\{y>t_0\}} + (2\delta - 2)1_{\{yt_0\}} + (2\delta - 2)1_{\{x$$

Proof. We have $\ell'_{\delta}(x,c) = -2\delta|x-c| - 2(x-c)\mathbf{1}_{\{x \leq c\}}$, for which $x \mapsto \ell'_{\delta}(x,c)$ is non-increasing. This means we can take $h_1(x,c) = 0$ and $h_2(x,c) = -\ell'_{\delta}(x,c)$ for Assumption (A3). If we integrate with respect to this measure, then we obtain

$$\int_{a}^{b} g(x) \mathrm{d}\ell'_{\delta}(x,c) = \int_{a}^{b} (-2\delta 1_{\{x > c\}} + (2\delta - 2) 1_{\{x < c\}}) g(x) \mathrm{d}x.$$

This explains the factors in the numerator. By expanding the factors we obtain the second expression for the numerator N_E . Here we take into account that by changing the order of integration

$$4\delta(\delta-1)\int_{t_0}^{+\infty}\int_{-\infty}^{t_0} [F_X(\min\{x,y\}) - F_X(x)F_X(y)]d_{\tau}(F_X(x))d_{\tau}(F_X(y))dxdy$$

= $4\delta(\delta-1)\int_{-\infty}^{t_0}\int_{t_0}^{+\infty} [F_X(\min\{x,y\}) - F_X(x)F_X(y)]d_{\tau}(F_X(x))d_{\tau}(F_X(y))dydx.$

This explains the term with factor $8\delta(\delta - 1)$.

Remark 3.6. When using the expectile loss function, the corresponding generalized extremile equals the δ th expectile of $X_{D_{\tau}}$. Hence, if we consider D_{τ} the uniform cumulative distribution function, we can use our estimator to estimate the δ th expectile of X. Doing so, our estimator coincides with the estimator studied in Holzmann and Klar (2016). The latter authors also established the asymptotic normality of their estimator (see p. 2359 in Holzmann and Klar (2016)), with asymptotic variance given by

$$\frac{\mathbb{E}\left[\left(I_{\delta}(t_0, X)\right)^2\right]}{\left[\delta(1 - F_X(t_0)) + (1 - \delta)(F_X(t_0))\right]^2},\tag{25}$$

where

$$I_{\delta}(t_0, X) = \delta(X - t_0) \mathbb{1}_{\{X \ge t_0\}} - (1 - \delta)(t_0 - X) \mathbb{1}_{\{X < t_0\}}$$

In Section S3 of the Supplementary Material we prove that the asymptotic variance as stated in Corollary 3.3, equals that in (25), for the specific case that $D_{\tau}(u) = u$. Hence the asymptotic normality result for expectiles is obtained as special case of our Theorem 3.2 and Corollary 3.3.

Applying Theorem 3.2 to the loss function $\ell_{\delta}(x,c) = -c|x-b|^{\delta} + c^2/2$ establishes the asymptotic normality results for the proposed estimator for $\mathbb{E}[|X_{D_{\tau}} - b|^{\delta}]$.

Corollary 3.4. Consider the loss function $\ell_{\delta}(x,c) = -c|x-b|^{\delta} + c^2/2$, for $\delta > 0$. This corresponds to $t_0 = \mathbb{E}[|X_{D_{\tau}} - b|^{\delta}]$. Consider a random variable X and a cumulative distribution function D_{τ} such that the assumptions of Theorem 3.2 are satisfied. Then the asymptotic variance equals

$$\begin{split} &\int_{-\infty}^{t_0} \int_{-\infty}^{t_0} [F_{h_1(X,t_0)}(\min\{x,y\}) - F_{h_1(X,t_0)}(x)F_{h_1(X,t_0)}(y)]d_{\tau}(F_{h_1(X,t_0)}(x))d_{\tau}(F_{h_1(X,t_0)}(y))dxdy \\ &+ \int_{0}^{+\infty} \int_{0}^{+\infty} [F_{h_2(X,t_0)}(\min\{x,y\}) - F_{h_2(X,t_0)}(x)F_{h_2(X,t_0)}(y)]d_{\tau}(F_{h_2(X,t_0)}(x))d_{\tau}(F_{h_2(X,t_0)}(y))dxdy \\ &- 2\int_{0}^{+\infty} \int_{-\infty}^{t_0} [\min\{F_{h_1(X,t_0)}(x), F_{h_2(X,t_0)}(y)\} - F_{h_1(X,t_0)}(x)F_{h_2(X,t_0)}(y)]d_{\tau}(F_{h_1(X,t_0)}(x))d_{\tau}(F_{h_2(X,t_0)}(y))dxdy, \end{split}$$

where

$$F_{h_1(X,t_0)}(z) = \begin{cases} 1 & \text{if } z \ge t_0 \\ F_X(b - (t_0 - z)^{1/\delta}) & \text{if } z < t_0 \end{cases}$$

and

$$F_{h_2(X,t_0)}(z) = \begin{cases} 0 & \text{if } z < 0\\ F_X(z^{1/\delta} + b) & \text{if } z \ge 0. \end{cases}$$

Proof. We calculate $\sigma_{t_0}^2$ using (18), where we use $\ell'_{\delta}(x,c) = h_1(x,c) - h_2(x,c)$ with

$$h_1(x,c) = -(-x+b)^{\delta} \mathbb{1}_{\{x \le b\}} + c$$
 and $h_2(x,c) = (x-b)^{\delta} \mathbb{1}_{\{x > b\}}$

non-decreasing and left-continuous in x. First, we find an expression for $F_{h_1(X,t_0)}(z)$. This is done by observing that $h_1(x,t_0) \leq t_0$, consequently $F_{h_1(X,t_0)}(z) = 1$ for $z \geq t_0$. For $z < t_0$ the result follows by noting that

$$F_{h_1(X,t_0)}(z) = P((-X+b)^{\delta} 1_{\{X \le b\}} \ge -z+t_0) = P(-X+b \ge (-z+t_0)^{1/\delta}) = F_X(b-(t_0-z)^{1/\delta}).$$

Similarly, we obtain the stated expression for $F_{h_2(X,t_0)}(z)$. Furthermore, it is clear that $\lambda'_F(c) = 1$, and application of Theorem 3.2 concludes the proof.

4 Simulation study

4.1 Aims of the simulation study, and simulation models

In this section we investigate the finite-sample behaviour of the estimator T_n^* of the generalized extremile $e_{\tau,\delta}(X; D_{\tau}, \ell_{\delta})$. We conduct five small simulation studies considering different pairs for $(D_{\tau}, \ell_{\delta})$, and hence looking into estimating different quantities. Tables 6 and 7 summarize the settings for the various parts (simulation studies (St) 1–5). The various scenarios have the following aims: investigating

- **St1** the performance of T_n^* for different choices of F_X ;
- **St2** the performance of T_n^* for different choices of parameters (τ, δ) ;
- **St3** estimation of quantiles via two different pairs $(D_{\tau}, \ell_{\delta})$;
- St4 the asymptotic normality result for quantile estimation under censoring;
- **St5** the asymptotic normality result when using as loss function $-c|x| + c^2/2$ (see Corollary 3.4).

In each simulation study we draw 500 samples of size n from the simulation model. We adapt various ways to present the results. We evaluate the finite-sample performance of T_n^* by reporting on the bias, variance and Mean Squared Error (MSE) across the Monte Carlo runs. For illustration of the sampling distribution of T_n^* we present a kernel density estimate based on the 500 values for $\sqrt{n}(T_n^* - t_0)$.

		Simula	tion study (St)		
	St1	St2	S	St3	St5
$\ell_{\delta}(x,c)$	expectile	expectile	absolute value	quantile	
	loss	loss	loss	loss	loss
	$ \begin{vmatrix} \delta - 1_{\{x \le c\}} & x - c ^2 \\ \delta = 0.9 \end{vmatrix} $	same as in St1 $\delta = 0.1, 0.9, 0.95$	x-c	$ \begin{split} & \left \delta - 1_{\{x \leq c\}} \right \left x - c \right \\ & \delta = 0.01, 0.05, 0.1, \\ & 0.5, 0.9, 0.95, 0.99 \end{split} $	$-c x + c^2/2$
$D_{\tau}(u)$	$K_{\tau}(u)$ in (9) $\tau = 0.1, 0.9, 0.95$	$D_{\tau}(u) = (1-\tau)^{-1}(u-\tau) 1_{\{u \ge \tau\}}$ $\tau = 0.1, 0.9, 0.95$	$ \begin{aligned} K_{\tau}(u) & \text{in } (9) \\ \tau &= 0.01, 0.05, 0.1, \\ 0.5, 0.9, 0.95, 0.99 \end{aligned} $	$D_{\tau}(u) = u$	same as in St2
F_X	$X \sim \mathcal{N}(0; 1)$ or $X \sim \text{Expo}(1)$	$X \sim \mathcal{N}(0; 1)$	$X \sim \mathbf{F}$	Expo(1)	same as in St1
n	$n = 50 \operatorname{or} 800$	same as in St1	n = 50	0 or 400	same as in St1

Table 6: Model elements in Simulation studies 1–3 and 5.

Table 7: Model elements in Simulation study 4 (St4).

$\ell_{\delta}(x,c)$	$D_{\boldsymbol{\tau}}(u)$	F_X	F_C	Y	n
adapted quantile	$D_{\tau}(u) = u$	$X \sim \operatorname{Expo}(1)$	$C \sim \operatorname{Expo}(\frac{p_C}{1-p_C})$	$Y = \min(X, C)$	$n = 100 \mathrm{or} 400$
loss; see (12) $\delta = 0.1, 0.5$			$p_C = 0.1, 0.3, 0.5$		

4.2 Simulation results

Simulation study 1

Figure 2 shows a kernel density estimate of $\sqrt{n}(T_n^* - t_0)$ for n = 50,800. The left (respectively right) panels are for samples drawn from $X \sim \mathcal{N}(0,1)$ (respectively $X \sim \text{Expo}(1)$). Presented are the results for sample size n = 50 (blue lines) and n = 800 (red lines), together with the normal density with variance equal to the asymptotic variance of Theorem 3.2. Note that with increasing n the kernel density estimates approach the asymptotically normal density. To be noted is also that for values of τ closer to 1, the variance of the sampling distribution of T_n^* as well as the asymptotic variance is largest (see the scale of the horizontale axis). Table S1 in the Supplementary Material provides the estimated bias, variance and MSE of the estimator T_n^* .

Simulation study 2

In this part, the function D_{τ} corresponds to the distortion function of expected shortfall (see entry 5 in Table 3). Several values of the parameters (τ, δ) of respectively the distribution and the loss function are considered. The simulation results are summarized in Figure 3 as boxplots of $T_n^* - t_0$ (with t_0 the true generalized extremile) over all Monte Carlo runs. The value of t_0 is indicated on the right-hand side of each plot. Note that when passing from sample size n = 50 to n = 800 all boxplots become narrower, and more positioned around zero. For n = 50, the median is close to zero for the cases where $\delta = 0.1$ and/or $\tau = 0.1$. In all cases the boxplots are relatively symmetric. As already seen from Figure 2, for fixed δ , our estimates are more variable for larger values of τ . Similarly, for fixed τ , the estimates are more variable for larger δ .

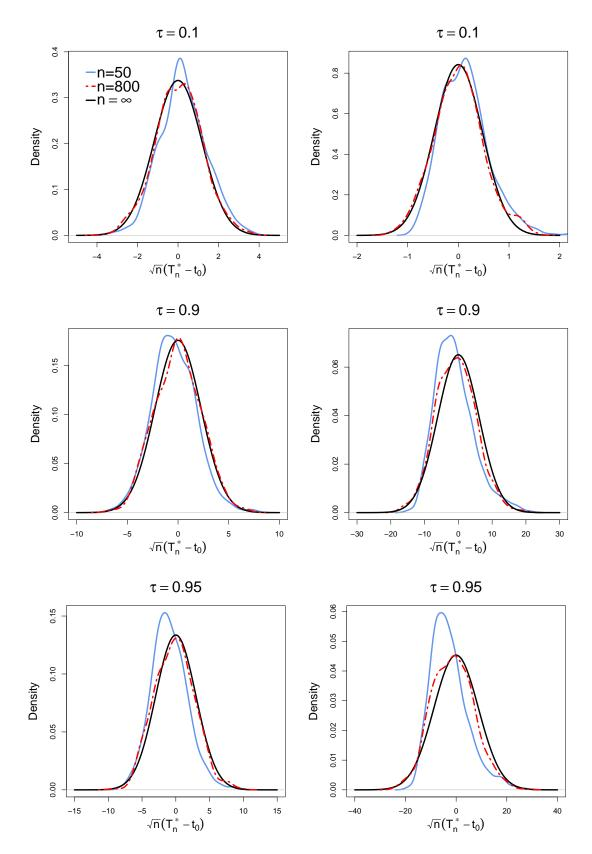


Figure 2: Simulation study 1. Density estimates based on 500 values of $\sqrt{n}(T_n^* - t_0)$ for n = 50 and n = 800. Samples drawn from $X \sim \mathcal{N}(0; 1)$ (left panels); and from $X \sim \text{Expo}(1)$ (right panels). Black lines: the normal density with variance equal to the asymptotic variance of Theorem 3.2.

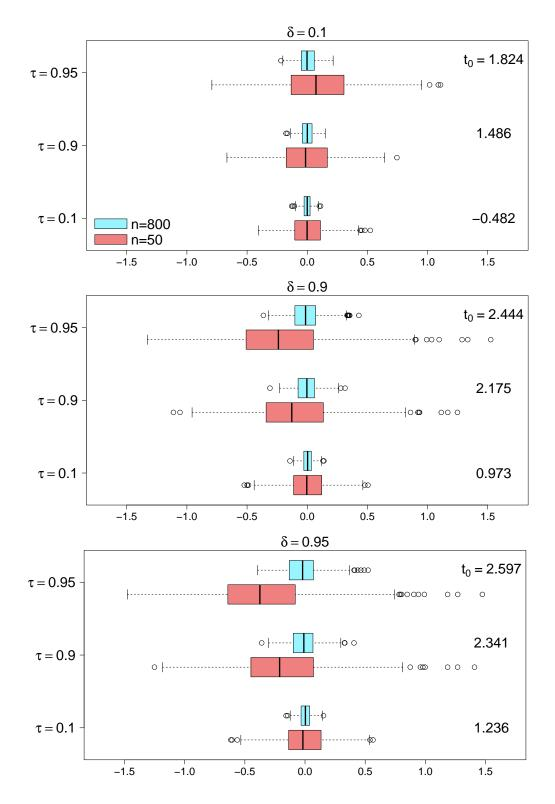


Figure 3: Simulation study 2. Finite-sample performance of the estimator T_n^* . Boxplots of $T_n^* - t_0$ based on 500 samples of size n = 50,800 drawn from $X \sim \mathcal{N}(0;1)$ for different combination of parameters (δ, τ) . The true value of t_0 is indicated next to each boxplot.

Simulation study 3

As already mentioned at the start of Section 3.3 quantiles can be estimated from two viewpoints, i.e. using two different pairs $(D_{\tau}, \ell_{\delta})$. We present simulation results of the two resulting estimators:

Estimator 1: based on using $D_{\tau}(u) = u$ and the quantile loss function $\ell_{\delta}(x,c) = |\delta - 1_{\{x < c\}} |x - c|;$

Estimator 2: based on using $D_{\tau} = K_{\tau}$ and absolute value loss function $\ell_{\delta}(x, c) = |x - c|$.

By Corollaries 3.1 and 3.2, and Remarks 3.4 and 3.5 we know that both estimators are asymptotically equivalent to the empirical quantile estimator.

Table 8 lists the mean squared error (MSE) for the two estimators, together with their Monte Carlo approximated variance (between brackets). The results for both estimators for sample size n = 50 are identical, except for quantile level 0.01. When the sample size increases to n = 400, the estimators are indistinguishable when only considering the mean squared error. The difference between the two estimators for quantile level 0.01 is due to a larger bias of estimator 1.

Table 8: Simulation study 3. Mean squared error (MSE) of two different quantile estimators ($\tau th = \delta$	$^{\mathrm{th}}$
quantile). The approximate variance of the estimators is given between brackets.	

	Estimator 2					
au	n = 50	n = 400				
0.01	$1.01 \cdot 10^{-3} (5.65 \cdot 10^{-4})$	$3.68 \cdot 10^{-5} (3.08 \cdot 10^{-5})$				
0.05	$1.99 \cdot 10^{-3} (1.49 \cdot 10^{-3})$	$1.33 \cdot 10^{-4} \ (1.28 \cdot 10^{-4})$				
0.1	$2.53 \cdot 10^{-3} \ (2.35 \cdot 10^{-3})$	$2.69 \cdot 10^{-4} \ (2.69 \cdot 10^{-4})$				
0.5	$1.98 \cdot 10^{-2} \ (1.96 \cdot 10^{-2})$	$2.62 \cdot 10^{-3} \ (2.61 \cdot 10^{-3})$				
0.9	$1.66 \cdot 10^{-1} (1.66 \cdot 10^{-1})$	$2.27 \cdot 10^{-2} \ (2.25 \cdot 10^{-2})$				
0.95	$3.08 \cdot 10^{-1} (2.69 \cdot 10^{-1})$	$4.70 \cdot 10^{-2} \ (4.67 \cdot 10^{-2})$				
0.99	$1.26 \ (9.29 \cdot 10^{-1})$	$1.97 \cdot 10^{-1} \ (1.97 \cdot 10^{-1})$				
	Estim	ator 1				

	Estimator 1					
au	n = 50	n = 400				
0.01 Other	9.54 \cdot 10 ⁻¹ (6.75 \cdot 10 ⁻⁴) Identical to result	(/				

Simulation study 4

The adaptive loss function for quantile estimation in case of censoring was briefly discussed in Section 2.4. This loss function is not convex, and hence does not satisfy the conditions stated in Theorem 3.2. Since these are however sufficient conditions, we might wonder whether the finite-sample distribution can nevertheless be well approximated with the asymptotic normal distribution as stated in the theorem.

In the right-random censoring setting, the variable of interest X is possibly censored by a variable C. We are interested in a δ th quantile of X, but only have data of the form (Y, Δ_C) , where $Y = \min\{X, C\}$ and $\Delta_C = 1_{\{X \leq C\}}$. Given a sample from (Y, Δ_C) , we can use our estimator to estimate such a δ th quantile of X. Table 7 summarizes the various elements of the simulation model.

When calculating the estimator we have to deal with the non-convexity of $\lambda_F(c)$ and $\lambda_{\widehat{F}_n}^*(c)$. Globally minimizing $\lambda_{\widehat{F}_n}^*(c)$ is not feasible, and instead we implemented the following procedure. Based on a sample from Y, we construct a sequence $\mathbf{c} = (c_1, \dots, c_k)$ of values ranging from $\min(Y_i)$ to $\max(Y_i)$. More precisely we take a equispaced grid of points, with an increment of 0.01, i.e. for $m, m^* \in \mathbb{N}$, with $m^* > m$, we have $c_{m^*} - c_m = (m^* - m)0.01$. We then search for the smallest value in this sequence, say c_m , which satisfies the following inequalities

$$\frac{\lambda_{\widehat{F}_n}^*(c_{m+j}) - \lambda_{\widehat{F}_n}^*(c_m)}{j \cdot 0.01} > 0.01 \quad \text{for } j = 1, \cdots, 20$$

This requires difference quotients (discrete slopes) to be strictly positive in an interval past a given point. In this manner, we search for a (local) minimum. By considering multiple subsequent difference quotients, we avoid selecting a value due to a small spike in the function $\lambda_{\hat{F}}^*$ (c).

Recall that f_X, F_X denote respectively the density and the cumulative distribution function of X. Similarly, we use the notations f_C, F_C for these quantities for the censoring variable C. The asymptotic variance stated in Theorem 3.2 equals in this case

$$\frac{F_X(t_0)(1 - F_X(t_0))}{(f_X(t_0) - (1 - \delta)f_C(t_0))^2}.$$
(26)

When there is no censoring (meaning that $F_C(t) = 0$ for all t), this expression reduces to the asymptotic variance of the empirical quantile estimator.

Sander (1975) estimated a quantile for censored data relying on the Kaplan-Meier estimator for a distribution function. We refer to this quantile estimator as the Kaplan Meier-based (KM-based) estimator. The author established asymptotic normality for the estimator (see Corollary 1 on p. 5 in Sander (1975)). The asymptotic variance of this estimator equals

$$\frac{(1-\delta)^2}{(f_X(t_0))^2} \int_0^{t_0} \frac{f_X(x)}{(1-F_X(x))^2(1-F_C(x))} \mathrm{d}x.$$
(27)

Again, in case of no censoring, this asymptotic variance reduces to the one of the empirical quantile estimator.

Table 9: Simulation study 4. Mean squared error (MSE) for the loss-based estimator and the KM-based estimator for different censoring proportions p_C , different quantile levels δ and different sample sizes n. Variances are given between brackets, and should be multiplied with the same factor 10^{-a} as appearing in the corresponding MSE-value.

		MSE Loss-based estimator				MSE KM-based estimator			
p_C	δ	n = 10	00	n = 400		n = 100		n = 400	
0.1	$0.1 \\ 0.5$	$ \begin{array}{r} 1.43 \cdot 10^{-3} \\ 1.20 \cdot 10^{-2} \end{array} $	(1.39) (1.19)	$3.53 \cdot 10^{-4}$ $2.90 \cdot 10^{-3}$	(3.52) (2.90)	$\begin{array}{c} 1.14 \cdot 10^{-3} \\ 9.90 \cdot 10^{-3} \end{array}$	(1.13) (9.85)	$\begin{vmatrix} 3.17 \cdot 10^{-4} \\ 2.51 \cdot 10^{-3} \end{vmatrix}$	(3.17) (2.51)
0.3	$0.1 \\ 0.5$	$2.09 \cdot 10^{-3} \\ 1.74 \cdot 10^{-2}$	(2.01) (1.73)	$4.78 \cdot 10^{-4} \\ 4.24 \cdot 10^{-3}$	(4.76) (4.24)	$\frac{1.23 \cdot 10^{-3}}{1.15 \cdot 10^{-2}}$	(1.23) (1.15)	$3.13 \cdot 10^{-4} \\ 2.76 \cdot 10^{-3}$	(3.12) (2.76)
0.5	$0.1 \\ 0.5$	$\begin{array}{c} 4.23 \cdot 10^{-3} \\ 3.34 \cdot 10^{-2} \end{array}$	(3.98) (3.28)	$ \begin{array}{r} 6.57 \cdot 10^{-4} \\ 8.37 \cdot 10^{-3} \end{array} $	(6.40) (8.32)	$\frac{1.41 \cdot 10^{-3}}{1.69 \cdot 10^{-2}}$	(1.37) (1.65)	$3.40 \cdot 10^{-4} 3.64 \cdot 10^{-3}$	(3.38) (3.64)

Figure S2 in the Supplementary Material depicts the density estimates of the loss-based estimator $\sqrt{n}(T_n^* - t_0)$, as well of the KM-based estimator. The figure also superimposes the asymptotic normal distributions with asymptotic variances as in (26) and (27) respectively. These results confirm the appropriateness of the asymptotic variance (26), and seem to indicate that the asymptotic normality result of Theorem 3.2 holds, even in this case where the loss function does not satisfy the stipulated conditions.

Some findings from the simulation results are as follows.

- The KM-based estimator shows a smaller (finite-sample) variance compared to the loss-based estimator.
- For the different censoring proportions, the asymptotic variance of both estimators is larger when δ is 0.5.
- The finite-sample variances of both estimators increase with increasing censoring proportion.

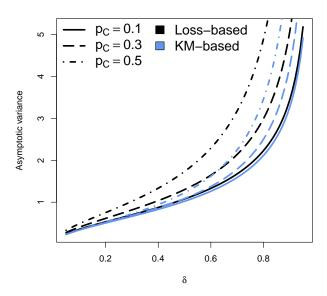


Figure 4: Simulation 4. Asymptotic variance expressions, i.e. (26) and (27) for different values of δ and different censoring proportions p_C . Distributions of X and C as in Table 7.

Table 9 provides a summary of bias, variance and MSE for both estimators, and confirms the visual findings from Figure S2.

Figure 4 presents the asymptotic variances in (26) and (27) for different quantile levels δ and different censoring proportions p_C . As to be expected the (asymptotic) variances of both estimators increase as the censoring proportion increases. For small censoring proportion $p_C = 0.1$ the asymptotic variances are almost identical. As the censoring proportion increases, so does the difference between the two asymptotic variances. For larger censoring proportions p_C it becomes more advantageous to use the KM-based estimator. We end this simulation regarding censored quantiles by noting that in De Backer et al. (2019), the authors established, in a linear regression setting, asymptotic normality of an estimator using the adapted quantile loss. They coped with non-convexity by using a majorize-minimize (MM) algorithm.

Simulation study 5

With this simulation we aim to illustrate the result in Corollary 3.4. Figure 5 shows density estimates (based on 500 values) of $\sqrt{n}(T_n^* - t_0)$ for n = 50,800. The left panels are for samples drawn from $X \sim \mathcal{N}(0;1)$. The right panels are for samples drawn from $X \sim \text{Expo}(1)$. The normal density with variance equal to the asymptotic variance is presented as the black lines.

Note that even for small sample size n = 50, there is a good correspondence between the finite-sample distribution and the asymptotic disribution. Recall from Section S2.2 that the equicontinuity assumption of Theorem 3.2 is satisfied under the sufficient condition that d_{τ} is Lipschitz continuous. Despite the fact that this not holds for d_{τ} in this simulation model, the asymptotic normality result still seems to hold.

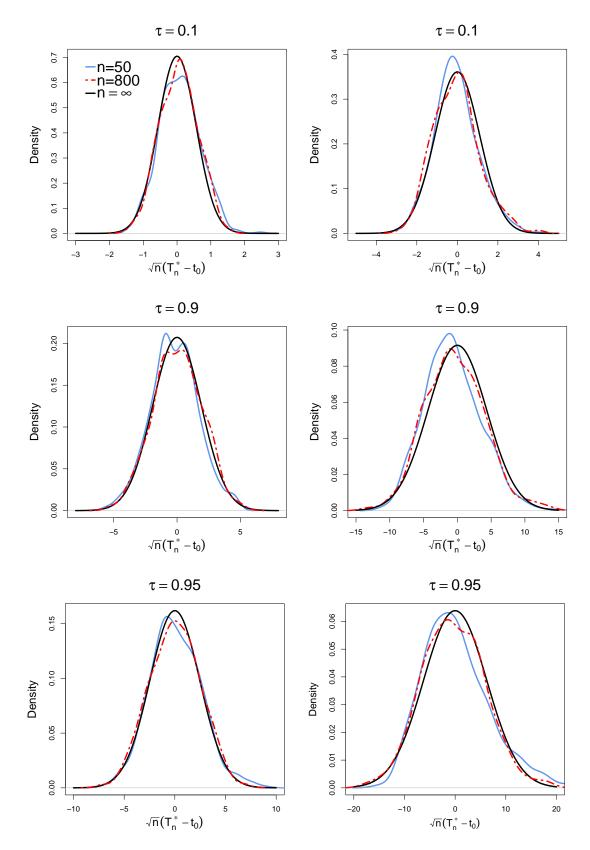


Figure 5: Simulation study 5. Finite-sample distribution of the estimator T_n^* . Density estimates of 500 values of $\sqrt{n}(T_n^* - t_0)$ for n = 50 and n = 800. Samples drawn from $X \sim \mathcal{N}(0, 1)$ (left panels); and from $X \sim \text{Expo}(1)$ (right panels). In black, the normal density with variance equal to the asymptotic variance of Theorem 3.2.

5 General considerations for risks of distorted random variables

In this section we establish some general properties about risk measures $\rho(X_{D_{\tau}})$. In the real data example in Section 6 we refer to these results. For notational simplicity we simply write X_D instead of $X_{D_{\tau}}$ in this section. Consider a random variable X defined on the probability space (Ω, \mathcal{F}, P) , with \mathcal{F} the sigma-algebra, and P the probability measure. Denote by \mathcal{X} the linear space of random variables defined on (Ω, \mathcal{F}, P) , and for a given $D \in \mathbb{D}$ consider a risk measure

$$\rho: \quad \mathcal{X} \to \mathbb{R} \\ X \to \rho(X_D)$$

Before stating the main result of this section, we recall some basic properties of a risk measure ρ .

- * A risk measure ρ is called *monotone* if: $\forall X, Y \in \mathcal{X} : X \stackrel{a.s.}{\leq} Y \Longrightarrow \rho(X) \leq \rho(Y).$
- * A risk measure ρ is called *translation invariant* if: $\forall X \in \mathcal{X}, c \in \mathbb{R} : \rho(X + c) = \rho(X) + c$.
- * A risk measure ρ is called *positive homogeneous* if: $\forall X \in \mathcal{X}, a \in [0, +\infty)$, such that $aX \in \mathcal{X} : \rho(aX) = a\rho(X)$.
- * A risk measure ρ is called *subadditive* if: $\forall X, Y, X + Y \in \mathcal{X}$ it holds that $\rho(X + Y) \leq \rho(X) + \rho(Y)$.

A risk measure ρ is coherent when it is monotone, translation invariant, positive homogeneous and subadditive.

Theorem 5.1 investigates risk measures for the distorted random variable X_D . In establishing some of these statements, we can rely on results of Liu et al. (2021). The proof of the theorem is provided in Appendix C.

Theorem 5.1. Denote by D a distortion function and by ρ a risk measure defined on \mathcal{X} , the linear vector space of random variables. For two random variables X and Y in the domain of ρ we then have:

- (i) If ρ is positive homogeneous, then also $\rho((aX)_D) = a\rho(X_D)$ for $a \in [0, \infty)$.
- (ii) If ρ is translation invariant, then also $\rho((X + c)_D) = \rho(X_D) + c$ for $c \in \mathbb{R}$.
- (iii) If ρ is monotone and $X \stackrel{a.s.}{\leq} Y$ then $\rho(X_D) \leq \rho(Y_D)$.
- (iv) Suppose ρ_{δ} is coherent. If D is convex, then the composition (distortion) risk measure is also coherent (and thus in particular subadditive), i.e. for all X and Y, we have $\rho((X+Y)_D) \leq \rho(X_D) + \rho(Y_D)$.
- (v) Denote by D_1 and D_2 two distortion functions such that $D_1(u) \leq D_2(u)$ for all $u \in [0,1]$. If ρ is monotone, then $\rho(X_{D_2}) \leq \rho(X_{D_1})$. Specifically for $D_1(u) \leq u \leq D_2(u)$ we have $\rho(X_{D_2}) \leq \rho(X) \leq \rho(X_{D_1})$.
- (vi) Suppose that the risk measure ρ depends on a parameter γ , and denote the risk measure by ρ_{γ} . If ρ_{γ} is monotone increasing in γ , then so is the composition risk measure $\rho_{\gamma}(X_D)$.

Risk measures defined as the minimizer of an expected loss minimization procedure as in (6) avoid unjustified risk-loading under general conditions. If ℓ is such that $\arg\min_{c\in\mathbb{R}} \ell(x,c) = x$ for all $x \in \mathbb{R}$ then we have for an almost surely constant random variable $X \sim \mathbb{1}_{[b,\infty)}$, i.e., $X \stackrel{a.s.}{=} b$ for some $b \in \mathbb{R}$, that $\rho(X) = \arg\min_{c\in\mathbb{R}} \mathbb{E}[\ell(X,c)] = \arg\min_{c\in\mathbb{R}} \ell(b,c) = b$. This property also carries over to the distorted version X_D , where we have $D \circ \mathbb{1}_{[b,\infty)} = \mathbb{1}_{[b,\infty)}$ due to D(0) = 0 and D(1) = 1. As such we have $X_D \stackrel{a.s.}{=} b$ and hence also $\rho(X_D) = b$.

6 Real data example: US disaster data 1980-2023

As an illustration we include some analysis of a dataset from NOAA National Centers for Environmental Information (NCEI) (2023). The data concern measurements on weather and climate disasters in the U.S. since 1980, restricted to disasters that led to an overall damage/costs of more than or equal to \$1 billion (Consumer Price Index (CPI) adjusted to 2023). There are 360 such disasters amounting to a total cost of \$2575,7 billion. Each disaster event has been classified into one of seven classes. Some summary statistics regarding the different (disaster) events are in Table 10. Our analysis mainly focusses on the three disaster types with the largest number of observations: severe storms, tropical cyclones and flooding. Per disaster type, we treat the entries as outcomes of i.i.d. nonnegative random variables X_1, \dots, X_n . The left panels of Figure 6 display histograms and scatter plots of the data.

Table 10: US disaster data. Summary statistics. Columns indicated with *: numbers are in billions of US dollars.

Disaster Type	Events	Events/Year	Total Costs [*]	$Cost/Event^*$	$Cost/Year^*$	Variance/Event*
Drought	30	0.7	\$334,8	\$11,2	\$7,6	12,2
Flooding	41	0.9	\$190,2	\$4,6	\$4,3	7,2
Freeze	9	0.2	\$36,0	\$4,0	\$0,8	2,2
Severe Storm	177	4.0	\$423,1	\$2,4	\$9,6	1,9
Tropical Cyclone	60	1.4	\$1359,0	\$22,7	\$30,9	38,5
Wildfire	21	0.5	\$135,5	\$6,5	\$3,1	7,7
Winter Storm	22	0.5	\$97,1	\$4,4	\$2,2	$5,\!6$
All Disasters	360	8.2	\$2575,7	\$7,2	\$58,5	17,9

We firstly consider the distorted random variable $X_{D_{\tau}}$ using $D_{\tau}(u) = (1-\tau)^{-1}(u-\tau)1_{\{u \geq \tau\}}$, the Expected Shortfall distortion function (see entry 5 in Table 3). We evaluate the risks ρ_{δ} attributed to $X_{D_{\tau}}$, using (i) the mean risk (denoted by ES_{τ} in the figures)-using square loss; and (ii) the risk associated to the δ th quantile -using quantile loss. The right panels of Figure 6 display estimates of these risks, as a function of τ . Note that the estimates break down, i.e., become zero, at $\tau = n/(n+1)$. This is to be expected from the fact that D_{τ} is the cumulative distribution function corresponding to $U[\tau, 1]$, and the lack of ranked data beyond $n(n+1)^{-1}$. For the three different disaster types the estimates of Median $(X_{D_{\tau}})$ lie below the estimates of Mean $(X_{D_{\tau}})$ (denoted ES_{τ} on the plots) when $\tau \leq 0.9$. This means that the distribution of $X_{D_{\tau}}$ is right-skewed. For the cases of floodings and severe storms, the estimates of the $\delta = 0.75$ quantiles are close to the estimates of ES_{τ}, although floodings are roughly two and a half times as risky/costly.

To illustrate the uncertainty that comes with the estimates, we calculated also approximate 95% pointwise confidence intervals for the severe storm category, relying on the asymptotic results established in Sections 3.2 and 3.3. In Figure 7 (left panel) we depict these approximate pointwise 95% confidence intervals, for both ES_{τ} and the 0.75th quantile. The construction of these approximate confidence intervals relies on estimators for the asymptotic variance. For the estimate of ES_{τ} , we obtain the approximate variance by substituting the empirical cumulative distribution function into expression (16). For the asymptotic variance of the estimated δ th quantile, we use expression (24). In our implementation we apply the kernel density estimator from the R package stats in combination with the Sheather & Jones bandwidth selection method. More specifically, we use the command density with bandwidth selector bw.SJ. To prevent division by zero in expression (24), we need to ensure that $f_X(T_n^*) \neq 0$. To achieve this, we increase the Sheather & Jones bandwidth at each point where we estimate the density, ensuring that the neighbourhood determined by the bandwidth contains at least a fixed proportion of observations. We set the threshold at 10% of the total number of observations. For the severe storm category, this corresponds to a minimum of 18 observations. Similar plots for the other two values of δ (quantile curves) are to be found in Figure S3 in Section S5 of the Supplementary Material. In the right panel of Figure 7 we display the estimated ES_{τ} and 0.75th quantile curves together with the approximate pointwise 95% confidence intervals, but now for all disasters together. A histogram and scatter plot for data on all disasters (all seven categories) is depicted in the left panel of Figure 9. The discrepancy between the estimated ES_{τ} curve and the quantile curve, in Figure 7, is less pronounced when considering all disasters together.

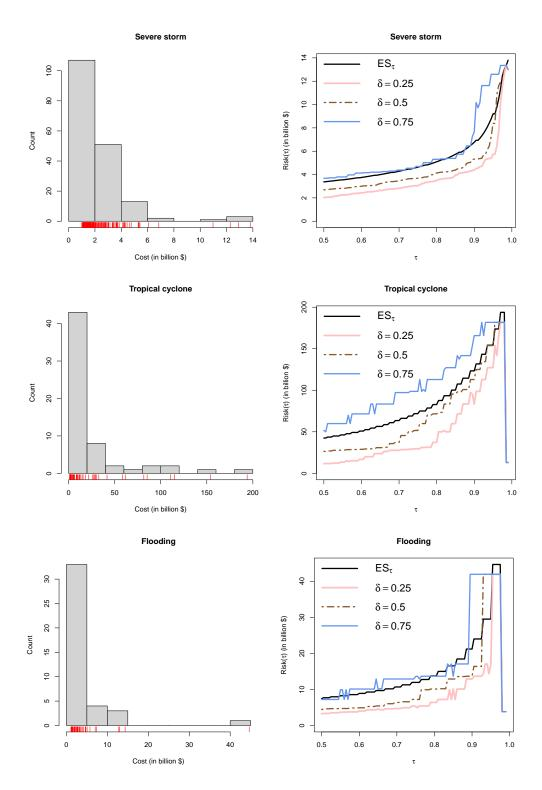


Figure 6: US disaster data. Left: histograms and scatter plots of different disaster types. Right: estimates of the mean and various ($\delta = 0.25, 0.5, 0.75$) quantiles of $X_{D_{\tau}}$ with D_{τ} corresponding to expected shortfall.

It is also interesting to evaluate the estimated risk curves keeping in mind the theoretical results established in Theorem 5.1. Note that since D_{τ} is decreasing in τ , the risk ρ_{δ} is expected to be an increasing function

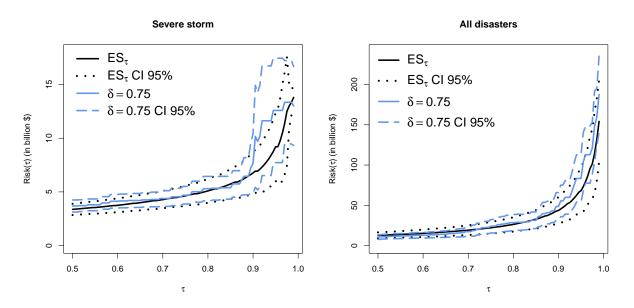


Figure 7: US disaster data. Estimated ES_{τ} and 0.75th quantile curves, together with 95% asymptotic pointwise confidence intervals (in respectively dotted and dashed lines). Left panel: for severe storms. Right panel: for all disasters.

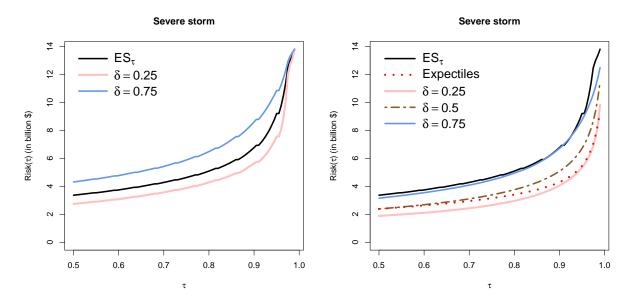


Figure 8: US disaster data. Severe storms. Left: estimates of various ($\delta = 0.25, 0.75$) expectiles of $X_{D_{\tau}}$ with D_{τ} corresponding to expected shortfall. Right: estimates of various ($\delta = 0.25, 0.5, 0.75$) expectiles of $X_{D_{\tau}}$ with $D_{\tau} = K_{\tau}$, i.e. corresponding to extremiles. In dotted line, estimates of the usual expectiles.

in τ , according to Theorem 5.1(v). As can be seen from Figure 6 (right panels) there is no guarantee that the estimated curves are increasing (although the overall increasing trend is clear). Furthermore, since the quantile risk is monotone increasing in δ , Theorem 5.1(vi) ensures that this is also the case for the risk applied to the distorted random variable $X_{D_{\tau}}$. From visual inspection of the estimated curves in Figure 6 it seems that there is no issue of crossing quantile curves in this example (at least not before the occurence of the breakdown point). Developing estimation procedures that would guarantee that estimators also present the associated theoretical properties is an open research question. Secondly, we estimate expectile risk measures associated to $X_{D_{\tau}}$, meaning that we take the expectile loss function. In the left panel of Figure 8, we display estimates of various expectiles ($\delta = 0.25, 0.75$) of $X_{D_{\tau}}$. In this figure and in Figure 9, we display the black curve corresponding to the estimate ES_{τ} as a reference curve. This in fact corresponds to the estimated risk curve for the $\delta = 0.5$ th expectile risk. Within each disaster type the curves exhibit a high degree of similarity. The parameter δ allows us to obtain more (or less) conservative risk estimates. As in our previous risk analysis, there is a similar behaviour for the disasters of floodings and severe storms. We only present the plots for the disaster severe storms here. Similar plots for tropical cyclone and flooding disaster categories are displayed in Section S5 of the Supplementary Material. By Theorem 5.1(v), we know that the population risk ρ_{δ} is an increasing function in τ , for each expectile level δ . The estimated risk curves also clearly exhibit this increasing behaviour. Theorem 5.1(vi) also states that there should be no crossings of the population risk curves for different δ -values. Also the estimated risk curves do not show crossings (before the breakdown point).

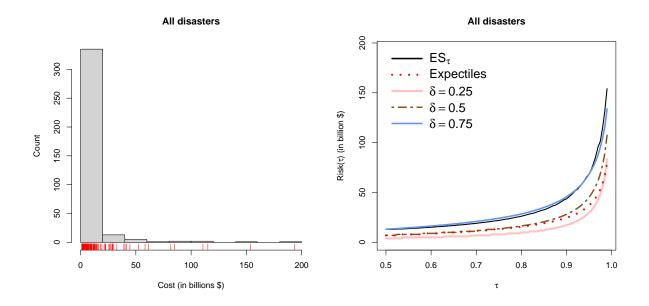


Figure 9: US disaster data. Top left: histogram and scatterplot of all disasters. Top right: estimates of various ($\delta = 0.25, 0.5, 0.75$) expectiles of $X_{D_{\tau}}$ with $D_{\tau} = K_{\tau}$, i.e. corresponding to extremiles. In dotted line, estimates of the usual expectiles.

Thirdly, we look into extremiles as risk measures. Therefore we take $D_{\tau} = K_{\tau}$, and consider expectile risks of the distorted random variable $X_{D_{\tau}}$. The right panel of Figure 8 displays estimates of different expectile risk curves ($\delta = 0.25, 0.5, 0.75$) of $X_{D_{\tau}}$ with $D_{\tau} = K_{\tau}$, which gives estimated extremile risk curves for X. We only present the estimates for the disaster category severe storms. In black, we also display estimates of the usual expectile curve (as function of τ). In contrast to all previous estimated curves in this example, we now observe smooth estimated curves. In addition, there is no breakdown point. We note that the $\delta = 0.5$ th expectile of $X_{D_{\tau}}$ coincides with the usual extremile. Note again that the estimated curves exhibit a high shape similarity. For low τ -values the estimates of the usual expectiles (in black) and the usual extremiles almost coincide. For larger τ -values, expectiles are more conservative than extremiles. The cumulative distribution function $D_{\tau} = K_{\tau}$ is decreasing in τ . Hence, again by Theorem 5.1(v), we know that the population risk ρ_{δ} is an increasing function in τ . The estimated risk curves also show this monotone behaviour. Also the non-crossingness property stated in Theorem 5.1(vi) seems to hold for the estimated curves. Figure S4 in the Supplementary Material presents the estimated expectile and extremile curves for floodings, tropical storms as well as for all disasters together.

In a final analysis, we again combine the data of all seven classes of disasters. In Figure 9, and Figure S4 (bottom panel) in the Supplementary Material, we display similar estimated risk curves, now based on all 360 observations. Table 10 shows that over half of the total cost is due to tropical cyclones. Nevertheless, the

	$\tau = 0.85$				au = 0.95			
pair $(D_{\boldsymbol{\tau}}, \ell_{\delta})$	Severe	Tropical	Flooding	All	Severe	Tropical	Flooding	All
	storm	cyclone		disasters	storm	cyclone		disasters
$D_{\tau} \sim U[\tau, 1]$								
Squared loss	5.73	100.20	16.53	32.61	9.21	154.23	29.49	68.23
Quantile loss $\delta = 0.25$	3.97	59.91	10.10	11.88	5.74	127.20	17.06	35.99
Quantile loss $\delta = 0.5$	4.38	95.48	12.89	17.30	8.38	153.75	41.92	48.63
Quantile loss $\delta = 0.75$	5.39	127.20	13.66	31.39	12.59	181.75	41.92	83.43
Expectile loss $\delta = 0.25$	4.81	81.65	12.80	22.12	7.56	138.60	21.92	51.64
Expectile loss $\delta = 0.75$	7.32	122.84	23.56	49.81	10.85	170.06	37.07	91.34
$D_{\tau} = K_{\tau}$								
Expectile loss $\delta = 0.25$	3.39	41.36	7.39	12.40	5.36	89.60	14.82	29.83
Expectile loss $\delta = 0.5$	4.28	63.08	10.86	20.72	6.71	114.35	20.41	45.24
Expectile loss $\delta = 0.75$	5.63	90.73	16.43	35.04	8.74	140.32	29.13	68.45
$D_{\tau} \sim U[0,1]$								
Expectile loss $\delta = 0.95$	5.46	88.48	16.84	37.02	5.46	88.48	16.84	37.02

Table 11: Estimated risks for severe storms, floodings and tropical storms, for various risk measures.

shape of the estimated risk curves of all disasters together appear to be somewhat similar to the estimated risk curves for floodings and severe storms. To compare various risks estimates, we present in Table 11 the values of the estimated risks for each of the separate disaster categories, as well as the estimated risks for all disasters together. We quantify the various risks for two specific values of τ , namely $\tau = 0.85$, and $\tau = 0.95$. Note that, for all risk estimates (i.e., looking row by row), the risks are systematically highest for tropical cyclones, and lowest for severe storms. The estimated risks for flooding are about a factor 3 larger than these for severe storms, and a factor 6 to 7 smaller than these for tropical cyclones. Our framework not only allows to estimate the various risks, it also provides approximate confidence intervals for the risks. In Table 12 we provide this information for some of the risk measures for severe storms. As expected the approximate CIs are wider for larger values of τ . For a given τ , the CIs are wider for higher-level risk measures (i.e., higher values of δ).

Table 12: Some estimated risks for severe storms, with the approximate 95% confidence interval (CI) and its length.

	$\tau = 0.85$			$\tau = 0.95$			
pair $(D_{\boldsymbol{\tau}}, \ell_{\delta})$	risk			risk			
$D_{\tau} \sim U[\tau, 1]$	estimate	CI	length CI	estimate	CI	length CI	
Squared loss	5.73	[4.35, 7.12]	2.77	9.21	[6.04, 12.37]	6.33	
Quantile loss $\delta = 0.25$	3.97	[3.39, 4.55]	1.16	5.74	[4.51, 6.97]	2.46	
Quantile loss $\delta = 0.5$	4.38	[3.65, 5.11]	1.46	8.38	[4.83, 11.94]	7.11	
Quantile loss $\delta = 0.75$	5.39	[4.32, 6.45]	2.22	12.59	[7.73, 17.46]	9.73	

7 Concluding remarks and further discussion

This paper studies general functionals, called generalized extremiles, that are solutions to an optimization problem involving as crucial ingredient a pair $(D_{\tau}, \ell_{\delta})$ with D_{τ} a cumulative distribution function with support [0, 1], and with ℓ_{δ} a loss function. The main contribution in the paper consists of providing estimators for the generalized extremile, and proving their consistency and asymptotic normality. By allowing for a general pair $(D_{\tau}, \ell_{\delta})$ several functionals studied in the literature fall under this framework, and hence we also provide statistical inference for all these. Cases for which estimators and asymptotic normality results for them are available in the literature are limited, and for these cases we showed that our general theorem includes these results as special cases.

Several interesting research questions can be raised. A first question is that one can wonder under which conditions the pair $(D_{\tau}, \ell_{\delta})$ would lead to a coherent risk measure itself. Some partial answers are to be found in Section 2.2. Furthermore, in Section 5 we derive properties such as e.g. monotonicity or coherence of distorted risk measures based on properties of the base risk measure and the utilized distortion function. We provide an expression for the asymptotic variance for the estimator of the generalized extremile. Such a result allows to construct approximate confidence intervals for it. This however requires an estimator for the asymptotic variance. Although plug-in estimators are straightforward, it still remains to be established which are sufficient conditions for such a plug-in estimator to be consistent. Another interesting aspect is the behaviour of the asymptotic variance as a function of the parameters τ and δ . For certain functionals it would be interesting to look into such behaviour. Lastly regarding the asymptotic normality result, this has been established under a set of sufficient conditions. From the simulation study however we know that the result continues to hold in cases even when some of these conditions are violated. It would be interesting to look for a minimal set of conditions. A final issue concerns the qualitative properties to be expected from a generalized extremile, such as monotonicity as a function of τ , or non-crossingness for various values of δ . See Section 6 and the discussion therein. An interesting open research question involves estimation of the generalized extremile which would guarantee these properties to hold for the estimators.

Acknowledgement This work was initiated while the third author was visiting the KU Leuven. The first and second author gratefully acknowledge support from the Research Fund KU Leuven [C16/20/002 project]. The third author acknowledges support from NSERC through Discovery Grant RGPIN-2020-05784.

References

- D.J. Aigner, T. Amemiya, and D.J. Poirier. On the estimation of production frontiers: maximum likelihood estimation of the parameters of a discontinuous density function. *International Economic Review*, 17(2): 377–396, 1967.
- P. Artzner, F. Delbaen, J. M. Eber, and D. Heath. Coherent measures of risk. *Mathematical Finance*, 9(3): 203–228, 1999.
- F. Bellini and E. Di Bernardina. Risk management with expectiles. The European Journal of Finance, 23 (6):487–506, 2017. doi: 10.1080/1351847X.2015.1052150.
- F. Bellini, B. Klar, A. Müller, and E. R. Gianin. Generalized quantiles as risk measures. Insurance: Mathematics and Economics, 54:41–48, 2014.
- S. Boyd and L. Vandenberghe. Convex Optimization. Cambridge University Press, 2004. doi: 10.1017/ CBO9780511804441.
- J. Cai and Y. Wang. Reinsurance premium principles based on weighted loss functions. Scandinavian Actuarial Journal, 2019(10):903–923, 2019. doi: 10.1080/03461238.2019.1628101.
- Z. Chen. Conditional l_p -quantiles and their application to the testing of symmetry in non-parametric regression. Statistics & Probability Letters, 29(2):107–115, 1996. ISSN 0167-7152. doi: 10.1016/0167-7152(95) 00163-8.
- A. Cherny and D. Madan. New measures for performance evaluation. The Review of Financial Studies, 22 (7):2571-2606, 2017. URL https://doi.org/10.1093/rfs/hhn081.
- A. Daouia, I. Gijbels, and G. Stupfler. Extremiles: A new perspective on asymmetric least squares. Journal of the American Statistical Association, 114(527):1366–1381, 2019. doi: 10.1080/01621459.2018.1498348.

- M. De Backer, A. El Ghouch, and I. Van Keilegom. An adapted loss function for censored quantile regression. Journal of the American Statistical Association, 114(527):1126–1137, 2019.
- D. Dickson. Principles of premium calculation, page 38–51. International Series on Actuarial Science. Cambridge University Press, 2005. doi: 10.1017/CBO9780511624155.004.
- P. Embrechts, T. Mao, Q. Wang, and R. Wang. Bayes risk, elicitability, and the expected shortfall. *Mathe-matical Finance*, 31(4):1190–1217, 2021.
- J. F. Feinstein. Convergence from below suffices. Bulletin of the Irish Mathematical Society, 59:65–70, 2007.
- T.S. Ferguson. Mathematical Statistics: A Decision Theoretic Approach. Probability and Mathematical Statistics. Academic Press, 1967. ISBN 9780122537509.
- H. Föllmer and A. Schied. Convex measures of risk and trading constraints. *Finance and Stochastics*, 6: 429–447, 2002.
- E. Furman and R. Zitikis. Weighted pricing functionals with applications to insurance. North American Actuarial Journal, 13(4):483–496, 2009. doi: 10.1080/10920277.2009.10597570.
- T. Gneiting. Making and evaluating point forecasts. *Journal of the American Statistical Association*, 106 (494):746–762, 2011. doi: 10.1198/jasa.2011.r10138.
- F. Hampel, E. Ronchetti, P. Rousseeuw, and W. Stahel. Robust Statistics: The Approach Based on Influence Functions. Wiley, 1986.
- W. R. Heilmann. Decision theoretic foundations of credibility theory. Insurance: Mathematics and Economics, 8(1):77–95, 1989. doi: 10.1016/0167-6687(89)90050-4.
- K. Herrmann, M. Hofert, and M. Mailhot. Multivariate geometric expectiles. Scandinavian Actuarial Journal, 2018(7):629–659, 2018. doi: 10.1080/03461238.2018.1426038.
- K. Herrmann, M. Hofert, and M. Mailhot. Multivariate geometric tail- and range-value-at-risk. ASTIN Bulletin: The Journal of the IAA, 50(1):265–292, 2020. doi: 10.1017/asb.2019.31.
- H. Holzmann and B. Klar. Expectile asymptotics. *Electronic Journal of Statistics*, 10(2):2355 2371, 2016. doi: 10.1214/16-EJS1173.
- M. Hosseini. *Statistical models for agroclimate risk analysis*. PhD thesis, University of British Columbia, 2009.
- P. J. Huber. Robust estimation of a location parameter. The Annals of Mathematical Statistics, 35(1):73 101, 1964. doi: 10.1214/aoms/1177703732.
- W. Hürlimann. A note on generalized distortion risk measures. Finance Research Letters, 3(4):267–272, 2006. doi: 10.1016/j.frl.2006.07.001.
- Y. Jiang, F. Lin, and Y. Zhou. The kth power expectile regression. Annals of the institute of statistical mathematics, 73(1):83–113, 2021. doi: 10.1007/s10463-019-00738-y.
- B. L. Jones and R. Zitikis. Empirical estimation of risk measures and related quantities. North American Actuarial Journal, 7(4):44–54, 2003. doi: 10.1080/10920277.2003.10596117.
- G. Junike. Representation of concave distortions and applications. *Scandinavian Actuarial Journal*, 2019(9): 768–783, 2019. doi: 10.1080/03461238.2019.1615543.
- A. Klenke. Probability Theory: A Comprehensive Course. Springer Science & Business Media, 2013.
- R. Koenker and G. Bassett. Regression quantiles. Econometrica, 46(1):33–50, 1978. doi: 10.2307/1913643.
- P. Liu, A. Schied, and R. Wang. Distributional transforms, probability distortions, and their applications. Mathematics of Operations Research, 46(4):1490–1512, 2021.

- T. Mao and J. Cai. Risk measures based on behavioural economics theory. *Finance and Stochastics*, 22: 367–393, 2018. doi: 10.1007/s00780-018-0358-6.
- T. Mao, G. Stupfler, and F. Yang. Asymptotic properties of generalized shortfall risk measures for heavytailed risks. *Insurance: Mathematics and Economics*, 111:173–192, 2023. ISSN 0167-6687. doi: 10.1016/j. insmatheco.2023.05.001.
- W. K. Newey and D. McFadden. Large sample estimation and hypothesis testing. In R. F. Engle and D. McFadden, editors, *Handbook of Econometrics*, volume 4, chapter 36, pages 2111–2245. Elsevier, 1 edition, 1986.
- W. K. Newey and J. L. Powell. Asymmetric least squares estimation and testing. *Econometrica*, 55(4): 819–847, 1987. doi: 10.2307/1911031.
- C. Niculescu and L.-E. Persson. Convex Functions and Their Applications, volume 23. Springer, 2006.
- NOAA National Centers for Environmental Information (NCEI). U.S. Billion-Dollar Weather and Climate Disasters. https://www.ncei.noaa.gov/access/billions/, 2023.
- K. H. Osband. Providing Incentives for Better Cost Forecasting. PhD thesis, University of California at Berkeley, December 1985.
- A. Pakes and D. Pollard. Simulation and the asymptotics of optimization estimators. *Econometrica*, 57(5): 1027–1057, 1989. doi: 10.2307/1913622.
- J.M. Sander. The weak convergence of quantiles of the product-limit estimator. Technical Report 5, Division of Biostatistics, Stanford University, 1975.
- R. J. Serfling. Approximation Theorems of Mathematical Statistics. Wiley series in probability and mathematical statistics. Wiley, 1980. ISBN 978-0471024033.
- G. R. Shorack and J. A. Wellner. *Empirical Processes with Applications to Statistics*. Society for Industrial and Applied Mathematics, 2009. doi: 10.1137/1.9780898719017.
- J. W. Taylor. Estimating value at risk and expected shortfall using expectiles. Journal of Financial Econometrics, 6:231–252, 2008.
- A.E. Van Heerwaarden, R. Kaas, and M.J. Goovaerts. Properties of the esscher premium calculation principle. Insurance: Mathematics and Economics, 8(4):261–267, 1989. doi: 10.1016/0167-6687(89)90001-2.
- S. Wang. Premium calculation by transforming the layer premium density. Astin Bulletin, 26(1):71–92, 1996.
- S.S. Wang, V. R. Young, and H. H. Panjer. Axiomatic characterisation of insurence prices. Insurance: Mathematics and Economics, 21(2):173–183, 1997.
- J.A. Wellner. A Glivenko-Cantelli theorem and strong laws of large numbers for functions of order statistics. The Annals of Statistics, 5(3):473–480, 1977. doi: 10.2307/2958898.
- N. Wozabal. Uniform limit theorems for functions of order statistics. *Statistics & Probability Letters*, 79(12): 1450–1455, 2009. doi: 10.1016/j.spl.2009.03.007.
- C. C. Yin and D. Zhu. New class of distortion risk measures and their tail asymptotics with emphasis on VaR. Journal of Financial Risk Management, 7(1):12–38, 2018. doi: 10.4236/jfrm.2018.71002.
- W. P. Ziemer and M. Torres. *Modern Real Analysis*, volume 278. Springer, 2017.

Appendices

A Proofs of propositions in Section 2.2

Proof of Proposition 2.3

We have $d_{\tau}(t) = d_{\tau}(1-t)$ and by continuity of F_X also $F_X(y) = 1 - F_{-X}(-y)$ for all $y \in \mathbb{R}$. Defining

$$L_{\tau,\delta}\left(c;Y,D_{\tau},\ell_{\delta}\right) = \mathbb{E}\left[d_{\tau}\left(F_{Y}(Y)\right)\left(\ell_{\delta}(Y,c) - \ell_{\delta}(Y,0)\right)\right]$$

and setting Y = -X we have

$$L_{\tau,\delta}\left(c;Y,\widetilde{D}_{\tau},\ell_{\delta}\right) = \mathbb{E}\left[\widetilde{d}_{\tau}\left(F_{-X}(-X)\right)\left(\ell_{\delta}(-X,c)-\ell_{\delta}(-X,0)\right)\right]$$
$$= \mathbb{E}\left[d_{\tau}\left(1-F_{-X}(-X)\right)\left(\ell_{\delta}(X,-c)-\ell_{\delta}(X,0)\right)\right]$$
$$= \mathbb{E}\left[d_{\tau}\left(F_{X}(X)\right)\left(\ell_{\delta}(X,-c)-\ell_{\delta}(X,0)\right)\right]$$
$$= L_{\tau,\delta}\left(-c;X,D_{\tau},\ell_{\delta}\right).$$

The minimizer $e_{\tau,\delta}\left(-X; \widetilde{D}_{\tau}, \ell_{\delta}\right)$ of $L_{\tau,\delta}\left(c; -X, \widetilde{D}_{\tau}, \ell_{\delta}\right)$ is therefore the negative of $e_{\tau,\delta}\left(X; D_{\tau}, \ell_{\delta}\right)$ which minimizes $L_{\tau,\delta}\left(c; X, D_{\tau}, \ell_{\delta}\right)$.

Proof of Proposition 2.4

Setting Y = aX + b, with a > 0, we have $F_Y(x) = F_X((x - b)/a)$ and hence $F_Y(Y) = F_X(X)$. Defining $L(c) = \mathbb{E}[d_\tau(F_Y(Y))(\ell_\delta(Y, c) - \ell_\delta(Y, 0))]$ we then get, based on the assumed properties of ℓ_δ , that

$$\begin{split} L(ac+b) &= \mathbb{E}[d_{\tau}(F_{Y}(Y))(\ell_{\delta}(Y,ac+b) - \ell_{\delta}(Y,0))] \\ &= \mathbb{E}[d_{\tau}(F_{X}(X))(\ell_{\delta}(aX+b,ac+b) - \ell_{\delta}(aX+b,0))] \\ &= \mathbb{E}[d_{\tau}(F_{X}(X))(a^{k}\ell_{\delta}(X,c) - \ell_{\delta}(aX+b,0) + \ell_{\delta}(aX,0) - \ell_{\delta}(aX,0))] \\ &= a^{k}\mathbb{E}[d_{\tau}(F_{X}(X))(\ell_{\delta}(X,c) - \ell_{\delta}(X,0))] + \mathbb{E}[d_{\tau}(F_{X}(X))(\ell_{\delta}(aX,0) - \ell_{\delta}(aX+b,0))]. \end{split}$$

Based on our assumptions the last equation (and hence L(ac+b)) is finite and by definition minimized for $c_0 = e_{\tau,\delta}(X; D_{\tau}, \ell_{\delta})$. Hence, the minimal value of L(c) is $L(ac_0 + b)$. This value is attained for $c = ac_0 + b$. This shows $e_{\tau,\delta}(Y; D_{\tau}, \ell_{\delta}) = ae_{\tau,\delta}(X; D_{\tau}, \ell_{\delta}) + b$.

For a < 0 set $\tilde{a} = -a > 0$. Applying the first part of the proposition then yields $e_{\tau,\delta}(\tilde{a}(-X) + b; D_{\tau}, \ell_{\delta}) = \tilde{a}e_{\tau,\delta}(-X; D_{\tau}, \ell_{\delta}) + b$. Under the additional assumption we use Proposition 2.3 to find $e_{\tau,\delta}(-X; D_{\tau}, \ell_{\delta}) = -e_{\tau,\delta}(X; \tilde{D}_{\tau}, \ell_{\delta})$, which gives $\tilde{a}e_{\tau,\delta}(-X; D_{\tau}, \ell_{\delta}) + b = ae_{\tau,\delta}(X; \tilde{D}_{\tau}, \ell_{\delta}) + b$.

Proof of Proposition 2.5

Consider $\alpha(\cdot)$ a strictly increasing function. The quantity $e_{\tau,\delta}(\alpha(X); D_{\tau}, \ell_{\delta})$ is the minimizer of

$$\mathbb{E}[d_{\tau}(F_{\alpha(X)}(\alpha(X))(\ell_{\delta}(\alpha(X),c)-\ell_{\delta}(\alpha(X),0))] = \mathbb{E}[d_{\tau}(F_X(X))(\widetilde{\ell}_{\delta}(X,c)-\widetilde{\ell}_{\delta}(X,0)].$$

We used here that $F_{\alpha(X)}(z) = F_X(\alpha^{-1}(z))$. Note that the latter expected value is by definition minimized by $e_{\tau,\delta}(X; D_{\tau}, \tilde{\ell}_{\delta})$ which proves the first statement.

For the second statement, when considering $\alpha(\cdot)$ being strictly decreasing, we note that

$$\mathbb{E}[d_{\tau}(F_{\alpha(X)}(\alpha(X))(\ell_{\delta}(\alpha(X),c) - \ell_{\delta}(\alpha(X),0))] = \mathbb{E}[d_{\tau}(1 - F_X(X))(\ell_{\delta}(\alpha(X),c) - \ell_{\delta}(\alpha(X),0))]$$
$$= \mathbb{E}[\tilde{d}_{\tau}(F_X(X))(\tilde{\ell}_{\delta}(X,c) - \tilde{\ell}_{\delta}(X,0))].$$

For the first equality we used that since α is strictly decreasing and F_X is continuous, it follows that $F_{\alpha(X)}(z) = 1 - F_X(\alpha^{-1}(z))$. The first expected value is minimized when $c = e_{\tau,\delta}(\alpha(X); D_{\tau}, \ell_{\delta})$. The latter expected value is minimized by $e_{\tau,\delta}(X; \tilde{D}_{\tau}, \tilde{\ell}_{\delta})$.

Proof of Proposition 2.6

Mean symmetry is a standard property for minimizers of expected loss, see, for example, Proposition 2.1 in Herrmann et al. (2020) where the arguments only need to be adapted slightly to cover more general shift invariant loss functions. This leads directly to

$$\frac{1}{2}(e_{\tau,\delta}(X;D_{\tau},\ell_{\delta})-e_{\tau,\delta}(-X;D_{\tau},\ell_{\delta}))=\mathbb{E}[X].$$

Under the additional assumptions on ℓ_{δ} and F_X we use Proposition 2.3 to obtain the second statement.

Proof of Proposition 2.7

In case of the absolute value loss, the generalized extremile is a fixed quantile of X + Y, where we have for comonotonic random variables $F_{X+Y}^{-1}(t) = F_X^{-1}(t) + F_Y^{-1}(t)$. In case of the squared loss we can use the fact that

$$e_{\boldsymbol{\tau},\delta}(X;D_{\boldsymbol{\tau}},\ell_{\delta}) = \mathbb{E}[X_{D_{\boldsymbol{\tau}}}] = \int_0^1 F_X^{-1}(u) d_{\boldsymbol{\tau}}(u) \mathrm{d}u.$$

Indeed, this gives

$$e_{\tau,\delta}(X+Y;D_{\tau},\ell_{\delta}) = \int_{0}^{1} F_{X+Y}^{-1}(u)d_{\tau}(u)du = \int_{0}^{1} (F_{X}^{-1}(u) + F_{Y}^{-1}(u))d_{\tau}(u)du$$
$$= \int_{0}^{1} F_{X}^{-1}(u)d_{\tau}(u)du + \int_{0}^{1} F_{Y}^{-1}(u)d_{\tau}(u)du$$
$$= e_{\tau,\delta}(X;D_{\tau},\ell_{\delta}) + e_{\tau,\delta}(Y;D_{\tau},\ell_{\delta}).$$

Proof of Proposition 2.8

Applying Proposition 2.1 we know that

$$L(c) := \mathbb{E}[\ell_{\delta}(X_{D_{\tau}}, c) - \ell_{\delta}(X_{D_{\tau}}, 0)]$$

is minimal in $c = e_{\tau,\delta}(X; D_{\tau}, \ell_{\delta})$. Hence,

$$L^*(c) := \mathbb{E}[\ell_{\delta}(X_{D_{\tau}}, \beta^{-1}(c)) - \ell_{\delta}(X_{D_{\tau}}, 0)]$$

is minimal for c satisfying $\beta^{-1}(c) = e_{\tau,\delta}(X; D_{\tau}, \ell_{\delta})$. Or thus $L^*(c)$ is minimal for $c = \beta(e_{\tau,\delta}(X; D_{\tau}, \ell_{\delta}))$. Observe further that

$$L^{*}(c) = \mathbb{E}[\ell_{\delta}(X_{D_{\tau}}, \beta^{-1}(c)) - \ell_{\delta}(X_{D_{\tau}}, \beta^{-1}(0))] + \mathbb{E}[\ell_{\delta}(X_{D_{\tau}}, \beta^{-1}(0)) - \ell_{\delta}(X_{D_{\tau}}, 0)]$$

The right-hand side is well defined and is by definition minimized by $e_{\tau,\delta}(X; D_{\tau}, \tilde{\ell}_{\delta})$, concluding the proof.

B Proofs of results in Section 3

B.1 Proof of Theorem 3.1

Preliminary results

Before proving Theorem 3.1, we establish a theorem that is an adaptation of results in Wellner (1977), which is needed in our context, where we avoid evaluation of d_{τ} in 0 or 1. The result in Theorem B.1 is also of independent interest.

Theorem B.1. Let X_1, \dots, X_n be a sample from X, where $\mathbb{E}[|X|^{\kappa}] < \infty$ for some $\kappa > 0$. Suppose that

$$|J^*(t)| \le M^*[t(1-t)]^{-1+\frac{1}{\kappa}+\gamma}, \quad 0 < t < 1$$

for some $\gamma > 0$ and $M^* > 0$, where $J^*: (0,1) \to \mathbb{R}$ is continuous almost everywhere. Then

$$T_n^* := \frac{1}{n} \sum_{i=1}^n J^*\left(\frac{i}{n+1}\right) X_{i:n} \xrightarrow{a.s.} \mu^* := \int_0^1 J^*(t) F_X^{-1}(t) \mathrm{d}t, \quad \text{as } n \to \infty.$$

Proof. We start by applying Theorem 3 by Wellner (1977) with $g = F_X^{-1}$, $b_1 = b_2 = 1 - \frac{1}{\kappa} - \gamma$. For each $n \in \mathbb{N}$ we define a function J_n on [0, 1]: let $J_n(t) = J^*(\frac{i}{n+1})$ for $\frac{i-1}{n} < t \leq \frac{i}{n}$, for $i = 1, \ldots, n$, and $J_n(0) = J^*(\frac{1}{n+1})$. To apply Theorem 3 of Wellner (1977), we need to verify the following assumptions for a constant M > 0

- (a) $|F_X^{-1}(t)| \le M[t(1-t)]^{-\frac{1}{\kappa}}$ for all $t \in (0,1)$;
- (b) $|J_n(t)| \le M[t(1-t)]^{-1+\frac{1}{\kappa}+\gamma}$ for all $t \in (0,1)$;
- (c) $\int_0^1 M[t(1-t)]^{\frac{1}{\kappa} + \frac{\gamma}{2}} dF_X^{-1}(t) < \infty.$

For item (a), we distinguish some cases: X having as support a bounded interval, the whole real line or a half-real line, say. Firstly, suppose that X is bounded, i.e. has a finite lower and upper bound. Then $F_X^{-1}(t)$ is bounded for every $t \in (0, 1)$. This implies $t|F_X^{-1}(t)|^{\kappa} \to 0$ as $t \to 0$. Similarly, $(1-t)|F_X^{-1}(t)|^{\kappa} \to 0$ as $t \to 1$. Secondly, suppose that X has support the whole real line, i.e. is unbounded (no finite lower and upper bound). Then $|F_X^{-1}(t)| \to +\infty$ as $t \to 0$, hence by using $\mathbb{E}[|X|^{\kappa}] < \infty$, we obtain

$$0 \le t |F_X^{-1}(t)|^{\kappa} \le \int_0^t |F_X^{-1}(s)|^{\kappa} \mathrm{d}s = \int_{-\infty}^{F_X^{-1}(t)} |u|^{\kappa} \mathrm{d}F_X(u) \to 0 \text{ as } t \to 0.$$
(B.1)

A similar reasoning gives $(1-t)|F_X^{-1}(t)|^{\kappa} \to 0$ as $t \to 1$. Thirdly, when the support of X is unbounded at one side, then the arguments from the previous two cases can be combined. In conclusion, for all cases, we proved item (a) holds true.

We now show item (b). When $-1 + \frac{1}{\kappa} + \gamma \geq 0$ the result is immediate since in this case J^* is bounded by a constant and hence also J_n . We thus consider $-1 + \frac{1}{\kappa} + \gamma < 0$. By assumption we have $J^*(t) \leq J_B^*(t) := M^*[t(1-t)]^{-\theta}$ where we denote $\theta = 1 - \frac{1}{\kappa} - \gamma$ to ease notation. Based on J_B^* , we define for every $n \in \mathbb{N}$ a function $J_{n,B}(t) = J_B^*(\frac{i}{n+1})$ for $\frac{i-1}{n} < t \leq \frac{i}{n}$ and $J_{n,B}(0) = J_B^*(\frac{1}{n+1})$. It is clear that $J_n(t) \leq J_B^*(t)$ for $t \in (0, 1)$. Hence, it suffices to show $|J_{n,B}(t)| \leq K[t(1-t)]^{-\theta}$ for some constant K. We show that this holds with $K = 4^{\theta}M^*$.

The difficulty lies in bounding $|J_{n,B}(t)|$ for t close to the boundaries of (0,1). For t within a closed neighbourhood of $\frac{1}{2}$, the result is immediate. Take $t \in (0,1)$, there exists a sequence $(i_n)_n \in \mathbb{N}$ with $1 \leq i_n \leq n$ such that $t \in (\frac{i_n-1}{n}, \frac{i_n}{n}]$ for every n. Suppose that $\frac{i_n}{n} \leq \frac{1}{2}$, then $J_{n,B}(t) = J_B^*(\frac{i_n}{n+1}) \leq J_B^*(t) \leq 4^{\theta} M^*[t(1-t)]^{-\theta}$ for $t \in (\frac{i_n-1}{n}, \frac{i_n}{n+1}]$. Now consider $t \in (\frac{i_n}{n+1}, \frac{i_n}{n}]$ and note $4^{\theta} M^*[\frac{i_n}{n}(1-\frac{i_n}{n})]^{-\theta} \leq 4^{\theta} M^*[t(1-t)]^{-\theta}$. Hence it suffices to show $J_{n,B}(t) = J_B^*(\frac{i_n}{n+1}) \leq 4^{\theta} M^*[\frac{i_n}{n}(1-\frac{i_n}{n})]^{-\theta}$. Note

$$J_B^*\left(\frac{i_n}{n+1}\right) = M^* \left[\frac{i_n(n+1-i_n)}{(n+1)^2}\right]^{-\theta}$$
$$4^{\theta} M^* \left[\frac{i_n}{n}\left(1-\frac{i_n}{n}\right)\right]^{-\theta} = 4^{\theta} M^* \left[\frac{i_n(n-i_n)}{n^2}\right]^{-\theta}$$

or thus we need

$$\left[\frac{(n+1)^2}{i_n(n+1-i_n)}\cdot\frac{i_n(n-i_n)}{n^2}\right]^{\theta} \le 4^{\theta}.$$

This is immediate since

$$\frac{(n+1)^2}{i_n(n+1-i_n)} \cdot \frac{i_n(n-i_n)}{n^2} \le \frac{(n+1)^2}{n^2} \le 4.$$

Now suppose $\frac{1}{2} < \frac{i_n - 1}{n}$, then $J_{n,B}(t) \le J_B^*(t) \le 4^{\theta} M^*[t(1-t)]^{-\theta}$ for $t \in [\frac{i_n}{n+1}, \frac{i_n}{n}]$. Consider $t \in (\frac{i_n - 1}{n}, \frac{i_n}{n+1}]$ and note $4^{\theta} M^*[\frac{i_n - 1}{n}(1 - \frac{i_n - 1}{n})]^{-\theta} \le 4^{\theta} M^*[t(1-t)]^{-\theta}$. It suffices to show $J_{n,B}(t) = J_B^*(\frac{i_n}{n+1}) \le 4^{\theta} M^*[\frac{i_n - 1}{n}(1 - \frac{i_n - 1}{n})]^{-\theta}$. Note that $4^{\theta} M^*[\frac{i_n - 1}{n}(1 - \frac{i_n - 1}{n})]^{-\theta} = 4^{\theta} M^*[\frac{(i_n - 1)(n - i_n + 1)}{n^2}]^{-\theta}$. We thus need

$$\Big[\frac{n^2}{(i_n-1)(n-i_n+1)}\cdot\frac{i_n(n-i_n)}{n^2}\Big]^{\theta} \le 4^{\theta}.$$

This is immediate since $\frac{n}{i_n-1} < 2$, and by noting that consequently

$$\frac{n^2}{(i_n-1)(n-i_n+1)} \cdot \frac{i_n(n-i_n)}{n^2} \le \frac{2}{(n-i_n+1)} \frac{i_n(n-i_n)}{n} \le \frac{2(n-i_n)}{(n-i_n+1)} \le 2.$$

We are left to show item (c). Using integration by parts we obtain

$$\begin{split} \left| \int_{0}^{1} M[t(1-t)]^{\frac{1}{\kappa} + \frac{\gamma}{2}} \mathrm{d}F_{X}^{-1}(t) \right| &= \left| M[t(1-t)]^{\frac{1}{\kappa} + \frac{\gamma}{2}} F_{X}^{-1}(t) \Big|_{0}^{1} + M \int_{0}^{1} F_{X}^{-1}(t) \frac{\mathrm{d}}{\mathrm{d}t} [t(1-t)]^{\frac{1}{\kappa} + \frac{\gamma}{2}} \mathrm{d}t \right| \\ &\leq 0 + M \int_{0}^{1} [t(1-t)]^{-\frac{1}{\kappa}} \Big| \frac{\mathrm{d}}{\mathrm{d}t} [t(1-t)]^{\frac{1}{\kappa} + \frac{\gamma}{2}} \Big| \mathrm{d}t \\ &\leq M' \int_{0}^{1} [t(1-t)]^{\frac{\gamma}{2} - 1} \mathrm{d}t < \infty \text{ since } -1 + \frac{\gamma}{2} > -1. \end{split}$$

All together, we proved that the assumptions required to apply Theorem 3 by Wellner (1977) are satisfied. This implies $T_n - \int_0^1 J_n(t) F_X^{-1}(t) dt \xrightarrow{a.s.} 0$, as $n \to \infty$. We are left to show that $\int_0^1 J_n(t) F_X^{-1}(t) dt \xrightarrow{a.s.} \mu^*$. To this end, we claim that $J^*(t) = \lim_{n \to \infty} J_n(t)$ for almost all $t \in (0, 1)$. Take $t \in (0, 1)$ arbitrary, we assume that J^* is continuous in t. There exists a sequence $(i_n)_n \in \mathbb{N}$ with $1 \le i_n \le n$ such that $t \in (\frac{i_n-1}{n}, \frac{i_n}{n}]$ for every n. Take $\epsilon > 0$ arbitrary, by the continuity of J^* in t, there exists some n_0 such that for all $n > n_0$ one has

$$|J^*(t) - J_n(t)| = \left| J^*(t) - J^*\left(\frac{i_n}{n+1}\right) \right| < \epsilon.$$

As J^* is continuous almost everywhere, this demonstrates our assertion. We know that $|J_n(t)F_X^{-1}| \leq M^2[t(1-t)]^{-1+\gamma}$, which is integrable. Furthermore, we have shown that $J_n(t)F_X^{-1}(t) \to J^*(t)F_X^{-1}(t)$ for almost all $t \in (0, 1)$. Hence, by Lebesgue's dominated convergence theorem (see Ziemer and Torres (2017) p. 149)

$$\int_0^1 J_n(t) F_X^{-1}(t) \mathrm{d}t \to \mu^* < \infty \text{ as } n \to \infty.$$

This concludes the proof.

A second preliminary result that is helpful, is stated in Lemma B.1. This will serve directly for establishing asymptotic properties of the estimator $\hat{e}_{\tau,n}^{L}$ defined in Section 3.1.

Lemma B.1. Let X_1, \dots, X_n be a sample from X, where $\mathbb{E}[|X|^{\kappa}] < \infty$ for some $\kappa > 0$. Suppose that $J^*: (0,1) \to \mathbb{R}$ is a (uniformly) bounded function that is continuous almost everywhere. Consider $T_n^* := \frac{1}{n} \sum_{i=1}^n J^*(t_{i,n}) X_{i:n}$, where $t_{i,n} \in (\frac{i-1}{n+1}, \frac{i}{n+1})$. Then

$$T_n^* \xrightarrow{a.s.} \mu^* := \int_0^1 J^*(t) F_X^{-1}(t) \mathrm{d}t, \quad \text{ as } n \to \infty$$

Proof. We apply Theorem 3 by Wellner (1977) with $g = F_X^{-1}$, $b_1 = b_2 = 1 - \frac{1}{\kappa} - \gamma$ for some $\gamma > 0$. Define for every $n \in \mathbb{N}$ a function $J_n(t) = J^*(t_{i,n})$ for $\frac{i-1}{n} < t \leq \frac{i}{n}$ and $J_n(0) = J^*(t_{1,n})$. To apply Theorem 3 of Wellner (1977), we need to verify the following assumptions for a constant M

- (a) $|F_X^{-1}(t)| \le M[t(1-t)]^{-\frac{1}{\kappa}}$ for all $t \in (0,1)$;
- (b) $|J_n(t)| \le M[t(1-t)]^{-1+\frac{1}{\kappa}+\gamma}$ for all $t \in (0,1)$;
- (c) $\int_0^1 M[t(1-t)]^{\frac{1}{\kappa}+\frac{\gamma}{2}} dF_X^{-1}(t) < \infty.$

Item (a) and (c) follow by the same reasoning as in the proof of Theorem B.1. Note that item (b), the boundedness of J_n is now immediate since J^* is bounded. We can complete the proof in the same way as in the proof of Theorem B.1. We only need a small adaptation in the argument for $J^*(t) = \lim_{n \to \infty} J_n(t)$ for almost every $t \in (0, 1)$. Take $t \in (0, 1)$ arbitrary, we assume that J^* is continuous in t. There exists a sequence $(i_n)_n \in \mathbb{N}$ with $1 \leq i_n \leq n$ such that $t \in (\frac{i_n-1}{n}, \frac{i_n}{n}]$ for every n. Take $\epsilon > 0$ arbitrary. By continuity of J^* in t, there exists a $\delta >$ such that for all $y \in (0, 1)$ for which $|t - y| < \delta$ we have $|J^*(t) - J^*(y)| < \epsilon$. Note that $J_n(t) = J^*(t_{i_n,n})$ for $t \in (\frac{i_n-1}{n}, \frac{i_n}{n}]$, now

$$|t - t_{i_n,n}| \le \left|\frac{i_n}{n} - \frac{i_n - 1}{n+1}\right| \le \frac{2}{n+1}.$$

Hence, we can find n_0 such that for all $n > n_0$ we have $|t - t_{i_n,n}| < \delta$ and thus $|J^*(t) - J_n(t)| < \epsilon$. As J^* is continuous almost everywhere, this demonstrates our assertion and concludes the proof.

Equipped with these preliminary results we prove Theorem 3.1.

Proof of Theorem 3.1

We consider the three estimators separately.

For $\hat{e}_{\tau,n}^{\text{LM}}$ the consistency result follows directly from Theorem B.1. For the asymptotic normality we can use Theorem 1 (ii) from p. 664 in Shorack and Wellner (2009).

Next we study the estimator $\hat{e}_{\tau,n}^{M}$. Since d_{τ} is integrable, the Riemann sum $(n+1)^{-1} \sum_{i=1}^{n+1} d_{\tau}(\frac{i}{n+1})$ converges to $\int_{0}^{1} d_{\tau}(u) du = 1$, as $n \to \infty$. As d_{τ} is a density, we can assume $d_{\tau}(1) = 0$, this implies also $(n+1)^{-1} \sum_{i=1}^{n} d_{\tau}(\frac{i}{n+1})$ converges to 1 and hence also $\frac{1}{n} \sum_{i=1}^{n} d_{\tau}(\frac{i}{n+1}) = \frac{n+1}{n} \cdot \left(\frac{1}{n+1} \sum_{i=1}^{n} d_{\tau}(\frac{i}{n+1})\right)$ converges to 1. Using

$$\widehat{e}_{\tau,n}^{\mathrm{M}} = \frac{\widehat{e}_{\tau,n}^{\mathrm{LM}}}{\frac{1}{n}\sum_{i=1}^{n} d_{\tau}(\frac{i}{n+1})},$$

we obtain the almost sure convergence of \hat{e}_{τ}^{M} as a fraction of almost sure converging sequences (see p. 24 in Serfling (1980)).

Note that $\hat{e}_{\tau,n}^{\text{LM}}$ converges in distribution, and that $n^{-1} \sum_{i=1}^{n} d_{\tau}(\frac{i}{n+1})$ converges in probability to a constant. Hence we obtain the asymptotic normality by Slutsky's Theorem (see p. 19 in Serfling (1980)).

Finally, we turn to the estimator $\hat{e}_{\tau,n}^{\text{L}}$. Denote

$$\widehat{e}_{\tau,n}^{\text{L}} = \frac{n}{n+1} \cdot \Big(\frac{1}{n} \sum_{i=1}^{n} w_{i,n} X_{i:n}\Big) \qquad \text{with } w_{i,n} = (n+1) \Big(D_{\tau}(i/(n+1)) - D_{\tau}((i-1)/(n+1)) \Big).$$

Since D_{τ} is continuously differentiable on (0,1) with derivative d_{τ} , we have by the mean value theorem

$$\forall i \in \{1, \cdots, n\}, \exists t_{i,n} \in \left(\frac{i-1}{n+1}, \frac{i}{n+1}\right), \text{ such that } w_{i,n} = d_{\tau}(t_{i,n}).$$

In case d_{τ} is bounded, we can apply Lemma B.1 to obtain consistency for $n^{-1} \sum_{i=1}^{n} w_{i,n} X_{i:n}$. It is clear this implies consistency for $\hat{e}_{\tau,n}^{\text{L}}$. The asymptotic normality follows by Theorem 1(ii) on p. 664 in Shorack and Wellner (2009). The assumptions required for this latter theorem are satisfied. Indeed, Assumptions 1 on p. 662 in Shorack and Wellner (2009) is satisfied since d_{τ} is bounded. Furthermore, Assumption 2' on p. 664

in Shorack and Wellner (2009) is satisfied using the possibility to extend the interval mentioned by the authors.

Suppose on the other hand that d_{τ} is Lipschitz, with constant A > 0. Consider

$$\left| \widehat{e}_{\tau,n}^{\text{LM}} - \frac{1}{n} \sum_{i=1}^{n} w_{i,n} X_{i:n} \right| = \left| \frac{1}{n} \sum_{i=1}^{n} \left[d_{\tau} \left(\frac{i}{n+1} \right) - d_{\tau}(t_{i,n}) \right] X_{i:n} \right|$$

$$\leq \frac{A}{n} \sum_{i=1}^{n} \frac{|X_{i:n}|}{n+1} \leq \frac{A}{n+1} \left(\frac{1}{n} \sum_{i=1}^{n} |X_{i:n}| \right) \xrightarrow{a.s.} 0,$$
(B.2)

if $\mathbb{E}[|X|] < \infty$. As before, this implies consistency of $\hat{e}_{\tau,n}^{L}$. The asymptotic normality can be shown in the same way by adding a factor \sqrt{n} to (B.2).

For the consistency results, we require $\kappa > 1$, this ensures $|e_{\tau}(X; D_{\tau})| < \infty$, i.e. the existence of the target quantity. To see this note that

$$|e_{\tau}(X; D_{\tau})| = \left| \int_{0}^{1} F_{X}^{-1}(t) d_{\tau}(t) dt \right| \le \int_{0}^{1} M^{2}[t(1-t)]^{-1+\gamma} dt < \infty.$$

We used that $\mathbb{E}[|X|^{\kappa}] < \infty$ implies $|F_X^{-1}(t)| \le M[t(1-t)]^{-\frac{1}{\kappa}}$ (see (B.1) in the proof of Theorem B.1).

For the asymptotic normality results, we require $\kappa > 2$. By Lemma 1 on p. 663 in Shorack and Wellner (2009) this ensures that $\sigma_{\tau}^2 < \infty$.

B.2 Proof of theoretical results in Section 3.2

Proof of Lemma 3.1

Given that $c \mapsto \ell_{\delta}(x,c)$ is convex for every x, we know that $c \mapsto \ell'_{\delta}(x,c)$ is non-decreasing. By definition, it follows that also $\lambda_F(c), \lambda_{F,n}(c)$ and $\lambda^*_{\widehat{F}_n}(c)$ are non-decreasing in c. Note

$$\begin{aligned} |\lambda_{\widehat{F}_n}^*(c) - \lambda_{F,n}(c)| &= \left| \frac{1}{n} \sum_{i=1}^n \ell_{\delta}'(X_i, c) [d_{\tau}(\widehat{F}_n(X_i)) - d_{\tau}(F_X(X_i))] \right| \\ &\leq \frac{1}{n} \sum_{i=1}^n \left| \ell_{\delta}'(X_i, c) \right| \cdot |d_{\tau}(\widehat{F}_n(X_i)) - d_{\tau}(F_X(X_i))| \\ &\leq \frac{1}{n} \sum_{i=1}^n \left| \ell_{\delta}'(X_i, c) \right| \cdot \sup_{x \in \mathbb{R}} |d_{\tau}(\widehat{F}_n(x)) - d_{\tau}(F_X(x))| \\ &\leq \frac{1}{n} \sum_{i=1}^n \left| \ell_{\delta}'(X_i, c) \right| \cdot M \sup_{x \in \mathbb{R}} |\widehat{F}_n(x) - F_X(x)| \\ &\xrightarrow{\text{a.s.}} M \cdot \mathbb{E} \left[\left| \ell_{\delta}'(X, c) \right| \right] \cdot 0 = 0 \end{aligned}$$

Herein we used the Lipschitz continuity of d_{τ} (with Lipschitz constant M > 0), and the strong law of large numbers. This implies for each c that $\lambda_{\widehat{F}_n}^*(c) - \lambda_{F,n}(c) \xrightarrow{\text{a.s.}} 0$. Furthermore, by the finiteness of $\lambda_F(c)$ we obtain, by again applying the strong law of large numbers, that $\lambda_{F,n}(c) \xrightarrow{\text{a.s.}} \lambda_F(c)$. In total, we demonstrated that

$$\lambda_{\widehat{F}_n}^*(c) - \lambda_F(c) = (\lambda_{\widehat{F}_n}^*(c) - \lambda_{F,n}(c)) + (\lambda_{F,n}(c) - \lambda_F(c)) \xrightarrow{\text{a.s.}} 0, \quad \text{as } n \to \infty.$$

Now take $\epsilon > 0$ arbitrary. Observe that $\lambda_F(t_0 - \epsilon) \le 0 \le \lambda_F(t_0 + \epsilon)$. By the above we have almost surely

$$\lambda_{\widehat{F}_n}^*(t_0 - \epsilon) \to \lambda_F(t_0 - \epsilon) \le 0$$

$$\lambda_{\widehat{F}_n}^*(t_0 + \epsilon) \to \lambda_F(t_0 + \epsilon) \ge 0.$$

Meaning

$$\lim_{n \to \infty} P(\lambda^*_{\widehat{F}_m}(t_0 - \epsilon) \le 0 \le \lambda^*_{\widehat{F}_m}(t_0 + \epsilon), \text{ all } m \ge n) = 1.$$

By the monotonicity of $\lambda_{\hat{F}_n}^*(c)$, this means that for almost all solution sequences T_n^* we have from some n on that

$$t_0 - \epsilon \le T_n^* \le t_0 + \epsilon.$$

Or thus we get

$$\lim_{n \to \infty} P(t_0 - \epsilon \le T_m^* \le t_0 + \epsilon, \text{ all } m \ge n) = 1 \qquad \Longleftrightarrow \qquad \lim_{n \to \infty} P(|T_m^* - t_0| \le \epsilon, \text{ all } m \ge n) = 1,$$

which shows T_n^* converges almost surely to t_0 . By the convexity assumption, we know by Proposition 2.9 that $t_0 = e_{\tau,\delta}(X; D_{\tau}, \ell_{\delta})$ (keeping also in mind Assumption (A1)2.).

Proof of Lemma 3.2

When $\widehat{F}_n = F_n$ the empirical cumulative distribution function, i.e. $F_n(x) = (n+1)^{-1} \sum_{i=1}^n \mathbb{1}_{\{X_i \leq x\}}$ we can write

$$\lambda_{F_n}^*(c) = \frac{1}{n} \sum_{i=1}^n d_\tau \left(\frac{i}{n+1}\right) h_1(X_{i:n}, c) - \frac{1}{n} \sum_{i=1}^n d_\tau \left(\frac{i}{n+1}\right) h_2(X_{i:n}, c).$$

If $\mathbb{E}[|h_j(X,c)|^r] < \infty$ for j = 1, 2 for some r > 0, then Theorem B.1. gives for j = 1, 2

$$\frac{1}{n}\sum_{i=1}^{n} d_{\boldsymbol{\tau}}\left(\frac{i}{n+1}\right) h_j(X_{i:n},c) \xrightarrow{a.s.} \int_0^1 d_{\boldsymbol{\tau}}(t) F_{h_j(X,c)}^{-1}(t) \mathrm{d}t, \quad \text{as } n \to \infty,$$

where $F_{h_j(X,c)}^{-1}(t)$ is the quantile function of the random variable $h_j(X,c)$ for j = 1, 2.

Since we assume left continuity of $x \mapsto h_j(x,c)$ we have by p. 136 in Hosseini (2009) that $F_{h_j(X,c)}^{-1}(t) = h_j(F_X^{-1}(t),c)$ for j = 1, 2. This implies

$$\lambda_{F_n}^*(c) \xrightarrow{a.s.} \int_0^1 d_{\tau}(t) [h_1(F_X^{-1}(t), c) - h_2(F_X^{-1}(t), c)] \mathrm{d}t = \lambda_F(c), \quad \text{as } n \to \infty.$$

We can complete the proof in exactly the same way as in Lemma 3.1.

Proof of Lemma 3.3

As before, we will use the fact that we can write $\lambda_{F_n}^*(c)$ as

$$\lambda_{F_n}^*(c) = \frac{1}{n} \sum_{i=1}^n d_{\tau} \left(\frac{i}{n+1}\right) \ell_{\delta}'(X_{i:n}, c).$$

By Theorem 1(ii) on p. 664 in Shorack and Wellner (2009) we obtain asymptotic normality of $\lambda_{F_n}^*(t_0)$, with asymptotic variance

$$\int_0^1 \int_0^1 [\min\{x, y\} - xy] d_{\tau}(x) d_{\tau}(y) d\ell_{\delta}'(F_X^{-1}(x), t_0) d\ell_{\delta}'(F_X^{-1}(y), t_0).$$
(B.3)

It is clear that this expression is equivalent to (17). Since $x \mapsto h_j(x,c)$ is non-decreasing and left continuous we have $F_{h_j(X,t_0)}^{-1}(x) = h_j(F_X^{-1}(x),t_0)$ for j = 1, 2 (see p. 136 in Hosseini (2009)). This implies

$$\ell_{\delta}'(F_X^{-1}(x), t_0) = h_1(F_X^{-1}(x), t_0) - h_2(F_X^{-1}(x), t_0) = F_{h_1(X, t_0)}^{-1}(x) - F_{h_2(X, t_0)}^{-1}(x).$$

The above shows that, with denoting $k(x, y) = [\min\{x, y\} - xy]d_{\tau}(x)d_{\tau}(y)$,

$$\begin{split} \int_{0}^{1} \int_{0}^{1} k(x,y) \mathrm{d}\ell_{\delta}'(F_{X}^{-1}(x),t_{0}) \mathrm{d}\ell_{\delta}'(F_{X}^{-1}(y),t_{0}) &= \int_{0}^{1} \int_{0}^{1} k(x,y) \mathrm{d}F_{h_{1}(X,t_{0})}^{-1}(x) \mathrm{d}F_{h_{1}(X,t_{0})}^{-1}(y) \\ &\quad + \int_{0}^{1} \int_{0}^{1} k(x,y) \mathrm{d}F_{h_{2}(X,t_{0})}^{-1}(x) \mathrm{d}F_{h_{2}(X,t_{0})}^{-1}(y) \\ &\quad - \int_{0}^{1} \int_{0}^{1} k(x,y) \mathrm{d}F_{h_{1}(X,t_{0})}^{-1}(x) \mathrm{d}F_{h_{2}(X,t_{0})}^{-1}(y) \\ &\quad - \int_{0}^{1} \int_{0}^{1} k(x,y) \mathrm{d}F_{h_{2}(X,t_{0})}^{-1}(x) \mathrm{d}F_{h_{1}(X,t_{0})}^{-1}(y). \end{split}$$

After last transformations, involving changing the integration variables $F_{h_2(X,t_0)}^{-1}(x)$ and $\frac{-1}{h_1(X,t_0)}(y)$, to (say) u and v, it follows that the asymptotic variance formula given in (B.3) is also equal to (18). Lemma 1 on p. 663 in Shorack and Wellner (2009) guarantees that $\sigma_{t_0}^2 < \infty$.

Proof of Lemma 3.4

Theorem 2 on p. 1452 in Wozabal (2009) leads to the desired result, by applying this theorem with $\mathbb{M} = \mathbb{R}$. In the notation of Wozabal (2009), we take $c_{ni}(m) = d_{\tau} \left(\frac{i}{n+1}\right)$ for every $m \in \mathbb{M}$ and $h(t) = \ell'_{\delta}(t,c)$. As we consider $m \mapsto c_{ni}(m) = d_{\tau} \left(\frac{i}{n+1}\right)$ to be a constant function in m, we obtain $||c_{ni}||_{\mathbb{M}} := \sup_{m \in \mathbb{M}} |c_{ni}(m)| = \left|d_{\tau} \left(\frac{i}{n+1}\right)\right| < \infty$ (by Assumption (A8)).

Next, we define for every $m \in \mathbb{M}$ the function $J_n^{(m)}(t) = d_{\tau}\left(\frac{i}{n+1}\right)$ for $\frac{i-1}{n} < t \leq \frac{i}{n}$ for $i = 1, \dots, n$ with $J_n^{(m)}(0) = d_{\tau}\left(\frac{1}{n+1}\right)$. By further defining $J = d_{\tau}$, it is noted that J and $J_n^{(m)}$ are uniformly bounded for every $m \in \mathbb{M}$, hence the first item of Assumption 1 in Wozabal (2009) is satisfied with $b_1 = b_2 = 0$. Also item 2 of Assumption 1 in Wozabal (2009) is satisfied, due to Assumptions (A3) and (A4).

By our choices we obtain $||J(s) - J(t)||_{\mathbb{M}} = |d_{\tau}(s) - d_{\tau}(t)|$ and hence the equicontinuity condition in Theorem 2 by Wozabal (2009) is satisfied by of the continuity of d_{τ} , except at possibly a finite number of points. Finally, the uniform convergence assumption in Wozabal (2009) is satisfied by our Assumption (A8). Indeed, take $\epsilon > 0$ and $x \in [0, 1]$ arbitrary (but excluding possibly a finite number of points). We can assume there exists a neighborhood (x_0, x_1) around x such that d_{τ} is uniformly continuous in it. Now consider a neighborhood (u_0, u_1) which is a strict subset of (x_0, x_1) and contains x. By the uniform continuity of d_{τ} , there exists a $\delta > 0$ such that $\forall y, z \in (u_0, u_1) : |y - z| < \delta \implies |d_{\tau}(y) - d_{\tau}(z)| < \epsilon$. Define $n_0 \in \mathbb{N}$ such that $\frac{1}{n_0} < \min\{u_0 - x_0, x_1 - u_1, \delta\}$. Take $v \in (u_0, u_1)$ arbitrary. There exists a sequence $(i_n)_n \in \mathbb{N}$ with $1 \le i_n \le n$ such that $v \in (\frac{i_n - 1}{n}, \frac{i_n}{n}]$ for every n. Now observe that for every $n \in \mathbb{N}$ with $n > n_0$

$$|J_n^{(m)}(v) - J(v)| = \left| d_{\tau} \left(\frac{i_n}{n+1} \right) - d_{\tau}(v) \right| < \epsilon,$$

hence the local uniform convergence is satisfied. This shows all the assumptions required for Theorem 2 in Wozabal (2009) are satisfied.

We end this proof by noting that Lemma 1 on p. 663 in Shorack and Wellner (2009) guarantees $\sigma_{t_0}^2 < \infty$.

C Proof of Theorem 5.1

(i) We start with the positive homogeneity. First, we show that $(aX)_D \stackrel{d}{=} aX_D$. This follows directly by noting that

$$F_{(aX)_D}(y) = D(F_{aX}(y)) = D(F_X(y/a))$$

and

$$F_{aX_D}(y) = F_{X_D}(y/a) = D(F_X(y/a)).$$

Using this, we know that $\rho((aX)_D) = \rho(aX_D)$. By the assumption that ρ is positive homogeneous, the claim is proven.

- (iii) For the monotonicity, we recall that $X \leq Y$ means $P(X \leq Y) = 1$ and is equivalent with $\forall x \in \mathbb{R}$: $F_X(x) \geq F_Y(x)$. As D is an increasing function it follows directly that $\forall x \in \mathbb{R} : D(F_X(x)) \geq D(F_Y(x))$ and hence that $X_D \leq Y_D$.
- (iv) Consider ρ a coherent risk measure, then it follows by Proposition 5 on p. 1501 in Liu et al. (2021) that also the composition risk measure is coherent when D is convex. This concludes the proof.
- (ii) For the translation invariance, it suffices to note

$$F_{(X+c)_D}(y) = D(F_{X+c}(y)) = D(F_X(y-c)),$$

and

$$F_{X_D+c}(y) = P(X_D + c \le y) = D(F_X(y - c)).$$

- (v) To prove this property, it is enough to demonstrate that if $D_1 \leq D_2$, then $X_{D_2} \leq X_{D_1}$. Note that $X_{D_2} \leq X_{D_1}$ is ensured when $D_2(F_X(x)) \geq D_1(F_X(x))$ for all $x \in \mathbb{R}$. This holds by the fact that $D_1 \leq D_2$.
- (vi) The proof of this property is trivial.

Supplementary Material to Generalized extremiles and risk measures of distorted random variables

by

Dieter Debrauwer, Irène Gijbels and Klaus Herrmann

S1 Some additional loss functions

In this section we briefly discuss additional loss functions. For each we indicate to which quantity of the distorted random variable $X_{D_{\tau}}$ they lead to.

• Consider the loss function $\ell(x,c) = (1-c)^2 \mathbb{1}_{\{x>0\}} x - c^2 x \mathbb{1}_{\{x<0\}}$. Then

$$\int \ell_{\delta}(x,c) \mathrm{d}D_{\tau}(F_X(x)) = (1-c)^2 \int_0^{+\infty} x \mathrm{d}D_{\tau}(F_X(x)) - c^2 \int_{-\infty}^0 x \mathrm{d}D_{\tau}(F_X(x))$$

Hence

$$\frac{\mathrm{d}}{\mathrm{d}c} \Big(\int \ell_{\delta}(x,c) \mathrm{d}D_{\boldsymbol{\tau}}(F_X(x)) \Big) = 2(c-1) \int_0^{+\infty} x \mathrm{d}D_{\boldsymbol{\tau}}(F_X(x)) - 2c \int_{-\infty}^0 x \mathrm{d}D_{\boldsymbol{\tau}}(F_X(x)).$$

Equating to zero results in the observation that the generalized extremile is equal to the value c for which

$$c = \frac{\mathbb{E}[X_{D_{\tau}} \cdot 1_{\{X_{D_{\tau}} \ge 0\}}]}{\mathbb{E}[X_{D_{\tau}} \cdot 1_{\{X_{D_{\tau}} \ge 0\}}] - \mathbb{E}[X_{D_{\tau}} \cdot 1_{\{X_{D_{\tau}} < 0\}}]} = \frac{\mathbb{E}[X_{D_{\tau}} \cdot 1_{\{X_{D_{\tau}} \ge 0\}}]}{\mathbb{E}[|X_{D_{\tau}}|]}.$$

Note that the function $c \mapsto \ell_{\delta}(x,c)$ is convex in c, for every x. Furthermore, the map $c \mapsto \ell_{\delta}(x,c)$ is differentiable for all $c \neq x$. The derivative is equal to $\ell'_{\delta}(x,c) = -2(1-c)x1_{\{x>0\}} - 2cx\delta 1_{\{x<0\}}$.

• Consider $\ell(x, c) = 21_{\{x < c\}}(c - x) + (x - c)^2$. Then

$$\int \ell_{\delta}(x,c) \mathrm{d}D_{\tau}(F_X(x)) = 2 \int_{-\infty}^{c} (c-x) \mathrm{d}D_{\tau}(F_X(x)) + \int_{-\infty}^{+\infty} (x-c)^2 \mathrm{d}D_{\tau}(F_X(x))$$

Hence

$$\frac{\mathrm{d}}{\mathrm{d}c} \Big(\int \ell_{\delta}(x,c) \mathrm{d}D_{\tau}(F_X(x)) \Big) = 2 \int_{-\infty}^{c} \mathrm{d}D_{\tau}(F_X(x)) \\ - 2 \int_{-\infty}^{+\infty} x \mathrm{d}D_{\tau}(F_X(x)) + 2c \int_{-\infty}^{+\infty} \mathrm{d}D_{\tau}(F_X(x)).$$

Equating to zero results in the observation that the generalized extremile is equal to the value c for which

$$F_{X_{D_{\tau}}}(c) - \mathbb{E}[X_{D_{\tau}}] + c = 0 \quad \Longleftrightarrow \quad D_{\tau}\left(F_X(c)\right) - \mathbb{E}[X_{D_{\tau}}] + c = 0.$$

To be observed is that the $c \mapsto \ell_{\delta}(x, c)$ is convex in c, for every x. Furthermore, the map $c \mapsto \ell_{\delta}(x, c)$ is differentiable for all $c \neq x$. The derivative with respect to c equals $\ell'_{\delta}(x, c) = 21_{\{x < c\}} - 2(x - c)$.

• Cai and Wang (2019) consider a loss function (for positive random variables) of the form

 $\ell_{\delta}(x,c) = g(x)\phi_1((I(x)-c)_+) + h(x)\phi_2(x-I(x)+c).$

The notation $(x)_+ = \max\{x, 0\}$ is used. Furthermore, ϕ_1, ϕ_2, g, h are functions $\mathbb{R}^+ \to [0, \infty)$, and I is a measurable function satisfying

$$0 \le I(x) \le x$$
 for any $x \ge 0$.

The qualitative properties of $\ell_{\delta}(x,c)$ are determined by the functions ϕ_1, ϕ_2, g, h and I involved.

S2 Regarding the equicontinuity condition in the asymptotic normality result of Theorem 3.2

S2.1 Squared loss

For square loss, we know $\ell'_{\delta}(x,c) = -2(x-c)$, and $t_0 = \mathbb{E}[X_{D_{\tau}}]$. This gives

$$\begin{split} \sup_{|c-t_0| \leq \omega_n} \sqrt{n} |\lambda_{F_n}^*(c) - \lambda_{F_n}^*(t_0) - \lambda_F(c)| \\ &= \sup_{|c-t_0| \leq \omega_n} \left| \frac{1}{\sqrt{n}} \sum_{i=1}^n d_\tau (F_n(X_i)) [-2(X_i - c) \\ &+ 2(X_i - t_0)] + 2\sqrt{n} \int d_\tau (F_X(x))(x - c) dF_X(x) \right| \\ &= \sup_{|c-t_0| \leq \omega_n} \left| \frac{1}{\sqrt{n}} \sum_{i=1}^n d_\tau (F_n(X_i)) (2(c - t_0)) + 2\sqrt{n} \int d_\tau (F_X(x)) x dF_X(x) - 2\sqrt{n} c \right| \\ &= \sup_{|c-t_0| \leq \omega_n} \left| \frac{1}{\sqrt{n}} \sum_{i=1}^n d_\tau (F_n(X_i)) (2(c - t_0)) + 2\sqrt{n} (t_0 - c) \right| \\ &\leq \sup_{|c-t_0| \leq \omega_n} 2\sqrt{n} |c - t_0| \cdot \left| \frac{1}{n} \sum_{i=1}^n d_\tau \left(\frac{i}{n+1} \right) - 1 \right| \\ &\leq 2\sqrt{n} \omega_n \left| \frac{1}{n} \sum_{i=1}^n d_\tau \left(\frac{i}{n+1} \right) - 1 \right|. \end{split}$$

Suppose d_{τ} is Lipschitz continuous with constant M. Then

$$\left|\frac{1}{n}\sum_{i=1}^{n}\left(d_{\tau}\left(\frac{i}{n+1}\right)-1\right)\right| = \left|\frac{1}{n}\sum_{i=1}^{n}\left(d_{\tau}\left(\frac{i}{n+1}\right)-\int_{0}^{1}d_{\tau}(x)\mathrm{d}x\right)\right| = \left|\sum_{i=1}^{n}\left(\frac{1}{n}d_{\tau}\left(\frac{i}{n+1}\right)-\int_{\frac{i-1}{n}}^{\frac{i}{n}}d_{\tau}(x)\mathrm{d}x\right)\right|$$
$$\leq \sum_{i=1}^{n}\left|\frac{1}{n}d_{\tau}\left(\frac{i}{n+1}\right)-\int_{\frac{i-1}{n}}^{\frac{i}{n}}d_{\tau}(x)\mathrm{d}x\right|$$
$$\leq \sum_{i=1}^{n}\int_{\frac{i-1}{n}}^{\frac{i}{n}}\left|d_{\tau}\left(\frac{i}{n+1}\right)-d_{\tau}(x)\right|\mathrm{d}x$$
$$\leq \sum_{i=1}^{n}\frac{M}{n^{2}} = \frac{M}{n}.$$

Hence

$$\sup_{|c-t_0| \le \omega_n} \sqrt{n} |\lambda_{F_n}^*(c) - \lambda_{F_n}^*(t_0) - \lambda_F(c)| \le \left| 2\omega_n \frac{M}{\sqrt{n}} \right| \to 0 \text{ when } \omega_n \to 0.$$

S2.2 Loss function in entry G2 of Table 2

Consider the loss function $\ell_{\delta}(x,c) = -c|x-b|^{\delta} + \frac{c^2}{2}$ corresponding to $t_0 = \mathbb{E}[|X_{D_{\tau}} - b|^{\delta}]$. Here, $\ell'_{\delta}(x,c) = -|x-b|^{\delta} + c$. We have

$$\begin{split} \sqrt{n} |\lambda_{F_n}^*(c) - \lambda_{F_n}^*(t_0) - \lambda_F(c)| &= \left| \frac{1}{\sqrt{n}} \sum_{i=1}^n d_\tau (F_n(X_i))(c - t_0) + \sqrt{n} \int_{-\infty}^{+\infty} |x - b|^\delta d_\tau (F_X(x)) f_X(x) \mathrm{d}x - \sqrt{n} c \right| \\ &= \left| \frac{1}{\sqrt{n}} \sum_{i=1}^n d_\tau (F_n(X_i))(c - t_0) - \sqrt{n} (c - t_0) \right| \\ &= \sqrt{n} |c - t_0| \cdot \left| \frac{1}{n} \sum_{i=1}^n d_\tau (F_n(X_i)) - 1 \right|. \end{split}$$

By the same reasoning as in the case of square loss, we obtain the equicontinuity of $\ell_{\delta}(x,c)$. This is under the assumption that d_{τ} is Lipschitz continuous.

S2.3 Loss function $\ell_{\delta}(x,c) = (1-c)^2 \mathbb{1}_{\{x \ge 0\}} x - c^2 x \mathbb{1}_{\{x < 0\}}$ This loss function corresponds to $t_0 = \frac{\mathbb{E}[X_{D_{\tau}} \mathbb{1}_{\{X_{D_{\tau}} \ge 0\}}]}{\mathbb{E}[|X_{D_{\tau}}|]}$. Here, $\ell'_{\delta}(x,c) = 2c|x| - 2x\mathbb{1}_{\{x \ge 0\}}$. We have

$$\begin{split} \sqrt{n} |\lambda_{F_n}^*(c) - \lambda_{F_n}^*(t_0) - \lambda_F(c)| &= \Big| \frac{1}{\sqrt{n}} \sum_{i=1}^n d_\tau (F_n(X_i)) [2|X_i|(c-t_0)] \\ &- 2c\sqrt{n} \int_{-\infty}^{+\infty} |x| d_\tau (F_X(x)) f_X(x) dx - 2\sqrt{n} \int_{0}^{+\infty} x d_\tau (F_X(x)) f_X(x) dx \Big| \\ &= \Big| \frac{1}{\sqrt{n}} \sum_{i=1}^n d_\tau (F_n(X_i)) [2|X_i|(c-t_0)] \\ &- 2c\sqrt{n} \int_{-\infty}^{+\infty} |x| d_\tau (F_X(x)) f_X(x) dx - 2\sqrt{n} t_0 \int_{-\infty}^{+\infty} |x| d_\tau (F_X(x)) f_X(x) dx \Big| \\ &= \Big| \frac{1}{\sqrt{n}} \sum_{i=1}^n d_\tau (F_n(X_i)) [2|X_i|(c-t_0)] - 2(c-t_0)\sqrt{n} \int_{-\infty}^{+\infty} |x| d_\tau (F_X(x)) f_X(x) dx \Big| \\ &= 2|c-t_0| \cdot \Big| \frac{1}{\sqrt{n}} \sum_{i=1}^n d_\tau (F_n(X_i)) |X_i| - \sqrt{n} \int_{-\infty}^{+\infty} |x| d_\tau (F_X(x)) f_X(x) dx \Big|, \end{split}$$

where we used the definition of t_0 in the second equality. It is clear that

$$P\left(\sup_{|c-t_{0}|\leq\omega_{n}}\sqrt{n}|\lambda_{F_{n}}^{*}(c)-\lambda_{F_{n}}^{*}(t_{0})-\lambda_{F}(c)|\geq\epsilon\right)$$

$$\leq P\left(2\omega_{n}|\frac{1}{\sqrt{n}}\sum_{i=1}^{n}d_{\tau}(F_{n}(X_{i}))|X_{i}|-\sqrt{n}\int_{-\infty}^{+\infty}|x|d_{\tau}(F_{X}(x))f_{X}(x)dx|\geq\epsilon\right)$$

$$\leq P\left(2\omega_{n}|\frac{1}{\sqrt{n}}\sum_{i=1}^{n}(d_{\tau}(F_{n}(X_{i}))-d_{\tau}(F_{X}(X_{i}))|X_{i}||\geq\frac{\epsilon}{2}\right)$$
(S2.1)

$$+ P\left(2\omega_n\sqrt{n}|\frac{1}{n}\sum_{i=1}^n d_{\tau}(F_X(X_i))|X_i| - \int_{-\infty}^{+\infty} |x|d_{\tau}(F_X(x))f_X(x)dx| \ge \frac{\epsilon}{2}\right).$$
 (S2.2)

We consider the latter two terms separately. For the first term (S2.1) we have under the assumption that

 d_{τ} is Lipschitz continuous

$$P\left(2\omega_n \left|\frac{1}{\sqrt{n}}\sum_{i=1}^n (d_{\tau}(F_n(X_i)) - d_{\tau}(F_X(X_i))|X_i| \right| \ge \frac{\epsilon}{2}\right)$$

$$\leq P\left(2\omega_n M \frac{1}{\sqrt{n}}\sum_{i=1}^n |F_n(X_i) - F_X(X_i)| \cdot |X_i| \ge \frac{\epsilon}{2}\right)$$

$$\leq P\left(2\omega_n M \sqrt{n} \sup_{x \in \mathbb{R}} |F_n(x) - F_X(x)| \cdot \frac{1}{n} \sum_{i=1}^n |X_i| \ge \frac{\epsilon}{2}\right) := P(|A_n \cdot B_n| \ge \frac{\epsilon}{2}),$$

where $A_n := 2\omega_n M \sqrt{n} \sup_{x \in \mathbb{R}} |F_n(x) - F_X(x)|$ and $B_n := n^{-1} \sum_{i=1}^n |X_i|$. We know by the weak law of large numbers that $B_n \xrightarrow{P} \mathbb{E}[|X|]$, if $\mathbb{E}[|X|] < \infty$. Hence, it suffices to show $A_n \xrightarrow{P} 0$. Denote $F_n^*(x) = n^{-1} \sum_{i=1}^n \mathbb{1}_{\{X_i \leq x\}}$ and observe

$$P(|A_n| \ge \epsilon) \le P\left(2\omega_n M\sqrt{n} \sup_{x \in \mathbb{R}} |F_n^*(x) - F_X(x)| \ge \frac{\epsilon}{2}\right) + P\left(2\omega_n M\sqrt{n} \sup_{x \in \mathbb{R}} |F_n^*(x) - F_n(x)| \ge \frac{\epsilon}{2}\right).$$
(S2.3)

The first term goes to zero by Theorem A from p. 59 in Serfling (1980), i.e. we have

$$P\left(\sup_{x\in\mathbb{R}}|F_n^*(x) - F_X(x)| \ge \frac{\epsilon}{2\omega_n M\sqrt{n}}\right) \le Ce^{-2n \cdot \frac{\epsilon^2}{4\omega_n^2 M^2 n}},$$

For the second term, note that $\sup_{x \in \mathbb{R}} |F_n^*((x) - F_n(x)| = (n+1)^{-1}$, and therefore $2\omega_n M\sqrt{n} \sup_{x \in \mathbb{R}} |F_n^*(x) - F_n(x)| = 2\omega_n M\sqrt{n}(n+1)^{-1}$ which tends to zero as $n \to \infty$. Hence, the second term in (S2.3) is zero for n sufficiently large. In total we showed $P(|A_n| \ge \epsilon) \to 0$ as $n \to \infty$.

We now consider the second term (S2.2). Denote $Y_n = n^{-1} \sum_{i=1}^n d_{\tau}(F_X(X_i))|X_i|$. If $\operatorname{Var}\{d_{\tau}(F_X(X))|X|\} < \infty$, then by the central limit theorem we obtain as $n \to \infty$

$$P\left(2\omega_n\sqrt{n}\Big|\frac{1}{n}\sum_{i=1}^n d_{\tau}(F_X(X_i))|X_i| - \int_{-\infty}^{+\infty} |x|d_{\tau}(F_X(x))f_X(x)dx\Big| \ge \frac{\epsilon}{2}\right)$$
$$= P\left(2\omega_n\sqrt{n}|Y_n - \mathbb{E}[Y_n]| \ge \frac{\epsilon}{2}\right) = P\left(\sqrt{n}|Y_n - \mathbb{E}[Y_n]| \ge \frac{\epsilon}{4\omega_n}\right) \to 0.$$

Hence, also the second -term (S2.2) goes to zero as $n \to \infty$.

In summary, we proved that for every sequence $\omega_n \to 0$

$$\sup_{|c-t_0| \le \omega_n} \sqrt{n} |\lambda_{F_n}^*(c) - \lambda_{F_n}^*(t_0) - \lambda_F(c)| \xrightarrow{P} 0,$$

and hence the equicontinuity Assumption (A10) is satisfied for this loss function, under the condition that d_{τ} is Lipschitz continuous with $\mathbb{E}[|X|] < \infty$ and $\operatorname{Var}\{d_{\tau}(F_X(X))|X|\} < \infty$.

S2.4 Loss function $\ell_{\delta}(x,c) = |x|(c-x)^2$

For this loss function the generalized extremile equals $t_0 = \frac{\mathbb{E}[X_{D_T}^2]}{\mathbb{E}[|X_{D_T}|]}$. Here, $\ell'_{\delta}(x,c) = 2|x|(c-x)$. We have

$$\begin{split} \sqrt{n} |\lambda_{F_n}^*(c) - \lambda_{F_n}^*(t_0) - \lambda_F(c)| \\ &= \Big| \frac{1}{\sqrt{n}} \sum_{i=1}^n d_{\tau} F_n(X_i) |2| X_i | (c - t_0) \\ &- 2c \sqrt{n} \int_{-\infty}^{+\infty} |x| d_{\tau} (F_X(x)) f_X(x) dx + 2\sqrt{n} \int_{-\infty}^{+\infty} x^2 d_{\tau} (F_X(x)) f_X(x) dx \Big| \\ &= \Big| \frac{1}{\sqrt{n}} \sum_{i=1}^n d_{\tau} (F_n(X_i)) 2| X_i | (c - t_0) - 2c \sqrt{n} \int_{-\infty}^{+\infty} |x| d_{\tau} (F_X(x)) f_X(x) dx + 2\sqrt{n} t_0 \Big| \\ &= 2|c - t_0| \cdot \Big| \frac{1}{\sqrt{n}} \sum_{i=1}^n d_{\tau} (F_n(X_i)) |X_i| - \sqrt{n} \int_{-\infty}^{+\infty} |x| d_{\tau} (F_X(x)) f_X(x) dx \Big|. \end{split}$$

For the second equality, we used the definition of t_0 . The result follows by the same reasoning as in the case of the loss function $\ell_{\delta}(x,c) = (1-c)^2 \mathbb{1}_{\{x \ge 0\}} x - c^2 x \mathbb{1}_{\{x < 0\}}$ in Section S2.3. Hence, we obtain equicontinuity under the assumption that d_{τ} is Lipschitz continuous; and the assumptions that $\mathbb{E}[|X|] < \infty$ and $\operatorname{Var}\{d_{\tau}(F_X(X))|X|\} < \infty$.

S2.5 Esscher loss function (entry 6 in Table 1)

Consider the Esscher loss $\ell_{\delta}(x,c) = (c-x)^2 e^{\delta x}$, corresponding to $t_0 = \frac{\mathbb{E}[X_{D_{\tau}} e^{\delta X_{D_{\tau}}}]}{\mathbb{E}[e^{\delta X_{D_{\tau}}}]}$. Here, $\ell'_{\delta}(x,c) = 2(c-x)e^{\delta x}$. We have

$$\begin{split} \sqrt{n} |\lambda_{F_n}^*(c) - \lambda_{F_n}^*(t_0) - \lambda_F(c)| \\ &= \Big| \frac{1}{\sqrt{n}} \sum_{i=1}^n d_\tau(F_n(X_i)) 2e^{\delta X_i}(c-t_0) \\ &- 2c\sqrt{n} \int_{-\infty}^{+\infty} e^{\delta x} d_\tau(F_X(x)) f_X(x) dx + 2\sqrt{n} \int_{-\infty}^{+\infty} x e^{\delta x} d_\tau(F_X(x)) f_X(x) dx \Big| \\ &= \Big| \frac{1}{\sqrt{n}} \sum_{i=1}^n d_\tau(F_n(X_i)) 2e^{\delta X_i}(c-t_0) - 2c\sqrt{n} \int_{-\infty}^{+\infty} e^{\delta x} d_\tau(F_X(x)) f_X(x) dx + 2\sqrt{n} t_0 \Big| \\ &= 2|c-t_0| \cdot \Big| \frac{1}{\sqrt{n}} \sum_{i=1}^n d_\tau(F_n(X_i)) e^{\delta X_i} - \sqrt{n} \int_{-\infty}^{+\infty} e^{\delta x} d_\tau(F_X(x)) f_X(x) dx \Big|. \end{split}$$

We again used the definition of t_0 . The result now follows by a similar reasoning as in the case of the loss function $\ell_{\delta}(x,c) = (1-c)^2 \mathbb{1}_{\{x \ge 0\}} x - c^2 x \mathbb{1}_{\{x < 0\}}$ in Section S2.3. We obtain equicontinuity under the assumption that d_{τ} is Lipschitz continuous; and that $\mathbb{E}[|e^{\delta X}|] < \infty$ and $\operatorname{Var}\{d_{\tau}(F_X(X))e^{\delta X}\} < \infty$.

S2.6 Loss function $\ell_{\delta}(x,c) = \frac{1}{\delta}e^{\delta c} - e^{-\delta x}c$

The generalized extremile associated to this loss function is $t_0 = \frac{1}{\delta} \log(\mathbb{E}[e^{-\delta X_{D_\tau}}])$. Here, $\ell'_{\delta}(x,c) = e^{\delta c} - e^{-\delta x}$. We have

$$\begin{split} \sqrt{n} |\lambda_{F_n}^*(c) - \lambda_{F_n}^*(t_0) - \lambda_F(c)| &= \left| \frac{1}{\sqrt{n}} \sum_{i=1}^n d_{\tau}(F_n(X_i))(e^{\delta c} - e^{\delta t_0}) - \sqrt{n}e^{\delta c} + \sqrt{n} \int_{-\infty}^{+\infty} e^{-\delta x} d_{\tau}(F_X(x))f_X(x) dx \right| \\ &= \left| \frac{1}{\sqrt{n}} \sum_{i=1}^n d_{\tau}(F_n(X_i))(e^{\delta c} - e^{\delta t_0}) - \sqrt{n}e^{\delta c} + \sqrt{n}e^{t_0\delta} \right| \\ &= |e^{\delta c} - e^{\delta t_0}| \cdot \left| \frac{1}{\sqrt{n}} \sum_{i=1}^n d_{\tau}(F_n(X_i)) - \sqrt{n} \right|. \end{split}$$

Note that $\sup_{|c-t_0| \leq \omega_n} |e^{\delta c} - e^{\delta t_0}| \leq \sup_{|c-t_0| \leq \omega_n} K |\delta c - \delta t_0| \leq K \delta \omega_n$, for some constant K. Indeed, this is because any continuously differentiable function is locally Lipschitz. The result follows by a similar reasoning as in the case of square loss.

S3 Section 3.3: further explanation regarding Remark 3.6

When D_{τ} is the cumulative distribution function corresponding to a uniform random variable, the variance formula given in Corollary 3.3 reduces to (25). Recall when $D_{\tau}(u) = u$ for $u \in [0, 1]$ then $d_{\tau}(u) = 1$ for $u \in [0, 1]$ and $X_{D_{\tau}} = X$. Also $D_{\tau}(F_X(t_0)) = F_X(t_0)$. Hence the denominator in Corollary 3.3 reduces to

$$\left(-4\delta F_X(t_0) + 2\delta + 2F_X(t_0)\right)^2 = 4\left[\delta\left(1 - F_X(t_0)\right) + (1 - \delta)F_X(t_0)\right]^2.$$

It remains to look at the the numerator of (25). Note that

$$\mathbb{E}\left[\left(I_{\delta}(t_0, X)\right)^2\right] = \operatorname{Var}(I_{\delta}(t_0, X)) + \left(\mathbb{E}[I_{\delta}(t_0, X)]\right)^2.$$

By Example 4 on p. 43 in Bellini et al. (2014) we know that the second term is equal to zero. Observe,

$$\operatorname{Var}(I_{\delta}(t_0, X)) = \delta^2 \operatorname{Var}((X - t_0) \mathbf{1}_{\{X \ge t_0\}}) + (1 - \delta)^2 \operatorname{Var}((X - t_0) \mathbf{1}_{\{X < t_0\}}) - 2\delta(1 - \delta) \operatorname{cov}((X - t_0) \mathbf{1}_{\{X \ge t_0\}}, (X - t_0) \mathbf{1}_{\{X < t_0\}}).$$
(S3.1)

In our calculations, we will make use of two equality's (see pp. 116–117 in Shorack (2000))

$$\operatorname{Cov}(X,Y) = \int_{-\infty}^{+\infty} \int_{-\infty}^{+\infty} [F_{X,Y}(x,y) - F_X(x)F_Y(y)] \mathrm{d}x \mathrm{d}y$$

and

$$\operatorname{Var}(X) = \int_{-\infty}^{+\infty} \int_{-\infty}^{+\infty} [F_X(\min\{x, y\}) - F_X(x)F_X(y)] \mathrm{d}x \mathrm{d}y$$

Note that $F_{(X-t_0)1_{\{X \ge t_0\}}}(u) = F_X(u+t_0)1_{\{u>0\}}$. Hence, we have

$$\begin{aligned} \operatorname{Var}((X-t_0)1_{\{X \ge t_0\}}) &= \int_{-\infty}^{+\infty} \int_{-\infty}^{+\infty} [F_X(\min\{x,y\}+t_0)1_{\{\min\{x,y\}>0\}} \\ &\quad -F_X(x+t_0)F_X(y+t_0)1_{\{x>0\}}1_{\{y>0\}}] dxdy \\ &= \int_{-\infty}^{+\infty} \int_{-\infty}^{+\infty} [F_X(\min\{x-t_0,y-t_0\}+t_0)1_{\{\min\{x-t_0,y-t_0\}>0\}} \\ &\quad -F_X(x)F_X(y)1_{\{x>t_0\}}1_{\{y>t_0\}}] dxdy \\ &= \int_{t_0}^{+\infty} \int_{t_0}^{+\infty} [F_X(\min\{x,y\}) - F_X(x)F_X(y)] dxdy. \end{aligned}$$

For the second equality we used a change of variables.

Similarly, by using $F_{(X-t_0)1_{\{X < t_0\}}}(u) = F_X(u+t_0)1_{\{u < 0\}} + 1_{\{u > 0\}}$ we obtain

$$\begin{aligned} \operatorname{Var}((X-t_0)1_{\{X < t_0\}}) &= \int_{-\infty}^{+\infty} \int_{-\infty}^{+\infty} \left[F_X(\min\{x,y\} + t_0)1_{\{\min\{x,y\} < 0\}} + 1_{\{\min\{x,y\} > 0\}} - (F_X(x+t_0)1_{\{x < 0\}} + 1_{\{x > 0\}})(F_X(y+t_0)1_{\{y < 0\}} + 1_{\{y > 0\}}) \right] \mathrm{d}x\mathrm{d}y \\ &= \int_{-\infty}^{+\infty} \int_{-\infty}^{+\infty} \left[1_{\{\min\{x,y\} > 0\}} - 1_{\{x > 0\}} 1_{\{y > 0\}} \right] \mathrm{d}x\mathrm{d}y \\ &+ \int_{-\infty}^{+\infty} \int_{-\infty}^{+\infty} \left[F_X(\min\{x,y\} + t_0)1_{\{\min\{x,y\} < 0\}} - F_X(x+t_0)1_{\{x < 0\}} F_X(y+t_0)1_{\{y < 0\}} \right] \mathrm{d}x\mathrm{d}y \\ &- \int_{-\infty}^{+\infty} \int_{-\infty}^{+\infty} F_X(x+t_0)1_{\{x < 0\}} 1_{\{y > 0\}} \mathrm{d}x\mathrm{d}y \\ &- \int_{-\infty}^{+\infty} \int_{-\infty}^{+\infty} F_X(y+t_0)1_{\{x > 0\}} 1_{\{y < 0\}} \mathrm{d}x\mathrm{d}y \\ &= \int_{-\infty}^{0} \int_{-\infty}^{0} \left[F_X(\min\{x,y\} + t_0) - F_X(x+t_0)F_X(y+t_0) \right] \mathrm{d}x\mathrm{d}y \\ &= \int_{-\infty}^{t_0} \int_{-\infty}^{t_0} \left[F_X(\min\{x,y\}) - F_X(x)F_X(y) \right] \mathrm{d}x\mathrm{d}y. \end{aligned}$$

Most parts of the long expression in the second equality cancel out. The first term of the expression is equal to zero. The second term can be split into three parts. Two of those parts cancel out with the third and fourth term. The remaining part is given in the third equality. For the last equality, we again made use of a change of variables.

Observe that

$$F_{(X-t_0)1_{\{X \ge t_0\}},(X-t_0)1_{\{X < t_0\}}}(x,y) = \begin{cases} 0 & \text{if } x < 0\\ F_X(x+t_0) & \text{if } x, y > 0\\ F_X(y+t_0) & \text{if } x > 0 \text{ and } y < 0. \end{cases}$$

Because of this, we obtain

$$\begin{aligned} \operatorname{Cov}((X-t_0)1_{\{X \ge t_0\}}, (X-t_0)1_{\{X < t_0\}}) \\ &= \int_0^{+\infty} \int_0^{+\infty} F_X(x+t_0) \mathrm{d}x \mathrm{d}y + \int_{-\infty}^0 \int_0^{+\infty} F_X(y+t_0) \mathrm{d}x \mathrm{d}y \\ &\quad - \int_{-\infty}^{+\infty} \int_{-\infty}^{+\infty} \left[F_X(x+t_0)1_{\{x > 0\}} (F_X(y+t_0)1_{\{y < 0\}} + 1_{\{y > 0\}}) \right] \mathrm{d}x \mathrm{d}y \\ &= \int_0^{+\infty} \int_0^{+\infty} F_X(x+t_0) \mathrm{d}x \mathrm{d}y + \int_{-\infty}^0 \int_0^{+\infty} F_X(y+t_0) \mathrm{d}x \mathrm{d}y \\ &\quad - \left(\int_{-\infty}^0 \int_0^{+\infty} F_X(x+t_0) F_X(y+t_0) \mathrm{d}x \mathrm{d}y + \int_0^{+\infty} \int_0^{+\infty} F_X(x+t_0) \mathrm{d}x \mathrm{d}y \right) \\ &= \int_{-\infty}^{t_0} \int_{t_0}^{+\infty} [F_X(y) - F_X(x) F_X(y)] \mathrm{d}x \mathrm{d}y. \end{aligned}$$

For the last equality, we again made use of a change of variables.

Plugging all parts into equation (S3.1) proves the stated equality.

S4 Simulation studies: additional table and figure

Simulation study 1

Table S1 summarizes the simulation results by providing estimated bias, variance and MSE of the estimator T_n^* . The results for samples drawn from a standard normal distribution are displayed in the first three rows of Table S1; and these for samples drawn from a standard exponential distribution in the last three rows. Note that the mean squared error increases as τ increases. The largest part of the MSE seems to be due to the variance, at least for the larger values of τ , for which performance is also a bit worse for the exponential distribution. In Figure S1 the asymptotic variance of the estimator T_n^* is depicted for each of the two underlying distributions, revealing indeed that for values of τ larger than (approximately) 0.30, the asymptotic variances for the exponential distribution are substantially larger than these for a normal distribution.

Table S1: Simulation study 1. Mean squared error (MSE), bias and variance of the estimator T_n^* . For accompanying results, see Figure 2.

	$\tau = 0.1$		$\tau = 0.9$		$\tau = 0.95$			
	n = 50	n = 800	n = 50	n = 800	n = 50	n = 800		
	$\mathcal{N}(0;1)$							
MSE	$2.78 \cdot 10^{-2}$	$1.71 \cdot 10^{-3}$	$9.66 \cdot 10^{-2}$	$6.41 \cdot 10^{-3}$	$1.59 \cdot 10^{-1}$	$1.08 \cdot 10^{-2}$		
Bias	$3.53 \cdot 10^{-2}$	$1.49 \cdot 10^{-3}$	$-5.54 \cdot 10^{-2}$	$2.30\cdot10^{-4}$	$-1.31 \cdot 10^{-1}$	$-6.43 \cdot 10^{-3}$		
Variance	$2.65 \cdot 10^{-2}$	$1.70 \cdot 10^{-3}$	$9.35 \cdot 10^{-2}$	$6.41 \cdot 10^{-3}$	$1.41 \cdot 10^{-1}$	$1.08 \cdot 10^{-2}$		

	Expo (1)							
MSE	$4.77 \cdot 10^{-3}$	$3.03 \cdot 10^{-4}$	$6.89 \cdot 10^{-1}$	$4.42 \cdot 10^{-2}$	1.23	$8.71 \cdot 10^{-2}$		
			$-1.63 \cdot 10^{-1}$			$-4.34 \cdot 10^{-2}$		
Variance	$4.45 \cdot 10^{-3}$	$3.02\cdot 10^{-4}$	$6.62 \cdot 10^{-1}$	$4.36 \cdot 10^{-2}$	1.07	$8.52 \cdot 10^{-2}$		

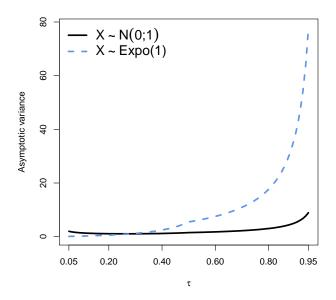


Figure S1: Simulation study. The asymptotic variances of the estimator T_n^* , for an underlying normal distribution and and an exponential distribution, as a function of τ .

Simulation study 4

Figure S2 displays in dashed black lines the density estimates (based on 500 values) of our loss-based estimator $\sqrt{n}(T_n^* - t_0)$ for n = 100. The solid black line is the normal density with variance equal to (26). The dashed line and solid blue line represent the finite-sample distribution and the asymptotic distribution of the KM-based estimator. The left (respectively right) panels are results for estimating the 0.1th (respectively $\delta = 0.5$) quantile. The different rows display results for different censoring proportions.

Since overall the dashed black lines are quite close to the solid black lines, it appears that our loss-based estimator is asymptotically normal with variance as in (26). For the different censoring proportions, the asymptotic variance of both estimators is larger when δ is 0.5. The KM-based estimator shows a smaller (finite-sample) variance compared to the loss-based estimator. As the censoring proportion increases, the (finite-sample) distributions of the two different estimators become more distinct. As to be expected, there is an increase in variance for both estimators when the censoring proportion increases.

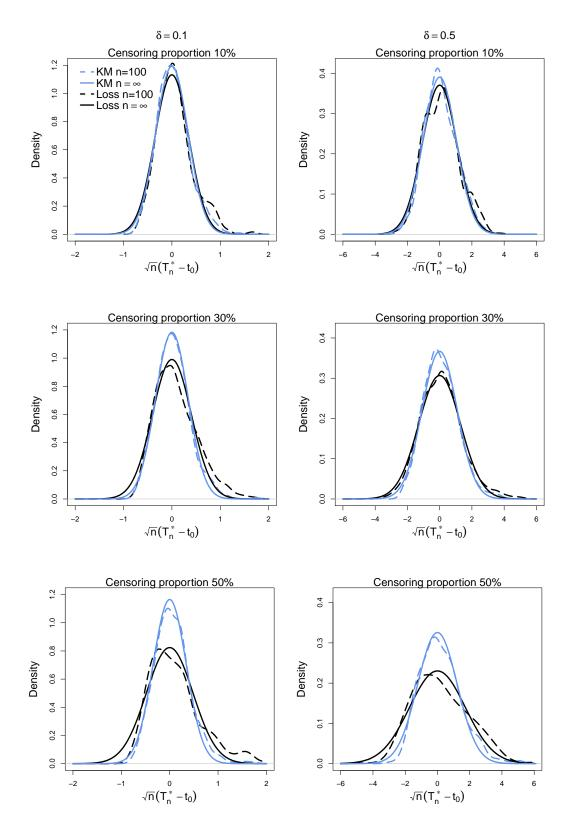


Figure S2: Simulation study 4. Finite-sample distribution of the (loss-based) estimator T_n^* and of the KMbased estimator. Density estimates of 500 values of $\sqrt{n}(T_n^* - t_0)$ for n = 100 in dashed black lines. The blue dashed lines are for the KM-based estimator. The solid black line is the normal density with variance equal to (26). The solid blue line represents the asymptotic distribution of the KM-based estimator.

S5 Real data example: additional plots

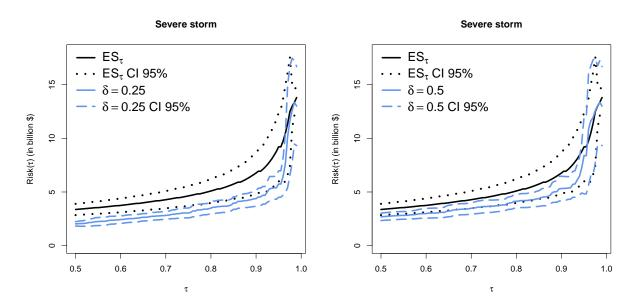


Figure S3: US disaster data. Estimates of severe storms, as in the top right panel of Figure 6, together with 95% asymptotic pointwise confidence intervals for the estimated 0.25th and 0.50h quantile curves. The asymptotic pointwise confidence intervals are constructed using (24).

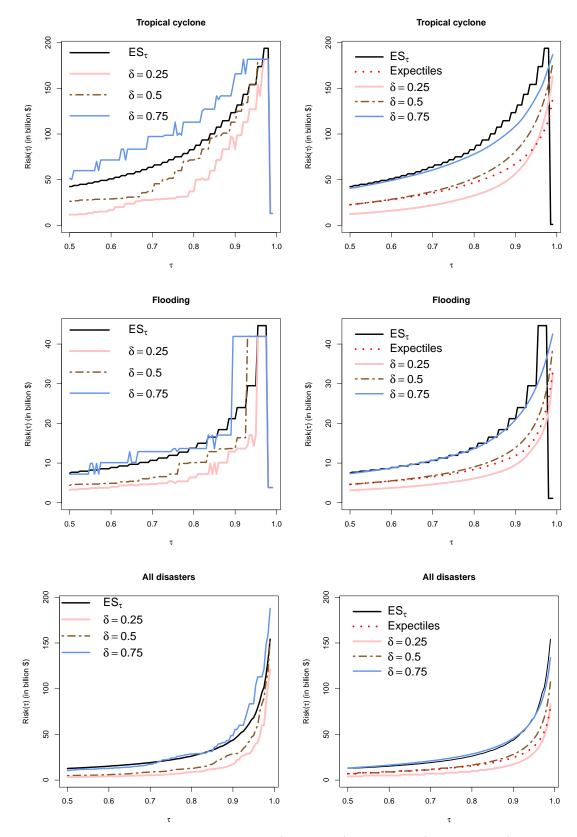


Figure S4: US disaster data. Tropical cyclones (top panels), Floodings (middle panels) and all disasters (bottom panels). Left: estimates of various ($\delta = 0.25, 0.5, 0.75$) expectiles of $X_{D_{\tau}}$ with D_{τ} corresponding to expected shortfall. Right: estimates of various ($\delta = 0.25, 0.5, 0.75$) expectiles of $X_{D_{\tau}}$ with $D_{\tau} = K_{\tau}$, i.e. corresponding to extremiles. In black, estimates of the usual expectiles.

References

- F. Bellini, B. Klar, A. Müller, and E. R. Gianin. Generalized quantiles as risk measures. Insurance: Mathematics and Economics, 54:41–48, 2014.
- J. Cai and Y. Wang. Reinsurance premium principles based on weighted loss functions. *Scandinavian Actuarial Journal*, 2019(10):903–923, 2019. doi:10.1080/03461238.2019.1628101.
- R. J. Serfling. Approximation Theorems of Mathematical Statistics. Wiley series in probability and mathematical statistics. 1980. ISBN 978-0471024033.
- G. R Shorack. Probability for Statisticians, volume 951. Springer, 2000.