Multi-class Temporal Logic Neural Networks

Danyang Li, Roberto Tron

Abstract-Time-series data can represent the behaviors of autonomous systems, such as drones and self-driving cars. The task of binary and multi-class classification for time-series data has become a prominent area of research. Neural networks represent a popular approach to classifying data; However, they lack interpretability, which poses a significant challenge in extracting meaningful information from them. Signal Temporal Logic (STL) is a formalism that describes the properties of timed behaviors. We propose a method that combines all of the above: neural networks that represent STL specifications for multi-class classification of time-series data. We offer two key contributions: 1) We introduce a notion of margin for multiclass classification, and 2) we introduce STL-based attributes for enhancing the interpretability of the results. We evaluate our method on two datasets and compare it with state-of-the-art baselines.

I. INTRODUCTION

Multi-class classification is an essential problem in Machine Learning (ML). In this paper, we are interested in classifying behaviors from time-series data: given a set of signals sampled over a period of time, we extract features that allow the signal to be assigned to one of the different known categories of interest. Many ML algorithms have been proposed to solve this type of multi-class classification problem; however, most of these algorithms produce models that are hard to interpret by a human, and it is, in general, difficult to identify the attributes (features) of a signal that distinguish one category from the others. Recently, temporal logic tools have attracted lots of attention due to the rich expressiveness and natural interpretability of temporal logic formulae. Signal Temporal Logic (STL) is an expressive formal language to describe the properties of time-series data. The quantitative satisfaction of STL formulae provides a formal way to assess how close a signal is to satisfy a given specification; the specification itself can also be expressed in a language understandable to humans. There have been encouraging results that return STL formulae for classification. However, most of the existing work only considers binary classification tasks [1]-[3]; this is probably due to the fact that the semantics of STL are tightly related to boolean logic, hence offering a natural way to distinguish only between two (positive versus negative) classes. Few studies have been done to introduce the STL technique to a multi-class classifier.

Attribute-based classification is a method intuited by how humans distinguish objects [4]. Humans detect different objects from a high-level description comprising arbitrary semantic attributes. The authors in [4] propose a system that can detect a list of attributes transcending between the classes. The attribute-based classification is statistically efficient since the knowledge about attributes is obtained from different classes. New classes not observed during training can be detected based on their attribute representation without the necessity for an additional training phase, which is also known as zero-shot learning. In the domain of autonomous systems, such as robots or drones, their trajectories typically involve the execution of a series of tasks. Tasks often overlap or intersect within a group of autonomous entities to facilitate efficient coordination. The attribute-based classification method categorizes autonomous system trajectories by discerning and learning individual task specifications. However, most attribute-based classification methods focus on classifying images instead of time-series data [5]-[7].

Various techniques have been proposed to solve multiclass classification problems [8]. One of the traditional approaches is to convert the multi-class task to multiple binary classification tasks, which can be solved using existing binary classification techniques, such as Support Vector Machine (SVM) [9]. Others solve the problem by using algorithms that can directly handle multiple classes. For instance, one of the simplest methods is k-Nearest Neighbors, which separates the data into k groups based on the distance to k class of training examples [10]. A more advanced technique that produces more compact models is Decision Trees (DT), which splits the data using sequential decisions across nodes arranged in a tree, and where the leaves of the tree represent class decisions [11]. Neural networks designate each neuron in the output layer as the identification for one class [12]. However, these techniques produce models that are either hard to interpret or too complex to combine with the idea of attributes.

Efforts have been made to incorporate temporal logic tools to improve the interpretability of the classification models. Existing work includes combining the neural network with weighted signal temporal logic [13]–[16], extending SVMs to Support Vector Machine-Signal Temporal Logic (SVM-STL) [17], building a decision tree that can be represented as signal temporal logic formulae [3]. These methods, however, focus only on binary classification based on the signs of the quantitative satisfaction of the signal temporal logic formulae. We are aware of two previous works for multiclass classification with DTs STL specifications [17], [18]. Both methods learn the parameters of Parametric Signal Temporal Logic (PSTL). Nevertheless, the DT method is not able to employ attribute learning since a signal ends up at only a single node of DT but may satisfy multiple attributes simultaneously. The efficiency of the decision tree

¹This work was supported in part by MIT Lincoln Laboratory MAESTRO program.

²The authors are with the Mechanical Engineering Department, Boston University, Boston, MA 02215, USA. danyangl@bu.edu, tron@bu.edu

method is restricted by its depth and the sample size of the dataset. Moreover, they only consider the signs (satisfaction or violation) of the STL formulae and discard the quantitative semantics.

Contributions: First, we propose a neural network that can be translated to STL formulae for specifying the attributes of signals. Second, we propose a novel margin-based loss function that leverages the quantitative semantics of the STL formulae and explicitly improves the separation between the data. Third, we evaluate our approach on two datasets and highlight the performance of our approach compared to existing methods.

II. PRELIMINARIES

A. Error-Correcting Output Codes

The error-correcting output codes (ECOC) technique is a distributed output representation approach in multi-class learning problems [19]. It has been shown that this output representation is robust with respect to changes in sample size and can reduce overfitting.

The ECOC approach considers the label of each class as a unique codeword, i.e., an arbitrary binary string. The codewords are mapped to a binary coding matrix E with crows and n columns, where c is the number of classes and nis the number of codeword bits. The length of the codeword, i.e., the number of columns of the coding matrix, must be sufficient to represent c unique labels. The codeword for each class is decided before the training; in general, it is selected to maximize its separation distance from the other codewords. The classifier f is defined by aggregating the output of nbinary classifiers f_1, f_2, \ldots, f_n , each corresponding to one column of the coding matrix.

The coding matrix E takes the values $\{1, -1\}$ to integrate with the STL inference method. Table I shows an example of a coding matrix, where + represents +1 and - represents -1. During the training process, the grounded-truth output of the *i*-th binary classifier f_i is specified by the *i*-th bit of these codewords. For example, $f_2(x) = 1$ if x belongs to class 1 or class 4, $f_2(x) = -1$ if x belongs to class 2 or class 3. The prediction of the classifier f is based on the distance between the codeword obtained by f_1, \ldots, f_n and the codewords in the matrix. In our context, each classifier is correlated to an attribute specified by an STL formula.

	f_1	f_2	f_3
Class 1	-	+	-
Class 2	-	-	+
Class 3	+	-	-
Class 4	-	+	+

TABLE I: Example of a 3-bit error-correcting output code for a 4-class problem.

B. Signal Temporal Logic

Signal Temporal Logic (STL) is a tool for specifying the spatial-temporal properties of time-series data. We denote a discrete-time, d-dimensional, time-series signal s as a finite

sequence $s(1), s(2), \ldots, s(l)$, where $s(\tau) \in \mathbb{R}^d$ is the value of signal s at time τ , l is the length of signal. The syntax of STL formulae is defined recursively as [20]:

$$\varphi ::= \pi \mid \neg \varphi \mid \varphi_1 \land \varphi_2 \mid \varphi_1 \lor \varphi_2 \mid \Diamond_I \varphi \mid \Box_I \varphi, \quad (1)$$

where π is a predicate in the form of $f(s) \sim \mu$, $\mu \in \mathbb{R}$, $\sim \in \{\leq, \geq\}$; the time interval $I = [t_1, t_2], t_1, t_2 \in \mathbb{N}, t_1 \leq t_2$. $\varphi, \varphi_1, \varphi_2$ denote STL formulae. We denote with \neg, \land, \lor the Boolean operators for negation, conjunction, and disjunction, and with \Diamond, \Box the temporal operators for eventually operator and always operator.

Definition 1 (Robustness): The robustness degree is the quantitative satisfaction of an STL formula given a signal *s*. This quantitative semantics is defined as:

$$r(s,\pi,\tau) = f(s(\tau)) - \mu, \tag{2a}$$

$$r(s,\neg\varphi,\tau) = -r(s,\varphi,\tau),$$
(2b)

$$r(s,\varphi_1 \land \varphi_2,\tau) = \min(r(s,\varphi_1,\tau),r(s,\varphi_2,\tau)), \quad (2c)$$

$$r(s,\varphi_1 \lor \varphi_2,\tau) = \max(r(s,\varphi_1,\tau),r(s,\varphi_2,\tau)), \quad (2\mathbf{d})$$

$$r(s, \Box_I \varphi, \tau) = \min_{\tau' \in \tau + I} r(s, \varphi, \tau'),$$
(2e)

$$r(s, \Diamond_I \varphi, \tau) = \max_{\tau' \in \tau + I} r(s, \varphi, \tau'), \tag{2f}$$

where $\tau + I \in [\tau + t_1, \tau + t_2]$ is a time interval. The real-valued robustness reports the extent to which the signal satisfies or violates an STL specification. Positive robustness $(r(s, \varphi) > 0)$ indicates that the signal *s* satisfies the STL formula φ , denoted as $s \models \varphi$. Negative (or zero) robustness $(r(s, \varphi) \le 0)$ implies the violation of the STL formula φ by signal *s*, denoted as $s \nvDash \varphi$.

C. NN-TLI

The Neural Network (NN) architecture for Temporal Logic Inference (TLI), called NN-TLI [13], is a method for binary classification. The NN-TLI learns an STL formula to classify desired and undesired behaviors as satisfying and violating the formula, respectively. The neural network consists of three layers: a predicate layer, a temporal layer, and a Boolean layer. The predicate layer learns q_m predicates, where q_m is the number of neurons in this layer. The temporal layer learns the time interval corresponding to these q_m predicates. In the Boolean layer, the network formulates the final STL formula using a conjunction-disjunction matrix M. The conjunctiondisjunction matrix M is a binary matrix defined as:

$$M = \begin{bmatrix} c_{11} & c_{12} & \dots & c_{1q_m} \\ c_{21} & c_{22} & \dots & c_{2q_m} \\ \vdots & \vdots & \ddots & \vdots \\ c_{p_m 1} & c_{p_m 2} & \dots & c_{p_m q_m} \end{bmatrix} \in \{0, 1\}^{p_m \times q_m}, \quad (3)$$

where q_m and p_m are hyperparameters of NN-TLI. The network learns the parameters of matrix M; it takes conjunction inside each row, followed by a disjunction between the rows based on the elements of the matrix. The learned STL formula ϕ is a *level-1* STL formula in the disjunctive normal form (DNF):

$$\phi = (\varphi_{11} \land \varphi_{12} \land \ldots \land \varphi_{1q_1}) \lor (\varphi_{21} \land \varphi_{22} \land \ldots \land \varphi_{2q_2}) \lor \\ \ldots \lor (\varphi_{p1} \land \varphi_{p2} \land \ldots \land \varphi_{pq_n}), \quad (4)$$

note that $p_m > p$, $q_m \ge \max\{q_1, \ldots, q_n\}$. The conjunctiondisjunction matrix only specifies the maximum complexity of the formula, which provides the flexibility to acquire a concise STL formula by learning elements c_{ij} 's of matrix M. For example, if the predicate layer and temporal layer learn 3 subformulae $\varphi_1, \varphi_2, \varphi_3$, and the learned conjunction- $\begin{bmatrix} 1 & 0 & 0 \end{bmatrix}$

disjunction matrix is a
$$3 \times 3$$
 matrix $M = \begin{bmatrix} 1 & 0 & 0 \\ 0 & 0 & 0 \\ 0 & 1 & 1 \end{bmatrix}$, the

final STL formula is $\phi = \varphi_1 \lor (\varphi_2 \land \varphi_3)$. For a signal *s*, if $s \models \phi$, it is predicted as the positive label; if $s \not\models \phi$, it is predicted as the negative label. Details of the learning process can be found in [13].

III. PROBLEM FORMULATION

We aim to capture the spatial-temporal attributes of signals, learning by STL formulae, and use these attributes for multiclass classification.

In attribute-based classification [4], the attribute representation $\mathbf{a}^y = [a_1^y, \dots, a_n^y]$ for class y is a fixed-length binary vector. We map the binary attribute representation to an ECOC table and consider the classifier for each attribute as an STL formula. The output of an STL formula is either a positive or non-positive value mapped to an element of \mathbf{a}^y . We can then use the prediction method of the ECOC approach to predict the class of a time-series signal.

We define a multi-class classification task with mutually exclusive classes, i.e., where each signal belongs to one and only one class. Consider a dataset with N discrete-time signals $S = \{(s^i, \mathbf{a}^i, y^i)\}_{i=1}^N$, where $s^i \in \mathbb{R}^{d \times l}$ is the *i*-th signal, l is the length of the signal; $\mathbf{a}^i \in \{-1, +1\}^n$ is the attribute label of the signal; $y^i \in C$ is the class of the signal; $C = \{1, \ldots, c\}$ is the set of classes, $|\mathcal{C}| = c$. Our goal is to learn *n* STL formulae $\phi_1, \phi_2, \ldots, \phi_n$ in the form of (4) such that these *n* STL formulae can be used as the binary classifiers f's explained in Section II-A and decide the class it belongs to. Based on the relation between attributes and classes, we introduce two forms of the problem:

Problem 1: (Attribute-based Classification) Given a dataset S, learn n STL formulae ϕ_1, \ldots, ϕ_n , such that:

$$\forall (s, \mathbf{a}, y) \in \mathcal{S}, (s \models \phi_i, \forall a_i = 1) \land (s \not\models \phi_j, \forall a_j = -1).$$
(5)

Problem 2: (Class-based Classification) Given a dataset S, learn n STL formulae ϕ_1, \ldots, ϕ_n to construct ψ_1, \ldots, ψ_c , such that:

$$\forall (s, \mathbf{a}, y) \in \mathcal{S}, (s \models \psi_y, y \in \mathcal{C}) \land (s \not\models \psi_{y'}, \forall y' \in \mathcal{C} \backslash y), (6)$$

where ψ_i is an *class decoder* STL formula defined as:

$$\psi_i = (\bigwedge_{j,a_j=1} \phi_j) \land (\bigwedge_{k,a_k=-1} \neg \phi_k), \forall i \in \mathcal{C}.$$
 (7)

Note that if a signal satisfies ψ_y , it automatically satisfies the attributes specified by the attribute label \mathbf{a}^y , and vice versa; hence, these two problem formulations are semantically the same. However, they lead to different forms for the loss function design.

IV. METHOD

We propose a method for multi-class classification of timeseries signals. Our approach is based on three components. First, we modify the NN-TLI binary classification architecture to a multiclass setting. Second, we introduce a novel notion of margin based on the multi-dimensional embedding produced by the formulae and define a loss function that uses this notion. Finally, we apply *loss-based decoding* based on the error-correcting output codes (ECOC) for the prediction.

A. Multi-class NN-TLI

Our proposed multi-class NN-TLI architecture is a generalization of the binary NN-TLI architecture. It uses a new conjunction-disjunction matrix M_m for multi-class problems, which we call the *multi-conjunction-disjunction matrix*. For a *c*-class classification problem, we define M_m as:

$$M_m = \begin{bmatrix} M_1 \\ \vdots \\ M_n \end{bmatrix} \in \{0, 1\}^{n \times p_m \times q_m}, \tag{8}$$

where M_i is a conjunction-disjunction matrix defined in (3). Each matrix M_i defines an STL formula ϕ_i , a Boolean combination of a subset of the subformulae pool. These attributes formulae are learned simultaneously thus can increase training efficiency and accuracy compared to learning n independent neural networks.

B. Multi-class Margin and Margin-based Loss

For the attribute-based classification (Problem 1), the multiclass NN-TLI can be translated to n STL formulae ϕ_1, \ldots, ϕ_n , and each signal s is associated with an *attribute vector* $\mathbf{r}_a(s) \in \mathbb{R}^n$ defined as:

$$\mathbf{r}_{a}(s) = (r(s,\phi_{1}), r(s,\phi_{2}), \dots, r(s,\phi_{n})) = (r_{a1}, r_{a2}, \dots, r_{an}).$$
(9)

In the rest of this paper, we denote r_{ak} as the robustness of ϕ_k given a sample; E as the ECOC coding matrix; $E(j, \cdot)$ as the *j*-th row of the matrix E; $E(\cdot, k)$ as the *k*-th column of the matrix E; E(j,k) as the *k*-th bit of the *j*-th row of the matrix E. For the class-based classification (Problem 2), we define a *class vector* $\mathbf{r}_y(s)$:

$$\mathbf{r}_{y}(s) = (r(s,\psi_{1}), r(s,\psi_{2}), \dots, r(s,\psi_{c})) = (r_{y1}, r_{y2}, \dots, r_{yc}),$$
(10)

where

$$r(s,\psi_j) = \min_{k=1,\dots,n} E(j,k) r_{ak}, \forall j \in \mathcal{C},$$
(11)

 r_{yj} is the robustness of ψ_j given a sample. The output vector $\mathbf{r}(s)$ of the multi-class NN-TLI is either an attribute vector or a class vector.

Inspired by the concept of margin in SVM [21], we introduce a novel notion of margin for multi-class STL inference. In traditional binary SVM classifiers, the margin is defined by the minimum distance between a training sample of either class and the separating hyperplane. The training algorithm then aims to find a hyperplane that maximizes this margin. In our multi-class NN-TLI, instead, we interpret each formula as a hyperplane aligned with the axis. Unlike SVM, the training algorithm does not change the position of this separating hyperplane but changes the position of the output vector \mathbf{r} for each sample. Therefore, we propose a new notion of margin for the multi-class STL classification.

Before providing the formal definition, we first introduce a class table $C \in \{-1, 1\}^{c \times c}$, which is a square ECOC matrix generated using one-hot encoding, i.e., the (i, j) entry of matrix C is

$$C(i,j) = \begin{cases} 1, & \text{if } i = j, \\ -1, & \text{otherwise,} \end{cases}$$
(12)

we then introduce the multi-class STL margin as follows:

Definition 2 (Multi-class STL margin): Given N input signals $\{(s^i, \mathbf{a}^i, y^i)\}_{i=1}^N$ and the corresponding output vectors $\{\mathbf{r}(s^i)\}_{i=1}^N$ produced by a multi-class NN-TLI model, the multi-class STL margin for attribute-based classification is a vector $\mathbf{m}_a = [m_{a1}, \dots, m_{an}]$ where

$$m_{ak} = \min_{i} \{ \operatorname{ReLU}(E(y^{i}, k)r_{ak}(s^{i})) \}, \forall k \in \{1, \dots, n\}$$
$$\operatorname{ReLU}(x) = \begin{cases} x, & \text{if } x > 0, \\ 0, & \text{otherwise.} \end{cases}$$
(13)

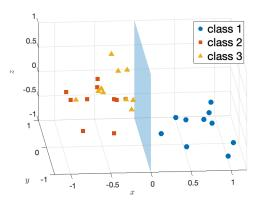
The *multi-class STL margin* for class-based classification is $\mathbf{m}_y = [m_{y1}, \dots, m_{yc}]$ where

$$m_{yj} = \min_{i} \{ \operatorname{ReLU}(C(y^i, j)r_{yj}(s^i)) \}, \forall j \in \{1, \dots, c\}.$$
(14)

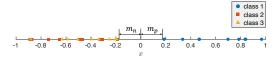
The margin of each STL formula can be interpreted as a distance from the correctly classified points to the origin in a subspace projected onto the coordinate axes. The margin can be considered as a quantitative measurement of the separation of signals. We can use the margin to find more expressive formulae to separate the data.

Example 1: Consider a three-class classification task with a class set $\{1, 2, 3\}$ and a class-based classification. The output space created by multi-class NN-TLI is \mathbb{R}^3 . The network maps the training samples to three-dimensional points, as shown in Figure 1a. We can project the points to one of the axes, e.g., the *x*-axis subspace shown in Figure 1b. From the problem statement, the points with positive *x*-coordinate satisfy ψ_1 , and those with negative *x*-coordinate violate ψ_1 . The margin of ψ_1 is $m_{y1} = \min\{m_p, m_n\}$.

We design the loss function to satisfy two requirements: (1) The loss is small if the inferred formula is satisfied by positive data and violated by negative data. (2) The loss is small if the inferred formula can achieve a large margin. The loss function for the attribute-based classification problem



(a) The three-dimensional output space



(b) The projection onto one-dimensional subspace

Fig. 1: Example of a three-dimensional output space.

for dataset S is defined as

$$L_a(\mathbf{r}_a, E) = \sum_{k=1}^n \sum_{i=1}^N \left(\text{ReLU} \left(m_{ak} - E(y^i, k) r_{ak}(s^i) \right) - \delta m_{ak} \right), \quad (15)$$

while the loss function for the class-based classification problem is

$$L_y(\mathbf{r}_y, C) = \sum_{j=1}^{c} \sum_{i=1}^{N} \left(\text{ReLU}(m_{yj} - C(y^i, j)r_{yj}(s^i)) - \delta m_{yj} \right), \quad (16)$$

where $\delta > 0$ is a tuning parameter used to control the compromise between maximizing the margin and classifying more data correctly. If δ is large, the learned STL formulae tend to maximize the margin, but it may cause more samples to be misclassified. If δ is small, a formula might exist to better separate the positive and negative data.

C. Loss-based Decoding

There are many ways to predict the class of a new sample in multi-class problems. A widely used method is classifying the example as the class whose label has the "smallest" distance to the prediction.

For brevity of annotation in this section, we use $\mathbf{r}(s)$ to denote either $\mathbf{r}_a(s)$ or $\mathbf{r}_y(s)$ and T to denote either E or C, respectively. The signal s is classified as class \hat{y} according to:

$$\hat{y} = \operatorname*{argmin}_{j} d(\mathbf{r}(s), T(j, \cdot)), \tag{17}$$

where $d(\cdot)$ is a distance measurement. In this way, the method for measuring the distance between the prediction and the label will significantly affect the prediction.

1) Hamming distance: The commonly used Hamming distance d_H is defined as:

$$d_H(\mathbf{r}(s), T(j, \cdot)) = \sum_k (1 - \operatorname{sign}(T(j, k)r_k(s))), \quad (18)$$

where $r_k(s)$ is the k-th element of $\mathbf{r}(s)$. The Hamming distance calculates the number of bits of $T(j, \cdot)$ whose sign differs from those of $\mathbf{r}(s)$. This method only considers the sign of elements of $\mathbf{r}(s)$ and discards the robustness information provided by STL formulae.

2) Loss-based distance: We use another way of measuring the distance called loss-based distance [22],

$$d_L(\mathbf{r}(s), T(j, \cdot)) = \sum_k \operatorname{ReLU}(-T(j, k)r_k(s)).$$
(19)

Since the margin is introduced only to improve the classifier during training, the loss-based distance is the loss function while removing the margin. As a result, the notion of the margin is not used in the prediction.

Algorithm 1	Multi-class	NN-TLI	Learning	Algorithm.
-------------	-------------	--------	----------	------------

Require: Time-series dataset S, ECOC coding matrix E, number of iterations K.

- **Ensure:** *n* STL formulae ϕ_1, \ldots, ϕ_n .
- 1: Initialize the parameters of multi-class NN-TLI.
- 2: for $i \in 1, ..., K$ do
- 3: Select a batch data from S.
- 4: Compute the robustness of ϕ_1, \ldots, ϕ_n .
- 5: Compute the loss.
- 6: Perform backpropagation on the loss.
- 7: Update the parameters of the multi-class NN-TLI.
- 8: end for
- 9: **return** $\phi_1, ..., \phi_n$.

V. CASE STUDY

In this section, we first implement our approach to classify and interpret multiple behaviors in a naval scenario using STL formulae and show how we can learn interpretable attributes of each class using the ECOC coding matrix. We also compare with state-of-the-art methods on a synthetic dataset and demonstrate the benefits of our method. For all the case studies in this section, we test both the attribute-based classification (Problem 1) and the class-based classification methods (Problem 2). The mean and variance of training time and misclassification rate are similar for both methods, which implies that there is no fundamental difference between these two methods. Due to the space limitation, we only report results from the attribute-based classification in this section.

A. Naval Scenario Dataset

We use a dataset from [3] related to a naval surveillance scenario. The dataset consists of three kinds of vessel behaviors. The trajectories are two-dimensional and have 60 time steps in total. As shown in Fig 2, the trajectories are divided into 3 classes described as class 1: "arrive harbor while not reaching island"; class 2: "arrive harbor while passing through island"; class 3: "return to the open sea without reaching harbor or island." Class 1 has 1000 trajectories, class 2 and class 3 have 500 trajectories each.

In this experiment, we use two kinds of coding matrices. The first kind of matrix (Table IIa) is coded based on the class. In this case, traditional class learning is applied, but not attribute learning; each binary classifier f is used to classify one class. We do not learn the attributes but only the property of each class. The second kind of matrix (Table IIIa, IVa, Va) is coded based on the attributes. Each binary classifier f is used to classify one attribute. The trajectories are classified based on whether they contain certain attributes. For example, in E_{a1} , class 1 has attribute 1 but not attribute 2; class 2 has both attribute 1 and 2; class 3 has neither attribute 1 or 2. According to [19], there are at most $2^{c-1} - 1$ usable columns for a *c*-class problem after excluding the complementary, all-zeros or all-ones columns. We used different attributebased coding matrices E_{a1} , E_{a2} , and E_{a3} to show that we can achieve semantically equivalent results regardless of the design of the coding matrix.

We test our algorithm on a 5-fold cross-validation and report the average training time and average misclassification rate MCR. The misclassification rate MCR is defined as:

$$MCR = \frac{|\{\{s, \mathbf{a}, y\} \mid (s \models \phi_i, a_i = -1 \lor s \not\models \phi_i, a_i = 1)\}|}{N}$$

where N is the number of samples in the dataset. The initialization of the multi-class NN-TLI, the batch size, and the number of training epochs are consistent for all cases. The results are shown in Table II-V. Using the attribute-based coding matrix, we can reach zero misclassification rate with less training time since there are fewer binary classifiers to learn compared to the class-based coding matrix. The attribute learning can also provide more concise STL formulae to interpret the features that are easy for humans to understand.

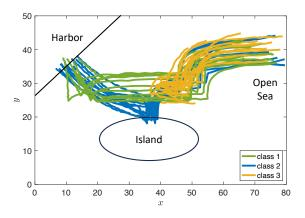


Fig. 2: Trajectories in the naval scenario. The green trajectories are labeled as class 1. The blue trajectories are labeled as class 2. The yellow trajectories are labeled as class 3.

		f_1	f_2	f_3								
	Class 1	+	-	-		time(s)	MCR					
	Class 2	-	+	-		23.69	0.00					
	Class 3	-	-	+	a	b) The train	ing time a	nd				
	(a) Class-bas	a) Class-based coding matrix E_c (b) The training time ar accuracy(class-based)										
Class	STL for	STL formulae Description										
lass	$1 \begin{array}{c} \Diamond_{[2,60]}(\\ 23.4) \end{array}$	x < 2	2.5) ∧	reach ha not reac	arbor and h island	-						
lass 2	2 $\Diamond_{[10,49]}$	(y < 2)	0.0)			reach is	land	-				
lass ($\square_{[7,43]}($	x > 3	3.8)			stay in o	open sea	_				

(c) The learned STL formulae for each class

TABLE II: Cross-validation results learned from class-based coding matrix E_c .

	Class 1 Class 2 Class 3	Iass 2 + + Iass 3 - - Attribute-based coding m		· · · ·	time(s) 16.14 b) The train ccuracy (E_a	MCR 0.00 ing time and
(a)	Attribute-t	.1)				
	Attribut	e S	TL formulae	;	Description	
	Attribute	1 $\Diamond_{[7]}$,60](x < 22)	1)	reach harbo	r
	Attribute	2 0[0	,48](y < 19)	8)	reach island	1

(c) The learned STL formulae for each attribute in E_{a1}

TABLE III: Cross-validation results learned from attributebased coding matrix E_{a1} .

B. Synthetic Dataset

In this example, we implement experiments on a synthetic dataset and compare it with the state-of-the-art methods [23], [24]. The problem formulation in our paper is different from that in [23]; the "multi-label" of a signal in [23] is equivalent to attributes in our paper, so we generate a new dataset for better comparison. The trajectories in the synthetic dataset are 2-dimensional time-series data generated by four different STL specifications using a MILP approach. Since the STL-difference method in [23] can only deal with STL formulae with the predicate in the form:

$$p = (\alpha \le x \le \beta) \land (\gamma \le y \le \lambda), \tag{20}$$

the STL specifications to generate the dataset are:

$$\begin{aligned}
\phi_1 &= \Diamond_{[0,10]} (3 \le x \le 5 \land 4 \le y \le 6), \\
\phi_2 &= \Box_{[30,40]} (-4 \le x \le -2 \land 3 \le y \le 5), \\
\phi_3 &= \Diamond_{[10,40]} (5 \le x \le 7 \land -5 \le y \le -3), \\
\phi_4 &= \Diamond_{[10,40]} (-5 \le x \le -3 \land -5 \le y \le -3).
\end{aligned}$$
(21)

Figure 3 shows some example trajectories in the synthetic dataset. The signal is required to arrive at some regions within the desired time interval specified by the STL specifications corresponding to the class. The synthetic dataset contains 5 classes labeled as c_1 , c_2 , c_3 , c_4 , c_5 with trajectories

		f_1	f_2							
	Class 1	+	+		time(s)	MCR				
	Class 2	+	-	[15.85	0.00				
	Class 3	-	-	0	o) The train	ing time a	and			
(a) Attribute-based coding matrix E_{a2} accuracy (E_{a2})										
А	ttribute	STL formul	ae		Description					
At	tribute 1	$\Diamond_{[6,60]}(x < $	23.1)		reach harb	or				

Auribute 1	$\vee [6,60](x < 23.1)$	Teach harbor
Attribute 2	$ \begin{smallmatrix} \Diamond_{[4,60]}(x < 22.3) & \land \\ \Box_{[8,44]}(y > 23.4) \end{smallmatrix} $	reach harbor and not reach island

(c) The learned STL formulae for each attribute in E_{a2}

TABLE IV: Cross-validation results learned from attributebased coding matrix E_{a2} .

Class 1 Class 2 Class 3 (a) Attribute	$\begin{array}{c c} f_1 \\ + \\ - \\ + \\ \end{array}$	f2 + - - matrix E _{a3}	time(s) 15.86 (b) The train accuracy (<i>E</i> _a	$\frac{MCR}{0.00}$ ing time and (3)
Attribute	STL formula	ie	Descriptio	n
Attribute 1	$\Box_{[9,55]}(y >$	22.4)	not reach	island
Attribute 2	$ \begin{smallmatrix} \square_{[4,45]}(y \\ \Diamond_{[0,60]}(x <$	$> 23.3) \land 24.0)$	not reach and reach	

(c) The learned STL formulae for each attribute in E_{a3}

TABLE V: Cross-validation results learned from attributebased coding matrix E_{a3} .

individually satisfy:

$$c_{1} = \phi_{1} \wedge \phi_{2} \wedge \neg \phi_{3} \wedge \neg \phi_{4},$$

$$c_{2} = \phi_{1} \wedge \phi_{3} \wedge \neg \phi_{2} \wedge \neg \phi_{4},$$

$$c_{3} = \phi_{2} \wedge \phi_{3} \wedge \neg \phi_{1} \wedge \neg \phi_{4},$$

$$c_{4} = \phi_{4} \wedge \neg \phi_{1} \wedge \neg \phi_{2} \wedge \neg \phi_{3},$$

$$c_{5} = \phi_{2} \wedge \neg \phi_{1} \wedge \neg \phi_{3} \wedge \neg \phi_{4}.$$
(22)

We conduct experiments on the datasets with sample sizes of 500, 2500, and 5000; these three datasets have 100, 500, and 1000 samples for each class, respectively. We also compare the performance with the decision-tree-based algorithm [23] and a recurrent neural network [24] on these datasets. The decision-tree-based method ($dt\Delta$) uses a decision tree with a maximum depth of 5. The recurrent neural network (denoted as rnn in Table VI) has 4 hidden layers, with the first layer as an LSTM layer.

Table VI shows the results of these three methods on a 5fold cross-validation. The initialization of the multi-class NN-TLI is consistent for each fold. The batch size and the number of training epochs are the same for neural networks, i.e., multiclass NN-TLI and rnn, across all folds. The ECOC matrix we use is the class-based coding matrix since $dt\Delta$ algorithm cannot implement the attribute learning. The results show that the multi-class NN-TLI, called mSTL for short reference, can learn the STL formulae describing the properties of

		sample size = 500						sample size = 2500				sample size = 5000						
	MCR time(s)				MCR time(s)				MCR time			me(s)	e(s)					
fold	mSTL	$dt\Delta$	rnn	mSTL	$dt\Delta$	rnn	mSTL	$dt\Delta$	rnn	mSTL	$dt\Delta$	rnn	mSTL	$dt\Delta$	rnn	mSTL	$dt\Delta$	rnn
1	0.00	0.00	0.00	64	324	67	0.00	0.00	0.00	63	1689	69	0.00	0.00	0.00	65	3236	67
2	0.00	0.00	0.00	63	299	68	0.00	0.00	0.00	62	1431	68	0.00	0.00	0.00	64	3220	67
3	0.00	0.00	0.00	65	427	68	0.00	0.00	0.00	62	1786	73	0.00	0.00	0.00	64	3360	66
4	0.00	0.00	0.00	63	395	66	0.00	0.00	0.00	63	1594	68	0.00	0.00	0.00	63	3821	67
5	0.00	0.00	0.00	63	359	67	0.00	0.00	0.00	63	1931	65	0.00	0.00	0.00	63	3353	67
	0.00	0.00	0.00	64	361	67	0.00	0.00	0.00	63	1686	69	0.00	0.00	0.00	64	3398	67

TABLE VI: Cross validation result of multi-class NN-TLI (mSTL), decision tree-based algorithm ($dt\Delta$) and recurrent neural network (rnn) on datasets with different sample size.

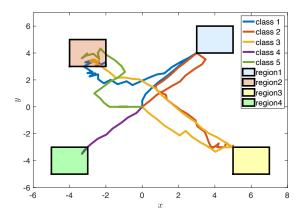


Fig. 3: Examples of trajectories in the synthetic dataset. Region 1, 2, 3, 4 corresponds to the region specified by the predicate of ϕ_1 , ϕ_2 , ϕ_3 , ϕ_4 , respectively.

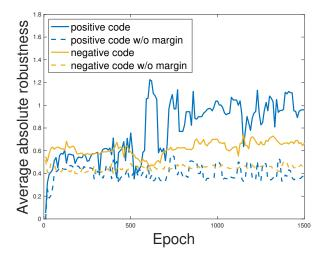



Fig. 4: The average absolute robustness value versus the epoch for positive and negative code, with and without margin, respectively.

each class and achieve a low misclassification rate with high efficiency. The mSTL and rnn methods can achieve much higher efficiency than the $dt\Delta$, while rnn cannot provide the characteristics of trajectories of each class. The decision tree-based algorithm $dt\Delta$ is able to learn the STL formulae. However, the training time of $dt\Delta$ increases with the sample

size of the dataset. The reason for that is the computational bottleneck of the decision tree method, as it iterates all the input instances to find the optimal split at a given node. This step is repeated for each node of the tree [25]. Thus, the computational time grows with the total number of instances. However, the neural network method iterates over the selected batch data at each epoch, which is small relative to the total number of instances.



(b) The coding matrix E_{pred}

TABLE VII: The ECOC coding matrix for zero-shot learning.

To investigate the effectiveness of the margin in the loss function during the training process, we recorded the average absolute robustness value of the correctly classified trajectories shown in Fig 4. For comparison, we also trained a multi-class NN-TLI without margin in the loss function and recorded the average absolute robustness, also shown in Fig 4. It can be observed that the introduction of the margin to the loss can increase the absolute value of the average robustness. In other words, the margin can improve the separation between the trajectories during the training process and achieve better performance.

We also implement a zero-shot learning [26] to demonstrate the effectiveness of attribute-based recognition in our multiclass NN-TLI framework. We extract attributes from observed samples and employ them to predict the class of non-observed data through attribute composition. We generate 5 classes of samples based on 4 types of attributes, with their labels denoting possession of attributes, as shown in Table VII. The multi-class NN-TLI is trained over observed classes c_1 , c_2 , c_3 , c_4 using the coding matrix E_{obs} in Table VIIa and learn 4 binary classifier f_1 , f_2 , f_3 , f_4 correlating to 4 kinds of attributes. These four attributes are interpreted by four STL formulae:

$$\begin{split} \psi_1 &= \Diamond_{[0,3]} (-0.1 < x < 2.4 \land 0.3 < y < 2.4), \\ \psi_2 &= \Box_{[26,27]} (-3.9 < x < 0.6 \land 1.0 < y < 4.1), \\ \psi_3 &= \Diamond_{[23,28]} (-0.4 < x < 5.0 \land -5.3 < y < 2.6), \\ \psi_4 &= \Diamond_{[1,20]} (-4.1 < x < -0.2 \land -3.8 < y < -0.5), \end{split}$$
(23)

we then use these attributes to predict the unobserved class c_5 labeled as E_{pred} in Table VIIb. We can achieve 0.00 MCR for classifying the trajectories in c_5 . The multi-class NN-TLI can capture the attributes of the signals and interpret the characteristics through the learned STL formulae.

VI. CONCLUSIONS AND FUTURE WORK

We propose a multi-class NN-TLI neural network designed for multi-class classification tasks on time-series data. The neural network can learn STL formulae to interpret signal attributes and classify signals based on their attribute representation. Our method is efficient, offering analysis from a general perspective and providing concise descriptions of the data. In the future, we will focus on determining the importance of attributes by learning the weight of each attribute.

REFERENCES

- Z. Kong, A. Jones, A. Medina Ayala, E. Aydin Gol, and C. Belta, "Temporal logic inference for classification and prediction from data," in *Proceedings of the 17th international conference on Hybrid systems: computation and control*, 2014, pp. 273–282.
- [2] R. Yan and A. Julius, "Neural network for weighted signal temporal logic," arXiv preprint arXiv:2104.05435, 2021.
- [3] E. Aasi, C. I. Vasile, M. Bahreinian, and C. Belta, "Classification of time-series data using boosted decision trees," in 2022 IEEE/RSJ International Conference on Intelligent Robots and Systems (IROS). IEEE, 2022, pp. 1263–1268.
- [4] C. H. Lampert, H. Nickisch, and S. Harmeling, "Learning to detect unseen object classes by between-class attribute transfer," in 2009 IEEE conference on computer vision and pattern recognition. IEEE, 2009, pp. 951–958.
- [5] O. Russakovsky and L. Fei-Fei, "Attribute learning in large-scale datasets," in *Trends and Topics in Computer Vision: ECCV 2010* Workshops, Heraklion, Crete, Greece, September 10-11, 2010, Revised Selected Papers, Part I 11. Springer, 2012, pp. 1–14.
- [6] D. Li, X. Chen, and K. Huang, "Multi-attribute learning for pedestrian attribute recognition in surveillance scenarios," in 2015 3rd IAPR Asian Conference on Pattern Recognition (ACPR). IEEE, 2015, pp. 111–115.
- [7] Y. Lin, L. Zheng, Z. Zheng, Y. Wu, Z. Hu, C. Yan, and Y. Yang, "Improving person re-identification by attribute and identity learning," *Pattern recognition*, vol. 95, pp. 151–161, 2019.
- [8] M. Aly, "Survey on multiclass classification methods," *Neural Netw*, vol. 19, no. 1-9, p. 2, 2005.
- [9] C. J. Burges, "A tutorial on support vector machines for pattern recognition," *Data mining and knowledge discovery*, vol. 2, no. 2, pp. 121–167, 1998.
- [10] S. D. Bay, "Combining nearest neighbor classifiers through multiple feature subsets." in *ICML*, vol. 98. Citeseer, 1998, pp. 37–45.
- [11] J. R. Quinlan, C4. 5: programs for machine learning. Elsevier, 2014.
- [12] O. I. Abiodun, A. Jantan, A. E. Omolara, K. V. Dada, N. A. Mohamed, and H. Arshad, "State-of-the-art in artificial neural network applications: A survey," *Heliyon*, vol. 4, no. 11, p. e00938, 2018.
- [13] D. Li, M. Cai, C.-I. Vasile, and R. Tron, "Learning signal temporal logic through neural network for interpretable classification," arXiv preprint arXiv:2210.01910, 2022.
- [14] N. Baharisangari, K. Hirota, R. Yan, A. Julius, and Z. Xu, "Weighted graph-based signal temporal logic inference using neural networks," *IEEE Control Systems Letters*, vol. 6, pp. 2096–2101, 2021.

- [15] R. Yan, A. Julius, M. Chang, A. Fokoue, T. Ma, and R. Uceda-Sosa, "Stone: Signal temporal logic neural network for time series classification," in 2021 International Conference on Data Mining Workshops (ICDMW). IEEE, 2021, pp. 778–787.
- [16] G. Chen, Y. Lu, R. Su, and Z. Kong, "Interpretable fault diagnosis of rolling element bearings with temporal logic neural network," *arXiv* preprint arXiv:2204.07579, 2022.
- [17] S. Alsalehi, E. Aasi, R. Weiss, and C. Belta, "Learning spatio-temporal specifications for dynamical systems," in *Learning for Dynamics and Control Conference*. PMLR, 2022, pp. 968–980.
- [18] A. Linard, I. Torre, I. Leite, and J. Tumova, "Inference of multi-class stl specifications for multi-label human-robot encounters," in 2022 IEEE/RSJ International Conference on Intelligent Robots and Systems (IROS). IEEE, 2022, pp. 1305–1311.
- [19] T. G. Dietterich and G. Bakiri, "Solving multiclass learning problems via error-correcting output codes," *Journal of artificial intelligence research*, vol. 2, pp. 263–286, 1994.
- [20] O. Maler and D. Nickovic, "Monitoring temporal properties of continuous signals," in *Formal Techniques, Modelling and Analysis of Timed and Fault-Tolerant Systems*. Springer, 2004, pp. 152–166.
- [21] Q. Wu and D.-X. Zhou, "Svm soft margin classifiers: linear programming versus quadratic programming," *Neural computation*, vol. 17, no. 5, pp. 1160–1187, 2005.
- [22] E. Allwein, R. E. Schapire, and Y. Singer, "Reducing multiclass to binary: A unifying approach for margin classifiers," J. Mach. Learn. Res., vol. 1, pp. 113–141, 2000.
- [23] A. Linard, I. Torre, I. Leite, and J. Tumova, "Inference of multi-class stl specifications for multi-label human-robot encounters," in 2022 IEEE/RSJ International Conference on Intelligent Robots and Systems (IROS), 2022, pp. 1305–1311.
- [24] F. A. Gers, J. Schmidhuber, and F. Cummins, "Learning to forget: Continual prediction with lstm," *Neural computation*, vol. 12, no. 10, pp. 2451–2471, 2000.
- [25] M. Last, O. Maimon, and E. Minkov, "Improving stability of decision trees," *International journal of pattern recognition and artificial intelligence*, vol. 16, no. 02, pp. 145–159, 2002.
- [26] Y. Xian, C. H. Lampert, B. Schiele, and Z. Akata, "Zero-shot learning—a comprehensive evaluation of the good, the bad and the ugly," *IEEE transactions on pattern analysis and machine intelligence*, vol. 41, no. 9, pp. 2251–2265, 2018.