Bifurcations and bistability in cavity assisted photoassociation of Bose-Einstein condensed molecules

Markku Jääskeläinen*, Jaeyoon Jeong, and Christopher P. Search

Department of Physics and Engineering Physics, Stevens Institute of Technology,

Castle point on the Hudson, Hoboken, NJ 07030, USA

(Dated: October 25, 2018)

Abstract

We study the photo-association of Bose-Einstein condensed atoms into molecules using an optical cavity field. The driven cavity field introduces a new dynamical degree of freedom into the photoassociation process, whose role in determining the stationary behavior has not previously been considered. The semiclassical stationary solutions for the atom and molecules as well as the intracavity field are found and their stability and scaling properties are determined in terms of experimentally controllable parameters including driving amplitude of the cavity and the nonlinear interactions between atoms and molecules. For weak cavity driving, we find a bifurcation in the atom and molecule number occurs that signals a transition from a stable steady state to nonlinear Rabi oscillations. For a strongly driven cavity, there exists bistability in the atom and molecule number.

^{*} Corresponding author. Email address: mrq@phy.stevens.edu

I. INTRODUCTION

Molecules can not be directly cooled using the laser cooling techniques that led to Bose-Einstein condensation of alkali atoms because of the complex rotational-vibrational spectrum of the molecules. As a result, two-color Raman photoassociation and Feshbach resonances have emerged as tools to create translationally cold molecules starting from ultra-cold atomic gases. The conversion of a macroscopic number of quantum degenerate atoms into molecular dimers starting from either a Bose-Einstein condensate (BEC) [1, 2, 3, 4] or a Fermi gas [5, 6, 7, 8] has been observed by several experimental groups using Feshbach resonances. This work culminated in the formation of a molecular Bose-Einstein condensate (MBEC) [9, 10].

Although Feshbach resonances have been the most successful tool for creating quantum degenerate gases of molecules, experiments have demonstrated that two-color Raman photoassociation can also be used to create molecules in the electronic ground state [11, 12, 13, 14]. Two-color photoassociation has the added benefit that the frequency difference between the two optical fields can be used to select a particular rotational-vibrational state [15, 16]. This gives photoassociation a potential advantage over Feshbach resonances since photoassociation can be used to prepare molecules in their rotational-vibrational ground state. While the molecules created via a Feshbach resonance are translationally very cold, they are vibrationally very hot and can decay to lower lying vibrational states via exoergic inelastic collisions with atoms or other molecules. For an atomic BEC, the molecular two-body decay rates are of the order $10^{-11} - 10^{-10}cm^3/s$, which gives a lifetime of $100\mu s$ for typical atomic densities [3, 17, 18].

From the perspective of atom optics, the conversion of atoms into molecules via a Feshbach resonance or photoassociation is the matter-wave analog of second harmonic generation of photons in a nonlinear crystal with a $\chi^{(2)}$ susceptibility, which has been used to create entangled photon states. Recent experiments have shown the phase coherent and momentum conserving nature of matter-wave second harmonic generation [19]. However, implicit in these analogies to nonlinear optics is that the coupling strength between atoms and molecules is not itself a quantum field.

Here we address the issue of two-photon Raman photoassociation of an atomic BEC inside of an optical cavity. In this case one of the optical fields used to induce the atom-

molecule conversion is a quantized mode of a driven optical resonator while the other field is a laser with sufficient intensity to be treated as a 'classical' undepleted pump. This is reminiscent of early work done by Moore and Meystre [20] studying the coupling of a zero momentum BEC atoms to atoms with momentum $\pm K$ due to a Raman transition involving a quantized ring cavity mode and classical pump. Unlike their system, our model involves the interaction of four particles: two atoms are 'destroyed' and a molecule and cavity photon are 'created' and vice versa. Consequently, the atom-molecule-cavity interaction is analogous to $\chi^{(3)}$ susceptibility in nonlinear optics, which is known to give rise to fourwave mixing. Coherent photoassociation inside of cavity therefore offers the prospect of novel nonlinear dynamics between the atomic, molecular, and cavity fields as well as the possibility to entangle individual photons with completely different chemical compoundsatoms and molecular dimers.

In fact, only a few papers have previously considered photoassociation inside of a cavity [21, 22]. However, unlike our model, theirs was based on single photon photoassociation, which is impractical for observing coherent atom-molecule dynamics because the molecules created are in electronic excited states and can rapidly decay due to spontaneous emission. The authors of Ref. [21, 22] employed a positive-P distribution originally developed by Gardiner and Drummond [23] to analyze the quantum mechanicial 'phase space' dynamics of the three coupled bosonic fields. Since their interaction Hamiltonian required the absorption of a photon to create a molecule, the equation of motion for the P-distribution involved third order derivatives. Such derivatives meant that the resulting equations of motion could not be identified as a Fokker-Planck equation, which can be readily solved using standard techniques [23]. As we will show here, Raman photoassociation in which a cavity photon is created along with the molecule leads to an equation of motion for the P-distribution involving only first and second derivatives that is in the form of a Fokker-Planck equation. Consequently, intracavity Raman photoassociation leads not only to more stable molecules but also equations of motion for quasi-phase space distributions that are more easily solved using known techniques.

Here, we analyze the semiclassical behavior for the atomic, molecular, and cavity mean fields. Our goal is to explore the stationary solutions of the coupled nonlinear mean field equations as well as the stability conditions for these solutions in terms of experimentally controllable parameters. When the cavity is only weakly driven by an external source, the stationary intracavity field remains close to zero while the molecules exhibit a saddle point bifurcation in the molecule number (or equivalently, atoms due to number conservation). Below a critical driving amplitude, there exists both unstable and stable stationary solutions while above the critical point there are no stationary solutions but instead only nonlinear Rabi oscillations. For strong cavity driving, the system exhibits bistability in the number of molecules. The paper is organized as follows: In section II, we present our model for cavity assisted photoassociation and derive the equation of motion for the Positive-P representation. From the resulting Fokker-Planck equation we obtain equations of motions for the expectation values of the fields. In section III, we analyze the solutions of these mean-field equations. In section IV, we discuss the implications of our results.

II. MODEL

We imagine that we start with a BEC of atoms inside of an optical cavity, as depicted in Fig. 1. The atoms as well as the molecules formed from them can be trapped inside of the cavity using a far-off resonant optical trap similar to what has been recently demonstrated with single atoms in a cavity [24]. At temperatures $T \approx 0$, we can assume that all of the atoms are in the ground state of the trapping potential with wave function $\psi_a(r)$. Additionally, the atoms are assumed to have all been prepared in the same hyperfine state denoted by $|a\rangle$. Pairs of atoms in $|a\rangle$ are coupled to electronically excited molecular states $|I_{\nu}\rangle$, where ν denotes the vibrational state of the molecule, via a pump laser with Rabi frequency Ω_l and frequency ω_l . The pump is treated as a large amplitude undepleted source and therefore changes in Ω_l due to absorption or stimulated emission are neglected.

The excited molecular states are strongly coupled to molecules in their electronic and vibrational ground state, $|b\rangle$, via a single cavity mode. Emission of a photon into the cavity mode takes a molecule from an excited state to its electronic ground state. Coupling to a single mode can be achieved by insuring that only a single cavity mode is close to two-photon resonance for the atom-molecule Raman transition and by positioning the atoms and molecules around an antinode of the cavity field. The discrete mode structure of the cavity allows one to select a particular vibrational state in the electronic ground-state manifold of the molecules provided the cavity linewidth, γ , is less than the vibrational level spacing, which is on the order of 1GHz [15]. This would imply a cavity Q-factor of $Q \gg 10^6$, which has

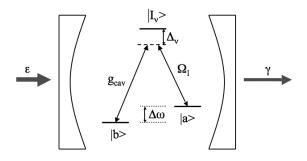


FIG. 1: Schematic diagram showing the system under consideration. The kets $|a\rangle$, $|b\rangle$, and $|I_{\nu}\rangle$ denote pairs of atoms, electronic ground state molecules, and electronically excited molecules, respectively. ε is the rate at which the cavity is coherently driven by an external laser while γ is the decay rate for photons in the cavity.

already been achieved with individual atoms trapped inside of a Fabrey-Perot resonator[24]. The cavity field frequency is ω_c and the vacuum Rabi frequency for the $|I_{\nu}\rangle \rightarrow |b\rangle$ transition is g_{cav} . Selective emission into a cavity mode offers a distinct advantage over using free space spontaneous emission to populate the electronic ground state of the molecules, since spontaneous emission would populate a large number of vibrational levels of the ground state as well as leading to dissociation back into the continuum [16, 25]. This selectivity along with the enhanced emission rate in a cavity due to the Purcell effect in the weak coupling regime was proposed as a possible matter wave amplifier for molecules [26].

The internal energies of states $|I_{\nu}\rangle$ and $|b\rangle$ relative to pairs of atoms in $|a\rangle$ are ω_{ν} and $\Delta \omega < 0$, respectively. We assume that the detuning between the excited states and the pump and cavity fields satisfy,

$$\Delta_{\nu} = \omega_{\nu} - \omega_{l} \approx (\omega_{\nu} - \Delta\omega) - \omega_{c} \gg |g_{cav}|, |\Omega_{l}|, \gamma_{\nu}$$

where γ_{ν}^{-1} is the lifetime of $|I_{\nu}\rangle$ due to spontaneous emission. Under these conditions the excited state can be adiabatically eliminated, leading to two-photon Raman transitions between $|a\rangle$ and $|b\rangle$ with Rabi frequency

$$\chi(x) \approx g_{cav} u(x) \Omega_l^*(x) \sum_{\nu} I_{a,\nu}^* I_{b,\nu} / \Delta_{\nu}.$$

under the assumption that the cavity mode u(x) and $\Omega_l(x)$ are essentially constant over the spatial extent of the internuclear wave functions for the molecules and colliding atoms [27]. $I_{\ell,\nu}$ are the Frank-Condon factors for the $|\ell = a, b\rangle \rightarrow |I_{\nu}\rangle$ transitions.

At zero temperature we can use a single-mode approximation for the molecular field as well as for the atoms. The ground state wave function for the center of mass of the molecules is denoted by $\psi_b(x)$. This approximation for the atomic and molecular field should remain valid at least for times long enough to observe dynamics lasting several Rabi periods. For longer times, one can expect that some molecules and atoms will be created with excited state wave function [28]. The resulting Hamiltonian for the atom-cavity-molecule system is

$$\hat{H}_{atom-mol} = (\Delta\omega - (\omega_l - \omega_c))\hat{b}^{\dagger}\hat{b} + i\frac{\hbar g}{2}(\hat{a}^{\dagger 2}\hat{b}\hat{e} - \hat{a}^2\hat{b}^{\dagger}\hat{e}^{\dagger}) + \hbar\chi_a\hat{a}^{\dagger 2}\hat{a}^2 + \hbar\chi_b\hat{b}^{\dagger 2}\hat{b}^2 \tag{1}$$

where \hat{a} , \hat{b} , and \hat{e} are bosonic annihilation operators for atoms, ground state molecules, and cavity photons, respectively. Moreover, the molecular operators and photon operators have been written in a rotating frame, $\hat{b} \to \hat{b} \exp[+i(\omega_c - \omega_l)t]$ and $\hat{e} \to \hat{e} \exp[-i\omega_c t]$, to remove all time dependence from the interaction term. The coupling constant is given by

$$ig = \int d^3x \psi_b^*(x) \chi(x) \psi_a(x).$$

We can further simplify things by assuming that the two-photon resonance condition, $\Delta \omega = \omega_l - \omega_c$, is satisfied at all times so that the first term in $\hat{H}_{atom-mol}$ is identically zero. The terms proportional to χ_a and χ_b represent the two body interactions between pairs of atoms and pairs of molecules, respectively. We have not explicitly included two-body interactions involving an atom interacting with a molecule because such a term can be written as

$$\chi_{ab}\hat{N}_{a}\hat{N}_{b} = \frac{1}{4}\chi_{ab}\left(\hat{N}^{2} - \hat{N}_{a}^{2} - 4\hat{N}_{b}^{2}\right)$$

where $\hat{N} = \hat{N}_a + 2\hat{N}_b$ is the total number operator and $\hat{N}_a = \hat{a}^{\dagger}\hat{a}$ and $\hat{N}_b = \hat{b}^{\dagger}\hat{b}$. Since the total number of particles is conserved, we are dealing with eigenstates of \hat{N} and the atom-molecule interaction can be absorbed into a redefinition of the atom-atom and molecule-molecule interactions.

The dynamics of the empty cavity are described by two competing processes. The first process is cavity decay, which can be treated using the standard Born-Markov master equation for the density operator [23],

$$\frac{d\rho}{dt}|_{damping} = \frac{\gamma}{2} \left(2\hat{e}\rho\hat{e}^{\dagger} - \hat{e}^{\dagger}\hat{e}\rho - \rho\hat{e}^{\dagger}\hat{e} \right)$$
(2)

In addition to this, the cavity is pumped by some external source. Coherent driving of the cavity by a classical source such as a laser is described by the following interaction Hamiltonian,

$$H_{pump} = i\hbar(\varepsilon \hat{e}^{\dagger} - \varepsilon^* \hat{e}). \tag{3}$$

The complete equation of motion for the density operator is then given by,

$$\frac{d\rho}{dt} = \frac{1}{i\hbar} [H_{pump} + H_{atom-mol}, \rho] + \frac{\gamma}{2} \left(2\hat{e}\rho\hat{e}^{\dagger} - \hat{e}^{\dagger}\hat{e}\rho - \rho\hat{e}^{\dagger}\hat{e} \right)$$
(4)

The quantum dynamics of the system can be analyzed by deriving an equation of motion for the positive-P distribution, $P(\alpha, \beta, e, \alpha^*, \beta^*, e^*, t)$, which is a representation of the density operator in terms of bosonic coherent states,

$$\rho = \int d^2 \alpha d^2 \alpha^* d^2 \beta d^2 \beta^* d^2 e d^2 e^* P(\alpha, \beta, e, \alpha^*, \beta^*, e^*, t) \frac{|\alpha, \beta, e\rangle \langle \alpha^*, \beta^*, e^*|}{\langle \alpha^*, \beta^*, e^*|\alpha, \beta, e\rangle}$$
(5)

where $\hat{C}|\alpha,\beta,e\rangle = c|\alpha,\beta,e\rangle$ where $\hat{C} = \hat{a}, \hat{b}, \hat{e}$ and $c = \alpha, \beta, e$, respectively. Note that in general α, β, e and α^*, β^*, e^* are to be understood as independent complex variables and not simply complex conjugates. Using Eq.(4) and standard methods [23], a Fokker-Planck equation can be derived for the positive P-distribution $P(\alpha, \beta, e, t)$.

$$\frac{\partial P}{\partial t} = \left[\frac{\partial}{\partial \alpha} (2i\chi_a \alpha^* \alpha^2 - g\alpha^* \beta e) + \frac{\partial}{\partial \beta^*} (-2i\chi_a \alpha \alpha^{*2} - ge^* \beta^* \alpha) + \frac{\partial}{\partial \beta} (2i\chi_b \beta^* \beta^2 + \frac{g}{2} \alpha^2 e^*) + \frac{\partial}{\partial \beta^*} (-2i\chi_a \alpha \alpha^{*2} + \frac{g}{2} e\alpha^{*2}) + \frac{1}{2} (\frac{\partial^2}{\partial \alpha^2} (-2i\chi_a \alpha^2 + g\beta e) + \frac{\partial^2}{\partial \alpha^{*2}} (-2i\chi_a \alpha^{*2} + g\beta^* e^*) + \frac{\partial^2}{\partial \beta^2} (-2i\chi_b \beta^2) + \frac{\partial^2}{\partial \beta^{*2}} (2i\chi_b \beta^{*2}) + \frac{\partial^2}{\partial \beta \partial e} (-g\alpha^2) + \frac{\partial^2}{\partial \beta^* \partial e^*} (-g\alpha^{*2})) \right] P$$
(6)

Unlike the equations of motion for single photon cavity assisted photoassociation derived in [21, 22], there are no third order derivatives with respect to the fields in Eq. 6. Mathematically this originates from the different positions of the cavity field annihilation and creation operators in the interaction Hamiltonian. In [21, 22], the interaction was of the form $\hat{a}^2 \hat{b}^{\dagger} \hat{e} + h.c.$ while here it is $\hat{a}^2 \hat{b}^{\dagger} \hat{e}^{\dagger} + h.c.$.

The most common way to solve Eq. 6 is to map α, β, e and α^*, β^*, e^* onto a set of Ito stochastic differential equations [23]. Here we are interested only in the dynamics of the

mean fields, $\langle \hat{C} \rangle = \bar{c}$, which leads to deterministic c-number differential equations, which can be obtained from the Ito stochastic differential equations by setting all noise terms equal to zero. The resulting equations of motion are:

$$\dot{\bar{\alpha}} = -2i\chi_a\bar{\alpha}^*\bar{\alpha}^2 + g\bar{\alpha}^*\bar{\beta}\bar{e} \tag{7}$$

$$\dot{\bar{\beta}} = -2i\chi_b\bar{\beta}^2\bar{\beta}^* - \frac{g}{2}\bar{\alpha}^2\bar{e}^* \tag{8}$$

$$\dot{\bar{e}} = \varepsilon - \frac{\gamma}{2}\bar{e} - \frac{\bar{g}}{2}\bar{\alpha}^2\bar{\beta}^* \tag{9}$$

The next section analyzes the solutions of Eqs. 7-9.

III. STATIONARY STATES AND STABILITY

There exists two distinct cases of stationary solutions in the system. First, there is the regime of weak driving, when the stationary value of the cavity field equals zero. The opposite case occurs when the driving is strong enough to determine the cavity amplitude regardless of the values of the matter fields.

First we treat the case of weak driving with nonzero stationary values of the atom and molecule modes, and rewrite Eqs.(7-9) in polar form using

$$\alpha(t) = \sqrt{N - 2N_b(t)}e^{i\Theta_a(t)},\tag{10}$$

$$\beta(t) = \sqrt{N_b(t)}e^{i\Theta_b(t)}.$$
(11)

Substituting these into Eqs.(7-9) we arrive at

$$\dot{\Delta} = 4\chi_a N - 2(\chi_b + 4\chi_a)N_b + g\frac{N - 6N_b}{2\sqrt{N_b}}[e_I\cos(\Delta) + e_R\sin(\Delta)]$$
(12)

$$\dot{N}_b = -g\sqrt{N_b}(N - 2N_b)[e_R\cos(\Delta) - e_I\sin(\Delta)],\tag{13}$$

$$\dot{e}_R = \varepsilon - \frac{\gamma}{2} e_R - \frac{g}{2} \sqrt{N_b} (N - 2N_b) \cos(\Delta)$$
(14)

$$\dot{e}_I = -\frac{\gamma}{2}e_I + \frac{g}{2}\sqrt{N_b}(N - 2N_b)\sin(\Delta), \qquad (15)$$

where e_R and e_I are the real and imaginary parts of the cavity field mode, and where $\Delta = \Theta_b - 2\Theta_b$. We note that the photo-association dynamics, as given by Eqs.(12)-(15), only depends on the relative phase between atom and molecule modes, Δ , and the phase dynamics of the individual modes is thus of no interest in this situation.

As a first case we investigate the possibility of a nontrivial steady state with empty cavity $e_R = e_I = 0$. From Eq.(15) we see that $\sin(\Delta) = 0$ while Eq.(14) give $\cos(\Delta) > 0$, which combined show that $\Delta = 0$. From Eq.(12), we see that in general, all four equations cannot be satisfied if e = 0, but if the nonlinear term is neglected, a steady state is possible. Rewriting Eq.(14) in terms of the molecule fraction,

$$z^2 = 2N_b/N_s$$

we find the condition for stationarity

$$P_3(z) \equiv z^3 - z + C = 0, \tag{16}$$

where the dimensionless constant C is given by

$$C = \frac{\varepsilon}{g} \left(\frac{N}{2}\right)^{-3/2}.$$
(17)

and represents the ratio of the rates for the two competing processes that populate the cavity with photons- pumping and emission of a photon during the atom to molecule Raman transition. In terms of C, weak driving therefore corresponds to $C \ll 1$ while strong driving is $C \gg 1$.

Equation Eq.(16) has two roots in the interval $0 \le z \le 1$ if

$$C \le C_{crit} = \frac{2}{3\sqrt{3}},\tag{18}$$

where the upper limit C_{crit} denotes the value where min $P_3(z) = 0$, *i.e.* when the two roots coincide, which occurs for $z = 1/\sqrt{3}$. In order to examine the stability of the stationary solutions, we linearize Eqs.(12)-(15) for small perturbations around the stationary values

$$\Delta(t) \approx \Delta_0 + \delta \Delta(t), \tag{19}$$

$$N_b(t) \approx N_0 + \delta N_b(t), \tag{20}$$

$$e_R(t) \approx e_{R,0} + \delta e_R(t), \tag{21}$$

$$e_I(t) \approx e_{I,0} + \delta e_I(t),$$
 (22)

where $\Delta_0 = e_{R,0} = e_{I,0} = 0$ and N_0 is one of the two roots of Eq. (16). The linearized equations of motion are given by

$$\begin{bmatrix} \dot{\delta\Delta} \\ \dot{\delta\dot{N}}_b \\ \dot{\delta\dot{e}}_R \\ \dot{\delta\dot{e}}_I \end{bmatrix} = \begin{bmatrix} 0 & 0 & 0 & -2A \\ 0 & 0 & -\frac{\varepsilon}{2} & 0 \\ 0 & A & -\frac{\gamma}{2} & 0 \\ \varepsilon & 0 & 0 & -\frac{\gamma}{2} \end{bmatrix} \begin{bmatrix} \delta\Delta \\ \delta N_b \\ \delta e_R \\ \delta e_I \end{bmatrix},$$
(23)

where the nonlinear interactions have been dropped and

$$A = -\frac{g}{2} \frac{N - 6N_0}{2\sqrt{N_0}}.$$
(24)

The eigenvalues of the Jacobian in Eq.(23) are given by

$$\lambda_{1,2} = -\frac{\gamma}{4} \left[1 \pm \sqrt{1 - 32\varepsilon A/\gamma^2} \right],\tag{25}$$

and

$$\lambda_{3,4} = -\frac{\gamma}{4} \left[1 \pm \sqrt{1 - 8\varepsilon A/\gamma^2} \right],\tag{26}$$

respectively. Stability requires that the Jacobian has all eigenvaules with negative real parts, a condition which implies $N_0 > N/6$, or equivalently, $z^2 > 1/3$. From this analysis we can conclude that for $C < C_{crit}$, one root, $z_+ > 1/\sqrt{3}$, is stable while the other root, $z_- < 1/\sqrt{3}$, is unstable. At $C = C_{crit}$, these two roots merge and stability is completely lost as the system passes through a saddle node bifurcation.

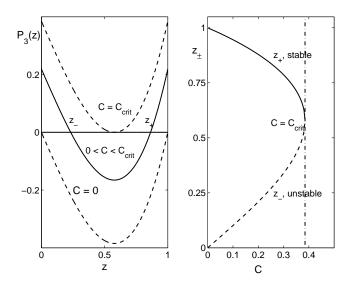


FIG. 2: Stability plot for the regime with empty cavity, e = 0 and $\chi_a = \chi_b = 0$. The left panel shows $P_3(z)$, whose roots give the stationary molecule fraction. The right pane shows the real roots of $P_3(z)$, where the upper branch, z_+ , is stable for $C \leq C_{crit}$ while the lower branch, z_- , is unstable.

As one can see from Eqs. (14)-(15), the factor $g(N/2)^{3/2}$ corresponds to the maximal atom-molecule polarization that absorbs energy from the cavity mode (assuming $N_b \approx N$). In order to have e = 0 stationary, this coherence term in Eq.(14) has to balance the driving

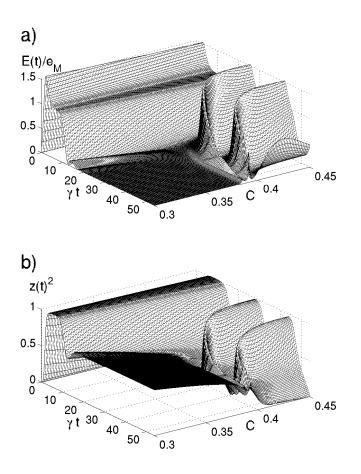


FIG. 3: Numerical solution of Eqs.(12-15). In a) the cavity field amplitude E(t) is plotted as a function of time for different values of the parameter C. the amplitude is scaled in units of $e_M = 2\varepsilon/\gamma$. In b) the molecule fraction $z^2(t)$ is shown as function of time for different values of the parameter C. At $C = C_{crit} \approx 0.38$, the steady state disappears and large amplitude coherent oscillations between the atomic and molecular fields begin. This is accompanied by a nonzero cavity field. In these simulations $\chi_a = \chi_b = 10^{-6}$ in units of γ , small enough to be negligible in the regime $C < C_{Crit}$.

term given by ε . The constant C is a measure then of the ratio between these two terms, and when $C > C_{Crit}$, the driving is too strong to be compensated for by the absorption, and the steady state can no longer be maintained. Fig. (3) shows the cavity amplitude and molecule fraction as a function of time for different values of C. As one can see for $C > C_{crit}$, there are large amplitude nonlinear Rabi oscillations between the atomic and molecular fields.

We focus next on the case of strong driving, *i.e.* $C \gg C_{crit}$, which leads to a nonempty

cavity. Representing the cavity field using a polar representation,

$$e(t) = E(t)e^{i\Theta_e(t)},\tag{27}$$

leads to the following dynamical equations

$$\dot{\Delta} = 4\chi_a N - 2(\chi_b + 4\chi_a)N_b + g \frac{N - 6N_b}{2\sqrt{N_b}} E\sin(\Delta + \Theta_e), \qquad (28)$$

$$\dot{N}_b = -g\sqrt{N_b}(N - 2N_b)E\cos(\Delta + \Theta_e), \qquad (29)$$

$$\dot{\Theta}_e = -\frac{\varepsilon}{E}\sin(\Theta_e) + \frac{g}{2E}\sqrt{N_b}[N - 2N_b]\sin(\Delta + \Theta_e), \tag{30}$$

and

$$\dot{E} = \varepsilon \cos(\Theta_e) - \frac{\gamma}{2}E - \frac{g}{2}\sqrt{N_b}[N - 2N_b]\cos(\Delta + \Theta_e), \qquad (31)$$

for the amplitudes and phases. Again we find the stationary values corresponding to $\dot{\Delta} = \dot{N}_b = \dot{E} = \dot{\Theta}_e = 0$ in terms of the physical parameters. Here, that fact that E > 0 and $0 < N_b < N/2$ in the stationary state is used to assist in finding nontrivial solutions. First, for $\dot{N}_b = 0$, we get from Eq.(29) that $\cos(\Delta + \Theta_e) = 0$, which gives $\sin(\Delta + \Theta_e) = \sigma = \pm 1$. Using this in Eq.(30) gives, together with Eq.(17)

$$\sin(\Theta_e) = \sigma \frac{g}{2\varepsilon} \left(\frac{N}{2}\right)^{3/2} z \left(1 - z^2\right) = \sigma \frac{1}{2C} z \left(1 - z^2\right).$$
(32)

In the regime of strong pumping $C \gg 1$ we have $|\sin(\Theta_e)| < \frac{2}{C} \ll 1$, which in turn implies $\cos(\Theta_e) \approx 1$. These results when inserted in Eq.(31), yield the cavity amplitude

$$E = \frac{2\varepsilon}{\gamma} = e_M,\tag{33}$$

which is the maximal sustainable field amplitude and is what one would expect for a cavity with no atoms or molecules in the cavity.

Using Eq.(33) in Eq.(28), we finally arrive at a cubic polynomial for the molecule number

$$z^3 - 3az^2 - bz + a = 0; (34)$$

where

$$a = \sigma C \frac{g^2 N}{2\gamma} \frac{1}{4\chi_a - \chi_b},\tag{35}$$

$$b = \frac{1}{1 - \frac{\chi_a}{4\chi_b}}.$$
(36)

The stationary molecule fractions thus only depend on the two parameters a and b for strong pumping. The solution manifold for Eq.(34), *i.e.* the surface of possible values of the molecule fraction $0 \le z(a, b) \le 1$ is shown in Fig. 4. Here we see that there is a small region around $0 \le a \le 0.5$, $0 \le b \le 1$ where Eq.(34) has two roots, which indicates the possible occurrence of bistability.

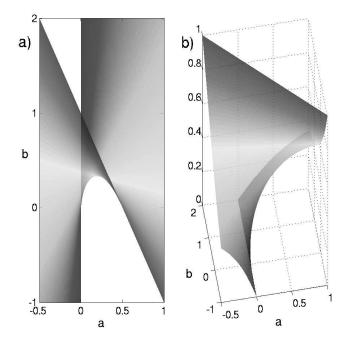


FIG. 4: The real roots of Eq. 34, which gives the surface of stationary molecule fraction values as function of a and b for the regime with non-empty cavity, $E_0 > 0$. Note that the left pane, (a), and the right pane, (b), show the same surface but for from different viewing perspectives.

Next, we turn to the question of stability of the stationary solutions given by Eq.(34). Linearizing Eqs. (28)-(31) for small perturbations around the stationary points

$$\Delta(t) \approx \Delta_0 + \delta \Delta(t), \tag{37}$$

$$N_b(t) \approx N_0 + \delta N_b(t), \tag{38}$$

$$E(t) \approx E_0 + \delta E(t), \tag{39}$$

$$\Theta_e(t) \approx \Theta_{e,0} + \delta \Theta_e(t), \tag{40}$$

we get the Jacobian

$$J = \begin{bmatrix} 0 & B_1 & 0 & B_3 \\ B_2 & 0 & B_2 & 0 \\ 0 & -\frac{\gamma B_3}{4\varepsilon} & -\frac{\gamma}{2} & 0 \\ \frac{B_2}{2} & 0 & 0 & -\frac{\gamma}{2} \end{bmatrix}$$
(41)

where the matrix elements are given by

$$B_1 = \chi - \sigma \frac{2\varepsilon g}{\gamma} \left(\frac{N}{2}\right)^{-\frac{1}{2}} f_1(z), \qquad (42)$$

$$B_2 = \sigma 2g \left(\frac{N}{2}\right)^{\frac{3}{2}} f_2(z), \qquad (43)$$

$$B_{3} = \sigma \frac{g}{\sqrt{2}} \left(\frac{N}{2}\right)^{\frac{1}{2}} f_{3}(z), \tag{44}$$

and where we introduced the functions $f_1(z) = (1+3z^2)/z^3$, $f_2(z) = z(1-z^2)$, and $f_3(z) = (1-3z^2)/z$, as well as the interaction constant $\chi = 2(4\chi_a - \chi_b)$. The resulting secular equation for the eigenvalues is

$$\lambda^{4} + \lambda^{3} + \left[\frac{1}{4} + (e_{M} - 1)A - B\right]\lambda^{2} + \left[\frac{e_{M} - 1}{2}A - B\right]\lambda - \left[B + \frac{A^{2}}{e_{M}}\right] = 0.$$
(45)

where

$$A = \frac{B_2 B_3}{\gamma^2} \tag{46}$$

and

$$B = \frac{B_1 B_2}{\gamma^2}.\tag{47}$$

Using the Routh-Hurwitz stability criterion on Eq.(45), we find that necessary conditions for the eigenvalues of the Jacobian to have non-positive real parts are

$$A \ge -\frac{1}{2(e_M - 1)},\tag{48}$$

and

$$\frac{A^2}{e_M} \ge -B,\tag{49}$$

and

$$\left[\frac{1}{4}(e_M-1)^2 - \frac{1}{e_M}\right]A^2 - \frac{1}{4}(e_M-1)\left[\frac{1}{4} + B\right]A - \frac{3}{4}B \le 0$$
(50)

The Routh-Hurwitz stability criterion is in general only necessary, and not always sufficient [29]. Here we find, however, that the two conditions (49) and (50) are sufficient as a numerical

check confirms that the roots of Eq.(45) indeed have non-positive real parts when (49) and (50) are fulfilled. In addition, we find that Eq(49) corresponds to loss of stability through a saddle-node bifurcation, whereas Eq.(50) corresponds to a Hopf-bifurcation as two roots of Eq.(45) cross into the right half of the complex plane.

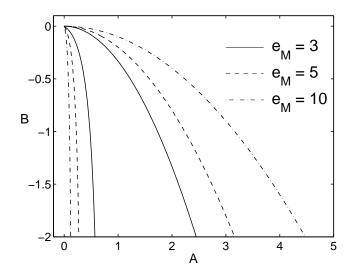


FIG. 5: Region of stability in the A-B plane for different values of e_M . The stability diagram was obtained from the Routh-Hurwitz criterion and explicitly checked by direct numerical solution of the roots of Eq. 45. The region enclosed by the left and right borders represents the stable region where all roots have negative real parts. On the left boundary of this region there is a Hopf bifurcation and on the right boundary, a saddle node bifurcation.

We first note that in general Eq.(48) is trivially fulfilled when the two inequalities (49)-(50) are fulfilled. Rewriting Eq.(49) in terms of the physical parameters we get

$$-2\sigma \frac{\chi\gamma}{g\varepsilon} \left(\frac{N}{2}\right)^{\frac{1}{2}} \le \sqrt{2}f_1(z) - \frac{f_2 f_3^2}{4C^2 \gamma^2}.$$
(51)

For the case $\gamma C \ll 1$, and $\sigma = -1$ combined with the assumption that the functions f_i are limited, we have

$$\frac{\chi\gamma}{g\varepsilon} \left(\frac{N}{2}\right)^{\frac{1}{2}} \approx 1 \tag{52}$$

as an approximation for the stability boundary given by Eq.(48). Fig. 5 shows the region of stability in the A-B plane.

These results indicate that for specific choices of the parameters, both stationary states will be stable. As an example of the dynamics of the mean fields near the stationary states,

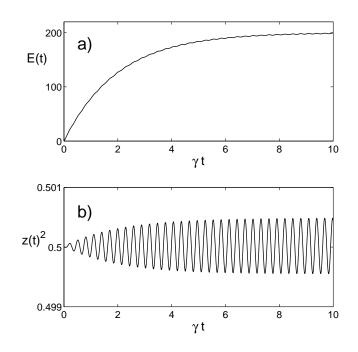


FIG. 6: Plot of time-dependence of the cavity field amplitude and molecule fraction for initial values, E = 0 and z = 0.5. z = 0.5 was chosen to lie in the vicinity of the upper fold on the manifold of stationary solutions shown in Fig 4. E(t) is plotted in units of γ and $e_M = 200$.

we solved Eq.(34) for $a \approx 3.3 \times 10^{-4}$, b=1/2 giving $z \approx 0.5$ and $z \approx 10^{-7}$. The values z = 0.5and z = 0 were used as initial conditions in Eqs.(28)-(31). The results are shown in Figs. 6 and 7 for the cavity field and molecule fraction as functions of time. In Figs. 6 (a) and 7 (a), one sees that the cavity field amplitude approach e_M exponentially for large times. The molecule fractions are shown in Figs. 6 (b) and 7 (b). For both cases, the solutions exhibit small amplitude oscillations around the stationary values, something characteristic of the presence of Hopf bifurcations.

IV. SUMMARY AND CONCLUSIONS

We have investigated the semiclassical dynamics of cavity assisted photo-association of molecules. Two different cases were described in some detail, namely weak and strong pumping. For weak pumping and zero two-body interactions, the steady state cavity field is zero. From Eqs. (14)-(15) we see that for a stationary state with e = 0, the pumping has to be exactly balanced by the atom-molecule coherence, which causes absorption. We interpret

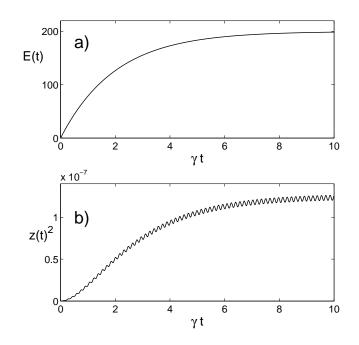


FIG. 7: Same as Fig. 6 except that the initial value for the molecule fraction was chose to be z = 0, which lies close to the lower fold on the manifold of stationary solutions shown in Fig 4.

this regime as that where the number of photons in the cavity is smaller than or equal to the maximum number of molecules. All of the photons injected into the cavity by the driving are used to convert a fraction of the atoms to molecules thereby leaving the cavity empty. When the pumping reaches a critical value, the system undergoes a saddle-node bifurcation and stability is lost. At this point the number of photons is greater than the maximum number of molecules and the system is able to undergo full amplitude nonlinear Rabi oscillations without fully depleting the cavity field. For strong pumping and non-zero two-body interactions, we find that there exists bistability in the molecule number in the prescence of a nonzero steady state cavity field. The bistable steady state molecule fractions are determined by the relative values of the atom-atom and molecule-molecule two-body interactions. The boundaries of the bistable region are marked by a saddle node bifurcation and a Hopf bifurcation.

In a future publication we intend to go beyond the mean-field dynamics to explore the entanglement of cavity photons with molecular dimers. The form of $\hat{H}_{atom-mol} \propto i\hbar g (\hat{a}^{\dagger 2} \hat{b} \hat{e} - \hat{a}^2 \hat{b}^{\dagger} \hat{e}^{\dagger})/2$ is of the same form as the four-wave mixing terms that give rise to optical phase

conjugation and two-photon squeezed states [30].

- E. A. Donley, N. R. Claussen, S. T. Thompson, and C. E. Wieman, Nature (London) 417, 529 (2002).
- [2] S. Durr, T. Volz, A. Marte, and G. Rempe, Phys. Rev. Lett. 92, 020406 (2004).
- [3] K. Xu, T. Mukaiyama, J. R. Abo-Shaeer, J. K. Chin, D. E. Miller, and W. Ketterle, Phys. Rev. Lett. 91, 210402 (2003).
- [4] Jens Herbig, Tobias Kraemer, Michael Mark, Tino Weber, Cheng Chin, Hanns-Christoph Nägerl, Rudolf Grimm, Science 301, 1510 (2003).
- [5] C. A. Regal, C. Ticknor, J. L. Bohn, and D. S. Jin, Nature (London) 424, 47 (2003)
- [6] K. E. Strecker, G. B. Partridge, and R. G. Hulet, Phys. Rev. Lett. 91, 080406 (2003).
- [7] S. Jochim et al., Phys. Rev. Lett. 91, 240402 (2003).
- [8] J. Cubizolles et al., Phys. Rev. Lett. 91, 240401 (2003).
- [9] M. Greiner, C. A. Regal, and D. S. Jin, Nature (London) 426, 537 (2003).
- M. W. Zwierlein, C. A. Stan, C. H. Schunck, S. M. F. Raupach, S. Gupta, Z. Hadzibabic,
 W. Ketterle, Phys. Rev. Lett. 91, 250401 (2003); S. Jochim, M. Bartenstein, A. Altmeyer, G. Hendl, S. Riedl, C. Chin, J. Hecker Denschlag, Science 302, 2101 (2003).
- [11] R. Wynar R.S. Freeland, D.J. Han, C. Ryu, D.J. Heinzen, Science 287, 1016 (2000);
- P. S. Julienne, K. Burnett, Y. B. Band, and W. C. Stwalley, Phys. Rev. A 58, R797 (1998); D.
 Heinzen, R. Wynar, P. Drummond, and K. Kheruntsyan, Phys. Rev. Lett. 84, 5029 (2000).
- [13] Tim Rom, Thorsten Best, Mandel, Artur Widera, Markus Greiner, Theodor W. Hänsch, and Immanuel Bloch, Phys. Rev. Lett. 93, 073002 (2004).
- [14] K. Winkler, G. Thalhammer, M. Theis, H. Ritsch, R. Grimm, and J. Hecker Denschlag, Phys. Rev. Lett. 95, 063202 (2005).
- [15] C. C. Tsai R. S. Freeland, J. M. Vogels, H. M. J. M. Boesten, B. J. Verhaar, and D. J. Heinzen, Phys. Rev. Lett. **79**, 1245 (1997).
- [16] Kevin M. Jones, Eite Tiesinga, Paul D. Lett, and Paul S. Julienne, Rev. Mod. Phys. 78, 483 (2006).
- [17] V. A. Yurovsky, A. Ben-Reuven, P. S. Julienne, and C. J. Williams, Phys. Rev. A 60, R765 (1999); V. A. Yurovsky and A. Ben-Reuven, Phys. Rev. A 72, 053618 (2005).

- [18] T. Mukaiyama, J. R. Abo-Shaeer, K. Xu, J. K. Chin, and W. Ketterle, Phys. Rev. Lett. 92, 180402 (2004).
- [19] J. R. Abo-Shaeer, D. E. Miller, J. K. Chin, K. Xu, T. Mukaiyama, and W. Ketterle, Phys. Rev. Lett. 94, 040405 (2005).
- [20] M. G. Moore, O. Zobay, and P. Meystre Phys. Rev. A 60, 1491-1506 (1999); M. G. Moore and P. Meystre Phys. Rev. A 59, R1754-R1757 (1999).
- [21] M. K. Olsen, J. J. Hope, and L. I. Plimak, Phys. Rev. A 64, 013601 (2001).
- [22] M. K. Olsen, L. I. Plimak, and M. J. Collett, Phys. Rev. A 64, 063601 (2001).
- [23] C. W. Gardiner and P. Zoller, "Quantum Noise: A Handbook of Markovian and Non-Markovian Quantum Stochastic Methods with Applications to Quantum Optics" (Springer-Verlag, Berlin, 2004).
- [24] A. Boca, R. Miller, K. M. Birnbaum, A. D. Boozer, J. McKeever, and H. J. Kimble, Phys. Rev. Lett. 93, 233603 (2004).
- [25] A. N. Nikolov, E. E. Eyler, X. T. Wang, J. Li, H. Wang, W. C. Stwalley, and P. L. Gould, Phys. Rev. Lett. 82, 703 (1999).
- [26] C. P. Search and Pierre Meystre Phys. Rev. Lett. **93**, 140405 (2004)
- [27] P. D. Drummond and K. V. Kheruntsyan, D. J. Heinzen and R. H. Wynar, Phys. Rev. A 65, 063619 (2002).
- [28] Krzysztof Goral, Mariusz Gajda, and Kazimierz Rzazewski, Phys. Rev. Lett. 86, 1397 (2001).
- [29] M. A. Armen and H. Mabuchi, Phys. Rev. A 73, 063801 (2006).
- [30] Roy S. Bondurant, Prem Kumar, Jeffrey H. Shapiro, and Mari Maeda, Phys. Rev. A 30, 343 (1984); Horace P. Yuen and Jeffrey H. Shapiro, Opt. Lett. 4, 334 (1979).