On the Hopf algebra structure of perturbative quantum field theories

Dirk Kreimer¹

Dept. of Physics Univ. of Mainz Staudingerweg 7 55099 Mainz Germany

Abstract

We show that the process of renormalization encapsules a Hopf algebra structure in a natural manner. This sheds light on the recently proposed connection between knots and renormalization theory.

1 Introduction

In this paper, we want to address algebraic properties of renormalization. Let us first motivate such an attempt. There is a natural grading on Feynman diagrams by their loop number. But as far as renormalization is concerned there is a further grading which is natural to consider. This is the grading by the number of subdivergences in the graph. Let us agree to say that an overall divergent graph without any subdivergences is of grade one. Then, an overall divergent graph with n - 1 subdivergences is of grade n. It is an analytic expression in which we can localize n - 1 subgraphs which are themselves overall divergent. We will see that we can build up such a graph from n graphs, each of them having no subdivergences itself.

Renormalization is an operation on graphs which compensates all (sub-)divergences by help of the forest formula. For a given graph Γ this formula constructs an expression $\overline{\Gamma}$, a quantity which has all its subdivergences renormalized. From this quantity one obtains a counterterm expression $Z[\overline{\Gamma}]$ such that $\overline{\Gamma} + Z[\overline{\Gamma}]$ is a finite quantity. The counterterm is at most a polynomial expression in external parameters like masses and momenta and thus is a local operator. Its specific form depends on the chosen renormalization scheme, and on the regularization as well. All this has become standard textbook knowledge.

¹Heisenberg Fellow

dirk.kreimer@uni-mainz.de

http://dipmza.physik.uni-mainz.de/~kreimer/homepage.html

Nevertheless, renormalization is widely regarded as an *ad hoc* procedure. It is indisputible though that it encapsules some of the most typical properties of QFT. In spite of this it is often considered as a feature which exhibits our present lack of understanding of QFT proper, and merely regarded as a conceptual asset of our theory.

In this paper we want to demonstrate that renormalization is not such an *ad hoc* procedure, but on the contrary arises in a very natural manner from the properties of (quasi-) Hopf algebras. Our point of departure will be a closer look at the forest formula. This formula is an operation which is concerned with subgraphs $\gamma_i \in \Gamma$, and with replacing the graph Γ by a sum of expressions of the form $R[Z[\gamma_i]\Gamma/\gamma_i]$, where γ_i is a proper subgraph and Γ/γ_i is an expression where in the big graph Γ we shrink γ_i to a point. So, renormalization is concerned with replacing a graph Γ by products of graphs, and summation over all possible subgraphs. Both, $\overline{\Gamma}$ and the corresponding counterterm $Z[\overline{\Gamma}]$ have this form. Their difference is finite.

This finiteness means that we can establish an equivalence relation

$$A \sim B \Leftrightarrow \lim_{\hbar \to 0} (\lim_{\epsilon \to 0} [A - B]) = 0.$$
⁽¹⁾

Thus, we consider expressions which have the same pole part in the regularization parameter ϵ , but different finite terms, as equivalent. We are interested in the renormalization procedure *per se*, and not in the finite differences between various renormalization schemes.

Now consider an equation taken from the theory of Hopf algebras.

$$m[(S \otimes id)\Delta[X]] \sim E \circ \bar{e}[X] = 0.$$
⁽²⁾

It is our aim to bring the whole theory of renormalization in a form such that

- there exists a counit \bar{e} which annihilates Feynman graphs,
- the coproduct Δ generates all the terms necessary to compensate the subdivergences,
- in the set \mathcal{A} furnished by all Feynman diagrams we identify graphs without subdivergences as the primitive elements in the Hopf algebra,
- the antipode S[R[X]] coincides with the counterterm $Z_{[X]}$ for a given graph X,
- renormalization schemes correspond to maps $R: \mathcal{A} \to \mathcal{A}$ which fulfil $R[X] \sim X$,
- $m[(S \otimes id)\Delta[X]]$ is the finite term (~ 0) which corresponds to the renormalized Feynman graph.

To give an idea what is to come, let us consider the two-loop graph $\Gamma^{[2]}(q)$. It belongs to the class ((x)x) in Fig.(3). It is the first member of this class, a one-loop vertex subdivergence $\Gamma^{[1]}(q)$ nested in a one-loop vertex correction, in a theory with a log-divergent vertex, say. So it is overall divergent and has a single nested subdivergence. Its renormalization reads

$$Z_{\Gamma^{[1]}} = -R[\Gamma^{[1]}(q)], \tag{3}$$

$$\overline{\Gamma^{[2]}}(q) = \Gamma^{[2]}(q) - Z[\Gamma^{[1]}(q)]\Gamma^{[1]}(q), \qquad (4)$$

$$Z_{\Gamma^{[2]}} = -R[\overline{\Gamma^{[2]}(q)}] = -R[\Gamma^{[2]}(q)] + R[Z[\Gamma^{[1]}(q)]\Gamma^{[1]}(q)],$$
(5)

$$\overline{\Gamma^{[2]}}(q) + Z_{\Gamma^{[2]}} = \Gamma^{[2]}(q) - Z[\Gamma^{[1]}(q)]\Gamma^{[1]}(q) - R[\Gamma^{[2]}(q)] + R[Z[\Gamma^{[1]}(q)]\Gamma^{[1]}(q)] \sim 0.$$
(6)

The last line in this equation we will show to be generated as

$$m[(S \otimes id)\Delta[\Gamma^{[2]}(q)]] \sim 0, \tag{7}$$

where the coproduct Δ generates terms $R[\Gamma^{[2]}(q)] \otimes e$, $R[\Gamma^{[1]}(q)] \otimes \Gamma^{[1]}(q)$ and $e \otimes \Gamma^{[2]}(q)$, the antipode delivers all the correct signs, and the multiplication map m multiplies everything together to give the renormalized finite expression.

The antipode of $\Gamma^{[2]}$ then equals $Z_{\Gamma^{[2]}}$ in this example. This remains true for any given Feynman diagram: its antipode equals its counterterm.

We will soon see that our approach collects Feynman diagrams in classes: all Feynman diagrams which have a similar forest structure realized by similar subgraphs belong to the same class. Elements in our Hopf algebra correspond to classes of Feynman diagrams, and any set of Feynman diagrams can be ordered by these classes.

We will see that the primitive elements of the Hopf algebra are the Feynman diagrams without subdivergences. This Hopf algebra describes renormalization. It is neither cocommutative nor coassociative, but most likely these failures are determined by \mathcal{R} -matrices and associators, and unit-constraints.² In fact, we will show that there are renormalization schemes R in which our Hopf algebra is proper. The coproduct is coassociative and there exists a well-defined counit. It remains non-cocommutative though. We refer to [3] for the definition of these notions.

It is precisely the presence of divergences in the Feynman graphs which prohibits the classical limit $\hbar \rightarrow 0$. Without the nontrivial renormalization property, the resulting Hopf algebra were trivial.

The rest of the paper is organized as follows.

We will first study the forest formula and explain its connection to Hopf algebra structures. Then we discuss the Hopf algebra of renormalization in simple toy models. Finally we treat realistic quantum field theories. In a concluding section, we comment how these findings relate to the recent association of knot and number theory to Feynman diagrams.

2 Feynman diagrams as a realization

Let us remind ourselves of the forest formula [1, 2]. The forest formula organizes the compensation of divergences in Feynman graphs. Such divergences can appear when all the loop-momenta in a graph tend to infinity jointly. This constitutes the overall divergence of a graph. But divergences can also appear in sectors where some loop momenta are kept fixed, while others tend to infinity. These are proper subdivergences. Divergent sectors in a Feynman graph are determined by a powercounting on all its possible subgraphs [1].

Each divergent subgraph constitutes a forest. The compensation of divergences from subgraphs is achieved by constructing a counterterm for each divergent subgraph. After we compensated each subgraph by a counterterm, we are left with the overall divergence in the graph. Subtracting this final overall divergence determines the overall counterterm for the Feynman graph.

All this is expressed by the forest formula which we write as

$$Z(\Gamma) = -R(\Gamma) - \sum_{\gamma \in \Gamma} R(Z(\gamma) \ \Gamma/\gamma).$$
(8)

Here, we use the following notation. Z determines the overall counterterm of a Feynman graph Γ . We sum over all graphs γ which are proper subgraphs of Γ . If γ has no overall divergence, we set $Z(\gamma) = 0$. Otherwise, $Z(\gamma)$ replaces γ in Γ . The resulting expression multiplies the graph Γ/γ . This graph is achieved by reducing γ in Γ to a point.

 $R(\Gamma)$ is a renormalization map. In the MS scheme, for example, it simply maps to the proper pole part of Γ . For graphs γ_i without subdivergences, we have $Z(\gamma_i) = -R(\gamma_i)$.

The above formula applies iteratively until each forest is expressed in terms of such graphs. On subgraphs γ containing several disconnected components, e.g. $\gamma = \gamma_1 \cup \gamma_2$, we have $Z(\gamma) = Z(\gamma_1)Z(\gamma_2)$.

The reader can easily check the example in the previous section against this formula. We now give a more complicated example. We consider Fig.(1). We find

$$Z(\Gamma) = -R(\gamma_5) - R(Z(\gamma_3)\Gamma/\gamma_3 + Z(\gamma_4)\Gamma/\gamma_4 + Z(\gamma_2)\Gamma/\gamma_2 + Z(\gamma_1)\Gamma/\gamma_1 + Z(\gamma_3)Z(\gamma_4)\Gamma/(\gamma_3 \cup \gamma_4)$$

²The reader should not confuse the renormalization map R with a potential \mathcal{R} -matrix for our Hopf algebra. The study of the latter is postponed to future work.

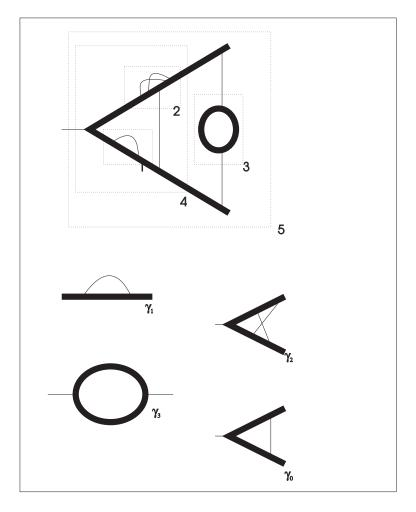


Figure 1: A Feynman graph Γ with subdivergences. There are various subgraphs γ_i . Ultimately, we can consider Γ as an expression in various Feynman graphs without subdivergences, which are nested into each other and in this way built up the given graph. The dashed boxes indicate five forests, each containing (sub)-divergences. The box indicated by the number 5 contains the whole graph Γ , while boxes $1, \ldots, 4$ contain subdivergences $\gamma_1, \ldots, \gamma_4$. Note that box number 4 contains the graph γ_4 which is itself built up from graphs γ_1, γ_2 and γ_0 .

$$\begin{aligned} +Z(\gamma_3)Z(\gamma_2)\Gamma/(\gamma_3\cup\gamma_2) \\ +Z(\gamma_3)Z(\gamma_1)\Gamma/(\gamma_3\cup\gamma_1) \\ +Z(\gamma_3)Z(\gamma_2)Z(\gamma_1)\Gamma/(\gamma_3\cup\gamma_2\cup\gamma_1) \\ +Z(\gamma_2)Z(\gamma_1)\Gamma/(\gamma_2\cup\gamma_1)) \end{aligned}$$
$$\begin{aligned} Z(\gamma_4) &= -R(\gamma_4) - R(Z(\gamma_1)\gamma_4/\gamma_1 + Z(\gamma_2)\gamma_4/\gamma_2 + Z(\gamma_1)Z(\gamma_2)\gamma_4/(\gamma_1\cup\gamma_2)), \end{aligned}$$

with

$$Z(\gamma_i) = -R(\gamma_i), \ i \in \{1, 2, 3\}.$$
(9)

We see that we resolve the forests until we express everything in terms of Feynman graphs without subdivergences.

It is a standard result that forests never overlap. They appear always nested inside each other (γ_1 is inside γ_4) or disjoint (γ_4 is disjoint to γ_3). It is one of the achievements of renormalization theory that overlapping divergences are resolved in terms of nested and disjoint ones.

For such non-overlapping forests, we can map our Feynman graph to words with brackets as follows. Words consists of letters. Letters are provided by Feynman graphs without subdivergences. Brackets in such words are derived from the forest structure and indicate the way subdivergences are entangled in the Feynman graphs. To derive the bracket structure from the forest structure we use the fact that a Feynman diagram drawn in the plane together with all its forests is invariant under diffeomorphisms of the plane. First of all, we draw the diagrams such that all propagators and vertices which constitute a subdivergences. Now we use the diffeomorphism invariance to deform such a diagram and its forests in the plane. This means that we can draw any Feynman diagram with r subdivergences in a manner such that

- its forests are rectangular boxes which never overlap,
- the sides of these boxes are parallel to the x and y axis,
- the outermost box which contains the whole diagram and all other boxes is the unit square with corners (0,0), (0,1), (1,0), (1,1),
- every other box has a height h with 0.9 < h < 0.95, say, and width 1/(r+1).

Now we delete the horizontal lines of each box apart from a small reminder (much smaller than the width) close to the corners. Thus, what remains from a box looks like a pair of brackets. No such bracket is empty.

We can now map the picture so obtained to words with brackets. Any pair of bracket might contain other brackets coming from forests inside. Consider a given pair of brackets. If we shrink all brackets (forests) inside it to a point, the remainder is a Feynman graph γ_i without subdivergences. We write the corresponding letter next to the right closing bracket of the pair of brackets under consideration. The rest of what is contained in the pair under consideration is drawn to the left of this letter.

Note that disjoint forests and thus configurations in disjoint pairs of brackets commute in this construction, as the notion of being to the left or right is interchangeable by diffeomorphisms of the plane. On the other hand, note that boxes which are inside other boxes will so remain, as the notion of being inside is invariant under diffeomorphisms.

Let us have a closer look at our example. What we just said means that we can actually arrange all divergent sectors in a way such that forests are placed almost at the same horizontal level, as in Fig.(2).

Now we can safely forget about the horizontal lines and interprete the left vertical line of a forest as an opening bracket, and the right vertical line as a closing one. Then, we can map the above Feynman diagram to a word with parenthesis. It consists of letters which are Feynman diagrams free of subdivergences:

$$\Gamma \to (((\gamma_1)(\gamma_2)\gamma_0)(\gamma_3)\gamma_0), \tag{10}$$

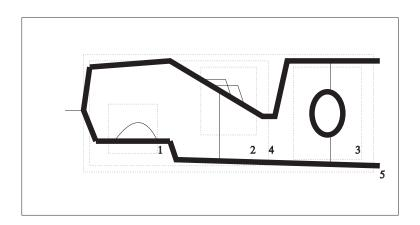


Figure 2: We redraw the Feynman graph of the previous figure. This Feynman graph belongs to the class spanned by the word $(((\gamma_1)(\gamma_2)\gamma_0)(\gamma_3)\gamma_0)$, by the procedure explained in the text. The bracket configuration is obtained from the forest configuration above by ignoring the horizontal lines in the dashed boxes. Note that the forests 4,5 both contain the graph γ_0 as the outermost letter on the rhs. Accordingly, if we shrink all subdivergences in these forests to a point, it is the graph γ_0 which remains.

while the subgraph $\gamma_4 \in ((\gamma_1)(\gamma_2)\gamma_0)$. Note that

$$\gamma_0 = \Gamma / (\gamma_3 \cup \gamma_4) \tag{11}$$

and also

$$\gamma_0 = \gamma_4 / (\gamma_1 \cup \gamma_2) \tag{12}$$

in our example.

The brackets indicate the forest structure of the diagram. In this mapping from Feynman diagrams to words with parenthesis we loose some information. This concerns the location as to which propagator or vertex of a graph γ_i a graph γ_i is attached as a subdivergence. There can be several different attachments which generate the same forest structure. Naturally, our map to words with parenthesis will not depend on the choice where to locate the attachment.

But as we have to sum over all possible Feynman diagrams anyhow, this ambiguity is resolved automatically. Any Feynman diagram lies in the preimage of some word with parenthesis.

Thus, any Feynman diagram belongs to a class given by some word with brackets. A complete class is the set of all Feynman diagrams which have contributions in a given word with bracket configuration. Note that due to the very construction of our map disjoint forest configurations are commutative: $((\gamma_1)(\gamma_2)\gamma_0) = ((\gamma_2)(\gamma_1)\gamma_0).$

In the next section, we will see that there is a natural Hopf algebra structure on these words, and that the forest formula is naturally related to the antipode of this Hopf algebra.

3 The Hopf Algebra

Consider an alphabet of letters x_i . We allow for an infinite (though countable) set of such letters. Each Feynman diagram without subdivergences will provide such a letter. Usually, we have an infinite number of such letters provided by a renormalizable theory. A superrenormalizable theory would actually provide only an alphabet consisting of a finite number of letters. Our approach is applicable as long as the theory is renormalizable in the modern sense: a finite number of subtractions is sufficient at a given loop order, though the number of subtractions (the number of monomials in the Lagrangian which need to be renormalized) is allowed to depend on the number of loops considered.

As we have seen, any Feynman diagram belongs to a class of Feynman diagrams. All elements in this class share that they have the same forest structure. We describe now such classes by words. Such words

consists of letters and round brackets. The brackets are the remnants of the forest structure. We agree to write the letter which corresponds to the overall divergence of a given expression always on the rhs, so that the example of the introduction would correspond to $\Gamma^{[2]}(q) = ((x_1)x_1)$ (if x_1 is the letter for $\Gamma^{[1]}$) and not to $(x_1(x_1))$. Thus we will have classes of Feynman diagrams represented by the notion of parenthesized words (PWs) on letters x_i . Here are some examples

$$(), (x_i), ((x_i)x_j), (x_i)(x_j), ((x_i)(x_j)x_k), \dots$$
(13)

From what we have said so far it is clear that each PW consists of a string of letters and balanced brackets such that each letter in a PW has one and only one closing bracket on its rhs, but can have more than one opening bracket on its lhs. The empty word e := () is allowed as well and will act as the unit in the algebra to be defined in a moment.

A PW whose leftmost opening bracket is matched by its rightmost closing bracket is called an irreducible PW (iPW). Otherwise it is reducible and a product of iPWs. Here are some irreducible words

$$(), (x_i), ((x_i)x_j), ((x_i)(x_j)x_k), (((x_i)x_j)x_k), \dots$$
(14)

and here is a reducible word

$$((x_i)x_j)(x_k). \tag{15}$$

For an arbitrary PW we call the number of letters in it its length k. As each letter corresponds to a Feynman diagram with some given loop number, and without subdivergences, each such letter is assumed to be of order

$$x_i \sim \hbar^{N_i} / \epsilon, \tag{16}$$

where N_i is its loop number. Thus, N_i is a positive integer (≥ 1), which we assume to be known for each x_i , and \hbar, ϵ are small real positive parameters. This is input taken from perturbative quantum field theory. Feynman graphs without subdivergences all provide a first order pole in a regularization parameter ϵ , and are of order \hbar^{N_i} , if they contain N_i loops.

Thus, each PW delivers a Laurent series in ϵ . Its degree equals the length of the PW. Further, the order or numbers of loops N of a PW of length k is the sum of the orders in \hbar of all its letters,

$$N := \sum_{j:=1}^{k} N_{i_j}.$$
 (17)

Let us also introduce the depth of a iPW. It is the maximum number of nested divergences in a iPW, counting the final overall divergence as well. For example, the following words have depths 1,2,2,3 from the left to the right: (x), ((x)x), ((x)(x)x), (((x)x)x). They correspond to a graph x without subdivergence, one with a single subdivergence, one with two disjoint subdivergences, and one with a subdivergence which has a nested subdivergence itself. For the first, second and fourth example the depth and the length actually agree. We call such iPWs strictly nested.

Let \mathcal{A} be the set of all PWs. We regard it as a **Q**-vectorspace. We furnish this vectorspace with a product m and a unit $e \equiv ()$, eX = Xe = X, by introducing

$$m: \qquad \mathcal{A} \otimes \mathcal{A} \to \mathcal{A}$$
$$m[X \otimes Y] := X Y \equiv Y X,$$
$$E: \qquad \mathbf{Q} \to \mathcal{A}$$
(18)

$$E(q) := qe, \tag{19}$$

 \forall PWs X, Y and rational numbers q as linear maps.

A word about notation is appropriate. To avoid the proliferation of round brackets, we write capital letters X, Y, \ldots for PWs. One should not forget that they stand for expressions which have brackets indicating the forest structure. Small letters like x, y, \ldots indicate single letters from an alphabet provided

by Feynman diagrams without subdivergences. Their brackets are always given explicitly. An example: if X stands for ((x)x) then (Xy) is the well-defined iPW (((x)x)y).

Let us introduce an equivalence relation at this point. As pointed out in the introduction, we are mainly concerned with the divergent parts of graphs. Any Feynman graph delivers a Laurent series in a regularization parameter ϵ , and we consider two expressions as equivalent if these Laurent series have identical pole parts. Hence we call two expressions X, Y equivalent, $X \sim Y$, if and only if

$$\lim_{\hbar \to 0, \epsilon \to 0} [X - Y] = 0.$$
⁽²⁰⁾

We extend this equivalence relation to $\mathcal{A}^{\otimes n}$ such that, for example,

$$[X \otimes Y] \sim [U \otimes V] \Leftrightarrow \lim_{\hbar \to 0, \epsilon \to 0} [X - U] = 0 \text{ and } \lim_{\hbar \to 0, \epsilon \to 0} [Y - V] = 0 \text{ and } \lim_{\hbar \to 0, \epsilon \to 0} [XY - UV] = 0,$$
(21)

at the same time. The limits have to be taken in the order as indicated.

An endomorphism R from $\mathcal{A} \to \mathcal{A}$ is called a renormalization map if and only if

$$[R[X] - X] \sim 0. \tag{22}$$

Accordingly, R[X] has the same pole terms in ϵ as X. Various different renormalization schemes correspond to the choice of different maps R. With this definition we introduce a renormalization scheme as a map which leaves the divergences of a primitive Feynman graph (one without subdivergences) unchanged. Thus it generates a proper counterterm which can annihilate the divergence of the primitive graph. General graphs are then to be handled by the combinatorics of the Hopf algebra.

Note that in general

$$[R[X] - X] \otimes Y \not\sim 0, \tag{23}$$

as Y provides pole terms which forbid the limit $\epsilon \to 0$.

So far we have furnished the set \mathcal{A} with an algebra structure. Next, we furnish \mathcal{A} with a Hopf algebra structure [3]. We define a counit by

$$\begin{array}{ll}
\bar{e}: & \mathcal{A} \to \mathbf{Q} \\
\bar{e}[e] & := & 1, \\
\end{array} \tag{24}$$

$$\bar{e}[X] := 0, \,\forall X \neq e \in \mathcal{A}.$$
⁽²⁵⁾

Before we can check that this is a counit we have to define a coproduct Δ . A few words of caution are appropriate. In the literature, one often speaks about Hopf algebras and quasi-Hopf algebras. While the former have a proper counit and a coassociative coproduct, the latter provide such structures only up to isomorphisms. The coproduct we will define in a moment will be proven to be coassociative only for some special cases of R. Only then it is a proper coproduct, and \mathcal{A} a proper Hopf algebra. A similar remark applies to the counit. For general R, it fails to be a counit. There are hints that all these failures are quasi. This means that we hope to be able to define left and right unit constraints and an non-trivial associator in the case of general R. For the case studied here we are content to restrict ourselves to the case of a *coassociative* R. By this we mean that R fulfils a constraint given below, which makes \mathcal{A} into a proper Hopf algebra. It is very gratifying that there are renormalization schemes which fulfil such a constraint. For such renormalization schemes, we have a proper Hopf algebra at hand, as we will show.

Let us continue with the introduction of a coproduct. The coproduct is a sum of terms $X_i \otimes Y_i$. Roughly speaking, the terms on the lhs X_i are considered to be subdivergent graphs. Somehow we must stop producing counterterms if X_i happens to be the letter e, that is, when there is no divergent graph as the factor on the lhs. This is done by a mapping P_L defined as follows.

$$P_L: \qquad \mathcal{A} \otimes \mathcal{A} \to \mathcal{A} \otimes \mathcal{A}$$
$$P_L := (id - E \circ \bar{e}) \otimes id \qquad (26)$$

Note that $P_L[e \otimes X] = 0$, \forall PWs X, and that $P_L^2 = P_L$.

Also, we want our coproduct to be able to act on the subdivergences and to plug the result of its action back into the graph. This is achieved with the help of the following endomorphism $B_{(x_i)}$ of $\mathcal{A} \otimes \mathcal{A}$ which depends itself on a single letter x_i :

$$B_{(x_i)}: \qquad \mathcal{A} \otimes \mathcal{A} \to \mathcal{A} \otimes \mathcal{A}$$
$$B_{(x_i)}[X \otimes Y] := X \otimes (Yx_i). \tag{27}$$

An example might be in order:

$$B_{(x_2)}[R[(x_1)] \otimes (x_3)] = R[(x_1)] \otimes ((x_3)x_2).$$
(28)

The letter x_i which parametrizes B corresponds to the Feynman graph which we obtain when we shrink all subdivergences to a point.

With the help of the maps P_L and B we are now prepared to define the coproduct:

$$\Delta: \qquad \mathcal{A} \to \mathcal{A} \otimes \mathcal{A}$$

$$\Delta[e] := e \otimes e \qquad (29)$$

$$\Delta[(x_i)] := R[(x_i)] \otimes e + e \otimes (x_i)$$

$$\Delta[X Y] := \Delta[X] \Delta[Y],$$
(30)
(31)

$$\Delta[X Y] := \Delta[X]\Delta[Y],$$

$$\Delta[(Xx_i)] := R[(Xx_i)] \otimes e + e \otimes (Xx_i) + B_{(x_i)}[P_L[\Delta[(X)]]],$$

$$(32)$$

$$\Delta(R[X]) := \Delta[X]. \tag{33}$$

Note that the above definition is complete as any iPW has the form (Xx_i) for some not necessarily irreducible PW X and for some letter x_i . The presence of P_L guarantees that we defined the coproduct on PWs of length k in terms of the coproduct of words of length < k. Actually, the above definition is slightly redundant. Eq.(30) follows from Eqs.(29,32). Also, there are various other ways to write this coproduct. For example, adopting Sweedler's notation ([3]), we find

$$\Delta[(Xx)] = R[(Xx)] \otimes e + \sum_{X} R[X'] \otimes (X''x)$$
(34)

$$= R[(Xx)] \otimes e + B_{(x)} \left[\sum_{X} R[X'] \otimes X'' \right].$$
(35)

The reader should use these definitions to confirm the following examples, which are given for the case of a Feynman graph with one nested subdivergence in Eq. (36), for two disjoint subdivergences nested in a further graph in Eq.(37), and finally for a subdivergence nested in another graph nested in yet another graph in Eq.(38). Fig.(3) contains examples for these cases.

$$\Delta[((x_i)x_j)] = R[((x_i)x_j)] \otimes e + e \otimes ((x_i)x_j) + R[(x_i)] \otimes (x_j),$$

$$\Delta[((x_i)(x_j)x_k)] = R[((x_i)(x_j)x_k)] \otimes e + e \otimes ((x_i)(x_j)x_k)$$

$$+R[(x_i)] \otimes ((x_j)x_k) + R[(x_j)] \otimes ((x_i)x_k)$$

$$+R[(x_i)]R[(x_j)] \otimes (x_k),$$
(37)

$$\Delta[(((x_i)x_j)x_k)] = R[(((x_i)x_j)x_k)] \otimes e + e \otimes (((x_i)x_j)x_k) +R[(x_i)] \otimes ((x_j)x_k) + R[(x_i)x_j)] \otimes (x_k).$$
(38)

Having defined a coproduct, it is natural to ask if it is cocommutative. We will also have to check its coassociativity later on. Obviously, Δ is not cocommutative. Flipping the rhs of Eq.(36), we get

$$\Delta[((x_i)x_j)] - \Delta^{op}[((x_i)x_j)] \sim R[(x_i)] \otimes (x_j) - (x_j) \otimes R[(x_i)] \not \simeq 0.$$
(39)

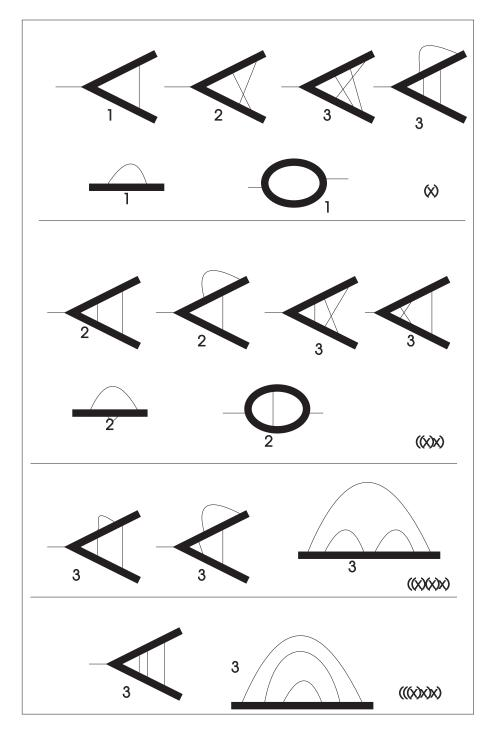


Figure 3: Some Feynman graphs belonging to the classes (x), (x)x, ((x)(x)x) and (((x)x)x). We indicate the order in \hbar .

It is now time to check the counit. The most general element of \mathcal{A} has the form $X = \prod_i R[X_i] \prod_j Y_j$ for iPW's X_i, Y_j . We note that the coproduct of X always has the form $\prod_i \prod_j R[X_i]R[Y_j] \otimes e + e \otimes X + \dots$, where the dots represent terms which neither have a unit e on the lhs or rhs of the tensor product. These terms are annihilated by $(id \otimes \bar{e})$ as well as by $(\bar{e} \otimes id)$. Thus we obtain

$$(id \otimes \bar{e})\Delta[X] = \prod_{i} R[X_i] \prod_{j} R[Y_j] \not\sim X$$

$$\tag{40}$$

$$(\bar{e} \otimes id)\Delta[X] = \prod_{i} X_{i} \prod_{j} Y_{j} \not\sim X.$$
(41)

This indicates a problem. It shows that \bar{e} is not a proper counit, for general R. There are two possible solutions. One either abandons the notion of a Hopf algebra, and tries to establish the apparatus of a quasi Hopf algebra for general maps R. This will be done in future work [4].

For our present purposes we are more modest. We will formulate a further condition on R such that we can remain in the setup of a Hopf algebra. We will see that the condition which makes \bar{e} a counit also guarantees coassociativity. Clearly, the condition is

$$R[\prod_{i} R[X_i] \prod_{j} Y_j] = R[\prod_{i} X_i \prod_{j} Y_j].$$
(42)

This repairs the counit, as

$$\prod_{i} R[X_i] \prod_{j} Y_j \sim R[\prod_{i} R[X_i] \prod_{j} Y_j] = R[\prod_{i} X_i \prod_{j} Y_j] \sim \prod_{i} X_i \prod_{j} Y_j.$$
(43)

We will see later that nontrivial maps R (R = id would be a trivial choice) which are in accordance with Eq.(42) exist.

Next we study coassociativity. We want to show that for renormalization maps R which fulfil the above condition, Δ is coassociative. For general renormalization maps R, Δ is not coassociative, which one can easily show by considering $(\Delta \otimes id)\Delta - (id \otimes \Delta)\Delta$ acting on words of lengths > 1. But the coassociativity is restored if R fulfils Eq.(42). Let us prove this assertion.

 Δ is obviously coassociative on words of length one for all R. For higher words, we proceed by induction. We use the presentation of the coproduct as given in Eq.(35). For the induction, we assume that Δ is coassociative on words of length n. We first prove that it is coassociative on irreducible words of length n + 1 and then prove the assertion for general PW's. A \sum_X in accordance with Sweedler's notation is understood in what follows.

$$\begin{aligned} (id \otimes \Delta)\Delta[(Xx_j)] &= (id \otimes \Delta)B_{(x_j)}[R[X'] \otimes X''] + R[(Xx_j)] \otimes e \otimes e \\ &= (id \otimes B_{(x_j)})(id \otimes \Delta)\Delta[X] + R[X'] \otimes R[(X''x_j)] \otimes e \\ &+ R[(Xx_j)] \otimes e \otimes e \\ &= (id \otimes B_{(x_j)})(\Delta \otimes id)\Delta[X] + R[X'] \otimes R[(X''x_j)] \otimes e \\ &+ R[(Xx_j)] \otimes e \otimes e \\ &= (id \otimes B_{(x_j)})(\Delta \otimes id)\Delta[X] + [B_{(x_j)}(R[X'] \otimes X'') \\ &+ R[(Xx_j)] \otimes e] \otimes e \\ &= (\Delta \otimes id)B_{(x_j)}[\Delta[X]] + \Delta[(Xx_j)] \otimes e \\ &= (\Delta \otimes id)(\Delta[(Xx_j)]). \end{aligned}$$

We used Eq.(35) several times and the assumption of coassociativity at depth n in the third line. In the fourth line we used

$$R[X']R[(X''x_j)] = R[R[X'](X''x_j)],$$
(44)

by Eq.(42) for R to conclude

$$R[X'] \otimes R[(X''x_j)] \otimes e \sim R[X'] \otimes (X''x_j) \otimes e.$$
⁽⁴⁵⁾

It remains to prove that Δ is coassociative on arbitrary words of length n + 1.

$$\begin{aligned} (id \otimes \Delta)\Delta[XY] &= (id \otimes \Delta)\Delta[X]\Delta[Y] \\ &= (id \otimes \Delta)\Delta[X](id \otimes \Delta)\Delta[Y] \\ &= (\Delta \otimes id)\Delta[X](\Delta \otimes id)\Delta[Y] \\ &= (\Delta \otimes id)\Delta[XY]. \end{aligned}$$

Thus, the failure of coassociativity can be attributed to the fact that in general R is not in accordance with Eq.(42).

Renormalization schemes which do not fulfil the condition of coassociativity are the MS scheme or the on-shell scheme. On the other hand, the momentum scheme is a renormalization scheme which is coassociative, as we will see below.

Note further that if we were to set

$$\Delta[R[X]] = (id \otimes R)\Delta[X] \tag{46}$$

instead of Eq.(33) we would have a coassociative coproduct for arbitrary R, by inspection of the proof above. Nevertheless there remains the problem with the counit, which still forces us to either maintain a condition on R or to build up a quasi Hopf algebra.

We note in passing that Δ remains non-cocommutative even for the trivial case R = id, and even if we symmetrize in letters x_i, x_j , as Eq.(37) exhibits.

Having defined a proper counit and a coassociative coproduct, we have established a bialgebra structure. What remains is to find an antipode. It turns out that the antipode is the object which actually achieves the renormalization: it picks up the terms generated by the coproduct and combines them in a way which coincides with the action of the forest formula.

Explicitly, we find the antipode S as

$$S: \qquad \mathcal{A} \to \mathcal{A}$$

$$S[e] = e, \qquad (47)$$

$$S[(x_i)] = -(x_i), \tag{48}$$

$$S[R[(x_i)]] = -R[(x_i)], (49)$$

$$S[XY] = S[Y]S[X], (50)$$

$$S[(Xx_i)] = -(Xx_i) - m[(id \otimes S)P_2(\Delta[(Xx_i)])],$$
(51)

$$S[R[(Xx_i)]] = -R[(Xx_i) + m[(S \otimes id)P_2(\Delta[(Xx_i)])]], \qquad (52)$$

$$P_2 := (id - E \circ \overline{e}) \otimes (id - E \circ \overline{e})$$

For consistency reasons, for coassociative
$$R$$
 fulfilling Eq.(42), the two equations Eqs.(51,52) must be
equivalent, $S[(Xx_i)] \sim S[R[(Xx_i)]]$ or $R[S[(Xx_i)]] = S[R[(Xx_i)]]$. To show this we use that Δ is
coassociative under these circumstances. It is then easy to verify that Eq.(51) is indeed equivalent to
Eq.(52). What has to be shown is that

$$m[(id \otimes m)(id \otimes id \otimes S)(P_3)(id \otimes \Delta)(\Delta)] = m[(m \otimes id)(S \otimes id \otimes id)(P_3)(\Delta \otimes id)(\Delta)],$$

where

$$P_3 := (id - E \circ \bar{e}) \otimes (id - E \circ \bar{e}) \otimes (id - E \circ \bar{e}).$$
(53)

This now follows by induction. Using the associativity of m, the coassociativity of Δ and for the induction the assumption that the assertion holds for PWs of length n, we can conclude the assertion for PWs of length n + 1. We can shift the m, S and Δ operations as needed, as the presence of the P_3 operator guarantees that S acts only on words of length $\leq n$, where we can shift it by assumption. To start the induction one easily verifies that the assertion holds for words of length three by explicit calculation. There is nothing to prove at length two or length one.

The following examples are instructive and easy to work out

$$S[R[((x_i)x_j)] = -R[((x_i)x_j)] + R[R[(x_i)](x_j)]$$
(54)

$$S[R[((x_i)(x_j)x_k)]] = -R[((x_i)(x_j)x_k)] + R[R[(x_i)]((x_j)x_k)] + R[R[(x_j)]((x_i)x_k)] - R[R[(x_i)]R[(x_j)](x_k)].$$
(55)

Though for non-coassociative renormalization schemes ${\cal R}$

$$S[X] - S[R[X]] \neq 0, \ X \in \mathcal{A},$$
(56)

one can still use this difference to investigate the action of an associator. We will have much more to say about this in future work [4].

Returning to coassociative R, we show as an example that $R[S[((x_i)(x_j)x_k)]] = S[R[((x_i)(x_j)x_k)]]$:

$$\begin{split} S[((x_i)(x_j)x_k)] &= -((x_i)(x_j)x_k) - R[(x_i)]S[((x_j)x_k)] - R[(x_j)]S[((x_i)x_k)] \\ &- R[(x_i)]R[(x_j)]S[(x_k)] \\ &= -((x_i)(x_j)x_k) - R[(x_i)](-((x_j)x_k) + R[(x_j)](x_k)) \\ &- R[(x_j)](-((x_j)x_k) + R[(x_i)](x_k)) + R[(x_i)]R[(x_j)](x_k) \\ &= -((x_i)(x_j)x_k) + R[(x_i)]((x_j)x_k) \\ &+ R[(x_j)]((x_j)x_k) - R[(x_i)]R[(x_j)](x_k) \\ &\Rightarrow R[S[((x_i)(x_j)x_k)]] = S[R[((x_i)(x_j)x_k)]]. \end{split}$$

One verifies from its definition that S fullfils

$$m \circ (S \otimes id) \circ \Delta \sim m \circ (id \otimes S) \circ \Delta \sim E \circ \bar{e}$$
⁽⁵⁷⁾

for general R, and is thus a proper antipode, for example:

$$m[(S \otimes id)\Delta[(Xx)]] = S[R[(Xx)]] + \sum_{X} S[R[X']](X''x)$$

$$= -R[(Xx)] - R\left[\sum_{\substack{X \\ X' \neq e}} S[R[X']](X''x)\right] + \sum_{X} S[R[X']](X''x)$$

$$\sim 0 = E \circ \bar{e}[(Xx)], \qquad (58)$$

and similarly for $(id \otimes S)$.

As the algebra \mathcal{A} is commutative, the antipode S fulfils $S^2 = id$. This is clear from a standard argument [3], but can also be checked directly using Eqs.(51,52).

It is an instructive exercise to work out a few more examples and check the assertions above.

Our coproduct was constructed so that it can also be written as

$$\Delta[(Xx)] = \sum_{\text{all subwords } U \text{ of } (Xx)} R[U] \otimes (Xx)/U,$$
(59)

where (Xx) and e are considered as subwords as well, and the antipode is thus given as

$$S[R[(Xx)]] = -R[(Xx)] - \sum_{\text{all proper subwords } U \text{ of } (Xx)} R[S[R[U]](Xx)/U].$$
(60)

So, by comparison with the forest formula, the formulas for the antipode conspire to give the Z_X -factor of a Feynman graph X as $Z_X = S[R[X]]$ (= R[S[X]] for coassociative R) and the Feynman graph with renormalized subdivergences \bar{X} has the form that a renormalized Feynman graph -a finite quantity $\bar{X} + Z_X$ -, is obtained as

$$m[(S \otimes id)\Delta[X]]. \tag{61}$$

For $X = ((x_i)x_j)$ this expression reads

$$((x_i)x_j) - R[(x_i)](x_j) - R[((x_i)x_j)] + R[R[(x_i)](x_j)],$$
(62)

which is evidently finite and corresponds to a Feynman graph (x_i) nested in another graph (x_j) . We encourage the reader to work out a few more examples (like the one of Fig.(1)) and prove the equivalence of the antipode with the forest formula of the previous section in simple examples.

Note further that one can use the split $id \otimes id = P_R + (id \otimes E \circ \overline{e})$ to write

$$m[(S \otimes id)\Delta[X]] = m\left[(S \otimes id)P_R[\Delta[X]]\right] + S[R[X]].$$
(63)

We conclude that $m[(S \otimes id)P_R[\Delta[X]]]$ coincides with the famous \overline{R} operation in standard renormalization theory. This will be nicely exemplified in an example below.

4 A Toy Model

4.1 Nested and disjoint divergences

In this section we want to discuss some toy models. The study of these toy models was motivated by [5]. The purpose is to become acquainted with the Hopf algebra approach. Both, realistic QFT's to be discussed in the next section and the models discussed here realize the Hopf algebra described in the previous section. We will also discuss some factorization properties which are useful from a technical viewpoint, and which can be established for proper QFT's as well.

Consider a set of functions

$$I_j^{[1]}(c) := \int_0^\infty \frac{x^{-j\epsilon} dx}{x+c} = B(j\epsilon, 1-j\epsilon)c^{-j\epsilon}.$$
(64)

We assume $c > 0, 1 \gg \epsilon > 0$.

These functions will play the role of the letters x_j in the previous section. Let us call the integrand of $I_j^{[1]}(c)$ a 'j-loop Feynman diagram without subdivergences, depending on the external parameter c'. Feynman diagrams have to be integrated, which then corresponds to an 'integrated Feynman diagram' $I_j^{[1]}(c)$. The integration of Feynman diagrams is usually ill-defined, which is reflected by the fact that as a Laurent-series in ϵ , $I_j^{[1]}(c)$ has a pole term $\sim \Gamma(j\epsilon)$. We are interested in the limit $\epsilon \to 0$. So we will replace the Feynman-diagram by the diagram

We are interested in the limit $\epsilon \to 0$. So we will replace the Feynman-diagram by the diagram plus a counterterm, whose sole purpose it is to absorb this pole term. Actually, field theory demands that such counterterms are independent of external parameters. This is the mechanism which brings renormalization into the game.

It is easy to see that

$$I_{j}^{[1]}(c) - I_{j}^{[1]}(1) = B(j\epsilon, 1 - j\epsilon)[c^{-j\epsilon} - 1],$$
(65)

has no pole term any longer (in ϵ). Thus, the second term on the lhs above is a good *c*-independent counterterm. To get non-trivial examples, we define 'Green functions with subdivergences', and thus non-trivial PW's.

Let us consider the case of a nested subdivergence:

$$I_{j_1,j_2}^{[2]}(c) := \int_0^\infty dx \frac{x^{-j_2\epsilon}}{x+c} I_{j_1}^{[1]}(x+c).$$
(66)

The pole terms of this function do not depend on the presence of the parameter c in its subdivergence. We thus set c = 0 in the subdivergence and one indeed verifies that

$$I_{j_1,j_2}^{[2]}(c) - I_{j_1+j_2}^{[1]}(c)I_{j_1}^{[1]}(1), (67)$$

allows for the limit $\epsilon \to 0$. We note that as far as the pole terms are concerned the Green function $I_{j_1,j_2}^{[2]}(c)$ factorizes into a product of $I_j^{[1]}$ functions. Note further that

$$I_{j_1+j_2}^{[1]}(c)I_{j_1}^{[1]}(1) = I_{j_1+j_2}^{[1]}(1)I_{j_1}^{[1]}(1)c^{-(j_1+j_2)\epsilon}.$$
(68)

But, if we try to compensate the pole terms in this expression by subtraction of $I_{j_1+j_2}^{[1]}(1)I_{j_1}^{[1]}(1)$, we find that neither the pole terms cancel, nor do we find independence of c. The limit $\epsilon \to 0$ of

$$I_{j_1+j_2}^{[1]}(1)I_{j_1}^{[1]}(1)[c^{-(j_1+j_2)\epsilon}-1]$$
(69)

does not exist.

The cure is readily at hand. We have to compensate the subdivergence first. The counterterm for it is the scale-independent $I_{j_1}^{[1]}(1)$, by Eq.(65). Plugging this in amounts to the replacement

$$\begin{split} I^{[2]}_{j_1,j_2}(c) &\to I^{[2]}_{j_1,j_2}(c) - I^{[1]}_{j_2}(c) I^{[1]}_{j_1}(1) \\ &\sim I^{[1]}_{j_1+j_2}(c) I^{[1]}_{j_1}(1) - I^{[1]}_{j_2}(c) I^{[1]}_{j_1}(1). \end{split}$$

The equation is correct modulo finite terms. The final expression corresponds to the 'Green-function plus its counterterm graph'.

It is now easy to see that this combination has pole terms which are independent of c. Thus, evaluating this combination at c = 1 gives us another combination with the same pole terms. Finally, our counterterm reads

$$Z_{I_{j_1,j_2}^{[2]}} = I_{j_1+j_2}^{[1]}(1)I_{j_1}^{[1]}(1) - I_{j_2}^{[1]}(1)I_{j_1}^{[1]}(1).$$

$$\tag{70}$$

Let us pause at this stage and make contact to the previous section. We define e := 1. We identify primitive elements (x_i) with $I_i^{[1]}(c)$. All PW's X will be a function of a scale $c, X \equiv X[c]$. General PW's are obtained by defining

$$(Xx_i)[c] = \int_0^\infty dy \frac{y^{-i\epsilon}}{y+c} X[y+c]$$
(71)

and the multiplication of PW's XY is simply the multiplication of functions X[c]Y[c]. Thus, for example, $((x_i)(x_j)x_k)[c]$ is given by

$$\int_{0}^{\infty} dx_3 dx_2 dx_1 \frac{x_3^{-k\varepsilon}}{[x_3+c]} \frac{x_2^{-j\varepsilon}}{[x_2+x_3+c]} \frac{x_1^{-i\varepsilon}}{[x_1+x_3+c]}$$
(72)

and $(((x_i)x_j)x_k)[c]$ by

$$\int_{0}^{\infty} dx_3 dx_2 dx_1 \frac{x_3^{-k\varepsilon}}{[x_3+c]} \frac{x_2^{-j\varepsilon}}{[x_2+x_3+c]} \frac{x_1^{-i\varepsilon}}{[x_1+x_2+x_3+c]}.$$
(73)

Identifying R with the evaluation at c = 1,

$$R[X[c]] = X[1], (74)$$

we can now determine the antipodes of arbitrary 'Green functions' (Xx)[c]. The reader will find it a simple but instructive exercise to verify that $m[(S \otimes id)\Delta[(Xx)]]$ is indeed finite. This amounts to a proof

of renormalizability on the set of PW's defined as above. We also note that the above choice of R indeed delivers a proper Hopf algebra, as it fulfils the condition Eq.(42).

An arbitrary Green function is a combination of disjoint or nested divergences indicated by a ()-type bracket structure introduced in the previous section. The combination $m[(S \otimes id)\Delta[(Xx)]]$ corresponds to the renormalized Green function associated to the unrenormalized Green function (Xx).

Another very instructive toy model is obtained if we choose

$$(x_j)[c] := I_j^{[1]}(c) = \int_c^\infty dy y^{-1-j\epsilon}$$
(75)

$$(Xx_j)[c] := \int_c^\infty dy y^{-1-j\epsilon} X[y]$$
(76)

$$(x_j)(x_k)[c] := I_j^{[1]}(c)I_k^{[1]}(c)$$
(77)

$$R[(Xx_j)] := (Xx_j)[1].$$
(78)

We leave it as a useful exercise to the reader to verify that all the terms contributing to the renormalized function conspire to a single iterated integral:

$$m\left[(S \otimes id)\Delta[(Xx)[c]]\right] = \overline{(Xx)}[c] := \int_{1}^{c} dy y^{-1-j\epsilon} \overline{X}[y],$$
(79)

which is evidently finite. This is in a sense the simplest realization of our Hopf algebra. The fact that it delivers an iterated integral representation will be commented elsewhere [18]. Let us close this section by calculating $((x_1)(x_2)x_1)[c]$ as a very instructive and beautiful example. It corresponds to two disjoint subdivergences, both of logarithmic nature. Note that they have different powers in ϵ (different 'loop order').

$$((x_1)(x_2)x_1)[c] := \int_c^\infty dx_3 x_3^{-1-\epsilon} \int_{x_3}^\infty dx_2 x_2^{-1-2\epsilon} \int_{x_3}^\infty dx_1 x_1^{-1-\epsilon}, \tag{80}$$

$$m[(S \otimes id)\Delta[((x_{1})(x_{2})x_{1})[c]]] = ((x_{1})(x_{2})x_{1})[c] - R[(x_{1})[c]]((x_{2})x_{1})[c] - R[(x_{2})[c]](x_{1})x_{1})[c] + R[(x_{1})[c]]R[(x_{2})[c]](x_{1})[c] - R[((x_{1})(x_{2})x_{1})[c]] + R[R[(x_{1})[c]]((x_{2})x_{1})[c]] + R[R[(x_{2})[c]]((x_{1})x_{1})[c]] - R[R[(x_{1})[c]]R[(x_{2})[c]](x_{1})[c]]$$
(81)
$$= ((x_{1})(x_{2})x_{1})[c] - (x_{1})[1]((x_{2})x_{1})[c] - (x_{2})[1](x_{1})x_{1})[c] + (x_{1})[1](x_{2})[1](x_{1})[c] - ((x_{1})(x_{2})x_{1})[1] + (x_{1})[1]((x_{2})x_{1})[1] + (x_{2})[1]((x_{1})x_{1})[1] - (x_{1})[1](x_{2})[1](x_{1})[1]$$
(82)

$$= \int_{c}^{\infty} dx_3 x_3^{-1-\epsilon} \int_{x_3}^{\infty} dx_2 x_2^{-1-2\epsilon} \int_{x_3}^{\infty} dx_1 x_1^{-1-\epsilon}$$
(83)

$$-\int_{c}^{\infty} dx_{3} x_{3}^{-1-\epsilon} \int_{x_{3}}^{\infty} dx_{2} x_{2}^{-1-2\epsilon} \int_{1}^{\infty} dx_{1} x_{1}^{-1-\epsilon}$$
(84)

$$-\int_{c}^{\infty} dx_3 x_3^{-1-\epsilon} \int_{1}^{\infty} dx_2 x_2^{-1-2\epsilon} \int_{x_3}^{\infty} dx_1 x_1^{-1-\epsilon}$$
(85)

$$+\int_{c}^{\infty} dx_{3}x_{3}^{-1-\epsilon} \int_{1}^{\infty} dx_{2}x_{2}^{-1-2\epsilon} \int_{1}^{\infty} dx_{1}x_{1}^{-1-\epsilon}$$
(86)

- the four terms above at
$$c = 1$$
. (87)

Note that the four terms above are amongst them free of subdivergences. They are generated by $m[(S \otimes id)P_R\Delta[((x_1)(x_2)x_1)[c]]]$, and coincide with the result the \bar{R} operation would have obtained at this point.

The other four terms will cancel the remaining overall divergences. All eight terms together are finite. To verify this we add them to one iterated integral. To this end we combine (83) and term (84) to

$$-\int_{c}^{\infty} dx_{3} x_{3}^{-1-\epsilon} \int_{x_{3}}^{\infty} dx_{2} x_{2}^{-1-2\epsilon} \int_{1}^{x_{3}} dx_{1} x_{1}^{-1-\epsilon}.$$
(88)

We further decompose (85) as

$$-\int_{c}^{\infty} dx_{3} x_{3}^{-1-\epsilon} \int_{1}^{\infty} dx_{2} x_{2}^{-1-2\epsilon} \int_{x_{3}}^{\infty} dx_{1} x_{1}^{-1-\epsilon} = -\int_{c}^{\infty} dx_{3} x_{3}^{-1-\epsilon} \int_{1}^{\infty} dx_{2} x_{2}^{-1-2\epsilon} \times \left[\int_{1}^{\infty} dx_{1} x_{1}^{-1-\epsilon} - \int_{1}^{x_{3}} dx_{1} x_{1}^{-1-\epsilon}\right].$$
(89)

The first term in (89) cancels (86) while the second term combines with (88) to give

$$\int_{c}^{\infty} dx_3 x_3^{-1-\epsilon} \int_{1}^{x_3} dx_2 x_2^{-1-2\epsilon} \int_{1}^{x_3} dx_1 x_1^{-1-\epsilon}.$$
(90)

The other four terms (87) give the same as (90), this time evaluated at c = 1, so that we finally have for the sum of the eight terms

$$-\int_{1}^{c} dx_3 x_3^{-1-\epsilon} \int_{1}^{x_3} dx_2 x_2^{-1-2\epsilon} \int_{1}^{x_3} dx_1 x_1^{-1-\epsilon}, \qquad (91)$$

which is evidently finite if we send $\epsilon \to 0$. If we were to consider the corresponding situation for proper Feynman graphs as in Fig.(3) our Hopf algebra would deliver the renormalization with the same ease by applying $m[(S \otimes id)\Delta]$ to the corresponding word.

4.2 Overlapping Divergences

We mentioned in the first section that it is one of the achievements of renormalization theory that it disentangles overlapping divergences in terms of nested and disjoint ones. In this subsection, we again take recourse to a simplified model to study the crucial properties, before we turn to quantum field theory in the next section.

To have a model for overlapping divergences, we have to consider expressions which are at least linearly divergent. In analogy to the previous cases we consider

$$J_{j_1}^{[1]}(c) := \int_0^\infty dx \frac{x^{1-j_1\epsilon}}{x+c}$$
(92)

as well as

$$J_{j_1,j_2}^{[2]}(c) := \int_0^\infty dx_1 \frac{x_1^{1-j_1\epsilon}}{[x_1+c]} \frac{1}{[x_1+x_2]} \frac{x_2^{1-j_1\epsilon}}{[x_2+c]}.$$
(93)

One verifies that the following expression is finite in the limit $\epsilon \to 0$:

$$J_{j_1,j_2}^{[2]}(c) - \int_0^\infty dy \frac{y^{1-j_1\epsilon}}{y+c} I_{j_2}^{[1]}(y) - \int_0^\infty dy \frac{y^{1-j_2\epsilon}}{y+c} I_{j_1}^{[1]}(y) + J_{j_1,j_2}^{[2]}(0).$$
(94)

Thus, the divergences of $J_{j_1,j_2}^{[2]}(c)$ are contained in the other three terms above. The scale independent term $J_{j_1,j_2}^{[2]}(0)$ is irrelevant (and vanishes in dimensional regularization) while the other two terms can be written as

$$J_{j_1+j_2}^{[1]}(1) \left[I_{j_1}^{[1]}(1) + I_{j_2}^{[1]}(1) \right] c^{-(j_1+j_2)\epsilon}.$$
(95)

Adding the two counterterm graphs $I_{j_1}^{[1]}(1)J_{j_2}^{[1]}(1)c^{1-j_2\epsilon} + \{j_1 \leftrightarrow j_2\}$ for the overlapping subdivergences in $J_{j_1,j_2}^{[2]}(c)$ we find four terms which can be written as

$$m[(S \otimes id)\Delta[X_o]],\tag{96}$$

where

$$X_o = ((I_{j_1}^{[1]})J_{j_2}^{[1]})[c] + \{j_1 \leftrightarrow j_2\}.$$
(97)

We see that we resolved the overlapping divergence into two nested terms of the form ((I)J). The results in [6] demonstrate that this is always possible. We will see in the next section how to derive this result in general.

5 Quantum Field Theories

The construction of our Hopf algebra is made in a way as to deliver the renormalization of a QFT whenever its renormalization can be achieved by local counterterms who are determined by powercounting and thus iterate to a forest formula under renormalization. In this section we will discuss a few technical issues. They relate to the possibility to decompose Feynman graphs in terms of primitive elements. Such a decomposition we expect to prove very convenient in future work. We employ the fact that eventually divergences are independent of external parameters, and thus all counterterms depend on a single scale.

5.1 Internal corrections

Let us first clarify our aim. A Feynman graph γ_i which is only a function of one external momentum q has the form

$$\sum_{i} o_i F_i(\epsilon) [q^2]^{-N_i \epsilon}.$$
(98)

We sum over the various possible spin structures o_i . They can have a polynomial dependence on masses and the external momentum q. The formfactors F_i will be logarithmicly overall divergent scalar functions. They can thus be regarded (modulo UV-finite terms) as functions of the single scale q^2 . An example in place is the fermion propagator in QED say, which allows for a decomposition

with two spin structures $q, m\mathbf{1}$.

Assume there is another graph Γ which contains γ_i as a proper subgraph at some propagator. Let this propagator carry internal momentum l say. This propagator will furnish a denominator $1/l^2$. Then, Γ can be calculated as

$$\sum_{i} F_{i}(\epsilon) \times o_{i} \star \Gamma/\gamma_{i} \left\{ \frac{1}{l^{2}} \to \frac{1}{[l^{2}]^{1+N\epsilon}} \right\}.$$
(100)

Here, the \star -product indicates an appropriate insertion of the spin-structures o_i . The propagator obtains a non-integer powers $1 + N\epsilon$, if γ_i contained N loops. Here we assumed that we calculated in dimensional regularization. The reader will find it easy to modify the argument for other regularization schemes.

Eq.(100) is the factorization we are after. We reduced the calculation into a product form, where we allow for non-integer powers in the denominators of propagators. We establish a renormalization scheme in accordance with Eq.(42) if we set $R[\gamma_i[q^2]] = \gamma_i[1]$.³

But in general, a graph γ_i will depend on more than one external momentum. If it appears as a proper subgraph in some larger graph Γ so that the external momenta of γ_i are internal momenta of Γ it cannot be nullified. Thus, the subgraph depends on various scales and is in general not factorizable.

In such a situation, we proceed as follows. Assume γ_i is a function of r > 1 external momenta l_{i_1}, \ldots, l_{i_r} , which are internal in Γ :

$$\gamma_i = \gamma_i(l_{i_1}, \dots, l_{i_r}). \tag{101}$$

We make the replacement

$$\gamma_i(l_{i_1}, \dots, l_{i_r}) \to [\gamma_i(l_{i_1}, \dots, l_{i_r}) - \gamma_i(0, \dots, l_{i_j}, \dots, 0)] + \gamma_i(0, \dots, l_{i_j}, \dots, 0).$$
 (102)

The term in brackets on the rhs does not provide a subdivergence any longer, as the overall divergence of γ_i is independent of the chosen values of the momenta l_i (with the exception that we are not allowed to nullify all of them), and thus cancels out in the difference. We thus do not need a factorization property for it, as it does not generate a subdivergence and thus no forest.

The other term, which still generates a subdivergence, scales as $(l_{i_j}^2)^{N_i\epsilon}$ and thus factorizes as above when plugged into Γ .

The following example demonstrates the idea. Let γ_1 be the one-loop vertex correction in massless Yukawa theory, say, evaluated at zero momentum transfer. Let $\gamma_{1,q}$ be the same graph with nonvanishing momentum transfer. In Fig.(4) we see two graphs Γ_1, Γ_2 . Γ_1 belongs to the class $(((\gamma_1)\gamma_1)\gamma_1)$. Γ_2 splits

³Or, taking into account the presence of the scale μ in DR, we set $q^2 = \mu^2$.

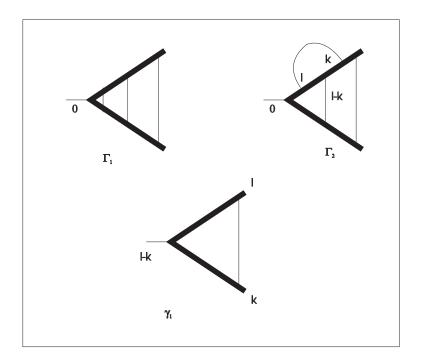


Figure 4: Two Feynman graphs. Γ_1 belongs to the class $(((\gamma_1)\gamma_1)\gamma_1)$, it is directly factorizable as we can nullify the external momentum q. Γ_2 splits into a contribution in this class, plus a contribution $(X\gamma_1)$, where $X = ([\gamma_{1,k-l} - \gamma_1]\gamma_1)$.

by the above procedure into two terms:

$$(([\gamma_{1,q} - \gamma_1]\gamma_1)\gamma_1) + (((\gamma_1)\gamma_1)\gamma_1).$$
(103)

We use that $R[\gamma_1] \sim R[\gamma_{1,q}]$ and conclude that

$$\Delta[((\gamma_{1,q} - \gamma_1)\gamma_1)] = R[((\gamma_{1,q} - \gamma_1)\gamma_1)] \otimes e + e \otimes ((\gamma_{1,q} - \gamma_1)\gamma_1).$$

$$(104)$$

Thus, we can regard $((\gamma_{1,q} - \gamma_1)\gamma_1)$ as a new primitive element (it has no subdivergences) in its own right.

It is a general phenomenon that internal subdivergences split into factorizable contributions when expanded in terms of primitive elements. With this decomposition, we have completely reduced the calculation of Z-factors (and quantities derived from them, like anomalous dimensions and β -functions) to the calculation of primitive elements. What remains is to classify the latter, which is a non-trivial task in view of the relations amongs them [19].

5.2 Once more: Overlapping Divergences

In this section, we once more consider overlapping divergences. We utilize the Schwinger Dyson equation to show that we can resolve these divergences into nested and disjoint ones in a factorizable manner as before. Similar techniques were used in [6, 7].

We start with the Schwinger Dyson equation for a two-point function.

$$P(q) = Z \int d^D k \Gamma(k, q+k) P(q) P(q+k)$$

=
$$\int d^D k \Gamma(k, q+k) P(q) P(q+k) \Gamma(k+q, k)$$

$$- \int d^D k \Gamma(k, q+k) P(q) P(q+k) K(k, k+q) P(k) P(k+q) \Gamma(k+q, k).$$
(105)

In the last line in this equation, we see the presence of the kernel K. It belongs to both subdivergences and is the source of the overlapping divergences.

Assume now that P is linearly overall divergent. This allows to improve overall powercounting by appropriate substitutions like

$$\Gamma(k, q+k) \to [\Gamma(k, q+k) - \Gamma(k, k)] + \Gamma(k, k)$$
(106)

and

$$\Gamma(k,q+k)P(k+q)K(k,k+q) \rightarrow [\Gamma(k,q+k)P(k+q)K(k,k+q) - \Gamma(k,k)P(k)K(k,k)] + \Gamma(k,k)P(k)K(k,k)$$
(107)

on the lhs and rhs in the above equations. We keep only terms which contain UV-divergences. This allows to express the overall divergence of P in terms of simpler functions as demonstrated in Fig.(5).

In this figure, we indicate nullified external momenta by unfilled blobs and a zero instead of q at internal propagators.

We see that in the final equation all reference to the kernel K disappeared. This is the desired result. This became possible as we could recombine all terms with the kernel with other terms to the Z-factor of the vertex, by using the Schwinger Dyson equation for the vertex. Note that there is one term in Fig.(5) in which all reference to the external parameter q has disappeared. It corresponds to an expression without any scale in dimensional regularization and vanishes, as usual.

For quadratic divergent two-point functions, one takes recourse to the methods of [7], to find similar results. Using such techniques, one can indeed not only establish that forests never overlap (a well-known fact in renormalization theory), but that one can always resolve subdivergent sectors into factorizable ones plus contributions in which these sectors become primitive.

6 Final Remarks

In this paper we recovered renormalization as a commutative not cocommutative Hopf algebra. We established that a renormalized finite quantity is obtained as $m[(S \otimes id)\Delta[X]]$ for a Feynman diagram X decomposed into a PW. The overall counterterm Z_X is obtained as the antipode of R[X]. The Hopf algebra is proper for certain renormalization schemes, distinguished by Eq.(42). We expect it to be a braided quasi-Hopf algebra for general renormalization schemes. Work along these lines is in progress [4].

We expect the algebraic structures described here to be at the heart of the recently discovered connection between knots, number theory and Feynman diagrams, especially in the light of the well-known connection between multiple zeta values and the associator of a quasi bi-algebra [3]. Feynman diagrams evaluate favourably in Euler/Zagier sums [6, 9, 10, 11, 7, 12, 13, 14, 15]. For a definition of these sums, see for example [9, 16]. In view of the results in [17] we are optimistic to relate this property ultimately to the non-(co-)associativity structures observed in \mathcal{A} .

Let us emphasize a few more interesting aspects.

• We organized Feynman diagrams in classes corresponding to their forest structure. The interesting properties of these classes come from the fact that nested and disjoint subdivergences renormalize in a different manner. The first example appears when one considers elements

$$(((x)x)x) - ((x)(x)x) \not\sim 0.$$
(108)

The non-triviality of this difference lies at the heart of all the interesting structures of the Hopf algebra \mathcal{A} . Preliminary results indicate that the associator to be established for general R is determined by differences as the above.

• The simplest iPWs are delivered by purely nested configurations $((\dots (x_1,)x_1)\dots)x_1)$ where we only allow for lowest order letters (one-loop graphs) x_1 . These words are known to deliver rational antipodes [6, 8].

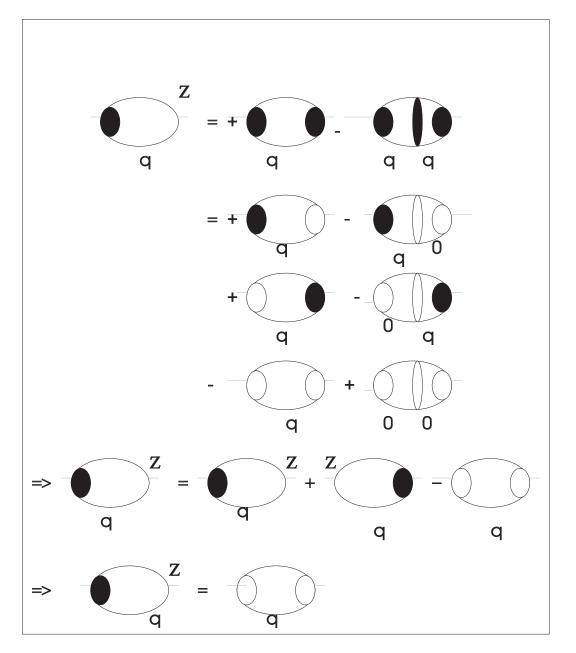


Figure 5: Using Eq.(105) back and forwards, we obtain an easy expression for the overall divergence of an overall linearly divergent two-point function. This gurantees all necessary factorization properties and disentangles the overlapping divergences in accordance with the forest formula.

- It is precisely the difference between nested and disjoint subdivergences above which stops us from defining a well-defined product on graphs.
- One can naturally map our PWs to more common looking bracket configurations, in the spirit of

$$(((x)x)x) \to (x \otimes x) \otimes x \tag{109}$$

$$((x)(x)x) \to x \otimes (x \otimes x). \tag{110}$$

This more tensor-categorial way of thinking will be addressed in the future.

- From empirical investigations [9, 10, 11, 12, 13, 15], we conjecture a deeper role of positive knots in the understanding of Euler/Zagier sums. We expect an understanding of \mathcal{A} to be mandatory in this respect.
- It is interesting to note that there is a very natural realization of \mathcal{A} in terms of iterated integrals. We will report consequences elsewhere [18].
- Recently, it was suggested that counterterms in Feynman diagrams establish a weight system. Subdivergences obscured and restricted the applicability of these results [19, 20]. The bialgebraic results on the structure of subdivergences obtained in this paper will help clarify the situation.
- The results reported here fit nicely into the patterns observed in [21]. A systematic investigation is ongoing.
- For general R, $R[S[X]] \neq S[R[X]]$. Nevertheless, one can show that the two expressions remain equivalent for general R as long as the depth of X is ≤ 2 .
- David Broadhurst and the author succeeded to turn the Hopf algebra described here into a computer program which facilitates renormalization. It will be made available soon [22].
- The series of different possible forest structures (for irreducible words) starts as 1,1,2,4,9,20,51,121, 321,826,2186,5789,16114,42449,... [23]. It follows an easy recursion. We will report on its properties elsewhere [18].
- It is always interesting to understand the primitive elements in a Hopf algebra. Clearly, from the results in [19], there are relations between Feynman diagrams without subdivergences. This should be a major focus of future work.

Acknowledgements

Foremost, I have to thank David Broadhurst for a long and ongoing collaboration. It is a pleasure to thank the organizers of the 1997 UK Institute in St.Andrews for support and hospitality. I also like to thank the students attending my recent course on *Knots and Renormalization*, especially M.Mertens, O.Welzel, R.Kreckel, U. Heinzmann and V.Kleinschmidt, for lots of interesting questions and discussions. I also thank O. Welzel, M. Mertens and U. Heinzmann for careful reading of the manuscript, and the I.H.E.S.(Bures-sur-Yvette) for hospitality.

References

- [1] J.Collins, *Renormalization*, Cambridge UP (1984).
- [2] W. Zimmermann, Comm.Math.Phys.15 (1969) 208.
- [3] C. Kassel, Quantum Groups, Springer Verlag (1995).

- [4] D. Kreimer, M. Mertens, quasi Hopf Algebras from Renormalization, in preparation.
- [5] R. Mills, Tutorial on Infinities in QED, in Renormalization- From Lorentz to Landau (and beyond), L.M. Brown, Ed., Springer 1993.
- [6] D. Kreimer, Habilschrift: Renormalization and Knot Theory, J.Knot Th.Ram.6 (1997) 479-581, q-alg/9607022.
- [7] D.J. Broadhurst, R. Delbourgo, D. Kreimer, Phys.Lett.B366 (1996) 421.
- [8] R. Delbourgo, A. Kalloniatis, G. Thompson, Phys.Rev.D54 (1996) 5373;
 R. Delbourgo, D. Elliott, D.S. McAnally, Phys.Rev.D55 (1997) 5230.
- [9] D.J. Broadhurst, On the enumeration of irreducible k-fold Euler sums and their roles in knot theory and field theory, to appear in J.Math.Phys., Open Univ. preprint OUT-4102-62 (1996), hepth/9604128.
- [10] D. Kreimer, Phys.Lett.**B354** (1995) 117.
- [11] D.J. Broadhurst, D. Kreimer, Int.J. of Mod. Phys. C6 (1995) 519.
- [12] D.J. Broadhurst, J.A. Gracey, D. Kreimer, Z.Phys.C75 (1997) 559.
 D.J. Broadhurst, A. Kotikov, Compact analytical form for non-zeta terms in critical exponents at order 1/N³, subm. to Phys.Lett.B, hep-th/9612013.
- [13] D.J. Broadhurst, D. Kreimer, Phys.Lett.**B393** (1997) 403.
- [14] J.M. Borwein, D.A. Bradley, D.J. Broadhurst, Electronic J. Combinatorics 4 (1997) R5.
- [15] D.J. Broadhurst, Conjectured enumeration of irreducible multiple zeta values, from knots and Feynman diagrams, subm. to Phys.Lett.B, hep-th/9612012.
- [16] D. Zagier, in Proc.First European Congress Math. (Birkhäuser, Boston, 1994) Vol.II, pp 497-512; Multiple Zeta Values, in preparation.
- [17] D. Bar-Natan, Topology 34,2 (1995) 423;
 Non-associative Tangles, Georgia Int. Topology Conf. Proc.
- [18] D. Kreimer, Knots and Feynman Diagrams (Cambridge UP, in preparation).
- [19] D. Kreimer, Weight Systems from Feynman Diagrams, J.Knot Th.Ram.7 (1998) 61-85, hepth/9612010.
- [20] D.J. Broadhurst, D. Kreimer, Feynman Diagrams as a weight system: four-loop test of a four-term relation, subm. to Phys.Lett.B, hep-th/9612011.
- [21] D. Kreimer, On Knots in Subdivergent Diagrams, to appear in Z.Phys.C, hep-th/9610128.
- [22] D.J. Broadhurst, D. Kreimer, in preparation.
- [23] N. Sloane, Online Encyclopedia of Integer Sequences, series A027881, http://www.research.att.com/~njas/sequences.