

# On Value at Risk for foreign exchange rates - the copula approach \*

PIOTR JAWORSKI

Institute of Mathematics, Warsaw University  
ul. Banacha 2, 02-097 Warszawa, Poland

The aim of this paper is to determine the Value at Risk ( $VaR$ ) of the portfolio consisting of long positions in foreign currencies on an emerging market. Basing on empirical data we restrict ourselves to the case when the tail parts of distributions of logarithmic returns of these assets follow the power laws and the lower tail of associated copula  $C$  follows the power law of degree 1.

We will illustrate the practical usefulness of this approach by the analysis of the exchange rates of EUR and CHF at the Polish forex market.

PACS numbers: 89.65.Gh

MSC 2000: 91B28, 91B30, 62H05

## 1. Introduction

The present paper is a continuation of [1]. In the previous paper we dealt with the purely asymptotic estimations, whereas now our goal is to provide some estimates valid for quite a substantial part of the tail.

We shall deal with the following simple case. An investor operating on an emerging market, has in his portfolio two currencies which are highly dependent, for example euros (EUR) and Swiss francs (CHF). Let  $R_1$  and  $R_2$  be their rates of returns at the end of the investment. Let  $w_i$  be the part of the capital invested in the  $i$ -th currency,  $w_1 + w_2 = 1$ ,  $w_1, w_2 > 0$ . So the final value of the investment equals

$$W_1 = W_0 \cdot (1 + R), \quad R = w_1 R_1 + w_2 R_2.$$

Our aim is to estimate the risk of keeping the portfolio. As a measure of risk we shall consider "Value at Risk" ( $VaR$ ), which last years became one

---

\* Presented at FENS 2006

of the most popular measures of risk in the "practical" quantitative finance (see for example [2, 3, 4, 5, 6, 7, 8, 9]). Roughly speaking the idea is to determine the biggest amount one can lose on certain confidence level  $\alpha$ .

If the distribution functions of  $R_1$  and  $R_2$  are continuous then, for the confidence level  $1 - \alpha$ ,  $VaR$  is determined by the condition

$$P(W_0 - W_1 \leq VaR_{1-\alpha}) = 1 - \alpha.$$

Note that if  $Q_\alpha$  denotes the  $\alpha$  quantile of the rate of return  $R$ , then we can denote  $VaR$  in the following way

$$VaR_{1-\alpha} = -W_0 Q_\alpha.$$

We shall based on the Sklar theorem, which elucidates the role that copulas play in the relationship between multivariate distribution functions and their univariate margins (see [10, 11, 12]). We describe the joint distribution of rates of return  $R_1$  and  $R_2$  with the help of a copula  $C$

$$P(R_1 \leq x_1, R_2 \leq x_2) = C(F_1(x_1), F_2(x_2)),$$

where  $F_i$  is a distribution function of  $R_i$ . Note, that  $C$  is the joint distribution function of the random variables  $F_1(R_1)$  i  $F_2(R_2)$ .

We recall that a function

$$C : [0, 1]^2 \longrightarrow [0, 1],$$

is called a copula if

$$C(0, y) = C(x, 0) = 0, \quad C(1, y) = y, \quad C(x, 1) = x,$$

$$x_1 < x_2, y_1 < y_2 \Rightarrow C(x_1, y_1) + C(x_2, y_2) - C(x_1, y_2) - C(x_2, y_1) \geq 0.$$

## 2. Basic empirical observations

### 2.1. Copulas

The copulas of financial returns have a specific property, namely they have uniform tails.

We recall that a copula  $C$  has a uniform lower tail if for sufficiently small  $q_i$

$$C(q_1, q_2) \approx L(q_1, q_2),$$

where  $L$  is a nonzero function, which is positive homogeneous of degree 1 (compare [13, 14, 15, 1, 16])

$$\forall t \geq 0 \quad L(tq_1, tq_2) = tL(q_1, q_2).$$

For the daily exchange rates EUR and CHF in polish zloty (PLN) we can observe this phenomenon even for 10% part of the tails. On the scatter diagram below (Fig.1) we plot the ranks of daily returns of EUR and CHF (from January 1995 to April 2006, 2858 returns). One can observe that there is more points at the lower and upper corners than average. At the second figure we enlarge the lower corner.

Figure 1. Plot of ranks

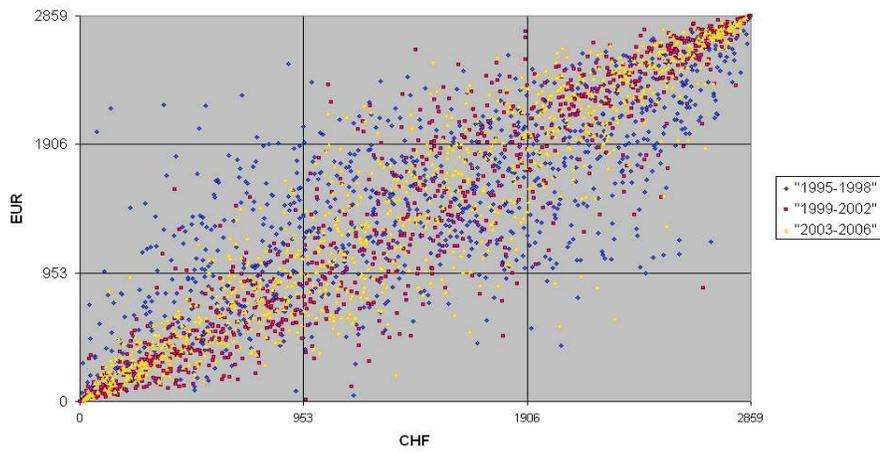
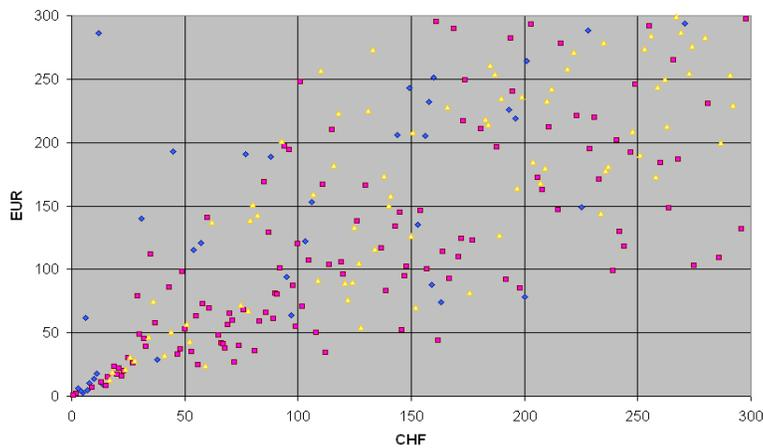


Figure 2. Plot of ranks (lower corner)



To check the homogeneity of the lower tail of the copula we count the number of pairs of ranks in squares having the origin as a lower vertex

$$W(n) = \#\{(x_i, y_i) : x_i \leq n, y_i \leq n\}$$

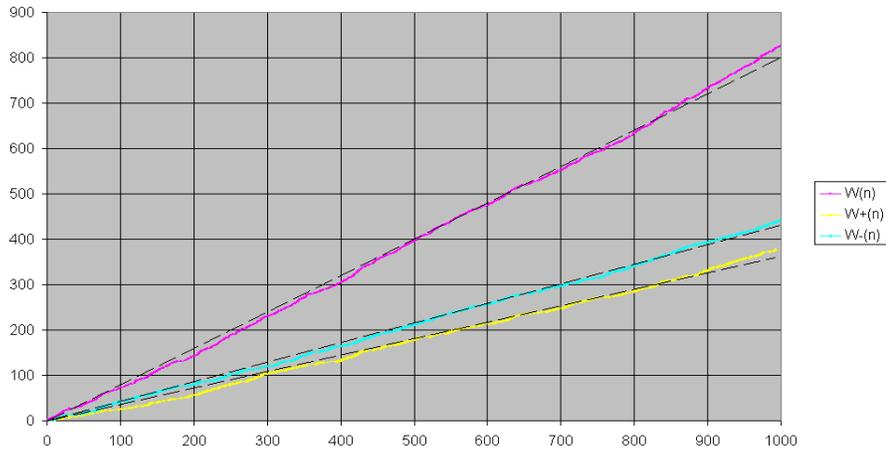
and number of pairs in these squares under and over the diagonal

$$W_+(n) = \#\{(x_i, y_i) : x_i < y_i \leq n\}$$

$$W_-(n) = \#\{(x_i, y_i) : y_i < x_i \leq n\}.$$

On figure 3 we show the graphs of these functions. They are close to linear.

**Figure 3. Graph of W(n)**



## 2.2. Univariate tails

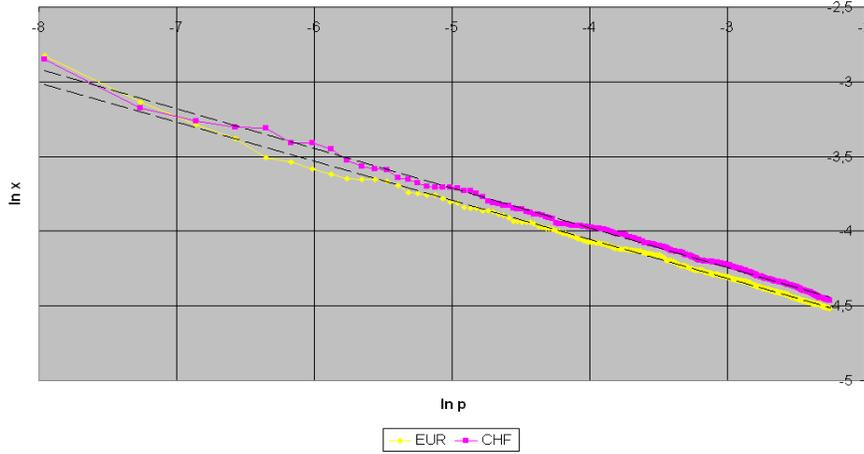
The daily log-returns of exchange rates ( $\ln(1 + R_i)$ ) have the power-like tails (compare [17] §9.3, [18] §2.3.1 or [19, 20, 21, 22]).

For sufficiently small  $r$  ( $-1 < r \ll 0$ )

$$F_i(r) \approx a_i \cdot (b_i - \ln(1 + r))^{-\gamma_i}, \quad i = 1, 2.$$

For the daily exchange rates EUR and CHF in polish zloty (PLN) such approximation are valid even for 10% part of the lower tails. On figure 4 we plot the logarithms of minus log-returns against the logarithms of probability.

Figure 4. Plot of logarithms



### 3. Main results

Our aim is to show how to estimate Value at Risk of the portfolio ( $VaR(W)$ ) in terms of Values at Risk of portfolios of the same initial value  $W_0$  but consisting only of one currency ( $VaR(S_1)$  and  $VaR(S_2)$ ). The first estimate requires only that the tail part of the copula is homogeneous of degree 1.

**THEOREM 3.1.** *If for  $q_1, q_2 < \alpha_*$   $C(q) = L(q)$ , where  $L$  is homogeneous of degree 1, then for  $\alpha < \alpha_*$*

$$VaR_{1-L(1,1)\alpha}(W) \geq w_1 VaR_{1-\alpha}(S_1) + w_2 VaR_{1-\alpha}(S_2).$$

The second estimate requires also some properties of lower tails of the marginal distribution.

**THEOREM 3.2.** *If for  $q_1, q_2 < \alpha_*$   $C(q) = L(q)$ , where  $L$  is homogeneous of degree 1, and for  $-1 < t \leq F_i^{-1}(\alpha_*)$*

$$F_i(t) = a_i \cdot (b_i - \ln(1+t))^{-\gamma_i}, \quad a_i > 0, \quad \gamma_i > 1, \quad i = 1, 2,$$

*then for  $\alpha < \alpha_*$*

$$VaR_{1-\alpha}(W) \leq w_1 VaR_{1-\alpha}(S_1) + w_2 VaR_{1-\alpha}(S_2).$$

On figures 5 and 6 we show the plot of the empirical  $VaR$  of the portfolio ( $w_1 = 0,4$  EUR,  $w_2 = 0,6$  CHF) and the estimates based on the theoretical  $VaR$ 's for both currencies. We put  $W_0 = 1$ .

Figure 5. VaR(W)

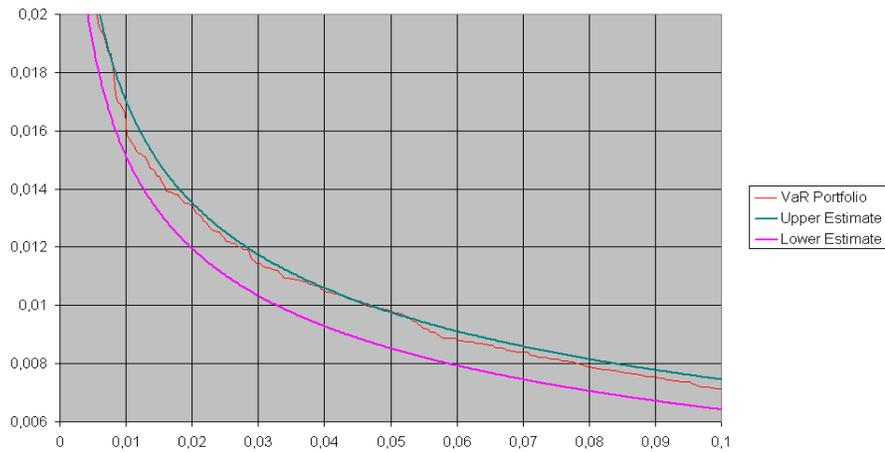
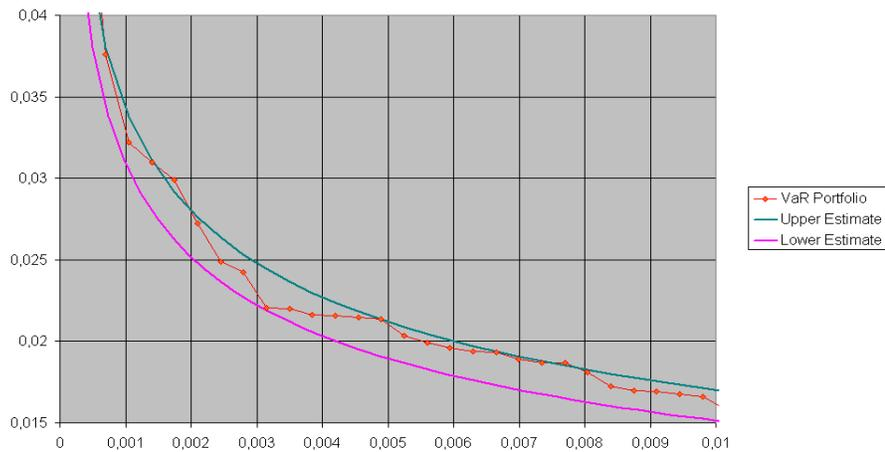


Figure 6. VaR(W)



#### 4. Proofs

$$P(R \leq r) = P(w_1 R_1 + w_2 R_2 \leq r) = \mu_C(V_r) \approx \mu_L(V_r),$$

where

$$V_r = \{q : w_1 F_1^{-1}(q_1) + w_2 F_2^{-1}(q_2) \leq r\}.$$

Note that the domain  $V_r$  is a generalized trapezoid.

$$V_r = \{q : 0 \leq q_1 \leq q_*, \quad 0 \leq q_2 \leq \varphi_r(q_1)\},$$

where  $q_* = F_1(\frac{r+w_2}{w_1})$  and  $\varphi_r(q_1) = F_2(\frac{r-w_1 F_1^{-1}(q_1)}{w_2})$ .

**LEMMA 4.1.** *If  $rW_0 = -w_1 VaR_{1-\alpha}(S_1) - w_2 VaR_{1-\alpha}(S_2)$  then the square  $[0, \alpha] \times [0, \alpha]$  is contained in  $V_r$ .*

*Proof.* If  $q_i \leq \alpha$  then

$$F_i^{-1}(q_i) \leq F_i^{-1}(\alpha) = -\frac{VaR_{1-\alpha}(S_i)}{W_0}.$$

Therefore

$$w_1 F_1^{-1}(q_1) + w_2 F_2^{-1}(q_2) \leq -w_1 \frac{VaR_{1-\alpha}(S_1)}{W_0} - w_2 \frac{VaR_{1-\alpha}(S_2)}{W_0} = r.$$

Now we are able to finish the proof of theorem 3.1.

*Proof of theorem 3.1.* (compare [23])

Due to the homogeneity we get

$$\mu_C([0, \alpha] \times [0, \alpha]) = C(\alpha, \alpha) = L(1, 1)\alpha.$$

Let  $rW_0 = -w_1 VaR_{1-\alpha}(S_1) - w_2 VaR_{1-\alpha}(S_2)$ . Since the square  $[0, \alpha] \times [0, \alpha]$  is contained in  $V_r$ , we have

$$\mu_C(V_r) \geq L(1, 1)\alpha.$$

Therefore the  $L(1, 1)\alpha$  quantile of  $R$  is smaller than  $r$ . Thus

$$VaR_{1-L(1,1)\alpha}(W) \geq -rW_0 = w_1 VaR_{1-\alpha}(S_1) + w_2 VaR_{1-\alpha}(S_2).$$

This finishes the proof of theorem 3.1.

LEMMA 4.2. Let  $rW_0 = -w_1VaR_{1-\alpha}(S_1) - w_2VaR_{1-\alpha}(S_2)$ . If

$$F_i(t) = a_i \cdot (b_i - \ln(1+t))^{-\gamma_i}, \quad a_i > 0, \quad \gamma_i > 1, \quad i = 1, 2,$$

then the function

$$\psi : [0, q_*) \longrightarrow [0, +\infty), \quad q_* = F_1\left(\frac{r+w_2}{w_1}\right), \quad \psi(q_1) = \frac{q_1}{\varphi_r(q_1)}$$

has the following properties:

- $\psi$  is strictly convex and increasing;
- $\psi(0) = 0$ ,  $\lim_{q \rightarrow q_*^-} \psi(q) = +\infty$ ,  $\psi(\alpha) = 1$ ;
- $\lim_{q \rightarrow 0^+} \psi'(q) = F_2((r+w_1)w_2^{-1})^{-1}$ ,  $\lim_{q \rightarrow q_*^-} \psi'(q) = +\infty$ .

*Proof.* We have

$$\begin{aligned} \psi(q_1) &= \frac{q_1}{F_2\left(\frac{r-w_1F_1^{-1}(q_1)}{w_2}\right)} = \\ &= a_2^{-1}q_1(b_2 + \ln(w_2) - \ln(1+r - w_1 \exp(b_1 - (\frac{q_1}{a_1})^{\frac{-1}{\gamma_1}})))^{\gamma_2}. \end{aligned}$$

Hence

$$\psi(0) = 0, \quad \psi(q_*^-) = \frac{q_*}{F_2(-1)} = +\infty, \quad \psi(\alpha) = \frac{\alpha}{\alpha} = 1.$$

Furthermore

$$\begin{aligned} \psi'(q_1) &= a_2^{-1}(b_2 + \ln(w_2) - \ln(1+r - w_1 \exp(b_1 - (\frac{q_1}{a_1})^{\frac{-1}{\gamma_1}})))^{\gamma_2-1} + \\ &+ a_2^{-1}\gamma_2(b_2 + \ln(w_2) - \ln(1+r - w_1 \exp(b_1 - (\frac{q_1}{a_1})^{\frac{-1}{\gamma_1}})))^{\gamma_2-1} \times \\ &\times \frac{w_1 \exp(b_1 - (\frac{q_1}{a_1})^{\frac{-1}{\gamma_1}})}{1+r - w_1 \exp(b_1 - (\frac{q_1}{a_1})^{\frac{-1}{\gamma_1}})} \frac{1}{\gamma_1} (\frac{q_1}{a_1})^{\frac{-1}{\gamma_1}}. \end{aligned}$$

Hence

$$\psi'(0^+) = \frac{1}{F_2((r+w_1)w_2^{-1})}, \quad \psi'(q_*^-) = \frac{q_*}{F_2(-1)} = +\infty.$$

Moreover the first derivative is always positive, hence  $\psi$  is strictly increasing. Also the second derivative is always positive (hence  $\psi$  is strictly convex). Indeed: the second component of the first derivative is a product of four positive factors, from which only the last one  $(q_1^{-1/\gamma})$  has negative derivative but it is reduced by positive derivative of the first component.

$$\psi''(q_1) = a_2^{-1}\gamma_2(b_2 + \ln(w_2) - \ln(1+r - w_1 \exp(b_1 - (\frac{q_1}{a_1})^{\frac{-1}{\gamma_1}})))^{\gamma_2-1} \times$$

$$\begin{aligned}
& \times \frac{w_1 \exp(b_1 - (\frac{q_1}{a_1})^{\frac{-1}{\gamma_1}})}{1 + r - w_1 \exp(b_1 - (\frac{q_1}{a_1})^{\frac{-1}{\gamma_1}})} \frac{1}{\gamma_1} (\frac{q_1}{a_1})^{\frac{-1}{\gamma_1}} q_1^{-1} + \\
& \quad + \dots + \dots + \dots + \\
& + a_2^{-1} \gamma_2 (b_2 + \ln(w_2) - \ln(1 + r - w_1 \exp(b_1 - (\frac{q_1}{a_1})^{\frac{-1}{\gamma_1}})))^{\gamma_2 - 1} \times \\
& \times \frac{w_1 \exp(b_1 - (\frac{q_1}{a_1})^{\frac{-1}{\gamma_1}})}{1 + r - w_1 \exp(b_1 - (\frac{q_1}{a_1})^{\frac{-1}{\gamma_1}})} \frac{1}{\gamma_1} (\frac{q_1}{a_1})^{\frac{-1}{\gamma_1}} \frac{(-1)}{\gamma_1 q_1} = \\
& = \dots + (\dots) \times q_1^{-1} (1 - \frac{1}{\gamma_1}).
\end{aligned}$$

Since  $\gamma_1$  is greater than 1 the final result is positive.

**LEMMA 4.3.** *Let  $rW_0 = -w_1 VaR_{1-\alpha}(S_1) - w_2 VaR_{1-\alpha}(S_2)$ . If the function  $\psi(q_1) = \frac{q_1}{\varphi_r(q_1)}$  has properties listed in lemma 4.2 then  $\mu_L(V_r) \leq \alpha$ .*

*Proof.*

$$\begin{aligned}
\mu_L(V_r) &= \mu_L(\{q : w_1 F_1^{-1}(q_1) + w_2 F_2^{-1}(q_2) \leq r\}) = \\
&= \mu_L(\{q : 0 \leq q_2 \leq \varphi_r(q_1), 0 \leq q_1 \leq q_*\}) = \\
&= \int_0^{q_*} \int_0^{\varphi_r(q_1)} \frac{\partial^2 L}{\partial q_1 \partial q_2}(q_1, q_2) dq_2 dq_1 = \int_0^{q_*} \frac{\partial L}{\partial q_1}(q_1, \varphi_r(q_1)) dq_1.
\end{aligned}$$

Since  $L$  is homogeneous of degree 1, its first derivative is homogeneous of degree 0. Thus

$$\begin{aligned}
\mu_L(V_r) &= \int_0^{q_*} \frac{\partial L}{\partial q_1}(\frac{q_1}{\varphi_r(q_1)}, 1) dq_1 = \\
&= L(\frac{q_1}{\varphi_r(q_1)}, 1) \frac{1}{(\frac{q_1}{\varphi_r(q_1)})'} \Big|_0^{q_*} + \int_0^{q_*} L(\frac{q_1}{\varphi_r(q_1)}, 1) \frac{(\frac{q_1}{\varphi_r(q_1)})''}{((\frac{q_1}{\varphi_r(q_1)})')^2} dq_1
\end{aligned}$$

For every copula there is an upper bound  $C(q_1, q_2) \leq \min(q_1, q_2)$  ([10]). Since  $L$  coincides with  $C$  in the lower corner, the same bound is valid for  $L$ . Therefore

$$\begin{aligned}
\mu_L(V_r) &\leq \int_0^{q_*} \min(\frac{q_1}{\varphi_r(q_1)}, 1) \frac{(\frac{q_1}{\varphi_r(q_1)})''}{((\frac{q_1}{\varphi_r(q_1)})')^2} dq_1 = \\
&= \int_0^\alpha \frac{q_1}{\varphi_r(q_1)} \frac{(\frac{q_1}{\varphi_r(q_1)})''}{((\frac{q_1}{\varphi_r(q_1)})')^2} dq_1 + \int_\alpha^{q_*} \frac{(\frac{q_1}{\varphi_r(q_1)})''}{((\frac{q_1}{\varphi_r(q_1)})')^2} dq_1 =
\end{aligned}$$

$$= (q_1 - \frac{\frac{q_1}{\varphi_r(q_1)}}{(\frac{q_1}{\varphi_r(q_1)})'})|_0^\alpha + \frac{-1}{(\frac{q_1}{\varphi_r(q_1)})'}|_\alpha^{q_*} = \alpha - \frac{1}{\psi'(\alpha)} + \frac{1}{\psi'(\alpha)} = \alpha.$$

To finish the proof of theorem 3.2 one has to observe that if

$$\mu_C(V_r) = \mu_L(V_r) \leq \alpha,$$

then

$$VaR_{1-\alpha}(W) \leq -rW_0 = w_1 VaR_{1-\alpha}(S_1) + w_2 VaR_{1-\alpha}(S_2).$$

## REFERENCES

- [1] P.Jaworski, Value at Risk in the presence of the power laws, *Acta Physica Polonica B* 36 (2005) 2575-2587.
- [2] Basle Committee on Banking Supervision, Amendment to the Capital Accord to Incorporate Market Risks, Basle 1996.
- [3] Risk Metrics - Technical Document, 1996, Morgan Guaranty Trust Company of New York.
- [4] CreditMetrics - Technical Document, 1997, J.P.Morgan & Co. Incorporated.
- [5] P.J. Cumperayot, J. Danielsson, B.J. Jorgensen, C.G. de Vries, On the (Ir)Revelancy of Value-at-Risk Regulation, In: J. Franke, W. Härdle, G. Stahl, (editors), *Measuring Risk in Complex Stochastic Systems*, Lecture Notes in Statistics 147 Springer V. 2000.
- [6] A.J. McNeil, Extreme Value Theory for Risk Managers, In: P. Embrechts, (editor), *Extremes and Integrated Risk Management*, Risk Waters Group Ltd 2000.
- [7] F.M. Longin, From Value-at-Risk to Stres-Testing: The Extreme Value Approach, In: P. Embrechts, (editor), *Extremes and Integrated Risk Management*, Risk Waters Group Ltd 2000.
- [8] P. Jackson, D.J. Maude, W. Perraudin, Bank Capital and Value at Risk, *The Journal of Derivatives*, Spring 1997, 73-89.
- [9] G.C. Pflug, Some remarks on the Value-at-Risk and the Conditional Value-at-Risk, In: S. Uryasev, (editor), *Probabilistic Constrained Optimization: Methodology and Applications*, Kluwer Academic Publishers 2000.
- [10] R.B. Nelsen, *An Introduction to Copulas*, Springer V. 1999.
- [11] H.Joe, *Multivariate Models and Dependence Concepts*, Chapman & Hall 1997.
- [12] U.Cherubini, E.Luciano, W.Vecchiato, *Copula Methods in Finance*, John Wiley & Sons Ltd 2004.
- [13] P. Embrechts, L. de Haan, X. Huang, Modeling Multivariate Extremes, In: P. Embrechts (editor), *Extremes and Integrated Risk Management*, Risk Waters Group Ltd 2000.

- [14] P. Jaworski, Asymptotics of bivariate copulas (in Polish), *Matematyka Stosowana* 4 (2003) 78-89.
- [15] P. Jaworski, On uniform tail expansions of bivariate copulas, *Applicationes Mathematicae* 31.4 (2004) 397-415.
- [16] P. Jaworski, On uniform tail expansions of the multivariate copulas and wide convergence of measures, *Applicationes Mathematicae* (to appear).
- [17] R.N.Mantegna, H.E.Stanley, *An Introduction to Econophysics. Correlations and Complexity in Finance*, Cambridge University Press 2000.
- [18] J.-P. Bouchaud, M. Potters, *Theory of Financial Risks: from Statistical Physics to Risk Management*, Cambridge University Press 2000.
- [19] P. Gopikrishnan, M. Meyer, L.A.N. Amaral, H. E. Stanley, Inverse Cubic Law for the Distribution of Stock Price Variations, *The European Physical Journal B - Condensed Matter* 3 (1998) 139-140.
- [20] X. Gabaix, P. Gopikrishnan, V. Plerou, H. E. Stanley, A Theory of Power-Law Distributions in Financial Market Fluctuations, *Nature* 423, (2003) 267-270.
- [21] X. Gabaix, P. Gopikrishnan, V. Plerou, H. E. Stanley, On the Origin of Power-Law Fluctuations in Stock Prices, *Quantitative Finance* 4 (2004) C11-C15.
- [22] M. M. Dacorogna, U. A. Müller, O. V. Pictet, C. G. de Vries, Extremal Forex Returns in Extremely Large Data Sets, *Olsen - Research Library* 1998-10-12 (<http://www.olsen.ch>).
- [23] P. Embrechts, A. Höing, J. Alessandro, Using copulae to bound the value-at-risk for functions of dependent risks, *Finance Stoch.* 7 (2003) 145-167.