# DEEP CLUSTERING VIA COMMUNITY DETECTION \*

Tianyu Cheng School of Computer Science Northwestern Polytechnical University Xi'an cty18029@163.com Qun Chen School of Computer Science Northwestern Polytechnical University Xi'an chenbenben@nwpu.edu.cn

#### ABSTRACT

Deep clustering is an essential task in modern artificial intelligence, aiming to partition a set of data samples into a given number of homogeneous groups (i.e., clusters). Even though many Deep Neural Network (DNN) backbones and clustering strategies have been proposed for the task, achieving increasingly improved performance, deep clustering remains very challenging due to the lack of accurately labeled samples. In this paper, we propose a novel approach of deep clustering via community detection. It initializes clustering by detecting many communities, and then gradually expands clusters by community merging. Compared with the existing clustering strategies, community detection factors in the new perspective of cluster network analysis. As a result, it has the inherent benefit of high pseudo-label purity, which is critical to the performance of self-supervision. We have validated the efficacy of the proposed approach on benchmark image datasets. Our extensive experiments have shown that it can effectively improve the SOTA performance. Our ablation study also demonstrates that the new network perspective can effectively improve community pseudo-label purity, resulting in improved clustering performance.

## **1** Introduction

Due to the success of deep learning, deep clustering has attracted extensive attention from the research community in recent years. The existing approaches for deep clustering can be broadly classified into two categories: two-stage solutions[1][2] and single-stage ones [3][4][5][6][7]. The two-stage solutions typically alternate between a feature representation learning stage and a clustering assignment stage. These two stages are usually designed to be separate but complementary. Most of recent work focused on designing increasingly advanced DNN backbones for representation learning strategies. In contrast, the single-stage solutions choose to jointly learn feature representation and clustering assignment within an end-to-end framework.

It has been well recognized that both two-stage and single-stage solutions have their own advantages and disadvantages. By separating the stages of representation learning and cluster assignment, the two-stage solutions can easily leverage a wide array of existing techniques on either of them. They also usually require less training cost and can be more easily implemented. In comparison, the single-stage solutions can more effectively align representation learning with clustering objectives, achieving improved performance in some applications. However, it is noteworthy that in both two-stage and single-stage solutions, the efficacy of self-supervision remains as the core challenge of deep clustering[8].

We have observed that the existing clustering strategies often rely on minimizing intra-cluster distance and maximizing inter-cluster disparity through specific objective functions [8]. In the two-stage solutions, the popular clustering objectives include the K-means loss and maximum mutual information loss[9]. In the single-stage solutions, clustering strategies are instead implicitly encoded as contrastive losses. These clustering strategies primarily focus on overall cluster distributions. Unfortunately, they often group negative samples into a cluster, whose aggregation can adversely affect the performance of self-supervised learning[10].

In this paper, we aim to improve the performance of self-supervised learning by enhancing pseudo-label purity. We propose a novel two-stage approach for deep clustering based on the idea of community detection, which has been

<sup>\*</sup> Citation: Authors. Title. Pages.... DOI:000000/11111.

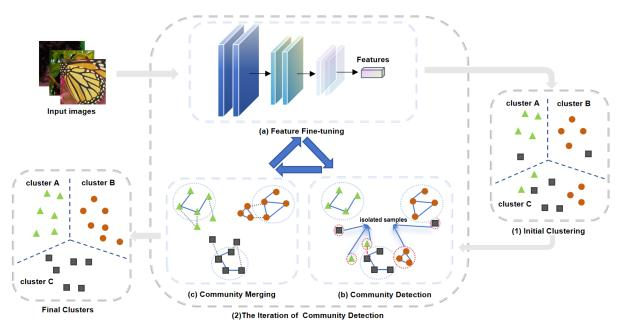


Figure 1: The workflow of the proposed DCvCD: (1) initial clustering; (2) the iteration of community detection: a) fine-tuning RL backbones using the labeled main communities; b) community detection on unlabeled samples; c) merging isolated communities with main communities.

established as an effective method for complex network analysis [11]. Unlike the existing approaches, which directly perform self-supervised learning after initial clustering, our proposed approach employs a community detection algorithm (e.g., the classical Louvain algorithm in our implementation[11]) to divide initial noisy clusters into many smaller communities, and then selects main communities for representation fine-tuning. The main communities would be iteratively expanded by community merging, and leveraged for self-supervised learning. Community detection brings the new perspective of network analysis into clustering strategies, and can usually achieve high community purity.

We have sketched the proposed solution, denoted by **DCvCD** (Deep Clustering via Community Detection), in Figure 1. After initial clustering, it divides each cluster into many smaller communities by the classical Louvain algorithm. The Louvain algorithm often leads to an initial state with only a few large communities and numerous smaller communities. It selects the largest community in a cluster as its main community. Then, it fine-tunes a Representation Learning (RL) backbone (e.g., the simple ResNet50 in our implementation) by the pseudo-labels in the main communities, and updates samples' feature representations. In the next iteration, it performs a new round of community detection on unlabeled samples, and then merges the resulting isolated communities into the main communities. To improve pseudo-label purity, the algorithm of community merging factors in network structural metrics, e.g., network modularity and average degree, besides the traditional distance metrics. The solution alternates between RL backbone updating and community merging until all the isolated samples are merged.

We summarize the main contributions of this work as follows:

- 1. We propose a novel approach of deep clustering via community detection, which brings the new perspective of network analysis into clustering strategies. It can effectively leverage the concepts of complex network for deep clustering to improve the performance of self-supervised learning.
- 2. We present a new method of community merging, which factors in network structural metrics as well as the traditional distance metrics. It can effectively improve community label purity.
- 3. We validate the efficacy of the proposed approach by a comparative study on benchmark image datasets. Our extensive experiments demonstrate that our proposed approach can effectively outperform the reported SOTA results. Our ablation study has also shown that the introduced perspective of cluster network analysis can effectively improve cluster pseudo-label purity compared to the existing alternatives.

It is worthy to point out that the proposed approach of DCvCD opens a new path of deep clustering via cluster network analysis. It is also a flexible roadmap because it is orthogonal to the existing work on representation learning (RL) backbones and community detection. It can naturally work with other RL backbones [12]. Various community detection algorithms tailored to specific data distributions can also be easily implemented in the proposed approach [11][13][14].

The remainder of this paper is organized as follows. Section 2 discusses related work. Section 3 describes the technical details of the proposed approach. Section 4 presents empirical evaluation results. Finally, Section 5 concludes this paper with some thoughts on future work.

# 2 Related Work

Traditional clustering algorithms are often designed for low-dimensional class vector data and may perform poorly for complex high-dimensional data, such as images[15][16][17]. In recent years, deep clustering has emerged as a promising approach and attracted extensive research attention [8].

The typical roadmap for deep clustering is two-stage, alternating between feature representation learning and cluster assignment. It leverages the representation learning capabilities of deep neural networks to transform complex data into low-dimensional feature representations, upon which clustering objectives can be applied to generate the final clusters [3, 18]. For instance, Van Gansbeke et al. [2] proposed the SCAN method, which first performs contrastive learning to mine nearest neighbors and then optimizes learning and clustering in a second stage to obtain clustering results. To extend SCAN, Dang et al. [1] proposed NNM, which matches samples with their nearest neighbors at both local and global levels.

To improve representation learning, some two-stage solutions have adopted an over-clustering strategy followed by gradual merging. For instance, the Deep Adaptive Clustering method proposed by Chang et al. [19] implements a more flexible cluster merging mechanism through dynamic adaptive adjustment of features and clusters, preserving more semantic information in the feature space. Similarly, Huang et al. [20] proposed a method of deep semantic clustering by partition confidence maximization for image clustering, ensuring that semantically similar clusters are prioritized for merging. These studies demonstrate the efficacy of over-clustering strategies on deep clustering.

A lot of effort has also been devoted to designing increasingly advanced DNN backbones for single-stage deep clustering. For instance, Yang et al. [21] proposed the Deep Clustering Network (DCN), which clusters latent features produced by an autoencoder using K-means, jointly minimizing reconstruction loss and clustering loss. Xie et al. [22] used a pretrained autoencoder and iteratively improved clustering through high-confidence KL-divergence clustering loss assignments. Yang et al. [23] proposed JULE, which combines an agglomerative clustering process with deep learning in a recurrent framework. Guo et al. [6] developed the Improved Deep Embedded Clustering (IDEC) method, which optimizes both clustering label assignments and feature representations, considering the local structure of the data distribution. Dizaji et al. [24] incorporated cross-entropy loss and regularization (based on prior knowledge about cluster size) into deep clustering. Huang et al. [20] proposed a deep clustering method called Partition Confidence Maximization (PICA), which seeks to maximize the global partition confidence of clustering solutions.

Orthogonal to the two-stage and single-stage work, the research community has investigated graph-based deep clustering, which aims to leverage the underlying structure information of data for improved performance [25][26][27]. For instance, Chiang et al. [25] proposed a fast and memory-efficient deep clustering method based on Graph Convolutional Networks (GCNs). Bo and Wang [26] developed the Structural Deep Clustering Network (SDCN), combining GCNs with the DEC framework to integrate structural information into deep clustering. Peng et al. [27] proposed the Attention-driven Graph Clustering Network (AGCN), which dynamically aggregates node attribute features and topological features, and adaptively fuses multi-scale features embedded in different layers. Huang et al. [28] proposed an innovative deep image clustering framework, DeepCluE, which integrates feature representations from multiple network layers, overcoming the limitations of traditional methods that mainly rely on single-level features, thus significantly enhancing clustering performance.

It is worthy to point out that the existing work on graph-based deep clustering primarily focus on leveraging graph structure to improve representation learning; the existing work on over-clustering strategies primarily focus on improving semantic representation capability in self-supervision. Unlike these existing work, our proposed approach of deep clustering via community detection introduces the new perspective of complex network analysis into clustering strategies.

# 3 Methodology

As shown in Figure 1, our proposed solution of DCvCD uses the classical spectral clustering method, DivCluster[29], for initial clustering. Leveraging the well-fine-tuned backbone, ResNet50, DivCluster uses a diversity control strategy to ensure feature richness and consistency, and integrates multiple clustering heads to capture sample structures. Initial clustering divides samples into n clusters, where n denotes the specified number of categories. After initial clustering, each cluster represents a category, and there are no isolated samples.

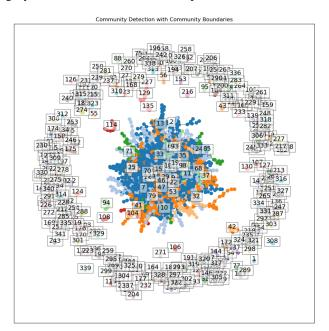


Figure 2: Community visualization after partitioning an initial cluster with the Louvain algorithm: only a few large communities but much more numerous small communities.

**Community Detection.** To enable community detection, we construct a network of samples based on their representation similarity. Specifically, we connect two samples within a cluster by an edge if and only if their representation similarity exceeds a threshold. Then, we apply the classical Louvain community detection algorithm on each cluster to group samples into approximate communities. It is noteworthy that the Louvain algorithm emphasizes community purity. Therefore, as visualized in Figure 2, unlike the previous over-clustering approaches, which usually construct only a few more clusters than the specified categories, the result of the Louvain algorithm usually consists of only a few large communities and much more numerous small communities.

Technically speaking, the Louvain algorithm identifies communities by maximizing modularity. As a measure of network partition quality, modularity reflects connection tightness within communities as well as connection sparseness between communities. Formally, the metric of modularity Q can be defined as:

$$Q = \frac{1}{2m} \sum_{i,j} \left[ I_{ij} - \frac{k_i k_j}{2m} \right] \delta(c_i, c_j), \tag{1}$$

where *m* denotes the total number of edges in a network;  $I_{ij}$  indicates the connection between node *i* and node *j*,  $I_{ij}=1$  if there is an edge between them, and  $I_{ij}=0$  otherwise;  $k_i$  and  $k_j$  represent the degrees of node *i* and node *j*, respectively;  $\delta(c_i, c_j)$  serves as a community indicator,  $\delta(c_i, c_j)=1$  if nodes *i* and *j* belong to the same community, and  $\delta(c_i, c_j)=0$  otherwise.

**Community Merging.** To effectively reduce the accumulation of pseudo-label errors during the iterative process of community merging, we present an ensemble metric, consisting of both network structural indicators and traditional distance indicators, to optimize the merging of isolated communities with main communities.

Intuitively speaking, our solution aims to ensure that the merging operation maintains community structure consistency while minimizing the negative impact of misclassification. Towards this aim, our merging strategy not only considers the representation similarity between communities, but also incorporates network structural metrics such as modularity

increment and average degree change to ensure the structural coherence of merged communities. Specifically, we define the guiding ensemble metric by

$$L = \frac{\Delta Q}{\max(\Delta Q)} + \frac{\Delta k}{\max(\Delta k)} - \frac{t}{\max(t)},\tag{2}$$

where L denotes the ensemble score,  $\Delta Q$  denotes modularity increment after community merging,  $\Delta k$  denotes average degree change, and t denotes the measured distance between two communities. We elaborate each measure as follows:

- Modularity Increment ΔQ. Modularity increment is used to assess the overall optimization effect of merging on the structure of the main community. The modularity increment, ΔQ, measures the "quality" improvement of community structure after merging. A higher ΔQ indicates that the dense connectivity within a community after merging is significantly higher than expected in a random graph, implying that two clusters have strong global similarity.
- Average Degree Change  $\Delta k$ . Besides the global quality improvement as measured by  $\Delta Q$ , we also introduce the average degree increment,  $\Delta k$ , to measure the change in local connectivity, which can indicate the structural balance of a community after merging. A larger  $\Delta k$  indicates stronger node connectivity between two communities, suggesting higher similarity in their local structures.
- Community Distance t. As usual, our ensemble metric also uses the node distances between communities to assess positional similarity in the feature space, aiming to avoid the merging of communities that are far apart. Suppose  $d(x_i, y_j)$  represents the Euclidean distance between a node  $x_i$  in an isolated community, a, and a node  $y_j$  in a main community, A, then t is defined as:

$$t = \frac{1}{|a| \cdot |A|} \sum_{i \in a} \sum_{j \in A} d(x_i, y_j),$$
(3)

where  $d(x_i, y_j)$  denotes the Euclidean distance between two nodes. It can be observed that a smaller t value indicates that the nodes are closer in feature space, which helps to avoid structural instability caused by long-distance merging.

In each iteration, for each main community, A, we select an isolated community with the highest L metric value w.r.t A and merge it with A. After community merging, we re-train the RL backbone on the updated main communities, re-construct a network on the nodes in isolated communities, and re-execute the Louvain algorithm. Then, we invoke a new round of community merging. Note that for modularity and average degree estimation, our solution adds an edge between a node in an isolated community and a node in a main community if their representation similarity exceeds a threshold.

# **4** Empirical Evaluation

In this section, we empirically evaluate the performance of our proposed approach on benchmark image datasets. Subsection 5.1 describes the experimental setup. Subsection 5.2 presents the comparative evaluation results. Subsection 5.3 presents the results of our ablation study. Finally, Subsection 5.4 presents the sensitivity evaluation results of key parameters.

#### 4.1 Experimental Setup

We have conducted experiments using four benchmark image datasets: CIFAR-10[30], CIFAR-100[30], STL-10[31], ImageNet-10[32], whose brief descriptions are as follows:

- **CIFAR-10**: Containing 60,000 color images in 10 classes, CIFAR-10 is widely used for image clustering and classification to evaluate the performance of deep learning solutions.
- **CIFAR-100**: Containing 20 superclasses and 100 subclasses, CIFAR-100 is an extension of CIFAR-10. Due to its greater number of categories, CIFAR-100 is more challenging, often used for the evaluation of fine-grained clustering and classification.
- **STL-10**: Containing 13,000 images across 10 classes, STL-10 is usually used for the evaluation on self-supervised learning, semi-supervised learning and transfer learning due to its large number of unlabeled samples.
- **ImageNet-10**: As a subset of ImageNet, ImageNet-10 contains 13,000 color images from 10 classes. ImageNet-10 is usually used for quickly evaluating image classification performance without requiring full training on the large ImageNet dataset.

We compare our proposed approach, denoted by **DCvCD** (**D**eep Clustering via Community **D**etection), with totally 24 existing alternatives, covering both classical and recently proposed approaches. The compared approaches include traditional clustering methods such as K-Means[33], SC[34], AC[35], NMF[36], and deep clustering methods such as AE[37], DCGAN[38], JULE[23], DCCM[39], PICA[20], CC[7], CRLC[40], MICE[41], GCC[42], EDESC[43], DFVC[44], DCSC[45], and the most recently proposed SeCu[46], DivClust[29], CCES[47], DeepCluE[28]. Since many of the existing approaches did not open-source their implementations, we directly use the performance results presented in their original papers for comparison purpose. As usual, we measure the performance of deep clustering by three metrics, Clustering Accuracy (ACC), Normalized Mutual Information (NMI) and Adjusted Rand Index (ARI).

Table 1: Comparative clustering performance on four image benchmarks, with the best results highlighted in bold, and the second-best in blue. "—" indicates that the experimental results or source code of these methods cannot be obtained.

Datasets	CIFAR-10			C	CIFAR-10	0		STL-10		ImageNet-10		
Metrics	NMI	ACC	ARI	NMI	ACC	ARI	NMI	ACC	ARI	NMI	ACC	ARI
K-means	0.087	0.229	0.049	0.084	0.13	0.028	0.125	0.192	0.061	0.119	0.241	0.057
SC	0.103	0.247	0.085	0.09	0.136	0.022	0.098	0.159	0.048	0.151	0.274	0.076
AC	0.105	0.228	0.065	0.098	0.138	0.034	0.239	0.332	0.14	0.138	0.242	0.067
NMF	0.081	0.19	0.034	0.079	0.118	0.026	0.096	0.18	0.046	0.132	0.23	0.065
AE	0.239	0.314	0.169	0.1	0.165	0.048	0.25	0.303	0.161	0.21	0.317	0.152
DCGAN (2015 ICLR)	0.265	0.315	0.176	0.12	0.151	0.045	0.21	0.298	0.139	0.225	0.346	0.157
JULE (2016 CVPR)	0.192	0.272	0.138	0.075	0.137	0.033	0.182	0.277	0.164	0.175	0.3	0.138
DCCM (2019 ICCV)	0.496	0.623	0.408	0.285	0.327	0.173	0.376	0.482	0.262	0.608	0.871	0.555
PICA (2020 CVPR)	0.591	0.696	0.512	0.31	0.337	0.171	0.611	0.713	0.531	0.608	0.901	0.822
CC (2021 AAAI)	0.705	0.79	0.637	0.431	0.429	0.266	0.764	0.85	0.726	0.802	0.87	0.761
CRLC (2021 ICCV)	0.679	0.799	0.664	_	_	_	0.729	0.818	0.682	0.831	0.854	0.759
MICE (2021 ICLR)	0.735	0.834	0.695	0.43	0.422	0.277	0.613	0.72	0.532	0.613	0.842	0.822
GCC (2021 ICCV)	0.764	0.856	0.728	0.472	0.472	0.305	0.684	0.788	0.631	0.842	0.901	0.822
EDESC (2022 CVPR)	0.464	0.627	_	0.37	0.385	_	0.687	0.745	_	_	_	
DFVC (2022 TNNLS)	0.643	0.756	0.615	0.435	0.472	0.261	0.642	0.731	0.598	0.753	0.857	0.736
DCSC (2022 KBS)	0.704	0.796	0.644	0.452	0.469	0.293	0.792	0.865	0.749	_	_	
CCES (2023 Inf Fusion)	0.724	0.812	0.694	0.442	0.436	0.301	0.775	0.847	0.731	_		
SeCu (2023 ICCV)	0.799	0.885	0.782	0.516	0.516	0.360	0.707	0.814	0.657	_	_	
DiVClust (2023 CVPR)	0.710	0.815	0.675	0.440	0.437	0.283	0.651	0.744	0.64	0.850	0.900	0.819
DeepCluE (2024 TETCI)	0.727	0.764	0.646	0.472	0.457	0.288				0.882	0.924	0.856
DCvCD (Ours)	0.807	0.892	0.794	0.524	0.531	0.374	0.824	0.885	0.786	0.904	0.94	0.884

Our implementation employs DivClust for initial clustering. As in DivClust, we use the classical ResNet50 as the backbone of representation learning. For model fine-tuning, we use the SGD optimizer with an initial learning rate of 0.0001 to balance training stability and convergence speed. We set the batch size at 64, and the number of epochs at 100. For similarity network construction, we retain convolutional features to estimate representation similarity. In the iteration of community merging, the threshold of representation similarity for edge addition is set to the default value of 0.7. Our sensitivity evaluation presented in Subsection 5.4 show that the performance of DCvCD is robust w.r.t the similarity threshold, provided that it is set within a reasonable range. We have conducted all the experiments on an NVIDIA RTX A6000 GPU. As usual, in each experiment, we report the performance results averaged over 10 runs.

# 4.2 Comparative Evaluation

The detailed comparative results have been reported in Table 1. It can be observed that our proposed approach of DCvCD achieves highly competitive performance across four datasets. Notably, compared to the recent DeepCluE, DCvCD shows considerable improvement across all metrics, particularly on the ARI metric, where DCvCD outperforms DeepCluE by more than 5% on both CIFAR-10 and CIFAR-100. Similarly, DCvCD consistently outperforms SeCu, which is the second best approach based on the reported results. On STL-10, the improvement margins of DCvCD over SeCu are considerable, more than 10% in terms of NMI and ARI and around 7% in terms of ACC.

It is interesting to point out that the overall improvement margins of DCvCD are smaller on CIFAR-10 and CIFAR-100 than on STL-10 and ImageNet-10. This is primarily due to the more subtle differences in images within the two CIFAR datasets, which make accurate clustering more challenging. Overall, the evaluation results clearly demonstrate that DCvCD, which introduces the new perspective of network analysis into its clustering strategy, can effectively improve the performance of image clustering.

	CIFAR-10			CIFAR-100			STL-10			ImageNet-10		
	NMI	ACC	ARI	NMI	ACC	ARI	NMI	ACC	ARI	NMI	ACC	ARI
DivClust	0.71	0.815	0.675	0.44	0.437	0.283	0.651	0.744	0.64	0.85	0.9	0.819
DCvCD(t)	0.717	0.824	0.683	0.0.459	0.441	0.29	0.665	0.763	0.672	0.864	0.909	0.825
DCvCD ( $\Delta Q$ )	0.76	0.853	0.708	0.462	0.45	0.312	0.792	0.865	0.747	0.882	0.924	0.851
DCvCD ( $\Delta Q + t$ )	0.785	0.865	0.735	0.482	0.482	0.346	0.805	0.873	0.765	0.892	0.931	0.865
DCvCD $(\Delta Q + \Delta k)$	0.792	0.874	0.758	0.515	0.514	0.366	0.813	0.879	0.778	0.898	0.935	0.872
DCvCD ( $\Delta Q + \Delta k + t$ )	0.807	0.892	0.794	0.524	0.531	0.374	0.824	0.885	0.786	0.904	0.94	0.884

Table 2: Ablation study results of the impact of different metrics in the community merging algorithm.

Table 3: Performance evaluation of DCvCD with different baseline models.

	CIFAR-10			C	IFAR-10	0		STL-10		ImageNet-10		
	NMI	ACC	ARI	NMI	ACC	ARI	NMI	ACC	ARI	NMI	ACC	ARI
DivClust	0.71	0.815	0.675	0.44	0.437	0.283	0.651	0.744	0.64	0.85	0.9	0.819
DCvCD (DivClust)	0.807	0.892	0.794	0.524	0.531	0.374	0.824	0.885	0.786	0.904	0.94	0.884
CC	0.705	0.79	0.637	0.431	0.429	0.266	0.764	0.85	0.726	0.802	0.87	0.761
DCvCD (CC)	0.773	0.862	0.692	0.479	0.481	0.307	0.858	0.913	0.793	0.844	0.887	0.815

## 4.3 Ablation Studies

In this section, we present the evaluation results of our ablation studies. We first evaluate the effect of different metrics used for community merging on clustering performance. Then, to demonstrate the efficacy of community detection, we also evaluate the performance of DCvCD built with another clustering approach of SC [34], which is used for initial clustering.

# 4.3.1 Impact of Different Metrics in Community Merging

The detailed evaluation results have been presented in Table 2. It can be observed that:

- DCvCD performs considerably better than the baseline DivClust;
- If only using the distance metric, the performance of DCvCD is considerably worse than using the ensemble metric;
- Given the modularity metric, subsequently adding the metrics of average degree and distance can effectively improve clustering performance. The ensemble score consisting of all the three metrics consistently achieves the best performance on all the test datasets.

These observations clearly demonstrate that the new perspective of network analysis can effectively improve the accuracy of community merging, and the three metrics are complementary to each other.

## 4.3.2 Evaluation of DCvCD Using Different Clustering Baselines

It is noteworthy that the proposed approach of DCvCD begins with initial clustering; therefore, it can essentially leverage any clustering approach and serve as an enhancement plug-in. To demonstrate its efficacy with other clustering baselines, we have also implemented DCvCD based on the open-sourced clustering approach of CC [7]. Note that CC uses ResNet34 instead of ResNet50 as its RL backbone. For the ablation purpose, we compare the performance of DCvCD with that of CC.

The detailed comparative evaluation results have been presented in Table 3. It can be observed that similar to the case of DivClust, the performance of DCvCD is considerably better than that of CC. It is noteworthy that the observed improvement margins fluctuate across the datasets. This result can be attributed to different cluster purity during initialization and its impact on clustering performance. The higher the cluster purity, the larger the main communities that can be detected by the community detection algorithm; larger and purer main communities can consequently improve the performance of subsequent self-supervised learning.

Our experimental results clearly demonstrate that the proposed approach of community detection can work with other clustering approaches and RL backbones, and effectively improve their performance. It bodes well for its application in real scenarios.

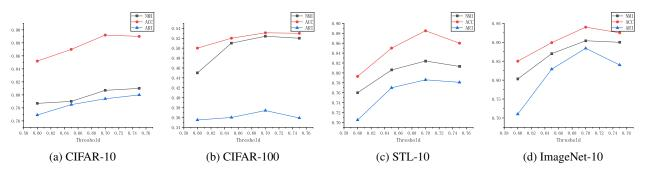


Figure 3: Sensitivity evaluation results of DCvCD w.r.t the similarity threshold.

# 4.4 Sensitivity Evaluation w.r.t Similarity Threshold

In this study, we set the similarity threshold for cluster network construction within the reasonable range of [0.6,0.75], with an increment of 0.05, and track the performance fluctuation of DCvCD.

The detailed performance results on the three metrics have been presented in Figure 3. It can be observed that on all the test datasets, the performance of DCvCD does fluctuate as the similarity threshold varies. Its performance tops when the threshold is set between 0.7 and 0.75. However, it is noteworthy that even with the threshold set at suboptimal values, e.g., [0.6, 0.7], the performance of DCvCD remains very competitive compared with the existing SOTA alternatives. These results can be expected because setting the threshold at too low would result in a very dense network, blurring the boundaries between communities, while setting it at too high would instead result in an overly sparse network, making effective community detection harder.

These results demonstrate that the performance of DCvCD is generally robust w.r.t the key parameter of similarity threshold provided that it is set within a reasonable range. In real applications, it is suggested that the similarity threshold be set based on the desired density of constructed cluster network.

# 5 Conclusion

In this paper, we propose a novel approach of deep clustering via community detection, whose clustering strategy factors in cluster network analysis. It alternates between RL backbone fine-tuning and community detection. In the phase of community detection, it employs an algorithm to divide unlabeled samples into many small communities, and then merges them with main communities. To improve the accuracy of pseudo-label purity within communities, we introduce an ensemble metric consisting of both network structural measures and traditional distance measures to guide community merging. Our extensive experiments on benchmark image datasets have validated the efficacy of the propose approach. We will open-source our implementation as soon as possible provided that review policy allows.

It is noteworthy that the proposed DCvCD, as a clustering strategy, is a flexible approach. It is complementary to the existing work on RL backbones and community detection. It can naturally works with any existing RL backbone. On the other hand, even though we implement DCvCD using the Louvain algorithm in this paper, other advanced community detection algorithms tailored to specific data distributions can also be easily implemented. The flexibility of DCvCD bodes well for its application in real scenarios.

However, DCvCD has several limitations, which may merit future investigations:

- The efficacy of community detection to a large extent depends on the structure of similarity network, which is supposed to be constructed based on a specified similarity threshold. Our experiments on benchmark image datasets show that the performance of DCvCD is generally robust w.r.t the threshold provided that it is set within a reasonable range, and the threshold can be optimized based on the density of constructed cluster network. However, how to optimize this threshold for different types of datasets may be a tricky task requiring an in-depth future investigation.
- The two-stage solutions for deep clustering usually require large initial clusters with high pseudo-label purity, which is critical to self-supervision, to achieve competitive performance. Our implementation leverages the Louvain algorithm for community detection, and shows promising results on image datasets. However, the Louvain may not perform satisfactorily on other types of datasets. Given a dataset, selecting an appropriate community detection algorithm, or researching a new community detection algorithm for deep clustering, is an interesting task.

• Our current work separates the two stages of representation learning and community detection. This strategy has the obvious benefit that it can easily leverage the existing RL backbones. However, in future work, it is interesting to investigate how to effectively align RL backbone design and training with community characteristics.

## References

- [1] Zhiyuan Dang, Cheng Deng, Xu Yang, Kun Wei, and Heng Huang. Nearest neighbor matching for deep clustering. In *Proceedings of the IEEE/CVF conference on computer vision and pattern recognition*, pages 13693–13702, 2021.
- [2] Wouter Van Gansbeke, Simon Vandenhende, Stamatios Georgoulis, Marc Proesmans, and Luc Van Gool. Scan: Learning to classify images without labels. In *European conference on computer vision*, pages 268–285. Springer, 2020.
- [3] Mathilde Caron, Piotr Bojanowski, Armand Joulin, and Matthijs Douze. Deep clustering for unsupervised learning of visual features. In *Proceedings of the European conference on computer vision (ECCV)*, pages 132–149, 2018.
- [4] Suvra Jyoti Choudhury and Nikhil Ranjan Pal. Deep and structure-preserving autoencoders for clustering data with missing information. *IEEE Transactions on Emerging Topics in Computational Intelligence*, 5(4):639–650, 2019.
- [5] Maziar Moradi Fard, Thibaut Thonet, and Eric Gaussier. Deep k-means: Jointly clustering with k-means and learning representations. *Pattern Recognition Letters*, 138:185–192, 2020.
- [6] Xifeng Guo, Long Gao, Xinwang Liu, and Jianping Yin. Improved deep embedded clustering with local structure preservation. In *Ijcai*, volume 17, pages 1753–1759, 2017.
- [7] Yunfan Li, Peng Hu, Zitao Liu, Dezhong Peng, Joey Tianyi Zhou, and Xi Peng. Contrastive clustering. In *Proceedings of the AAAI conference on artificial intelligence*, volume 35, pages 8547–8555, 2021.
- [8] Yazhou Ren, Jingyu Pu, Zhimeng Yang, Jie Xu, Guofeng Li, Xiaorong Pu, S Yu Philip, and Lifang He. Deep clustering: A comprehensive survey. *IEEE Transactions on Neural Networks and Learning Systems*, 2024.
- [9] Zhuolin Jiang, Yaming Wang, Larry Davis, Walter Andrews, and Viktor Rozgic. Learning discriminative features via label consistent neural network. In 2017 IEEE Winter Conference on Applications of Computer Vision (WACV), pages 207–216. IEEE, 2017.
- [10] Ishan Misra and Laurens van der Maaten. Self-supervised learning of pretext-invariant representations. In Proceedings of the IEEE/CVF conference on computer vision and pattern recognition, pages 6707–6717, 2020.
- [11] Vincent D Blondel, Jean-Loup Guillaume, Renaud Lambiotte, and Etienne Lefebvre. Fast unfolding of communities in large networks. *Journal of statistical mechanics: theory and experiment*, 2008(10):P10008, 2008.
- [12] Petar Veličković, William Fedus, William L Hamilton, Pietro Liò, Yoshua Bengio, and R Devon Hjelm. Deep graph infomax. arXiv preprint arXiv:1809.10341, 2018.
- [13] Jaewon Yang, Julian McAuley, and Jure Leskovec. Community detection in networks with node attributes. In 2013 IEEE 13th international conference on data mining, pages 1151–1156. IEEE, 2013.
- [14] Yuen Chark See, Norliza Mohd Noor, and An Chow Lai. Hybrid face detection with skin segmentation and edge detection. In 2013 IEEE International Conference on Signal and Image Processing Applications, pages 406–411. IEEE, 2013.
- [15] Deng Cai, Xiaofei He, Xuanhui Wang, Hujun Bao, and Jiawei Han. Locality preserving nonnegative matrix factorization. In *IJCAI*, volume 9, pages 1010–1015. Citeseer, 2009.
- [16] Jie Yang and Chin-Teng Lin. Multi-view adjacency-constrained hierarchical clustering. IEEE Transactions on Emerging Topics in Computational Intelligence, 7(4):1126–1138, 2022.
- [17] Si-Guo Fang, Dong Huang, Chang-Dong Wang, and Yong Tang. Joint multi-view unsupervised feature selection and graph learning. *IEEE Transactions on Emerging Topics in Computational Intelligence*, 2023.
- [18] Xiaozhi Deng, Dong Huang, Ding-Hua Chen, Chang-Dong Wang, and Jian-Huang Lai. Strongly augmented contrastive clustering. *Pattern Recognition*, 139:109470, 2023.
- [19] Jianlong Chang, Lingfeng Wang, Gaofeng Meng, Shiming Xiang, and Chunhong Pan. Deep adaptive image clustering. In Proceedings of the IEEE international conference on computer vision, pages 5879–5887, 2017.
- [20] Jiabo Huang, Shaogang Gong, and Xiatian Zhu. Deep semantic clustering by partition confidence maximisation. In Proceedings of the IEEE/CVF conference on computer vision and pattern recognition, pages 8849–8858, 2020.
- [21] Bo Yang, Xiao Fu, Nicholas D Sidiropoulos, and Mingyi Hong. Towards k-means-friendly spaces: Simultaneous deep learning and clustering. In *international conference on machine learning*, pages 3861–3870. PMLR, 2017.
- [22] Junyuan Xie, Ross Girshick, and Ali Farhadi. Unsupervised deep embedding for clustering analysis. In *International conference* on machine learning, pages 478–487. PMLR, 2016.
- [23] Jianwei Yang, Devi Parikh, and Dhruv Batra. Joint unsupervised learning of deep representations and image clusters. In Proceedings of the IEEE conference on computer vision and pattern recognition, pages 5147–5156, 2016.

- [24] Kamran Ghasedi Dizaji, Amirhossein Herandi, Cheng Deng, Weidong Cai, and Heng Huang. Deep clustering via joint convolutional autoencoder embedding and relative entropy minimization. In *Proceedings of the IEEE international conference* on computer vision, pages 5736–5745, 2017.
- [25] Wei-Lin Chiang, Xuanqing Liu, Si Si, Yang Li, Samy Bengio, and Cho-Jui Hsieh. Cluster-gcn: An efficient algorithm for training deep and large graph convolutional networks. In *Proceedings of the 25th ACM SIGKDD international conference on* knowledge discovery & data mining, pages 257–266, 2019.
- [26] Deyu Bo, Xiao Wang, Chuan Shi, Meiqi Zhu, Emiao Lu, and Peng Cui. Structural deep clustering network. In Proceedings of the web conference 2020, pages 1400–1410, 2020.
- [27] Zhihao Peng, Hui Liu, Yuheng Jia, and Junhui Hou. Attention-driven graph clustering network. In *Proceedings of the 29th ACM international conference on multimedia*, pages 935–943, 2021.
- [28] Dong Huang, Ding-Hua Chen, Xiangji Chen, Chang-Dong Wang, and Jian-Huang Lai. Deepclue: Enhanced deep clustering via multi-layer ensembles in neural networks. *IEEE Transactions on Emerging Topics in Computational Intelligence*, 2024.
- [29] Ioannis Maniadis Metaxas, Georgios Tzimiropoulos, and Ioannis Patras. Divclust: Controlling diversity in deep clustering. In Proceedings of the IEEE/CVF Conference on Computer Vision and Pattern Recognition, pages 3418–3428, 2023.
- [30] Alex Krizhevsky, Geoffrey Hinton, et al. Learning multiple layers of features from tiny images. 2009.
- [31] Adam Coates, Andrew Ng, and Honglak Lee. An analysis of single-layer networks in unsupervised feature learning. In Proceedings of the fourteenth international conference on artificial intelligence and statistics, pages 215–223. JMLR Workshop and Conference Proceedings, 2011.
- [32] Jia Deng, Wei Dong, Richard Socher, Li-Jia Li, Kai Li, and Li Fei-Fei. Imagenet: A large-scale hierarchical image database. In Proceedings of the IEEE Conference on Computer Vision and Pattern Recognition (CVPR), pages 248–255, 2009.
- [33] J MacQueen. Some methods for classification and analysis of multivariate observations. In *Proceedings of 5-th Berkeley* Symposium on Mathematical Statistics and Probability/University of California Press, 1967.
- [34] Lihi Zelnik-Manor and Pietro Perona. Self-tuning spectral clustering. *Advances in neural information processing systems*, 17, 2004.
- [35] K Chidananda Gowda and GJPR Krishna. Agglomerative clustering using the concept of mutual nearest neighbourhood. *Pattern recognition*, 10(2):105–112, 1978.
- [36] Chun-Hou Zheng, De-Shuang Huang, Lei Zhang, and Xiang-Zhen Kong. Tumor clustering using nonnegative matrix factorization with gene selection. *IEEE Transactions on Information Technology in Biomedicine*, 13(4):599–607, 2009.
- [37] Yoshua Bengio, Pascal Lamblin, Dan Popovici, and Hugo Larochelle. Greedy layer-wise training of deep networks. Advances in neural information processing systems, 19, 2006.
- [38] Alec Radford. Unsupervised representation learning with deep convolutional generative adversarial networks. *arXiv preprint arXiv:1511.06434*, 2015.
- [39] Jianlong Wu, Keyu Long, Fei Wang, Chen Qian, Cheng Li, Zhouchen Lin, and Hongbin Zha. Deep comprehensive correlation mining for image clustering. In *Proceedings of the IEEE/CVF international conference on computer vision*, pages 8150–8159, 2019.
- [40] Kien Do, Truyen Tran, and Svetha Venkatesh. Clustering by maximizing mutual information across views. In Proceedings of the IEEE/CVF international conference on computer vision, pages 9928–9938, 2021.
- [41] Tsung Wei Tsai, Chongxuan Li, and Jun Zhu. Mice: Mixture of contrastive experts for unsupervised image clustering. In *International conference on learning representations*, 2020.
- [42] Huasong Zhong, Jianlong Wu, Chong Chen, Jianqiang Huang, Minghua Deng, Liqiang Nie, Zhouchen Lin, and Xian-Sheng Hua. Graph contrastive clustering. In *Proceedings of the IEEE/CVF international conference on computer vision*, pages 9224–9233, 2021.
- [43] Jinyu Cai, Jicong Fan, Wenzhong Guo, Shiping Wang, Yunhe Zhang, and Zhao Zhang. Efficient deep embedded subspace clustering. In Proceedings of the IEEE/CVF Conference on Computer Vision and Pattern Recognition, pages 1–10, 2022.
- [44] Qiang Ji, Yanfeng Sun, Junbin Gao, Yongli Hu, and Baocai Yin. A decoder-free variational deep embedding for unsupervised clustering. *IEEE Transactions on Neural Networks and Learning Systems*, 33(10):5681–5693, 2021.
- [45] Feng Zhang, Lin Li, Qiang Hua, Chun-Ru Dong, and Boon-Han Lim. Improved deep clustering model based on semantic consistency for image clustering. *Knowledge-Based Systems*, 253:109507, 2022.
- [46] Qi Qian. Stable cluster discrimination for deep clustering. In *Proceedings of the IEEE/CVF International Conference on Computer Vision*, pages 16645–16654, 2023.
- [47] Jun Yin, Haowei Wu, and Shiliang Sun. Effective sample pairs based contrastive learning for clustering. *Information Fusion*, 99:101899, 2023.