# Generating Explanations for Autonomous Robots: a Systematic Review

# DAVID SOBRÍN-HIDALGO<sup>1</sup>, ÁNGEL MANUEL GUERRERO-HIGUERAS<sup>1</sup>, and VICENTE **MATELLÁN-OLIVERA<sup>1</sup>**

 Diverse - Market State **ABSTRACT** Building trust between humans and robots has long interested the robotics community. Various studies have aimed to clarify the factors that influence the development of user trust. In Human-Robot Interaction (HRI) environments, a critical aspect of trust development is the robot's ability to make its behavior understandable. The concept of an eXplainable Autonomous Robot (XAR) addresses this requirement. However, giving a robot self-explanatory abilities is a complex task. Robot behavior includes multiple skills and diverse subsystems. This complexity led to research into a wide range of methods for generating explanations about robot behavior. This paper presents a systematic literature review that analyzes existing strategies for generating explanations in robots and studies the current XAR trends. Results indicate promising advancements in explainability systems. However, these systems are still unable to fully cover the complex behavior of autonomous robots. Furthermore, we also identify a lack of consensus on the theoretical concept of explainability, and the need for a robust methodology to assess explainability methods and tools

INDEX TERMS Explainability, eXplainable Autonomous Robot, human-robot interaction, literature review,

Robot Interaction (HRI) and Human-Robot Collaboration (HRC) have become especially important. The ongoing interaction between humans and robots has created new issues and challenges over the years, drawing interest from the research community.

As a result of this interaction, building trust in robots becomes a key goal in robotics, especially in social and service robotics, where this interaction is most common. Trust is not a new concept in robotics; it has been studied and analyzed over time to propose new methods to increase human trust in robots. For example, robots can be given a humanoid appearance or added expressions and gestures that resemble

Many factors can affect trust building, both positively and negatively. Research in this field shows that the human understanding of a robot's behavior and decisions makes it easier to trust the robot. Explainability addresses this issue. It aims to reduce actions that can appear as a "black box" to the user. Explainability seeks to make robot behavior understandable by providing greater traceability and transparency in its internal processes. Although explainability can apply to different fields, in robotics it is encapsulated in the term eXplainable Autonomous Robot (XAR) [1]. According to the authors of the mentioned work, XAR can be interpreted as follows:

"In XAR, the problem is to explain to humans the actions of an autonomous robot operating independently in direct close contact with humans. This can be referred to as goal-driven explainability, or simply as communication."

The design of an XAR system requires equipping the robot with abilities to explain its actions, decisions, and reasons for its behavior. However, a robot's behavior involves a variety of actuators, sensors, and software subsystems that can impact its tasks. Therefore, understanding the context in the XAR field and the existing methods for generating explanations is essential. This work presents a systematic literature review that aims to identify the methods proposed to generate explanations for autonomous system's behavior. Another review goal is to contextualize these methods by exploring key aspects of explainability, such as application domain, types of explanations generated, and the most common robot abilities used to experiment with explanations.

Before starting the literature review, we conducted a preliminary search to identify similar studies and to build a semireference set, as detailed in Section II-A. First, the search process to gather other literature reviews on explainability in robotics was conducted using generic search platforms.

Most of the reviews focus on eXplainable Artificial Intelligence (XAI) rather than its application to autonomous robots. Authors of [2] analyzed XAI trends, examining the topics and domains of the reviewed articles. This review only analyzes articles from one source (Scopus) and focuses on contextualizing the diverse applications, trends, and methodologies associated with XAI.

The work presented in [3] proposes a more extensive analysis of XAI trends. The authors study explanations' nature, structure, type, and format. They also analyze some methods used to generate explanations, linking them to the formats in which these explanations are presented to the user. However, the review focuses on XAI and considers articles addressing various AI issues, such as classification, regression, and applications in fields like computer vision. However, the paper did not specifically address robotics as a standalone domain.

On the other hand, the review presented in [4] is more closely related to the robotics field. However, the work primarily focuses on theory and defining key terms, categorizing social cues used for explainability in embodied agents, and organizing evaluation methods.

Finally, authors of [5] perform an analysis to classify explanations, from application scenarios to the design and evaluation of the explanations themselves.

After the preliminary study of literature reviews on explainability, we identified the need for an analysis focused on the XAR field. Therefore, this review aims to identify and understand the methods proposed by different authors alongside the literature to equip an autonomous robot with selfexplanatory capabilities. For this reason, the studies reviewed in this introduction have been used as reference.

This article is structured as follows: Section II presents the methodology used to guide the literature review process, outlining each phase involved. Section III shows the results obtained from each review phase. In Section IV, the results are discussed. Finally, Section V presents the conclusions of the work.

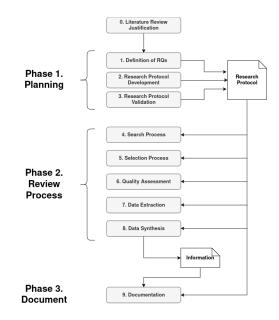


FIGURE 1. General structure of a systematic review process. Figure adapted from [7].

#### **II. METHODOLOGY**

This section defines the methodology that guided the proposed systematic review. This methodology is based on the PRISMA guide [6] and the recommendations of Kitchenham, Budgen, and Brereton [7]. The type of study conducted is a systematic literature mapping. The general process required for conducting this type of review is illustrated in Figure 1.

#### A. SEMIREFERENCE

As a preliminary step to conducting the literature review, we gathered eight semi-reference articles. These articles were selected based on information obtained from the preliminary search outlined in the introduction, previous work by the authors of this review, and recommendations from other researchers with expertise in the field.

The semi-reference set serves several purposes. On one hand, it allows for the extraction of keywords and helps establish the direction of the research. On the other hand, it will serve as a validation method for the search process. This method will be detailed in Section II-C3. Table 1 lists all the papers that form the semi-reference set.

#### **B. RESEARCH QUESTIONS**

The next step in the review involves defining the research questions that will guide the literature analysis. To construct the research questions, we employ the PICOC strategy (*Population, Intervention, Comparison, Outcome, Context*) [16]. This method originated in the Health Sciences field but has been adapted for use in other areas, such as information technology. PICOC aims to make the process of identifying key elements easier. These key elements are necessary for constructing a well-defined research question and identifying keywords for building the search strings.

#### TABLE 1. Semi-reference set.

ID	Reference	Title
$SR_1$	[8]	Using Large Language Models for Interpreting Au-
		tonomous Robots Behaviors
$SR_2$	[9]	Building the foundation of explanation generation
		using behaviour trees
$SR_3$	[10]	Explainable autonomous robots: a survey and per-
		spective
$SR_4$	[11]	Visuo-Textual Explanations of a Robot's Naviga-
		tional Choices
$SR_5$	[12]	Explaining in Time: Meeting Interactive Standards
		of Explanation for Robotic Systems
$SR_6$	[13]	Accountability and Explainability in Robotics: A
		Proof of Concept for ROS 2- And Nav2-Based Mo-
		bile Robots
$SR_7$	[14]	Implementation and Evaluation of Algorithms for
		Realizing Explainable Autonomous Robots
$SR_8$	[15]	Towards providing explanations for AI Planner De-
		cisions

#### TABLE 2. PICOC Items

algorithmanswer questions answering questions framework systemOutcomeexplainable autonomous robotXARPopulationbehavior explanation robot explanation explanatory capabilities explainable explainable explainable explanatoryPopulationHRIhuman-robot interaction human-robot colaboration human-robot partnering social robots autonomous agent autonomous agent autonomous robotContext	Keywords	Synonyms	Related to
framework systemPopulationexplainable autonomous robotXARPopulationbehavior explanation robot explanation explanatory capabilities explain explainability explainable explainable explanatoryPopulationHRIhuman-robot interaction human-robot interaction human-robot partnering social robots autonomous agent autonomous robot robot robot behavior robot behavior robot experienceContext	algorithm		Outcome
explainable autonomous robotsystem XARPopulationbehavior explanation robot explanation explanatory capabilities explainability explainable explainable explanation explanatoryPopulationHRIhuman-robot interaction human-robot colaboration human-robot partnering social robots autonomous agent autonomous robot robot actions robot behavior robot experienceContext		answering questions	
explainable autonomous robotXARPopulationbehavior explanation robot explanation explanatory capabilities explainability explainable explainable explanation explanatoryPopulationHRIhuman-robot interaction human-robot colaboration human-robot partnering social robots autonomous agent autonomous robot robot actions robot behavior robot experienceContext		framework	
autonomous robot       In III       Fopulation         autonomous robot       behavior explanation       robot explanation         robot explanation       explanatory capabilities       explain         explainability       explainability       explainable         explainable       explanation       explanatory         HRI       human-robot interaction       Context         human-robot colaboration       human-robot partnering       social robots         autonomous agent       autonomous agent       autonomous robot         robot actions       robot behavior       robot experience		system	
behavior explanation robot explanation explanatory capabilities explain explainability explainable explainable explanation explanation explanatoryContextHRIhuman-robot interaction human-robot colaboration human-robot partnering social robots autonomous agent autonomous robot robot actions robot behavior robot experienceContext	explainable	XAR	Population
robot explanation explanatory capabilities explain explainability explainable explainable explanation explanation explanatoryContextHRIhuman-robot interaction human-robot colaboration human-robot partnering social robots autonomous agent autonomous robot robot actions robot behavior robot experienceContext	autonomous robot		
robot explanation explanatory capabilities explain explainability explainable explainable explanation explanation explanatoryContextHRIhuman-robot interaction human-robot colaboration human-robot partnering social robots autonomous agent autonomous robot robot actions robot behavior robot experienceContext		behavior explanation	
explain explainability explainable explainable explanation explanatory HRI human-robot interaction Context human-robot colaboration human-robot partnering social robots autonomous agent autonomous agent robot robot actions robot behavior robot experience		robot explanation	
HRI explainability explainable explaining explanation explanatory human-robot interaction human-robot colaboration human-robot partnering social robots autonomous agent autonomous agent robot robot robot robot robot behavior robot experience		explanatory capabilities	
explainable explaining explanation explanatory HRI human-robot interaction human-robot colaboration human-robot partnering social robots autonomous agent autonomous agent robot robot robot robot robot actions robot behavior robot experience		explain	
explainable explaining explanation explanatory HRI human-robot interaction human-robot colaboration human-robot partnering social robots autonomous agent autonomous agent robot robot robot robot robot actions robot behavior robot experience		explainability	
explaining explanation explanatoryContextHRIhuman-robot interaction human-robot colaboration human-robot partnering social robots autonomous agent autonomoys robot robot robot actions robot behavior robot experienceContext			
HRI explanation explanatory human-robot interaction Context human-robot partnering social robots autonomous agent autonomous robot robot robot actions robot behavior robot experience			
HRI explanatory human-robot interaction Context human-robot colaboration human-robot partnering social robots autonomous agent autonomoys robot robot robot actions robot behavior robot experience			
HRI human-robot interaction Context human-robot colaboration human-robot partnering social robots autonomous agent autonomoys robot robot robot actions robot behavior robot experience			
human-robot partnering social robots autonomous agent autonomoys robot robot robot actions robot behavior robot experience	HRI		Context
social robots autonomous agent autonomoys robot robot robot actions robot behavior robot experience		human-robot colaboration	
social robots autonomous agent autonomoys robot robot robot actions robot behavior robot experience		human-robot partnering	
autonomoys robot robot robot actions robot behavior robot experience			
autonomoys robot robot robot actions robot behavior robot experience		autonomous agent	
robot robot actions robot behavior robot experience		autonomoys robot	
robot behavior robot experience			
robot experience		robot actions	
		robot behavior	
robotics		robot experience	
		robotics	
interpretability interpretable Population	interpretability	interpretable	Population
interpreting		interpreting	
understand		understand	
understandable		understandable	
narrations verbalization Comparison	narrations	verbalization	Comparison
visualization		visualization	· ·
providing explanation explanation generation Intervention	providing explanation	explanation generation	Intervention
generate explanations		1 0	

By applying the PICOC strategy, we obtained some terms that guide the research. These terms are presented in Table 2 and were obtained by analyzing the works that make up the previously defined semi-reference set. Based on the analysis of the results obtained by applying the PICOC strategy, we define the following Research Question (RQ):

**RQ1** In the field of robotics in general, and HRI specifically, what methods are proposed in the literature for generating explanations?

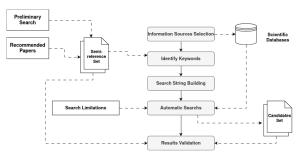


FIGURE 2. General structure of search process.

The previously defined question aims to guide the literature review and establish the main goal of gathering some of the current proposals for generating explanations. However, we also defined some secondary research questions (SQ). These questions are listed below:

- **SQ1** What is the most commonly used format and type of explanation in the literature?
- **SQ2** In which domains is explainability being applied? Which robot skill is most frequently explained?
- **SQ3** Are there standardized methods for evaluating the quality of explanations generated by an autonomous system?

The complexity of the studied topic requires defining two sets of questions (one primary question and three secondary questions). Although the priority of this research is to answer the primary question (RQ1), we consider the information obtained from the SQs highly valuable for developing the state of the art.

#### C. SEARCH PLANIFICATION

To conduct the search process, we first established the information sources to be used, the restrictions that limit the search results, and the validation strategy needed to assess the results' acceptability. Figure 2 illustrates the process we follow.

#### 1) Information Sources

To conduct the search process, we selected a multidisciplinary set of databases to avoid potential information biases. Two of the sources selected are specific to the field of information technology, and the remaining three are general-purpose databases. The selected information sources are listed below:

- 1) ACM Digital Library
- 2) IEEE Digital Library
- 3) ISI Web of Science
- 4) Scopus
- 5) Springer Link
- 6) Semi-reference<sup>1</sup>

<sup>1</sup>The items that belong to the semi-reference set and listed in the Table 1 from Section II-A have been included within their own source of information for consideration during the analysis of results.

#### 2) Search Limitations

IEEE Access

This section outlines the limitations applied during the search process. These limitations allow for filtering the results we obtained after applying search strings to the selected information sources. These limitations help reduce the number of results based on initial characteristics unrelated to the papers' content (e.g., publication year or language). During this literature review, we selected and applied the following limitations:

- Only papers published in 2015 or later are included. This year was selected after reviewing the number of articles published annually. Starting in 2015 (and up to 2018), there is a clear increase in the number of published articles on explainability, as can be observed in the literature review presented in [5].
- Only papers published in English or Spanish will be selected.
- Selected papers must have been published in journals or conferences, excluding other types of literature.
- The search will only be performed taking into account the keywords, the title, and the abstract.
- Only papers that belong to the Computer Science field are included.

#### 3) Search Process Validation

Once the search was complete, we gathered an initial set of papers. Verifying that this set is adequate is necessary to ensure the search process was conducted correctly. We applied the criterion proposed in [17] to address this validation process. This criterion requires that at least 70% of the semireference papers appear in the search results. We consider the search valid if the established condition is met after applying the mentioned criterion. Otherwise, we need to reformulate the search string to obtain a more accurate set of articles.

#### **D. SEARCH PROCESS**

The search process begins by defining the search strings for each of the previously selected information sources. The build of the search strings used for this systematic mapping was based on elements we identified through the PICOC strategy. We also employed some keywords extracted from the title, abstract, and keywords of the semi-reference articles to build the strings.

After several iterations, three search strings were defined. First, we established a general search string Search String 1. We used this first string as a reference to build the remaining search strings. As mentioned in the limitations shown in Section II-C2, we applied the search strings only to the article title, abstract, and keywords. We chose this approach to avoid an excessive number of irrelevant articles in the search results that do not align with the objectives of this study. The general search string is presented below:

#### a: Search String 1 (WoS)

("XAR" OR "explainable autonomous robots" OR "explainable autonomous robot" OR "explainability") AND ("human-

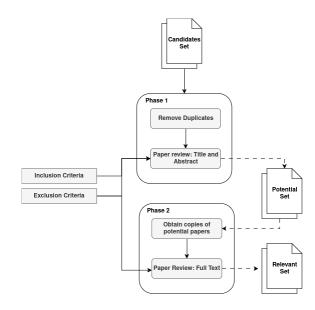


FIGURE 3. Structure of the sample selection process.

robot" OR "HRI" OR "social robot" OR "robots" OR "robot" OR "robotic" OR "robotics")

The next step consists of defining the remaining search strings for the information sources that require modifications in them. During this process, we considered the nature of the different information sources because some databases are not specific to the field of Computer Science and could require more restrictive search strings. Is important to note that each information source could require a specific format to limit the search to the selected fields (title, abstract, and keywords). The reader can find the search strings in Appendix A.

#### E. SELECTION PROCESS

This section describes the sample selection process. The previously defined search process generates a set of **candidate** papers. The selection process involves applying several filtering stages to reduce this initial set. This filtering process aims to identify papers that are the most relevant to answering the research questions. The process begins after applying the search constraints defined in Section II-C2. The different stages of the selection process are shown in Figure 3.

The first phase of the selection process involves eliminating duplicates and reviewing papers based only on their titles and abstracts. As a result of this step, the candidate papers set is reduced, and we obtain a new set of **potential** papers. Following this, we applied the second phase of the selection process to this new set of papers. In this final phase, the full text of the articles is read, and those papers that do not meet the established criteria are discarded, generating a set of **relevant** articles.

We use inclusion and exclusion criteria during the selection process to decide what papers are accepted and what papers are rejected. This criteria is defined in the following section:

 TABLE 3. Sample inclusion and exclusion criteria

ID	Item	Category
IC1	The paper is part of the semi-reference set	Inclusion
IC2	The paper implements algorithms or frameworks	
	aimed at generating explanations of the behavior	
	of autonomous systems	
EC1	The main objective of the paper is not explainabil-	Exclusion
	ity for autonomous robots	
EC2	The paper is previous to 2015	
EC3	The paper is a literature review or theoretical anal-	
	ysis	
EC4	The paper is not part of the Computer Science area	
EC5	The paper is not available in English or Spanish	
EC6	Access to the paper is not available	

### Section II-E1.

#### 1) Inclusion and Exclusion Criteria

The inclusion and exclusion criteria (IC and EC, respectively) used during the sample selection process are defined below. These criteria are also listed in Table 3.

To prevent an ineligible article from being accepted by passing the automatic filters applied in the information sources, criteria EC2 and EC5 have been added. Is important to note that these two criteria are also defined as constraints in Section II-C2.

#### F. SAMPLES QUALITY ASSESSMENT

Once the sample selection process is completed, it is necessary to evaluate the quality of the papers within the relevant set. This process serves two purposes: first, it reduces the sample set to be analyzed, and second, it aims to ensure that the studies analyzed demonstrate a certain level of scientific quality.

To conduct the quality evaluation process, we created a checklist based on the proposal by Dybå and Dingsøyr in [18]. The original checklist was adapted to meet the objectives of this study by combining some of the original questions, which aim to assess the general scientific quality of each item, with new questions designed to ensure the sample's relevance to the objectives of this literature review. The control questions (CQ) included in the checklist are presented in Table 4. At the same time, the three possible response types (CA) and their corresponding weights are shown in Table 5.

After applying the checklist, the method used to reduce the sample set consists of establishing a quality threshold based on the score calculated from the answers. Thus, all papers scoring equal to or below the threshold value are rejected. The minimum score a paper must achieve to avoid rejection is 7.0 out of 10.0. This value was set to balance quality and relevance, favoring articles that could provide the necessary information to answer the established research questions.

#### G. INFORMATION EXTRACTION

We designed a form to conduct the information extraction process. Table 6 lists the data that will be extracted to fill in the form. The form includes both general data about the selected

#### **TABLE 4.** Control Quality Questions

ID	Item	Category
CQ1	Are the paper's goals clearly defined?	Communication
CQ2	Does the paper perform an experiment to evaluate	Rigor
	the proposed method?	8
CQ3	Were the data collected related to the research?	Rigor
CQ4	Was the data analysis sufficiently rigorous?	Rigor
CQ5	Does the research explore its applicability to	Relevance
	robots (physical or simulated)?	
CQ6	Does the paper define the method used to gener-	Relevance
	ate explanations?	
CQ7	Does the paper provide the explanations gener-	Relevance
	ated during the research?	
CQ8	Does the paper establish any method for evaluat-	Relevance
	ing the explanations generated?	
CQ9	Is the research conducted in the paper replicated?	Credibility
CQ10	Is there a clear definition in the conclusions?	Credibility

**EEE** Access

#### TABLE 5. Possible control answer for quality questionary.

ID	Description	Weight
CA1	Yes	1.0
CA2	Partially	0.5
CA3	No	0.0

papers and data relevant to the defined research questions. We digitally applied the form to each paper of the final set, using the Parsifal tool  $^{2}$ .

A popular trend in the study of explainability for autonomous systems involves framing explanations as responses to specific user questions. The nature of these questions is a point of interest for this research. However, given the potentially wide variety of questions, we only took into account the number of articles that generate explanations based on a question-answer system rather than each specific question.

On the other hand, the defined form includes two elements (application domain and robot skill). Those elements provide the information needed to develop an overview of explainability studies' experimentation trends. However, both the application domain and robot skill are broad concepts. Therefore, to simplify the information extraction and synthesis process, we have established predefined groups for classifying application domains (Section II-G1) and robot skills (Section II-G2). This way, information extraction will focus only on classifying each paper's experimentation within these predefined groups.

#### 1) Classification of Application Domains

The following list shows some of the possible robotic application domains considered for the result extraction stage of this review. Is important to note that this list may include more domains than those represented in the studied articles.

 Industrial Robotics: This includes robots operating in factories or warehouses, performing tasks such as assembling, packaging, inventory management, and sorting.

<sup>2</sup>Link to the Parsifal website: https://parsif.al/

#### TABLE 6. Fields of the form used to data extraction of relevant papers

Item	Туре	Possible Values <sup>3</sup>
Title	String	n/a
Identifier	int	n/a
Reference	String	n/a
Publication Date	int	> 2015
Suggested Method	String	n/a
Do the authors ask questions to	Boolean	Yes/No
the system? Application Domain	Multiple Answer	Industrial
	Answer	Medicine
		Social
		Services
		Agriculture
		Military
		Space
		Educational
		Not defined
Robot's skill	Multiple	Perception
KODOL S SKIII	Answer	reception
		Navigation
		Manipulation
		Decision-making pro-
		cess
		Interaction
Does the system provide real- time explanations?	Boolean	Yes/No
Explanation Type	Single answer	Multimodal
Zilpianauon Type	Single answer	Textual
		Visual
		Other
Variables of interest	String	E.g.: Time, level of
		detail, duration
Environment	Multiple	Simulation
	answer	
		Real Word
		Both
Do the authors propose a	Boolean	Yes/No
method for the evaluation of explanations?		

- 2) **Healthcare Robotics**: robots designed for surgical tasks, patient assistance in rehabilitation...
- 3) **Social Robotics**: robots that interact and collaborate with humans in social settings, as well as domestic robots.
- Services Robotics<sup>4</sup>: This includes robots that perform services for humans in environments with minimal interaction. Examples in this domain include delivery drones, autonomous vehicles, and commercial robots.
- 5) **Agricultural Robotics**: This domain includes robots responsible for farming and harvesting tasks, as well as autonomous systems for livestock management.
- Military Robotics: includes reconnaissance and combat robots, troop transport robots, robots used for bomb deactivation, and similar applications in military and defense contexts.
- Spacial Robotics: includes robots used for exploration, mapping, or monitoring tasks in space. It involves rovers, satellites, and other space-based autonomous

<sup>4</sup>Most often, social robotics and service robotics are part of the same domain. However, in this study, they have been divided into two separate domains to provide a clearer distinction between the types of tasks performed.

systems.

# 8) Educational Robotics: platforms used for teaching.

In some cases, due to the complexity of the explainability field, the experiments in the papers may not be encapsulated in a specific domain but rather in the robot's capabilities. This means that the research could apply to multiple domains. For articles affected by this situation, the label "Not defined" has been established as a possible value for the application domain.

To establish the application domain in which each of the analyzed papers is developed, we have evaluated both the context of the proposed research and the nature of the experiments conducted.

# 2) Skills del robot

Different robots can have various capabilities or skills to interact with the environment. The possible skills that an autonomous system can integrate are highly varied. To facilitate the information extraction process and condense the results, we have defined the following skill groups, which will be taken into account when applying the information extraction form:

- 1) **Perception**: skills related to sensors, object recognition, environment mapping, etc.
- 2) **Navigation**: system capabilities that allow it to move through an environment (walking, flying, underwater movement...)
- 3) **Manipulation**: skills derived from the use of robotic arms
- 4) **Decision-making skills**: skills related to planning, reasoning, problem-solving, error detection and recovery, etc.
- 5) **Interaction**: skills that enable the system to interact and communicate with humans. Examples are natural language processing capabilities or human-robot dialog.

Despite the defined list, some of the tasks that a robot can perform may require the use of different skills classified into various groups simultaneously. For this reason, the element of the information extraction form corresponding to the robot's skills is kept as a multiple-choice response.

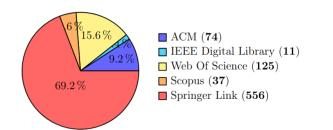
# III. RESULTS

Throughout the previous section, we established the methodology that will guide the various stages of the systematic review. This section presents the results obtained in each phase outlined in the methodology.

# A. SEARCH PROCESS RESULTS

The search process's results are detailed below. The data presented in this section do not include the papers that belong to the semi-reference set, as these were pre-selected and later used to validate the search process itself.

First, an initial search was conducted without applying the restrictions defined in Section II-C2. This search yielded a total of 803 results. The distribution of the obtained results is shown in Figure 4.



**FIGURE 4.** Initial search process output distribution. No search limitation applied.

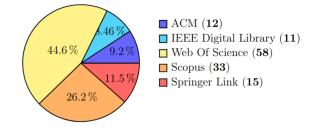


FIGURE 5. Initial search process output distribution. Information source limitations applied.

After the initial search, the sample set was reduced from the original total (803 samples) to a new set of 129 papers. This new filtering step was carried out considering the search restrictions defined earlier and using the filtering tools provided by the different information sources. The distribution of the articles in this new sample set is shown in Figure 5.

Once the search was completed, we applied the validation method for the resulting set, as defined in Section II-C3. The search process was considered valid since the sample set contains 6 of the 8 articles from the reference set, which corresponds to approximately 70%. At this point, the papers from the semi-reference set were added to the new set, raising the total number of samples to 137.

#### **B. SELECTION PROCESS RESULTS**

The selection process consists of two main phases, as shown in Figure 3. The inclusion and exclusion criteria established in Section II-E1 were applied during both phases. The results obtained in each defined phase are detailed in the following sections.

#### 1) Phase 1 of the Selection Process

We applied the first phase of the sample selection to the group of candidate papers obtained as the search process's output. A total of 26 duplicates were automatically removed, reducing the candidate set from 137 to 111 articles. After removing the duplicates, we performed a filtering process based on reading the title and the abstract. This filtering allowed the exclusion of 73 articles, resulting in a set of 38 potential papers.

#### 2) Phase 2 of the Selection Process

In this second phase, we reviewed the set of potential papers obtained from Phase 1 by reading the full text of each paper. During this phase, we labeled one paper that had passed the automatic filter in the previous phase as a duplicate. Additionally, 8 articles were rejected after reading the full text. Once again, all articles from the semi-reference set were accepted according to the inclusion criterion IC1. This phase produced a new set of 29 relevant papers as its output.

#### C. EVALUATION PROCESS RESULTS

During the evaluation phase, we applied the form to each paper belonging to the relevant paper set. After applying the questionnaire and obtaining the score for each paper, all articles with a score lower than 7.0 points were discarded. A total of 7 articles were discarded in that way. Among the rejected articles, the lowest score obtained was 3.5, while the remaining articles had scores between 5.0 and 7.0 points. The articles accepted after this stage form the **set of final papers**. This final set consisted of 22 items, with the highest score among the items in the set being 9.5 points.

In this stage, we applied the evaluation process to the semireference set. After this stage of the review, two articles from the semi-reference set ( $SR_3$  and  $SR_8$ ) were discarded for not reaching the minimum expected score, with scores of 5.0 and 3.5, respectively. It is worth noting that the semi-reference article  $SR_3$  corresponds to a literature review. While this article was useful for establishing keywords and constructing search strings related to the research field, it is not relevant for addressing the research questions defined. Discarding this article through the evaluation questionnaire indicates that the relevance criteria were correctly established. Table 7 lists the finally accepted papers. The table also shows the publication date and the paper's score.

Finally, we analyzed the publication trend of the articles after finishing the evaluation process and the subsequent building of the final set of papers. Figure 6 shows a graph reflecting this trend. The graph shows that the highest number of articles focused on explainability techniques for autonomous systems was published in 2021. Although the number of articles decreased significantly in 2022, likely due to the COVID-19 pandemic over the previous two years. The number of publications increased again in 2023, indicating that the study of explainability in such systems remains a topic of high interest for the scientific community.

#### D. INFORMATION EXTRACTION PROCESS RESULTS

This section presents the results obtained in the current literature review. The numerical results related to building the final sample set are shown in the PRISMA diagram (Preferred Reporting Items for Systematic Reviews and Meta-Analysis), which can be found in Figure 7.

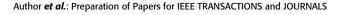
This section also gathers the information extracted from the final article set. The data was collected by applying the extraction questionnaire defined in Section II-G. The extracted data is presented in three different tables. Table 8 contains

# IEEE Access

#### TABLE 7. Items of the final set of papers.

ID	Ref.	Title	Date	Score
$AD_1$	[19]	The Influence of a Robot's Personality	2023	8.0
		on Real-Time Explanations of Its Navi- gation		
$AD_2$	[20]	Communicating Missing Causal Infor-	2023	8.0
		mation to Explain a Robot's Past Behav-		
		ior		
$AD_3$	[21]	The Impact of Route Descriptions on Hu- man Expectations for Robot Navigation	2022	9.0
$AD_4$	[14]	Implementation and Evaluation of Al-	2023	9.5
$m \nu_4$	[17]	gorithms for Realizing ExplainableAu-	2025	1.5
		tonomous Robots		
$AD_5$	[12]	Explaining in Time: Meeting Interac-	2021	7.5
		tive Standards of Explanation forRobotic		
$AD_6$	[22]	Systems Explainable robotic systems:	2021	7.5
1100	[22]	understanding goal-driven actions	2021	1.5
		in areinforcement learning scenario		
$AD_7$	[23]	Explainable autonomous robots in	2023	9.0
		continuous state space based ongraph- structured world model		
$AD_8$	[24]	Explanation Generation for Multi-Modal	2020	7.5
0	(- ')	Multi-Agent Path Finding withOptimal	2020	
		Resource Utilization using Answer Set		
		Programming		
$AD_9$	[25]	The quest of parsimonious XAI: A human-agent architecture forexplanation	2021	7.5
		formulation		
$AD_{10}$	[26]	Online Explanation Generation for Plan-	2020	8.0
		ning Tasks in Human-Robot Teaming		
$AD_{11}$	[27]	Answer me this: Constructing Disam-	2021	8.0
		biguation Queries for Explanation Gen- eration in Robotics		
$AD_{12}$	[8]	Using Large Language Models for Inter-	2023	8.0
11012	[0]	preting Autonomous Robots Behaviors	2025	0.0
$AD_{13}$	[28]	Behavior Explanation as Intention Sig-	2018	8.5
		naling in Human-Robot Teaming		
$AD_{14}$	[9]	Building the Foundation of Robot Expla- nation Generation Using Behavior Trees	2021	8.0
$AD_{15}$	[29]	Introspection-based Explainable Rein-	2022	7.5
10	(-/)	forcement Learning in Episodic and		
		Non-episodic Scenarios		
$AD_{16}$	[30]	Joint Mind Modeling for Explanation	2020	8.5
		Generation in Complex Human-Robot Collaborative Tasks		
$AD_{17}$	[31]	Towards Providing Explanations for	2021	9.0
11017	[31]	Robot Motion Planning	2021	1.0
$AD_{18}$	[32]	Towards transparent robotic planning via	2020	8.0
		contrastive explanations		
$AD_{19}$	[33]	Knowledge representation for explain-	2021	7.5
		ability in collaborative robotics and adap- tation		
$AD_{20}$	[34]	Explaining Path Plan Optimality: Fast	2021	9.0
20		Explanation Methods for Navigation		
		Meshes Using Full and Incremental In-		
4.D	[11]	verse Optimization	2022	0.0
$AD_{21}$	[11]	Visuo-Textual Explanations of a Robot's Navigational Choices	2023	8.0
$AD_{22}$	[13]	Accountability and Explainability in	2023	7.5
	[13]	Robotics: A Proof of Concept for ROS	2025	
		2-And Nav2-Based Mobile Robots		

general information related to the scope and experimentation of the analyzed studies. It is important to note that one of the 22 papers focuses its research on two application domains simultaneously: service robotics and industrial robotics. Secondly, Table 9 presents a series of boolean data regarding the use of explanations in the studies reviewed. Finally, Table 10



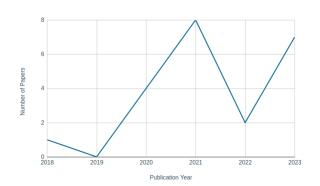


FIGURE 6. Number of relevant papers per year.

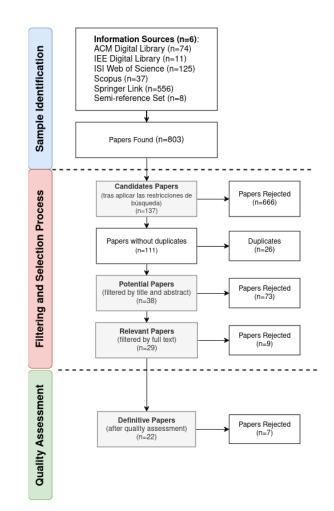


FIGURE 7. PRISMA diagram for the identification, selection, and quality evaluation processes.

presents information related to the methods proposed in the different studies. The table includes the method proposed by the authors, the type of explanation generated, and the format in which the explanation is presented.

TABLE 8. Data related to the nature of the research conduc	ted in each
selected article.	

ID	Application	Environment	Robot's Skills	
	Domain			
$AD_1$	Social Robotics	Simulation	Navigation	
$AD_2$	Industrial	Real World	Manipulation, Navigation	
	Robotics			
$AD_3$	Not Defined	Simulation	Navigation	
$AD_4$	Social Robotics	Simulation	Decision-making	
$AD_5$	Social Robotics	Simulation	Manipulation, Navigation	
$AD_6$	Social Robotics	Both	Manipulation, Navigation,	
			Perception	
$AD_7$	Not Defined	Simulation	Navigation, Decision-	
			making	
$AD_8$	Industrial	Simulation	Decision-making	
	Robotics			
$AD_9$	Services Robotics	Simulation	Navigation	
$AD_{10}$	Space Robotics	Simulation	Decision-making	
$AD_{11}$	Social Robotics	Simulation	Manipulation, Perception	
$AD_{12}$	Social Robotics	Real World	Perception, Navigation,	
			Manipulation, Decision-	
			making, Interaction	
$AD_{13}$	Social Robotics	Simulation	Navigation	
$AD_{14}$	Industrial and Ser-	Simulation	Manipulation, Navigation	
	vices Robotics			
$AD_{15}$	Services Robotics	Simulation	Navigation	
$AD_{16}$	Social Robotics	Simulation	Manipulation, Navigation	
$AD_{17}$	Social Robotics	Simulation	Navigation, Decision-	
			making	
$AD_{18}$	Not Defined	Simulation	Decision-making	
$AD_{19}$	Social Robotics	Real World	Manipulation	
$AD_{20}$	Not Defined	Simulation	Navigation, Decision-	
			making	
$AD_{21}$	Social Robotics	Simulation	Navigation	
$AD_{22}$	Social Robotics	Simulation	Navigation	

#### **IV. DISCUSSION**

This section analyzes the results presented in Section III. The data obtained and gathered in previous tables are presented here in different charts to make it easier to analyze how often the data of interest appear in the final set of analyzed articles.

First, we will focus the analysis on the general approach of the studies considered. There is a clear trend in both the application domain of the experiments and the environments used. Figure 8 shows a bar chart that presents the number of papers that focus on each defined domain<sup>5</sup>. Results show that social robotics emerges as the most popular field in explainability research. This is an expected result, given the impact of explainability on HRI, a concept closely related to social robotics.

On the other hand, only one article addressed explainability applied to rovers and their use in the space domain. The second-largest group of papers is labeled "Not Defined"; the total number of articles that did not focus their experimentation on a specific domain amounts to four, well below the results obtained for social robotics.

Regarding the environment used for experimentation, we have found that simulations are much more commonly used than physical robots, as shown in the pie chart in Figure 9.

TABLE 9. Answers to questions about the methods of explanation
proposed in the articles analyzed.

ID	Do the authors ask	Does the system	Do the authors pro-
	questions to the sys-	provide real- time	pose a method for the
	tem?	explanations?	evaluation of explana-
		-	tions?
$AD_1$	False	True	False
$AD_2$	False	False	True
$AD_3$	False	False	True
$AD_4$	True	False	True
$AD_5$	True	True	False
$AD_6$	True	True	False
$AD_7$	True	False	True
$AD_8$	True	False	False
$AD_9$	True	True	True
$AD_{10}$	False	True	True
$AD_{11}$	True	True	False
$AD_{12}$	True	False	False
$AD_{13}$	True	True	True
$AD_{14}$	True	True	False
$AD_{15}$	True	False	False
$AD_{16}$	False	False	True
$AD_{17}$	True	True	True
$AD_{18}$	False	False	True
$AD_{19}$	True	True	False
$AD_{20}$	True	False	True
$AD_{21}$	True	True	False
$AD_{22}$	True	False	False

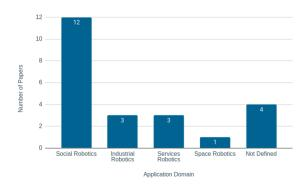


FIGURE 8. Frequency of the different application domains throughout the analyzed articles.

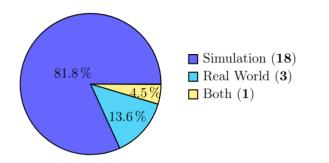
Space and hardware limitations may contribute to the popularity of simulators. It is also important to consider that the date of the papers reviewed coincides with the COVID-19 pandemic, an event that may have impacted the use of simulators due to the in-person restrictions imposed by the pandemic.

The experimentation conducted in the reviewed articles was limited to a predefined set of robot skills. Giving selfexplanation capabilities to an autonomous system is a complex challenge. To address this issue, we restrict the problem to a few skills to simplify the method's analysis. Figure 10 shows the frequency of the five groups that classify the different robot skills.

Results show that Navigation is the most frequently used skill group in explainability experiments. Navigation is a necessary skill for addressing a wide range of tasks in robotics, so it is expected that this skill will be used in various ap-

<sup>&</sup>lt;sup>5</sup>Although a total of 22 articles were analyzed, the number of domains shown in the figure is 23 because one article conducted experiments in two different application domains.

# IEEE Access



**FIGURE 9.** Distribution of the common environments used for the experimentation carried out in the analyzed papers.

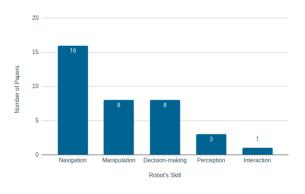


FIGURE 10. Frequency of skills along the papers analyzed.

plication domains. Another reason for the large number of articles focused on this skill is the existence of many use cases where the application of explanation generation methods is of great interest. Some examples of these use cases are route replanning, person tracking, collision management, etc.

On the other hand, although still much lower than Navigation, Manipulation and Decision-making skills also have a significant presence. It can be concluded that there is a strong relationship between the application domain and the skills involved in the experimentation, as Navigation, Manipulation, and Planning (included in the Decision-making group) are important in both industrial and service/social robotics. Additionally, exploring explainability from planners or Decisionmaking approaches also seems promising. Focusing explainability on the robot's Decision-making process may allow studying its behavior at a higher level of abstraction, directly analyzing the sequence of actions or tasks the robot performs during the execution of its behavior.

It is important to mention that during the analysis of the frequency of occurrence of different skills, it was identified several times that a single article conducts experimentation involving more than one skill. This is why the total frequency count reaches 36 mentions, even though the set of articles studied consists of only 22 samples.

Regarding the analysis of the methods proposed in the literature, we constructed a general overview of the trends followed by the reviewed research. To do this, we defined three

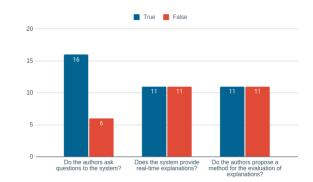


FIGURE 11. Trends of different approaches of explainability systems.

questions with True or False answers during the information extraction process. The papers analyzed had to give responses to each of these questions. The results are presented in Figure 11. After analyzing these results, we can conclude that most papers propose generating explanations as a response to a user question asked to the autonomous system or to the framework responsible for providing explainability to the robot. That is, the user's question triggers and guides the generation of the explanation. Only 6 of the 22 articles do not use this questionbased approach.

There is no clear trend regarding real-time explanation generation, with half of the articles generating this type of explanation. However, we can establish a relationship between real-time explanations and the type of explanation. In general, causal explanations that aim to identify the origin of a specific behavior are provided once that behavior has concluded. On the other hand, of the 11 articles that do not provide real-time explanations, 4 papers offer explanations before the behavior occurs. The goal of these methods is to predict the robot's behavior, as well as the user's expectations about that behavior.

Once the explanation is generated, it is important to assess its validity for the user. The data analysis indicates that only half of the articles propose a method for evaluating the explanations. The trend among evaluation methods involves defining metrics and conducting user studies. Some of the most commonly used metrics are listed below:

- Metrics to measure user satisfaction: Credibility, brevity, understandability, reliability, overwhelming and predictability.
- Metrics to measure explanation generation: Response time, number of words per explanation, number of visual objects per explanation...
- Metrics to measure the adequacy of the explanation: Accuracy, similarity, effectiveness, efficiency.

One of the goals that motivates this literature review is to understand the nature of the explanations provided by the different proposed methods. Figure 12 shows the frequency of the different explanations found in the reviewed literature. The figure links the type of the explanation with its format.

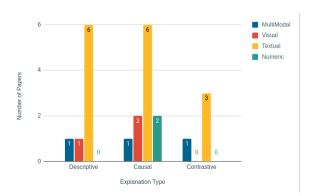


FIGURE 12. Relationship between type and format of explanation, and frequency of appearance throughout the articles analyzed.

The graph reveals a higher popularity of text-based explanations, which are closely associated with descriptive explanations. Nearly all the explanations analyzed are presented in a textual format. Causal explanations are the second most popular type of explanation. However, for this category, the format used to present the explanation is more varied. Finally, the results for contrastive explanations, which involve comparing two situations, indicate that they are typically presented in text format. Although visual and numerical formats can be used for this type of explanation, these explanations do not seem to rely on a single format but rather a combination of several, in which case they are classified as a multi-modal format.

Finally, the methods proposed in the reviewed literature will be discussed. Each article studied proposes a method, framework, or algorithm for generating explanations. These methods were previously listed in Table 10. Since these explanation-generation mechanisms are not standardized, we have synthesized the information to highlight common ideas and approaches for designing explanation-generation systems. These proposals are discussed below:

- **Probability-based methods** that typically use Q-values to estimate the likelihood of successfully achieving a goal. A decision is made based on the probability of success, so a higher probability represents the cause of the behavior.
- Methods based on the analysis of internal data of the system. That data is extracted from the "logs", the "behavior trees", and the map...
- **Data inference methods** that use algorithms and techniques to calculate new values from the system's internal data. Then, the method uses the inferred values to construct explanations.
- Model Reconciliation methods that aim to study the differences between the robot's model and the model estimated by the human. Understanding these differences makes it possible to generate explanations that aim to enhance mutual understanding between humans and robots.
- · Knowledge analysis methods that generate explana-

tions by examining the system's knowledge bases and ontologies.

• Methods that analyze changes in intentions and beliefs. These methods generate explanations about the system's decision-making process.

It is important to mention that the methods presented here do not represent the entirety of the literature. This study aims to highlight the main trends by analyzing a defined set of articles. Numerous methods and proposals cannot be clearly and precisely assigned to a specific group. For example, the paper  $AD_2$  proposes a system to replay the robot's behavior and presents this replay as an explanation. Another example is the work presented in [35], which was not included in the literature review but is worth mentioning. In this work, the robot's verbalization is used to improve understanding between the machine and the human. Based on the analysis, we can affirm that the proposed methods are intrinsically linked to the conception of the explanation concept, which highlights the importance of establishing standardized concepts and definitions.

#### **V. CONCLUSION**

We conduct a systematic literature review to identify and analyze different methods proposed to equip autonomous systems with self-explanatory capabilities. The study involved a search phase, sample selection, and quality assessment, followed by a data extraction process. From an initial set of 803 samples, the filtering phases resulted in a final set of 22 articles. These were analyzed to provide an overview of recent trends in the explainability field, with a technical focus emphasizing experimentation. The analysis performed, and the results obtained allow us to answer the research question defined during the planning of this study.

#### a: **RQ1** In the field of robotics in general, and HRI specifically, what methods are proposed in the literature for generating explanations?

There is a wide range of methods and techniques for generating explanations. However, some of the most commonly used methods in the literature analyze the system's internal data and generate explanations based on the study of the system's model. On the other hand, a common method to address explanation generation is the dialog-based system, where the explanation is presented as an answer to a "Why" type question.

# *b*: **SQ1** What is the most commonly used format and type of explanation in the literature?

Causal and descriptive explanations have proven to be more common than contrastive explanations. On the other hand, regardless of the type of explanation, the most commonly used format for providing explanations is text-based.

# *c:* SQ2 In which domains is explainability being applied? Which robot skill is most frequently explained?

Explainability has shown a greater impact and increased interest from the research community in the social robotics domain. Regarding the robot's capabilities, the experimentation conducted in the studied articles tends to focus on navigation tasks.

# *d:* **SQ3** Are there standardized methods for evaluating the quality of explanations generated by an autonomous system?

Although there are methods that evaluate the explanations generated by the proposed approaches, half of the analyzed articles do not assess their quality. That result shows a lack of a common methodology that defines the necessary methods and metrics for evaluating an explanation.

In summary, this literature review has highlighted the complexity and breadth of the concept of explainability in the robotics field. Based on the results obtained, the following conclusions have been drawn:

- Lack of agreement or standardization of the concept of explanation and the need to establish a classification of explanations.
- There is a need to establish a methodology and techniques or mechanisms to evaluate a generated explanation accurately. In other words, it should be possible to determine how adequate an explanation an autonomous system provides is.
- The diversity along the explanation generation methods studied reveals a range of promising approaches. However, it is still possible to improve and achieve the proposed goals within the field of explainability.

# **APPENDIX A SEARCH STRINGS**

This appendix includes the search strings that were constructed from the initial search string to address the needs of the different information sources used.

## a: Search String 2 (ACM)

[[[Title: "xar"] OR [Title: "explainable autonomous robots"] OR [Title: "explainable autonomous robot"] OR [Title: "explainability"] OR [Title: "explaining"]] AND [[Title: "humanrobot"] OR [Title: "hri"] OR [Title: "social robot"] OR [Title: "robots"] OR [Title: "robot"] OR [Title: "robotics"]]] OR [[[Abstract: "xar"] OR [Abstract: "explainable autonomous robots"] OR [Abstract: "explainable autonomous robot"] OR [Abstract: "explainability"] OR [Abstract: "explaining"]] AND [[Abstract: "human-robot"] OR [Abstract: "hri"] OR [Abstract: "social robot"] OR [Abstract: "robots"] OR [Abstract: "robot"] OR [Abstract: "robotics"]]] OR [[Keywords: "xar"] OR [Keywords: "explainable autonomous robots"] cial robot"] OR [Keywords: "robots"] OR [Keywords: "robot"] OR [Keywords: "robotics"]]]

# b: Search String 3 (IEEE)

(((("Publication Title": "XAR" OR "explainable autonomous robot\*"OR "explainability" OR "interpretability" OR "explainable") AND ("human-robot" OR "HRI" OR "social robot" OR "robot\*") AND ("providing explanation" OR "explanation generation" OR "generate explanations" OR "answering questions")) OR (("Abstract": "XAR" OR "explainable autonomous robot\*"OR "explainability" OR "interpretability" OR "explainable") AND ("human-robot" OR "HRI" OR "social robot" OR "robot\*") AND ("providing explanation" OR "explanation generation" OR "generate explanations" OR "answering questions")) OR (("Author Keywords": "XAR" OR "explainable autonomous robot\*"OR "explainability" OR "interpretability" OR "explainable") AND ("human-robot" OR "HRI" OR "social robot" OR "robot\*") AND ("providing explanation" OR "explanation generation" OR "generate explanations" OR "answering questions"))))

## c: Search String 4 (Scopus)

("XAR" OR "explainable autonomous robots" OR "explainable autonomous robot" OR "explainability" OR "explaining" OR "interpretability" OR "explainable" ) AND ( "humanrobot" OR "HRI" OR "social robot" OR "robots" OR "robot" OR "robotic" OR "robotics" ) AND ( "providing explanation" OR "explanation generation" OR "generate explanations" OR "answering questions" )

## d: Search String 5 (Springer Link)

("explainability" OR "explainable" OR "interpretability") AND ("XAR" OR "explainable autonomous robots" OR "explainable autonomous robot (XAR)" OR "autonomous robot") AND ("human-robot" OR "HRI" OR "social robot" OR "robots" Or "robotics" OR "robot") AND ("algorithm" OR "framework" OR "system") AND ("providing explanation" OR "explanation generation" OR "generate explanations" OR "answering questions")

## ACKNOWLEDGMENT

This research has been partially funded by the Recovery, Transformation, and Resilience Plan, financed by the European Union (Next Generation) thanks to the TESCAC project (Traceability and Explainability in Autonomous Systems for improved Cybersecurity) granted by INCIBE to the University of León, and by grant PID2021-126592OB-C21 funded by MCIN/AEI/10.13039/501100011033 ED-MAR (Explainable Decision Making in Autonomous Robots) project, PID2021-126592OB-C21 funded by MCIN/AEI/10.13039/501100011033 and by ERDF "A way of making Europe". David Sobrín-Hidalgo thanks the University of León for funding his doctoral studies.

#### REFERENCES

- T. Sakai and T. Nagai, "Explainable autonomous robots: a survey and perspective," Advanced Robotics, vol. 36, no. 5-6, pp. 219–238, 2022.
   [Online]. Available: https://doi.org/10.1080/01691864.2022.2029720
- [2] S. Kumar, S. Sarraf, A. K. Kar, and P. V. Ilavarasan, "A study of explainable artificial intelligence: A systematic literature review of the applications," *IoT, Big Data and AI for Improving Quality of Everyday Life: Present and Future Challenges: IOT, Data Science and Artificial Intelligence Technologies*, pp. 243–259, 2023.
- [3] G. Vilone and L. Longo, "Explainable artificial intelligence: a systematic review," arXiv preprint arXiv:2006.00093, 2020.
- [4] S. Wallkötter, S. Tulli, G. Castellano, A. Paiva, and M. Chetouani, "Explainable embodied agents through social cues: a review," ACM Transactions on Human-Robot Interaction (THRI), vol. 10, no. 3, pp. 1–24, 2021.
- [5] S. Anjomshoae, A. Najjar, D. Calvaresi, and K. Främling, "Explainable agents and robots: Results from a systematic literature review," in 18th International Conference on Autonomous Agents and Multiagent Systems (AAMAS 2019), Montreal, Canada, May 13–17, 2019. International Foundation for Autonomous Agents and Multiagent Systems, 2019, pp. 1078–1088.
- [6] D. Moher, A. Liberati, J. Tetzlaff, and D. G. Altman, "Preferred reporting items for systematic reviews and meta-analyses: The PRISMA statement," *International Journal of Surgery*, vol. 8, no. 5, pp. 336– 341, 2010. [Online]. Available: https://linkinghub.elsevier.com/retrieve/ pii/S1743919110000403
- [7] B. A. Kitchenham, D. Budgen, and P. Brereton, *Evidence-Based Software Engineering and Systematic Reviews*, 0th ed. Chapman and Hall/CRC, Nov. 2015. [Online]. Available: https://www.taylorfrancis.com/books/9781482228663
- [8] M. A. González-Santamarta, L. Fernández-Becerra, D. Sobrín-Hidalgo, A. M. Guerrero-Higueras, I. González, and F. J. R. Lera, Using Large Language Models for Interpreting Autonomous Robots Behaviors. Springer Nature Switzerland, 2023, p. 533–544. [Online]. Available: http://dx.doi.org/10.1007/978-3-031-40725-3\_45
- [9] Z. Han, D. Giger, J. Allspaw, M. S. Lee, H. Admoni, and H. A. Yanco, "Building the Foundation of Robot Explanation Generation Using Behavior Trees," *ACM Transactions on Human-Robot Interaction*, vol. 10, no. 3, pp. 26:1–26:31, Jul. 2021. [Online]. Available: https: //dl.acm.org/doi/10.1145/3457185
- [10] T. Sakai and T. Nagai, "Explainable autonomous robots: a survey and perspective," Advanced Robotics, vol. 36, no. 5-6, pp. 219–238, Mar. 2022. [Online]. Available: https://www.tandfonline.com/doi/full/10.1080/ 01691864.2022.2029720
- [11] A. Halilovic and F. Lindner, "Visuo-textual explanations of a robot's navigational choices," in *Companion of the 2023 ACM/IEEE International Conference on Human-Robot Interaction*, 2023, pp. 531–535.
- [12] T. Arnold, D. Kasenberg, and M. Scheutz, "Explaining in time: Meeting interactive standards of explanation for robotic systems," J. *Hum.-Robot Interact.*, vol. 10, no. 3, jul 2021. [Online]. Available: https://doi.org/10.1145/3457183
- [13] L. Fernández-Becerra, M. A. González-Santamarta, D. Sobrín-Hidalgo, Á. M. Guerrero-Higueras, F. J. R. Lera, and V. M. Olivera, "Accountability and explainability in robotics: A proof of concept for ros 2-and nav2-based mobile robots," in *Computational Intelligence in Security for Information Systems Conference*. Springer, 2023, pp. 3–13.
- [14] T. Sakai, T. Nagai, and K. Abe, "Implementation and Evaluation of Algorithms for Realizing Explainable Autonomous Robots," *IEEE Access*, pp. 1–1, 2023. [Online]. Available: https://ieeexplore.ieee.org/ document/10210548/
- [15] R. Borgo, M. Cashmore, and D. Magazzeni, "Towards Providing Explanations for AI Planner Decisions," 2018. [Online]. Available: https://arxiv.org/abs/1810.06338
- [16] C. Schardt, M. B. Adams, T. Owens, S. Keitz, and P. Fontelo, "Utilization of the PICO framework to improve searching PubMed for clinical questions," *BMC Medical Informatics and Decision Making*, vol. 7, no. 1, p. 16, Dec. 2007. [Online]. Available: https://bmcmedinformdecismak. biomedcentral.com/articles/10.1186/1472-6947-7-16
- [17] H. Zhang, M. A. Babar, and P. Tell, "Identifying relevant studies in software engineering," *Information and Software Technology*, vol. 53, no. 6, pp. 625–637, Jun. 2011. [Online]. Available: https://linkinghub. elsevier.com/retrieve/pii/S0950584910002260
- [18] T. Dybå and T. Dingsøyr, "Strength of evidence in systematic reviews in software engineering," in *Proceedings of the Second ACM-IEEE International Symposium on Empirical Software Engineering and*

*Measurement*, ser. ESEM '08. New York, NY, USA: Association for Computing Machinery, 2008, p. 178–187. [Online]. Available: https://doi.org/10.1145/1414004.1414034

- [19] A. Halilovic and S. Krivic, "The influence of a robot's personality on realtime explanations of its navigation," in *International Conference on Social Robotics*. Springer, 2023, pp. 133–147.
- [20] Z. Han and H. Yanco, "Communicating missing causal information to explain a robot's past behavior," ACM Transactions on Human-Robot Interaction, vol. 12, no. 1, pp. 1–45, 2023.
- [21] S. Rosenthal, P. Vichivanives, and E. Carter, "The impact of route descriptions on human expectations for robot navigation," ACM Transactions on Human-Robot Interaction (THRI), vol. 11, no. 4, pp. 1–19, 2022.
- [22] F. Cruz, R. Dazeley, P. Vamplew, and I. Moreira, "Explainable robotic systems: Understanding goal-driven actions in a reinforcement learning scenario," *Neural Computing and Applications*, vol. 35, no. 25, pp. 18113– 18130, 2023.
- [23] S. Hu and T. Nagai, "Explainable autonomous robots in continuous state space based on graph-structured world model," *Advanced Robotics*, vol. 37, no. 16, pp. 1025–1041, 2023.
- [24] A. BOGATARKAN and E. ERDEM, "Explanation generation for multimodal multi-agent path finding with optimal resource utilization using answer set programming," *Theory and Practice of Logic Programming*, vol. 20, no. 6, p. 974–989, 2020.
- [25] Y. Mualla, I. Tchappi, T. Kampik, A. Najjar, D. Calvaresi, A. Abbas-Turki, S. Galland, and C. Nicolle, "The quest of parsimonious xai: A human-agent architecture for explanation formulation," *Artificial intelligence*, vol. 302, p. 103573, 2022.
- [26] M. Zakershahrak, Z. Gong, N. Sadassivam, and Y. Zhang, "Online explanation generation for planning tasks in human-robot teaming," in 2020 IEEE/RSJ International Conference on Intelligent Robots and Systems (IROS). IEEE, 2020, pp. 6304–6310.
- [27] T. Mota and M. Sridharan, "Answer me this: constructing disambiguation queries for explanation generation in robotics," in 2021 IEEE International Conference on Development and Learning (ICDL). IEEE, 2021, pp. 1–8.
- [28] Z. Gong and Y. Zhang, "Behavior explanation as intention signaling in human-robot teaming," in 2018 27th IEEE International Symposium on Robot and Human Interactive Communication (RO-MAN). IEEE, 2018, pp. 1005–1011.
- [29] N. Schroeter, F. Cruz, and S. Wermter, "Introspection-based explainable reinforcement learning in episodic and non-episodic scenarios," 2022. [Online]. Available: https://arxiv.org/abs/2211.12930
- [30] X. Gao, R. Gong, Y. Zhao, S. Wang, T. Shu, and S.-C. Zhu, "Joint mind modeling for explanation generation in complex human-robot collaborative tasks," in 2020 29th IEEE international conference on robot and human interactive communication (RO-MAN). IEEE, 2020, pp. 1119–1126.
- [31] M. Brandao, G. Canal, S. Krivić, and D. Magazzeni, "Towards providing explanations for robot motion planning," in 2021 IEEE International Conference on Robotics and Automation (ICRA). IEEE, 2021, pp. 3927– 3933.
- [32] S. Chen, K. Boggess, and L. Feng, "Towards transparent robotic planning via contrastive explanations," in 2020 IEEE/RSJ International Conference on Intelligent Robots and Systems (IROS). IEEE, 2020, pp. 6593–6598.
- [33] A. Olivares-Alarcos, S. Foix, and G. Alenyà, "Knowledge representation for explainability in collaborative robotics and adaptation," 2021.
- [34] M. Brandao, A. Coles, and D. Magazzeni, "Explaining path plan optimality: Fast explanation methods for navigation meshes using full and incremental inverse optimization," in *Proceedings of the International Conference on Automated Planning and Scheduling*, vol. 31, 2021, pp. 56– 64.
- [35] S. Rosenthal, S. P. Selvaraj, and M. M. Veloso, "Verbalization: Narration of autonomous robot experience." in *IJCAI*, vol. 16, 2016, pp. 862–868.



**DAVID SOBRÍN-HIDALGO** received the B.S. degree in computer engineering from the University of León (Spain) in 2018, and the M.S. degree in cybersecurity research from the same institution in 2020. During his master's studies, he completed an external internship in 2020 with the Robotics Group of the University of Leon. His research interests include working with robotic systems and Large Language Models (LLMs).

In 2022, he began his Ph.D. studies in the Production and Computing Engineering program at the University of León, where he is a member of the Robotics Group. His doctoral research focuses on explainability and cybersecurity in robotics. Since beginning his Ph.D. studies, he has participated in several research projects and contributed to multiple scientific publications in his field.



**ÁNGEL M. GUERRERO-HIGUERAS** Ángel Manuel Guerrero-Higueras, an IT engineer, has over two decades of experience in both the private sector (at leading companies such as Telefónica and Indra) and academia. He holds a PhD from the University of León, where he is currently a Professor, specializing in cybersecurity and robotics. As a researcher in the Atmospheric Physics Group (from 2011 to 2013) and in the Institute of Applied Sciences for Cybersecurity (from 2016 to 2018),

he has supervised 5 PhD theses and published more than 80 works. He is currently an active member of the Robotics Group at the University of León.



**VICENTE MATELLÁN-OLIVERA** Dr. Vicente Matellán Olivera got his PhD in Computer Science from the Technical University of Madrid in 1993. He was Assistant Professor at Universidad Carlos III de Madrid (Spain) (1993-1999). Associate Professor at Universidad Rey Juan Carlos (Spain) from 1999-2008. In 2008 he joined Universidad de León (León), where he still serves as Full Professor in the Mechanical, Computer and Aerospace Engineering Department. His main research interests

have to do with robotics, artificial intelligence, and cybersecurity areas where he has made more than 250 contributions in journals, books, and conferences.

...

 TABLE 10. Data on the methods of explanation proposed in the articles analyzed.

ID	Mathead Description	Employed	E
ID	Method Description	Explanation	Explanation
4.D.	HiXRoN, a framework for generat-	Type Descriptive	Format
$AD_1$	ing explanations in Navigation tasks,	Descriptive	Multimodal
	based on environment ontologies and		
	events that occur during the behavior		
10-	Replay-Project-Say, a method that re-	Causal	Visual
$AD_2$	plays the robot's behavior to help the	Causai	visual
	user to understand what occurred		
$AD_3$	Algorithm based in path and map	Descriptive	Textual
$AD_3$	analysis	Descriptive	Textual
$AD_4$	Algorithm based on the comparison	Causal	Visual
$AD_4$	between robot's world model and	Causai	visual
	user's estimated world model		
$AD_5$	Algorithm based on VEL (Violation	Descriptive	Textual
112.5	Enumeration Language) of temporal	Descriptive	Textual
	logic		
$AD_6$	A method based on analyzing	Descriptive	Textual
	the probability of achieving a	Desemptive	Tentual
	goal using Q-Values. It includes		
	three approaches: Memory-based		
	explainable RL, Learning-based, and		
	Introspection-based.		
$AD_7$	Explanation framework based on	Descriptive	Visual
	graph-structured world model	-	
$AD_8$	Query-based explanation generator	Descriptive	Textual
	algorithm using weighted weak con-	_	
	straints		
$AD_9$	HAExA, explainability architecture	Contrastive	Textual
	for autonomous robots based on be-		
	liefs and intention changes		
$AD_{10}$	Online Explanation Generation	Causal	Numeric
	(OEG) - as Model Reconciliation.		
	Comparison between robot's model		
10	and human's model An architecture that traces the evo-	Decemintive	Textual
$AD_{11}$	lution of beliefs and aims to reduce	Descriptive	Textual
	ambiguity in human queries		
$AD_{12}$	Analysis of ROS logs through LLMs	Descriptive	Textual
$AD_{13}$	Intention signaling through robot's	Descriptive	Textual
110 13	plan analysis	Descriptive	Textual
$AD_{14}$	Utilization of BTs to explore the	Causal	Textual
	robot's behavior		
$AD_{15}$	Introspection-based approach using	Causal	Numeric
	QValues		
$AD_{16}$	Framework based on the human's	Causal	Textual
	mental model inference from the		
	robot's model		
$AD_{17}$	Two methods to explain planning: one	Contrastive	Textual
	based on optimization and the other		
	based on sampling		
$AD_{18}$	Explanation of planning from Markov	Contrastive	Textual
	Decision Process (MDP)		
$AD_{19}$	ARE-OCRA explanation generation	Causal	Textual
	algorithm. Provides answers to user		
	questions using a knowledge base		
4.0	built with ontologies		N 10 11
$AD_{20}$	Method that generates explanations	Contrastive	Multimodal
	from changes in a navmesh graph, the		
	objective is to know the most optimal path		
$AD_{21}$	Combination of LIME, Qualitative	Causal	Multimodal
AD21	Spatial Reasoning (QSR), and ontolo-	Causai	
	gies		
$AD_{22}$	ROS Logs analysis	Causal	Textual
22		Juanu	10