A New Bite Into Dark Matter with the SNSPD-Based QROCODILE Experiment

Laura Baudis,¹ Alexander Bismark,¹ Noah Brugger,¹ Chiara Capelli,¹ Ilya Charaev,¹
Jose Cuenca García,¹ Guy Daniel Hadas,² Yonit Hochberg,^{2,3} Judith K. Hohmann,⁴
Alexander Kavner,¹ Christian Koos,⁴ Artem Kuzmin,⁴ Benjamin V. Lehmann,⁵ Severin
Nägeli,¹ Titus Neupert,¹ Bjoern Penning,¹ Diego Ramírez García,¹ and Andreas Schilling¹

¹Department of Physics, University of Zürich, Winterthurerstrasse 190, CH-8057 Zürich, Switzerland

²Racah Institute of Physics, Hebrew University of Jerusalem, Jerusalem 91904, Israel

³Laboratory for Elementary Particle Physics, Cornell University, Ithaca, NY 14853, USA

⁴Karlsruhe Institute of Technology, Engesserstrasse 5, 76131 Karlsruhe, Germany

⁵Center for Theoretical Physics, Massachusetts Institute of Technology, Cambridge, MA 02139, USA

(Dated: December 24, 2024)

We present the first results from the Quantum Resolution-Optimized Cryogenic Observatory for Dark matter Incident at Low Energy (QROCODILE). The QROCODILE experiment uses a microwire-based superconducting nanowire single-photon detector (SNSPD) as a target and sensor for dark matter scattering and absorption, and is sensitive to energy deposits as low as 0.11 eV. We introduce the experimental configuration and report new world-leading constraints on the interactions of sub-MeV dark matter particles with masses as low as 30 keV. The thin-layer geometry of the system provides anisotropy in the interaction rate, enabling directional sensitivity. In addition, we leverage the coupling between phonons and quasiparticles in the detector to simultaneously constrain interactions with both electrons and nucleons. We discuss the potential for improvements to both the energy threshold and effective volume of the experiment in the coming years.

INTRODUCTION

Laboratory searches for dark matter (DM) particles have played a key role in constraining DM candidates at the weak scale [1-7]. More recently, direct detection experiments have begun to probe a new frontier: light DM, with mass well below the weak scale [8–26]. DM interactions are relatively unconstrained at masses between the keV and GeV scales, and many new experiments have been devised to search for DM in this regime [13, 15, 24, 27, 28]. Direct detection for DM masses below ~1 GeV faces considerable challenges. Such DM particles are lighter than atomic nuclei, limiting the energy that can be transferred in a free elastic scattering process with nuclear targets. Further, since the typical velocity of DM in the Solar neighborhood is of order $10^{-3}c$, the maximum kinetic energy that can be transferred into the experiment is of order $10^{-6}m_{\rm DM}$. For sub-MeV DM, this requires experimental thresholds below the eV scale, meaning that processes such as ionization are not viable channels for DM detection. Moreover, in this regime, the condensed matter physics of the target becomes important to the DM interaction rate and must be taken into account (for a recent review, see Ref. [29].)

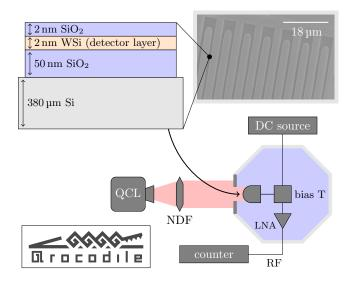
These challenges have motivated a new generation of direct detection experiments using quantum sensor technologies to achieve extremely low thresholds. In turn, these experiments have spawned a growing literature on the response of target systems to DM interactions [10, 30–33]. These two components have already been combined in several proof-of-principle experiments based on superconducting sensors, notably kinetic inductance detectors (KIDs) [28], transition-edge sen-

sors (TESs) [34], and superconducting nanowire single-photon detectors (SNSPDs) [13, 15]. These experiments have demonstrated that low background rates can be achieved with energy thresholds low enough to probe new DM parameter space. The future of light DM detection requires us to extend these capabilities to larger exposures and lower energy thresholds.

In this work, we take a significant step in probing unconstrained DM parameter space with low-threshold quantum sensors. We introduce a new light DM detection experiment, the Quantum Resolution-Optimized Cryogenic Observatory for Dark matter Incident at Low Energy (QROCODILE). The QROCODILE experiment is based on a microwire-based SNSPD used simultaneously as the target and sensor for DM detection. Our detector has a threshold of 0.11 eV, corresponding to 11 µm photons. We report the first constraints on light DM with this new instrument, placing world-leading limits on sub-MeV DM.

Due to its thin-layer geometry, the QROCODILE sensor is inherently sensitive to the direction of the incoming DM, given sufficiently many signal events. This is crucial for rejecting background and establishing the origin of a putative signal. Moreover, QROCODILE is also the first experiment to use a superconducting sensor to simultaneously probe the interactions of light DM with both electrons and nucleons. This experiment not only

 $^{^1}$ The QROCODILE experiment was formerly known as the $Quantum\ sensoR\ cryOgeniC\ search\ fOr\ Dark\ matter\ In\ Light\ mass\ rangE\ (QROCODILE),$ but was upgraded in mid-2024 to use optimized capitalization.



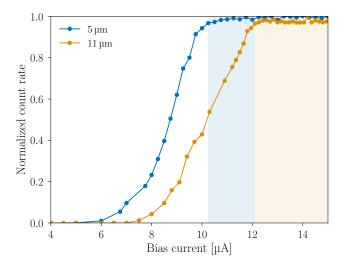


FIG. 1. **The QROCODILE experiment.** Left: Experimental setup: The detector is mounted into an oxygen-free copper sample holder aligned with the light beam of the quantum-cascade laser (QCL). The initial power of the QCL is significantly reduced by the neutral density filter (NDF). The detector is biased via a high-precision and low-noise DC source. A bias T splits the DC and RF signals from the detector. The RF signal is then amplified with a low-noise amplifier (LNA) to readout via the pulse counter. *Inset:* Schematic description of the detector stack. The SEM image represents the meander-shaped SNSPD, with a scale bar of 18 μm. *Right:* Normalized count rate as a function of the bias current applied to our SNSPD detector under irradiation with 5 μm and 11 μm wavelength photons.

sets leading bounds on DM interactions, but also paves the way for the next generation of quantum sensor—based experiments for DM searches.

QROCODILE ANATOMY

The QROCODILE experiment consists of a microwire WSi SNSPD placed on a $\rm Si/SiO_2$ substrate. The SNSPD functions as both the sensor and the primary target for DM interactions. In principle, the detector is also sensitive to DM interactions in the substrate, but we conservatively do not include these interactions in our analysis. We now detail the design of the experiment, the calibration process, and our science run.

Experimental configuration

SNSPDs exhibit dramatic sensitivity to mid-infrared photons, with wavelengths as long as 43 meV [35], and high detection efficiency of up to 98% [36]. Currently, a central challenge in the search for light DM at these low energies is the small effective volume of typical detectors. Built out of narrow nanowires with widths of order 50 nm, these detectors have a limited active area ($\sim 10 \times 10 \, \mu m^2$) due to the complex fabrication process that is required. Additional challenges include complexity in readout signals [37] and nonuniformity of nanowires that results in suppressed critical current.

To overcome the area limitation, we focused on largearea ($\gg10\times10\,\mu\text{m}^2$) detectors with wires at least 1 µm wide, which have been proposed [38] as an alternative to nanowire-based SNSPDs. Although the detection mechanism of such devices is different from that of nanowire devices [39], microwire detectors nonetheless exhibit a similar high internal detection efficiency. To date, no measurements beyond the 1550 nm wavelength of Ref. [39] have been reported for detectors based on microwires. To improve our sensitivity in the mid-infrared range, the material stoichiometry was tuned with a higher silicon content, and the experimental current was set higher in ratio to the depairing current (i.e., the theoretical maximum) as suggested by theoretical studies [38] and successfully demonstrated in nanowires [35, 40, 41].

Our experimental setup is depicted in the left panel of Fig. 1. The detector was embedded in a O_2 -free copper housing placed at the cold stage of a $100\,\mathrm{mK}$ dilution cryostat. The active area of the detector is $600\,\mathrm{\mu m} \times 600\,\mathrm{\mu m}$ with a wire width of $1\,\mathrm{\mu m}$. The superconducting WSi core is encapsulated between two layers of $\mathrm{Si}O_2$ on a Si substrate chip of size $10\,\mathrm{mm} \times 10\,\mathrm{mm}$. The inset of the left panel of Fig. 1 shows the detector stack that was optically coupled with mid-infrared light sources.

Calibration and science run

Before the DM science run, we calibrated the internal detection efficiency of our device to mid-infrared radiation using a quantum-cascade laser setup [42] (left panel

of Fig. 1) at wavelengths of $5 \,\mu m$ and $11 \,\mu m$. The right panel of Fig. 1 shows the photon count rate of our detector normalized to the maximum value as a function of the bias current applied to the device. Importantly, we observed saturation of the count rate at high bias currents, which suggests that the internal detection efficiency is nearly 100% at both wavelengths [43].

For our DM science run, the optical path was blocked by decoupling the source and sealing the holder to minimize the number of photons reaching the detector. The device was biased with a current of 12.2 µA and exposed for 415.15 hours at a temperature of 100 mK. We recorded 15 individual nonperiodic pulses during the science run, corresponding to a count rate of 10^{-5} s⁻¹. It is not trivial to determine the origin of these events. The pulse shape is independent of the amount of energy absorbed in the device. Despite the blocked optical paths, the silicon substrate prescreening for radiopurity, and the use of low-radioactivity material for the packaging, pulses from sources other than DM may be observed. Cosmic rays and the radioactivity of the surroundings, which are difficult to shield above ground, are potential sources. Further details on the observed counts, along with our mitigation strategies, are given in the Supplementary Material (SM). In this work, we simply use the total count rate to place novel constraints on the DM parameter space.

DARK MATTER INTERACTION RATE

The QROCODILE experiment is sensitive to DM interactions through several different mechanisms. We consider: (1) DM-electron scattering, (2) DM absorption onto electrons, and (3) DM-nucleon scattering. In each case, the interaction can take place in the SNSPD sensor itself or in the surrounding substrate. Such an interaction depositing energy above the threshold of the device would cause the SNSPD to register a count. Thus, by evaluating the rates of these processes as a function of DM parameters, we can use the observed count rate to constrain the DM parameter space.

We compute the rates of these processes following Refs. [15, 30, 44], assuming that the DM interacts with Standard Model species via a mediator ϕ . The event rate per unit detector mass takes the form

$$\Gamma = \frac{\pi n_{\rm DM} \bar{\sigma}_t}{\mu_{t,\rm DM}^2} \int \frac{\mathrm{d}^3 \mathbf{v}_{\rm DM} \, \mathrm{d}^3 \mathbf{q} \, \mathrm{d}\omega}{(2\pi)^3} f_{\rm DM}(\mathbf{v}_{\rm DM}) \times \mathcal{F}(q)^2 \, S(\mathbf{q}, \omega) \delta(\omega - \omega_{\mathbf{q}}), \quad (1)$$

where $n_{\rm DM}$ is the DM number density; $\bar{\sigma}_t$ is a reference cross section for DM-t scattering, where t denotes the target particle; $\mu_{t,{\rm DM}}$ is the reduced mass; ${\bf q}$ is the 3-momentum transfer; ω is the energy deposited; ${\bf v}_{\rm DM}$ is

the DM speed; $\omega_{\bf q}={\bf q}\cdot{\bf v}_{\rm DM}-{\bf q}^2/2m_{\rm DM}$ is the energy transferred at fixed ${\bf q}$ and ${\bf v}_{\rm DM}$; $f_{\rm DM}({\bf v}_{\rm DM})$ is the DM velocity distribution function; ${\cal F}(q)$ is a form factor containing the momentum dependence of the interaction potential; and $S({\bf q},\omega)$ is the dynamic structure factor. The form factor is given by ${\cal F}(q)=(m_\phi^2+q_{0,t}^2)/(m_\phi^2+q^2)$ for scattering via a mediator of mass m_ϕ with a reference momentum $q_{0,t}$. We take $q_{0,e}\equiv\alpha m_e$ and $q_{0,n}\equiv m_{\rm DM}\langle v_{\rm DM}\rangle$ for electronic and nuclear scattering, respectively. In both cases, we take $\bar{\sigma}_t\equiv\frac{1}{\pi}\mu_{t,{\rm DM}}^2g_0^2/(m_\phi^2+q_{0,t}^2)$, defining g_0 to absorb couplings. Finally, the dynamic structure factor is determined by the available final states $|f\rangle$ of the target system, and is given by

$$S(\mathbf{q},\omega) \equiv \frac{2\pi}{V} \sum_{f} \left| \langle f | \, \hat{n}(-\mathbf{q}) \, | 0 \rangle \right|^{2} \delta(\omega - [E_{f} - E_{0}]). \quad (2)$$

Computing event rates now reduces to computing the dynamic structure factor for each channel.

For DM interactions with electrons (i.e., cases 1 and 2 above), we use the linear response theory of dielectric systems, as detailed in Ref. [30]. For spin-independent scattering, the dynamic structure factor is given by the fluctuation-dissipation theorem as $S(\mathbf{q},\omega)=2\,\mathrm{Im}\,\chi(\mathbf{q},\omega)$, where χ is the linear response function of the electron number density. The linear response function also determines the absorption rate for the case of kinetically-mixed dark photon DM, where the interaction Lagrangian has the form $\mathcal{L}_{\mathrm{int}}=-\frac{1}{2}\kappa F_{\mu\nu}F'^{\mu\nu}$, with $F_{\mu\nu}^{(\prime)}\equiv\partial_{\mu}A_{\nu}^{(\prime)}-\partial_{\nu}A_{\mu}^{(\prime)}$. Given this particular interaction structure, the absorption rate is $\Gamma_{\mathrm{A}}=m_{\mathrm{DM}}\kappa^{2}e^{2}\mathbf{p}_{\mathrm{DM}}^{-2}\,\mathrm{Im}\,\chi(\mathbf{p}_{\mathrm{DM}},m_{\mathrm{DM}})$, where $\mathbf{p}_{\mathrm{DM}}=m_{\mathrm{DM}}$ [15]. The response function χ can be readily computed analytically using the random phase approximation (RPA).

Crucially, the linear response function can be modified by the geometry of the system. In particular, the standard RPA response function assumes that the interaction takes place in an infinite bulk volume. This approximation fails once the shortest length in the target system becomes smaller than the inverse momentum transfer in the process. SNSPDs are thin-layer devices, so for small DM masses, with correspondingly small momenta, the response function receives geometric corrections that can substantially enhance the DM interaction rate [15, 67].

The previous generation of low-threshold DM scattering searches has been sensitive to DM masses above 200 keV [15], with typical inverse momenta of order 1 nm or shorter, still much smaller than the layer size of $\mathcal{O}(10\,\mathrm{nm})$. Here geometric considerations were irrelevant. However, QROCODILE is sensitive to DM masses as low as $30\,\mathrm{keV}$, with $1/q \sim 10\,\mathrm{nm}$, and the depth of the detector layer has been reduced to $2\,\mathrm{nm}$. Thus, geometric effects are non-negligible at low masses.

In the parameter space probed by QROCODILE, the geometric enhancement to the overall scattering rate is

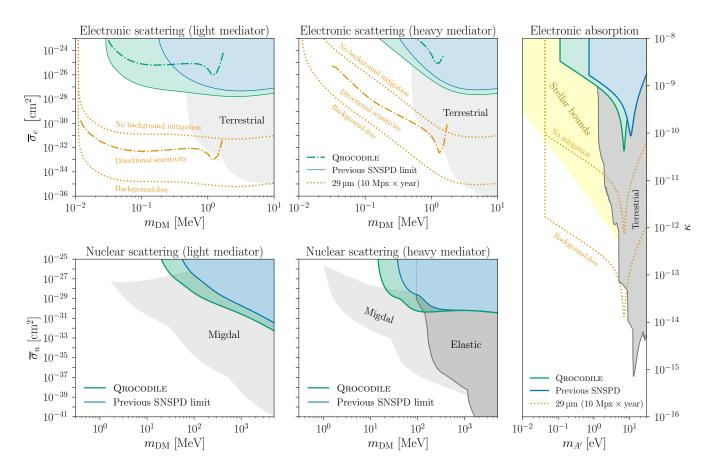


FIG. 2. **Dark matter results.** Top: new constraints on DM scattering with electrons via a light (left) or heavy (center) mediator. Bottom: new constraints on DM scattering with nucleons via a light (left) or heavy (center) mediator. Right: constraints on absorption on electrons of kinetically-mixed dark photon DM. In all panels, green shaded regions indicate the new limits we place using our QROCODILE SNSPD. Blue shaded regions indicate previous SNSPD limits [15, 44]. Dotted orange curves indicate the projected reach of a 10 megapixel SNSPD array with an exposure of one year and a threshold of 29 µm in wavelength, corresponding to 43 meV. Dot-dashed curves indicate cross sections in which the experiment is sensitive to the direction of a DM stream, as a proxy for directional sensitivity. Other existing terrestrial limits from Refs. [27, 45–64] are shown in shaded gray, with complementary stellar constraints on absorption [61, 65, 66] appearing in shaded yellow.

expected to be $\mathcal{O}(1)$, and we conservatively do not include it in our constraints. Crucially, however, the enhancement is anisotropic in the momentum transfer, and thus gives rise to directional sensitivity. This is an essential tool for rejecting backgrounds and confirming the origin of any candidate DM signal [14, 31]: since Earth has a direction of motion through the galactic DM halo, there is a known preferred direction for the motion of DM particles in the lab frame, known as the DM 'wind.' We therefore compute the anisotropy in the scattering rate by numerically solving Maxwell's equations with the appropriate boundary conditions, as detailed in Refs. [15, 67]. We use this anisotropy to identify cross sections at which QROCODILE is sensitive to the DM wind, using cold streams in different directions as a proxy for the modulation in the rate as Earth rotates over the course of a sidereal day. Further details on both bulk and thin-layer responses are given in the Supplemental Material.

We can also consider the scattering of DM particles

with nuclei. While the SNSPD sensor is nominally sensitive to the dissociation of Cooper pairs—a process that takes place in the electron system—the sensor can nonetheless be triggered by a nuclear scattering event via phonon production, as detailed by Ref. [44]. In the elastic scattering regime, the energy that can be transferred from the DM to a nucleon of mass $m_N \gg m_{\rm DM}$ is sharply limited. Historically, this played a role in motivating electron recoil experiments, with a target mass $m_{\rm e} \ll m_N$. However, at small energy transfers, the process is sensitive to the structure of the lattice, and the kinematics of phonons and quasiparticles can be much more favorable to DM scattering. Here we place a conservative limit on DM interactions with nuclei via nuclear recoils, where the dynamic structure factor is given by [33]:

$$S(\mathbf{q},\omega) = \frac{2\pi\rho_{\mathrm{T}}}{\sum_{N} A_{N}} \sum_{N} \frac{A_{N}^{3}}{m_{N}} F_{N}(\mathbf{q}) \delta\left(\omega - \frac{\mathbf{q}^{2}}{2m_{N}}\right) . \quad (3)$$

Here N indexes the nuclei in a unit cell; m_N is the atomic mass; $A_N = m_N/\mathrm{u}$ is the atomic mass number; f_n is the coupling to DM; and $F_N(\mathbf{q})$ is the nuclear form factor. For the latter we take the Helm form factor [68], $F_N(q) = [3j_1(qr_N)/(qr_N)]e^{-(qs)^2/2}$, with $q = |\mathbf{q}|$, j_1 the spherical Bessel function of the first kind, $r_N \approx A_N^{1/3} \times 1.14\,\mathrm{fm}$ the effective nuclear radius, and s the nuclear skin thickness. We use $\{A_{\mathrm{W}}, A_{\mathrm{Si}}\} \approx \{183.85, 28.09\}$, and $s = 0.9\,\mathrm{fm}$. The low threshold of our device allows, in principle, for limits to be placed at even lower DM masses through the production of multi-phonons. The reach is then determined by the vibrational spectrum for the amorphous WSi used in our detector layer, and will appear in a separate publication [69].

CONSTRAINTS AND DISCUSSION

The constraints placed by QROCODILE on the DM parameter space are shown in Fig. 2. The top-left and top-center panels show the results for DM-electron scattering via a light and heavy mediator, respectively. The bottom-left and bottom-center panels shows results for DM-nucleon scattering via a light and heavy mediator, respectively, utilizing the nuclear-recoil channel only. The right panel shows constraints on electronic absorption of dark photon DM. Our new constraints are indicated by shaded green, while previous SNSPD limits [15] are shown in shaded blue. Our bounds are set at the 95% confidence level, incorporating the measured count rate via the Feldman-Cousins procedure [70]. Shaded gray regions indicate existing terrestrial constraints from Refs. [27, 45–64], and the shaded yellow region indicates model-dependent constraints from stellar cooling [61, 65, 66]. We set the upper limits of the scattering panels to reflect estimated cross sections at which atmospheric overburden becomes relevant (see e.g. [71]).

For DM-electron scattering, the dot-dashed green curve shows the region in which the device would be sensitive to the direction a DM stream, which is a proxy for the directional sensitivity of the device (see supplemental material for details.) Since the number of total events in our dataset is negligible, we are able to set a more restrictive bound on the basis of the count rate alone. However, in future experimental runs with larger exposures, background counts will limit the scaling of this constraint, whereas the directional sensitivity scales more favorably.

Our new results substantially exceed previous limits in both DM mass and cross section. Our constraints on nuclear scattering lie in parameter space that is also probed by the Migdal effect in semiconductors, but our constraints on DM-electron scattering are the first bounds in this portion of parameter space independent of the Migdal effect. The relative sensitivity of the QROCODILE experiment is particularly pronounced for DM-electron scattering via a light mediator. Here, our

results provide the first nontrivial constraints on DM interactions at masses as low as 30 keV.

For our DM-electron scattering and absorption results, we also show the projected reach of a future experiment with a similar configuration consisting of 10^7 subunits (i.e., pixels), each with the same size and composition as our prototype device. For this future experiment, we assume a threshold sensitivity of 29 µm (43 meV). An SNSPD with this threshold has already been demonstrated by Ref. [35], and will allow us to reach significantly lower DM masses and cross sections. While it is difficult to estimate the irreducible dark count rate in a scaled detector, we show two dashed lines corresponding to no background ('Background-free') and the scenario in which the background rate in the current experiment scales linearly with the exposure ('No background mitigation'). We also indicate directional sensitivity for this configuration. Here, the directional sensitivity exceeds the background-limited sensitivity with raw counts, providing orders of magnitude of additional reach. The directional detection sensitivity of SNSPDs thus places our experiment in a unique position: QROCODILE is capable not only of excluding parameter space, but of establishing a DM discovery.

While our SNSPD detector has demonstrated high internal detection efficiency with low noise, there are several strategies to further improve sensitivity. Firstly, the experiment can be carried out underground to adequately protect the setup from cosmic rays. With a longer exposure, the existing limits should be significantly improved. Secondly, the energy threshold can be further reduced to the already demonstrated level of 43 meV, which is still far from the fundamental limit closer to the superconducting gap of $\mathcal{O}(\text{meV})$. This will require further optimization of the stoichiometry [40]. The detector mass can be increased by increasing the sensor area and the wire width. The first is limited by the kinetic inductance [72] of the superconducting materials while the second is restricted by the Pearl length [38]. The QROCODILE Collaboration plans to pursue work along these lines in order to take an even bigger bite into DM parameter space with our next science run, the upcoming Next Incremental Low-threshold Exposure (NILE QROCODILE).

Acknowledgments. We thank Ben Kilminster for useful discussions and Francesco Ferella from the LNGS Chemistry Service for performing the HR-ICP-MS of the Si substrate raw material. We are grateful to Maxim Karmantzov for our logo design. The work of Y.H. is supported by the Israel Science Foundation (grant No. 1818/22), by the Binational Science Foundation (grants No. 2018140 and No. 2022287) and by an ERC STG grant ("Light-Dark," grant No. 101040019). The work of B.V.L. is supported by the MIT Pappalardo Fellowship. This project has received funding from the European Research Council (ERC) under the European Union's Horizon Europe research and innovation programme (grant

agreement No. 101040019) and from the University of Zurich. Views and opinions expressed are however those of the author(s) only and do not necessarily reflect those of the European Union. The European Union cannot be held responsible for them.

- S. Navas et al. (Particle Data Group), Review of particle physics, Phys. Rev. D 110, 030001 (2024).
- [2] J. de Swart, G. Bertone, and J. van Dongen, How Dark Matter Came to Matter, Nature Astron. 1, 0059 (2017), arXiv:1703.00013 [astro-ph.CO].
- [3] B. W. Lee and S. Weinberg, Cosmological Lower Bound on Heavy Neutrino Masses, Phys. Rev. Lett. 39, 165 (1977).
- [4] E. W. Kolb, The Early Universe, Vol. 69 (Taylor and Francis, 2019).
- [5] G. Jungman, M. Kamionkowski, and K. Griest, Supersymmetric dark matter, Phys. Rept. 267, 195 (1996), arXiv:hep-ph/9506380.
- [6] L. Bergström, Nonbaryonic dark matter: Observational evidence and detection methods, Rept. Prog. Phys. 63, 793 (2000), arXiv:hep-ph/0002126.
- [7] G. Bertone, D. Hooper, and J. Silk, Particle dark matter: Evidence, candidates and constraints, Phys. Rept. 405, 279 (2005), arXiv:hep-ph/0404175.
- [8] R. Essig, J. Mardon, and T. Volansky, Direct Detection of Sub-GeV Dark Matter, Phys. Rev. D 85, 076007 (2012), arXiv:1108.5383 [hep-ph].
- [9] P. W. Graham, D. E. Kaplan, S. Rajendran, and M. T. Walters, Semiconductor Probes of Light Dark Matter, Phys. Dark Univ. 1, 32 (2012), arXiv:1203.2531 [hep-ph].
- [10] R. Essig, M. Fernandez-Serra, J. Mardon, A. Soto, T. Volansky, and T.-T. Yu, Direct Detection of sub-GeV Dark Matter with Semiconductor Targets, JHEP 05, 046, arXiv:1509.01598 [hep-ph].
- [11] Y. Hochberg, Y. Zhao, and K. M. Zurek, Superconducting Detectors for Superlight Dark Matter, Phys. Rev. Lett. 116, 011301 (2016), arXiv:1504.07237 [hep-ph].
- [12] Y. Hochberg, M. Pyle, Y. Zhao, and K. M. Zurek, Detecting Superlight Dark Matter with Fermi-Degenerate Materials, JHEP 08, 057, arXiv:1512.04533 [hep-ph].
- [13] Y. Hochberg, I. Charaev, S.-W. Nam, V. Verma, M. Colangelo, and K. K. Berggren, Detecting Sub-GeV Dark Matter with Superconducting Nanowires, Phys. Rev. Lett. 123, 151802 (2019), arXiv:1903.05101 [hep-ph].
- [14] Y. Hochberg, E. D. Kramer, N. Kurinsky, and B. V. Lehmann, Directional detection of light dark matter in superconductors, Phys. Rev. D 107, 076015 (2023), arXiv:2109.04473 [hep-ph].
- [15] Y. Hochberg, B. V. Lehmann, I. Charaev, J. Chiles, M. Colangelo, S. W. Nam, and K. K. Berggren, New constraints on dark matter from superconducting nanowires, Phys. Rev. D 106, 112005 (2022), arXiv:2110.01586 [hepph].
- [16] S. Derenzo, R. Essig, A. Massari, A. Soto, and T.-T. Yu, Direct Detection of sub-GeV Dark Matter with Scintillating Targets, Phys. Rev. D 96, 016026 (2017), arXiv:1607.01009 [hep-ph].
- [17] Y. Hochberg, Y. Kahn, M. Lisanti, C. G. Tully, and

- K. M. Zurek, Directional detection of dark matter with two-dimensional targets, Phys. Lett. B **772**, 239 (2017), arXiv:1606.08849 [hep-ph].
- [18] Y. Hochberg, Y. Kahn, M. Lisanti, K. M. Zurek, A. G. Grushin, R. Ilan, S. M. Griffin, Z.-F. Liu, S. F. Weber, and J. B. Neaton, Detection of sub-MeV Dark Matter with Three-Dimensional Dirac Materials, Phys. Rev. D97, 015004 (2018), arXiv:1708.08929 [hep-ph].
- [19] G. Cavoto, F. Luchetta, and A. Polosa, Sub-GeV Dark Matter Detection with Electron Recoils in Carbon Nanotubes, Phys. Lett. B 776, 338 (2018), arXiv:1706.02487 [hep-ph].
- [20] N. A. Kurinsky, T. C. Yu, Y. Hochberg, and B. Cabrera, Diamond Detectors for Direct Detection of Sub-GeV Dark Matter, Phys. Rev. D 99, 123005 (2019), arXiv:1901.07569 [hep-ex].
- [21] C. Blanco, J. Collar, Y. Kahn, and B. Lillard, Dark Matter-Electron Scattering from Aromatic Organic Targets, Phys. Rev. D 101, 056001 (2020), arXiv:1912.02822 [hep-ph].
- [22] S. M. Griffin, Y. Hochberg, K. Inzani, N. Kurinsky, T. Lin, and T. C. Yu, SiC Detectors for Sub-GeV Dark Matter, Phys. Rev. D (2020), arXiv:2008.08560 [hep-ph].
- [23] A. Simchony et al., Diamond and SiC Detectors for Rare Event Searches, J. Low Temp. Phys. 216, 363 (2024).
- [24] R. Essig et al., Snowmass2021 Cosmic Frontier: The landscape of low-threshold dark matter direct detection in the next decade, in *Snowmass* 2021 (2022) arXiv:2203.08297 [hep-ph].
- [25] A. Das, N. Kurinsky, and R. K. Leane, Dark Matter Induced Power in Quantum Devices, Phys. Rev. Lett. 132, 121801 (2024), arXiv:2210.09313 [hep-ph].
- [26] A. Das, N. Kurinsky, and R. K. Leane, Transmon Qubit constraints on dark matter-nucleon scattering, JHEP 07, 233, arXiv:2405.00112 [hep-ph].
- [27] P. Adari et al. (SENSEI), SENSEI: First Direct-Detection Results on sub-GeV Dark Matter from SEN-SEI at SNOLAB, (2023), arXiv:2312.13342 [astroph.CO].
- [28] J. Gao, Y. Hochberg, B. V. Lehmann, S. W. Nam, P. Szypryt, M. R. Vissers, and T. Xu, Detecting Light Dark Matter with Kinetic Inductance Detectors, (2024), arXiv:2403.19739 [hep-ph].
- [29] Y. Kahn and T. Lin, Searches for light dark matter using condensed matter systems, Rept. Prog. Phys. 85, 066901 (2022), arXiv:2108.03239 [hep-ph].
- [30] Y. Hochberg, Y. Kahn, N. Kurinsky, B. V. Lehmann, T. C. Yu, and K. K. Berggren, Determining Dark-Matter-Electron Scattering Rates from the Dielectric Function, Phys. Rev. Lett. 127, 151802 (2021), arXiv:2101.08263 [hep-ph].
- [31] C. Boyd, Y. Hochberg, Y. Kahn, E. D. Kramer, N. Kurinsky, B. V. Lehmann, and T. C. Yu, Directional detection of dark matter with anisotropic response functions, Phys. Rev. D 108, 015015 (2023), arXiv:2212.04505 [hep-ph].
- [32] S. Knapen, J. Kozaczuk, and T. Lin, Dark matterelectron scattering in dielectrics, Phys. Rev. D 104, 015031 (2021), arXiv:2101.08275 [hep-ph].
- [33] T. Trickle, Z. Zhang, K. M. Zurek, K. Inzani, and S. M. Griffin, Multi-Channel Direct Detection of Light Dark Matter: Theoretical Framework, JHEP 03, 036, arXiv:1910.08092 [hep-ph].
- [34] C. Schwemmbauer *et al.*, Direct dark matter searches using ALPS II's TES detection system, PoS **EPS**-

- HEP2023, 120 (2024).
- [35] G. G. Taylor, A. B. Walter, B. Korzh, B. Bumble, S. R. Patel, J. P. Allmaras, A. D. Beyer, R. O'Brient, M. D. Shaw, and E. E. Wollman, Low-noise singlephoton counting superconducting nanowire detectors at infrared wavelengths up to 29 μm, Optica 10, 1672 (2023), arXiv:2308.15631 [quant-ph].
- [36] D. V. Reddy, R. R. Nerem, S. W. Nam, R. P. Mirin, and V. B. Verma, Superconducting nanowire single-photon detectors with 98% system detection efficiency at 1550 nm, Optica 7, 1649 (2020).
- [37] S. R. Patel, M. Colangelo, A. D. Beyer, G. G. Taylor, J. P. Allmaras, B. Bumble, E. E. Wollman, M. D. Shaw, K. K. Berggren, and B. Korzh, Improvements of readout signal integrity in mid-infrared superconducting nanowire single-photon detectors, Applied Physics Letters 124 (2024).
- [38] D. Y. Vodolazov, Single-photon detection by a dirty current-carrying superconducting strip based on the kinetic-equation approach, Physical Review Applied 7, 034014 (2017).
- [39] Y. P. Korneeva, N. Manova, I. Florya, M. Y. Mikhailov, O. Dobrovolskiy, A. Korneev, and D. Y. Vodolazov, Different single-photon response of wide and narrow superconducting mo_xsi_{1-x} strips, Phys. Rev. Appl. 13, 024011 (2020).
- [40] V. Verma *et al.*, Single-photon detection in the mid-infrared up to 10 μ m wavelength using tungsten silicide superconducting nanowire detectors, APL photonics **6** (2021).
- [41] M. Colangelo, A. B. Walter, B. A. Korzh, E. Schmidt, B. Bumble, A. E. Lita, A. D. Beyer, J. P. Allmaras, R. M. Briggs, A. G. Kozorezov, et al., Large-area superconducting nanowire single-photon detectors for operation at wavelengths up to 7.4 μ m, Nano Letters 22, 5667 (2022).
- [42] V. B. Verma et al., Single-photon detection in the midinfrared up to 10 micron wavelength using tungsten silicide superconducting nanowire detectors, APL Photonics Verma:2020gso (2020), arXiv:2012.09979 [physics.insdet]
- [43] C. M. Natarajan, M. G. Tanner, and R. H. Hadfield, Superconducting nanowire single-photon detectors: physics and applications, Superconductor science and technology 25, 063001 (2012).
- [44] S. M. Griffin, G. D. Hadas, Y. Hochberg, K. Inzani, and B. V. Lehmann, Dark Matter–Electron Detectors for Dark Matter–Nuclei Interactions, appearing simultaneously with this work.
- [45] E. Armengaud *et al.* (EDELWEISS), Searching for low-mass dark matter particles with a massive Ge bolometer operated above-ground, Phys. Rev. D **99**, 082003 (2019), arXiv:1901.03588 [astro-ph.GA].
- [46] E. Armengaud et al. (EDELWEISS), Search for sub-GeV dark matter via the Migdal effect with an EDELWEISS germanium detector with NbSi transition-edge sensors, Phys. Rev. D 106, 062004 (2022), arXiv:2203.03993 [astro-ph.GA].
- [47] P. Agnes et al. (DarkSide-50), Search for low-mass dark matter WIMPs with 12~ton-day exposure of DarkSide-50, Phys. Rev. D 107, 063001 (2023), arXiv:2207.11966 [hep-ex].
- [48] D. Franco, Light dark matter search with darkside-50 (2023), arXiv:2306.12151 [hep-ex].

- [49] I. Alkhatib et al. (SuperCDMS), Light Dark Matter Search with a High-Resolution Athermal Phonon Detector Operated Above Ground, Phys. Rev. Lett. 127, 061801 (2021), arXiv:2007.14289 [hep-ex].
- [50] M. F. Albakry et al. (SuperCDMS), Search for low-mass dark matter via bremsstrahlung radiation and the Migdal effect in SuperCDMS, Phys. Rev. D 107, 112013 (2023), arXiv:2302.09115 [hep-ex].
- [51] A. H. Abdelhameed et al., First results from the cresst-iii low-mass dark matter program, Physical Review D 100, 10.1103/physrevd.100.102002 (2019).
- [52] D. Huang et al. (PandaX Collaboration), Search for Dark-Matter-Nucleon Interactions with a Dark Mediator in PandaX-4T, Phys. Rev. Lett. 131, 191002 (2023), arXiv:2308.01540 [hep-ex].
- [53] D. S. Akerib *et al.* (LUX), Results of a Search for Sub-GeV Dark Matter Using 2013 LUX Data, Phys. Rev. Lett. **122**, 131301 (2019), arXiv:1811.11241 [astro-ph.CO].
- [54] R. Essig, J. Pradler, M. Sholapurkar, and T.-T. Yu, Relation between the Migdal Effect and Dark Matter-Electron Scattering in Isolated Atoms and Semiconductors, Phys. Rev. Lett. 124, 021801 (2020), arXiv:1908.10881 [hep-ph].
- [55] L. Barak et al. (SENSEI), SENSEI: Direct-Detection Results on sub-GeV Dark Matter from a New Skipper-CCD, Phys. Rev. Lett. 125, 171802 (2020), arXiv:2004.11378 [astro-ph.CO].
- [56] D. Amaral et al. (SuperCDMS), Constraints on low-mass, relic dark matter candidates from a surface-operated SuperCDMS single-charge sensitive detector, Phys. Rev. D 102, 091101 (2020), arXiv:2005.14067 [hep-ex].
- [57] A. Aguilar-Arevalo et al. (DAMIC), Constraints on Light Dark Matter Particles Interacting with Electrons from DAMIC at SNOLAB, Phys. Rev. Lett. 123, 181802 (2019), arXiv:1907.12628 [astro-ph.CO].
- [58] R. Essig, T. Volansky, and T.-T. Yu, New Constraints and Prospects for sub-GeV Dark Matter Scattering off Electrons in Xenon, Phys. Rev. D 96, 043017 (2017), arXiv:1703.00910 [hep-ph].
- [59] P. Agnes et al. (DarkSide), Constraints on Sub-GeV Dark-Matter-Electron Scattering from the DarkSide-50 Experiment, Phys. Rev. Lett. 121, 111303 (2018), arXiv:1802.06998 [astro-ph.CO].
- [60] E. Aprile et al. (XENON), Light Dark Matter Search with Ionization Signals in XENON1T, Phys. Rev. Lett. 123, 251801 (2019), arXiv:1907.11485 [hep-ex].
- [61] H. An, M. Pospelov, J. Pradler, and A. Ritz, Direct Detection Constraints on Dark Photon Dark Matter, Phys. Lett. B747, 331 (2015), arXiv:1412.8378 [hep-ph].
- [62] R. Agnese et al. (SuperCDMS), First Dark Matter Constraints from a SuperCDMS Single-Charge Sensitive Detector, Phys. Rev. Lett. 121, 051301 (2018), [Erratum: Phys.Rev.Lett. 122, 069901 (2019)], arXiv:1804.10697 [hep-ex].
- [63] Q. Arnaud et al. (EDELWEISS), First germanium-based constraints on sub-MeV Dark Matter with the EDEL-WEISS experiment, Phys. Rev. Lett. 125, 141301 (2020), arXiv:2003.01046 [astro-ph.GA].
- [64] A. Andrianavalomahefa et al. (FUNK Experiment), Limits from the Funk Experiment on the Mixing Strength of Hidden-Photon Dark Matter in the Visible and Near-Ultraviolet Wavelength Range, Phys. Rev. D 102, 042001 (2020), arXiv:2003.13144 [astro-ph.CO].

- [65] H. An, M. Pospelov, and J. Pradler, Dark Matter Detectors as Dark Photon Helioscopes, Phys. Rev. Lett. 111, 041302 (2013), arXiv:1304.3461 [hep-ph].
- [66] H. An, M. Pospelov, J. Pradler, and A. Ritz, New limits on dark photons from solar emission and keV scale dark matter, Phys. Rev. D 102, 115022 (2020), arXiv:2006.13929 [hep-ph].
- [67] R. Lasenby and A. Prabhu, Dark matter-electron scattering in materials: Sum rules and heterostructures, Phys. Rev. D 105, 095009 (2022), arXiv:2110.01587 [hepph].
- [68] R. H. Helm, Inelastic and Elastic Scattering of 187-Mev Electrons from Selected Even-Even Nuclei, Phys. Rev. 104, 1466 (1956).
- [69] L. Baudis et al. (QROCODILE), To appear.
- [70] G. J. Feldman and R. D. Cousins, A Unified approach to the classical statistical analysis of small signals, Phys. Rev. D 57, 3873 (1998), arXiv:physics/9711021.
- [71] T. Emken, R. Essig, C. Kouvaris, and M. Sholapurkar, Direct Detection of Strongly Interacting Sub-GeV Dark Matter via Electron Recoils, JCAP 09, 070, arXiv:1905.06348 [hep-ph].
- [72] A. J. Kerman, E. A. Dauler, W. E. Keicher, J. K. Yang, K. K. Berggren, G. Gol'Tsman, and B. Voronov,

- Kinetic-inductance-limited reset time of superconducting nanowire photon counters, Applied physics letters 88 (2006).
- [73] 3 Inch (76.2mm) Silicon Wafer Specifications, Silicon Materials Inc. (2022).
- [74] L. Baudis et al., Gator: a low-background counting facility at the Gran Sasso Underground Laboratory, JINST 6, P08010, arXiv:1103.2125 [astro-ph.IM].
- [75] G. R. Araujo, L. Baudis, Y. Biondi, A. Bismark, and M. Galloway, The upgraded low-background germanium counting facility Gator for high-sensitivity γ-ray spectrometry, JINST 17 (08), P08010, arXiv:2204.12478 [physics.ins-det].
- [76] E. Aprile et al. (XENON), The XENONnT dark matter experiment, Eur. Phys. J. C 84, 784 (2024), arXiv:2402.10446 [physics.ins-det].
- [77] D. R. García, D. Baur, J. Grigat, B. A. Hofmann, S. Lindemann, D. Masson, M. Schumann, M. von Sivers, and F. Toschi, GeMSE: a low-background facility for gamma-spectrometry at moderate rock overburden, JINST 17 (04), P04005, arXiv:2202.06540 [physics.ins-det].
- [78] E. Aprile et al. (XENON), Material radiopurity control in the XENONnT experiment, Eur. Phys. J. C 82, 599 (2022), arXiv:2112.05629 [physics.ins-det].

Supplemental Material:

A New Bite Into Dark Matter with the SNSPD-Based QROCODILE Experiment

Laura Baudis, ¹ Alexander Bismark, ¹ Noah Brugger, ¹ Chiara Capelli, ¹ Ilya Charaev, ¹
Jose Cuenca García, ¹ Guy Daniel Hadas, ² Yonit Hochberg, ^{2,3} Judith K. Hohmann, ⁴
Alexander Kavner, ¹ Christian Koos, ⁴ Artem Kuzmin, ⁴ Benjamin V. Lehmann, ⁵ Severin Nägeli, ¹ Titus Neupert, ¹ Bjoern Penning, ¹ Diego Ramírez García, ¹ and Andreas Schilling ¹

¹ Department of Physics, University of Zürich, Winterthurerstrasse 190, CH-8057 Zürich, Switzerland ² Racah Institute of Physics, Hebrew University of Jerusalem, Jerusalem 91904, Israel ³ Laboratory for Elementary Particle Physics, Cornell University, Ithaca, NY 14853, USA ⁴ Karlsruhe Institute of Technology, Engesserstrasse 5, 76131 Karlsruhe, Germany ⁵ Center for Theoretical Physics, Massachusetts Institute of Technology, Cambridge, MA 02139, USA (Dated: December 24, 2024)

In this Supplemental Material, we provide further details on the dark matter (DM) scattering rate computations, including directional sensitivity from the geometry of the device, and on the fabrication and data analysis of the detector.

I. DARK MATTER SCATTERING RATE

To compute the DM scattering rate with electrons for spin-independent interactions in the bulk limit, we take $S(\mathbf{q},\omega)=2\operatorname{Im}\chi(\mathbf{q},\omega)$, where χ is the linear response function of the electron density. We compute χ in terms of the dielectric function ϵ , since

$$\chi(\mathbf{q},\omega) = \frac{1}{V_{\mathrm{C}}(q)} \frac{1}{\epsilon(\mathbf{q},\omega)},\tag{S.1}$$

where $V_{\rm C}(q) = e^2/q^2$ is the Coulomb potential. We approximate $\epsilon(\mathbf{q}, \omega)$ by the Lindhard dielectric function $\epsilon_{\rm L}(\mathbf{q}, \omega)$. We consider only deposits in the WSi detector layer, for which we assume a Fermi energy of $E_{\rm F} = 7\,\mathrm{eV}$ and a plasmon width of $\Gamma = 0.1 \times E_{\rm F}$.

In the case of thin layers, we apply the procedure from Refs. [15, 67], and refer the reader to these works for details. Briefly, the response function is extracted from the solution to Maxwell's equations for the electric potential $\varphi(\mathbf{x},t)$ in the presence of a periodic source of the form $\rho = \rho_0 e^{i\mathbf{q}\cdot\mathbf{x}-i\omega t}$. We take the layer to lie in the xy plane, and define $\psi(z)$ via the ansatz $\varphi(\mathbf{x},t) = \psi(z)e^{i\mathbf{q}\cdot\mathbf{x}-i\omega t}$. The dynamic structure factor then takes the form

$$S(\mathbf{q},\omega) = \frac{1}{2} \frac{q^2}{d} \operatorname{Re} \left[-i \frac{1}{\rho_0} \int dz \left(i\psi(z) + \frac{q_z}{q^2} \psi'(z) \right) \right]. \tag{S.2}$$

We solve for $\psi(z)$ by substituting directly into Maxwell's equations, taking $\epsilon(z)$ to be a piecewise function different in each layer. We model the detector as a single layer of WSi in vacuum, and we model the dielectric function of WSi with the Drude function, as is appropriate for small momentum transfers. The resulting response function is dependent on the direction of the momentum transfer \mathbf{q} , as shown in Fig. S1. Here, the anisotropy becomes very large at momentum transfers $q \sim \mathcal{O}(1/\mathrm{nm})$, or about 100 eV, and already appears significant at $q \sim 1$ keV for energies above 4 eV. However, since the typical energy deposit is $\omega \sim qv_{\mathrm{DM}} \sim 10^{-3} \times q$, anisotropic scattering is relevant only for $\omega \lesssim 1$ eV, corresponding to DM masses $m_{\mathrm{DM}} \lesssim 1$ MeV. The direction of \mathbf{q} is correlated with the direction of \mathbf{v}_{DM} , so sensitivity of the rate to the direction of \mathbf{q} yields sensitivity to the direction of \mathbf{v}_{DM} . Since \mathbf{q} and \mathbf{v}_{DM} are only correlated, and not perfectly aligned, the anisotropy of the rate with respect to the DM velocity is somewhat suppressed compared to the anisotropy with respect to \mathbf{q} , as shown in the bottom panel of Fig. S1.

Direct evaluation of the scattering rate using the full velocity distribution is very computationally expensive. There are three independent directions in the problem: those of the momentum transfer \mathbf{q} , the velocity \mathbf{v} , and the normal to the plane of the layer, $\hat{\mathbf{z}}$. This eliminates the symmetries that are usually used to simplify the costly integrals in the evaluation of the rate. We thus employ the following approximation to compute the daily modulation. We treat the DM as a perfectly cold stream with fixed velocity, and compute the rate only for $\mathbf{v} \parallel \hat{\mathbf{z}}$ and $\mathbf{v} \perp \hat{\mathbf{z}}$. We estimate the modulation as the ratio of these two rates. In practice, due to the dispersion in the DM velocity distribution, the modulation is slightly reduced.

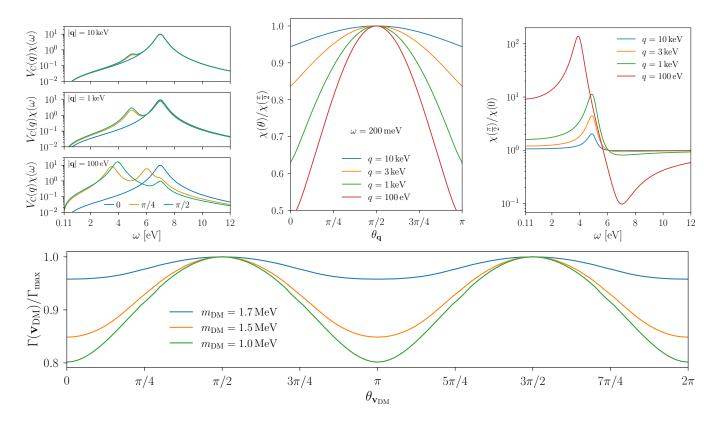


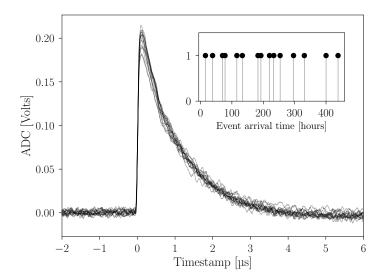
FIG. S1. Anisotropic response function. Top left: the linear response function $\chi(\mathbf{q},\omega)$ as a function of energy for three different magnitudes and directions of momentum transfer. The angle $\theta_{\mathbf{q}}$ is measured from the normal direction of the detector layer to the direction of \mathbf{q} . Top center: angular dependence of χ at fixed energy and momentum transfer. The response function is plotted in ratio to its value at $\theta_{\mathbf{q}} = \pi/2$ for ease of comparison across different curves. Top right: the ratio of the response function at its maximum ($\theta_{\mathbf{q}} = \pi/2$) to its minimum ($\theta_{\mathbf{q}} = 0$) at fixed momentum transfer, as a function of energy. Bottom: modulation in the scattering rate for DM at fixed speed as a function of the angle $\theta_{\mathbf{v}_{\mathrm{DM}}}$ between the DM velocity and the normal direction of the detector layer.

Given the daily modulation, we compute the number of events needed to statistically distinguish a directional signal. This leads to an anisotropic reach, defined following Ref. [14] as the cross section at which a directional signal would be discernible at 95% CL. In particular, we determine the number of events such that the rates in the directions parallel and perpendicular to the DM wind can be distinguished. We treat the event count in each direction as a Poisson random variable, and use the fact that the difference of the two Poisson variables is Skellam-distributed.

II. DETECTOR FABRICATION AND ANALYSIS

The device was fabricated from a 2 nm thick WSi (silicon-rich face) film, sputtered onto a SiO_2/Si substrate at room temperature using RF co-sputtering. To prevent oxidation of the superconductor, a 2 nm Si layer was deposited in situ on top of the WSi film. Microwires were patterned using electron beam lithography with a high-resolution positive e-beam resist. The ZEP 520 A resist was spin-coated onto the chip at 5500 rpm, yielding a thickness of 320 nm. After exposure, the resist was developed by immersing it in O-xylene for 50 seconds, followed by a rinse in 2-propanol. The ZEP 520 A pattern was then transferred to the WSi through reactive ion etching in CF4 at 60 W for 4 minutes. The fabricated detectors were sorted according to their absolute critical current values. Samples with the highest values at $100 \, \text{mK}$ were optically characterized under mid-infrared irradiation. The detector with saturated internal quantum efficiency was used in the DM science run. We show the measured waveforms during the DM science run along with their arrival times in the left panel of Fig. S2.

To ensure a low background rate from radioactivity, the Si substrate raw material underwent radioassay to quantify the activity of common radioactive impurities. Twelve 3-inch silicon wafers from Silicon Materials Inc. [73], amount-



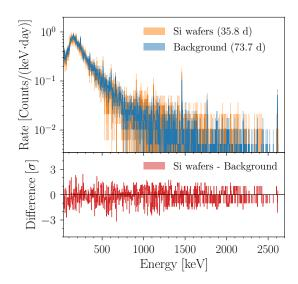


FIG. S2. Left: Waveforms. The 15 measured waveforms recorded over the DM science run drawn superimposed. Inset: arrival time of each event throughout the run. Right: Energy spectrum. Energy spectrum of the silicon substrate wafers (orange), measured with the Gator low-background germanium spectrometer, compared to the background spectrum (blue). Statistical uncertainties are indicated as transparent bands. The background-subtracted spectrum, normalized to the combined uncertainty in units of standard deviations, is given in red.

ing to a sample mass of about 48 g, were screened in the Gator high-purity germanium, low-background counting facility [74, 75]. The corresponding γ -ray spectrum from a sample measurement with a live time of 35.8 d, together with the background spectrum used in the activity analysis, is displayed in the right panel of Fig. S2. Only upper limits on the activity were obtained for all investigated isotopes or decay chains, as summarized in Table S1. To further enhance the abundance estimate for selected impurities, a high-resolution inductively coupled plasma mass spectrometric (HR-ICP-MS) analysis of a subset of the sample measured with Gator was performed by the LNGS Chemistry Service. Concentrations of K < 5 ppm, Th < 5 ppb, and U < 1 ppb were obtained, further validating the radiopurity of the substrate material.

The oxygen-free copper sample holder was machined from spare low-activity material of the photomultiplier tube array support plates of the XENONnT DM experiment [76]. A sample of this material with a mass of 93.4 kg has been screened at the GeMSE facility in the context of the XENONnT radiopurity control program [77, 78], with the resulting activities summarized in Table S1. Auxiliary ICP-MS measurements were able to determine values of $1.4(4) \mu Bq/kg$ and $4(1) \mu Bq/kg$ for the specific activities of ^{238}U and ^{228}Ra , respectively.

	$^{238}\mathrm{U}$	226 Ra	228 Ra	$^{228}\mathrm{Th}$	$^{235}\mathrm{U}$	$^{60}\mathrm{Co}$	$^{40}{ m K}$	$^{137}\mathrm{Cs}$	$^{54}{ m Mn}$	⁵⁸ Co
Si substrate	< 99.1	< 7.85	< 14.5	< 12.1	< 4.40	< 2.13	< 33.6	< 2.32	< 1.62	< 1.60
Copper	< 1.06	< 0.21	< 0.08	< 0.01	_	0.08(1)	< 0.42	< 0.011	_	_

TABLE S1. Material activity. Measured specific activities in units of mBq/kg with $\pm 1\sigma$ uncertainties and upper limits at 90% (95%) C.L. for the Si substrate (oxygen-free copper) material as obtained with γ -spectrometry at the Gator (GeMSE) facility.

^[1] S. Navas et al. (Particle Data Group), Review of particle physics, Phys. Rev. D 110, 030001 (2024).

^[2] J. de Swart, G. Bertone, and J. van Dongen, How Dark Matter Came to Matter, Nature Astron. 1, 0059 (2017), arXiv:1703.00013 [astro-ph.CO].

^[3] B. W. Lee and S. Weinberg, Cosmological Lower Bound on Heavy Neutrino Masses, Phys. Rev. Lett. 39, 165 (1977).

^[4] E. W. Kolb, *The Early Universe*, Vol. 69 (Taylor and Francis, 2019).

^[5] G. Jungman, M. Kamionkowski, and K. Griest, Supersymmetric dark matter, Phys. Rept. 267, 195 (1996), arXiv:hep-ph/9506380.

- [6] L. Bergström, Nonbaryonic dark matter: Observational evidence and detection methods, Rept. Prog. Phys. 63, 793 (2000), arXiv:hep-ph/0002126.
- [7] G. Bertone, D. Hooper, and J. Silk, Particle dark matter: Evidence, candidates and constraints, Phys. Rept. 405, 279 (2005), arXiv:hep-ph/0404175.
- [8] R. Essig, J. Mardon, and T. Volansky, Direct Detection of Sub-GeV Dark Matter, Phys. Rev. D 85, 076007 (2012), arXiv:1108.5383 [hep-ph].
- [9] P. W. Graham, D. E. Kaplan, S. Rajendran, and M. T. Walters, Semiconductor Probes of Light Dark Matter, Phys. Dark Univ. 1, 32 (2012), arXiv:1203.2531 [hep-ph].
- [10] R. Essig, M. Fernandez-Serra, J. Mardon, A. Soto, T. Volansky, and T.-T. Yu, Direct Detection of sub-GeV Dark Matter with Semiconductor Targets, JHEP 05, 046, arXiv:1509.01598 [hep-ph].
- [11] Y. Hochberg, Y. Zhao, and K. M. Zurek, Superconducting Detectors for Superlight Dark Matter, Phys. Rev. Lett. 116, 011301 (2016), arXiv:1504.07237 [hep-ph].
- [12] Y. Hochberg, M. Pyle, Y. Zhao, and K. M. Zurek, Detecting Superlight Dark Matter with Fermi-Degenerate Materials, JHEP 08, 057, arXiv:1512.04533 [hep-ph].
- [13] Y. Hochberg, I. Charaev, S.-W. Nam, V. Verma, M. Colangelo, and K. K. Berggren, Detecting Sub-GeV Dark Matter with Superconducting Nanowires, Phys. Rev. Lett. 123, 151802 (2019), arXiv:1903.05101 [hep-ph].
- [14] Y. Hochberg, E. D. Kramer, N. Kurinsky, and B. V. Lehmann, Directional detection of light dark matter in superconductors, Phys. Rev. D 107, 076015 (2023), arXiv:2109.04473 [hep-ph].
- [15] Y. Hochberg, B. V. Lehmann, I. Charaev, J. Chiles, M. Colangelo, S. W. Nam, and K. K. Berggren, New constraints on dark matter from superconducting nanowires, Phys. Rev. D 106, 112005 (2022), arXiv:2110.01586 [hep-ph].
- [16] S. Derenzo, R. Essig, A. Massari, A. Soto, and T.-T. Yu, Direct Detection of sub-GeV Dark Matter with Scintillating Targets, Phys. Rev. D **96**, 016026 (2017), arXiv:1607.01009 [hep-ph].
- [17] Y. Hochberg, Y. Kahn, M. Lisanti, C. G. Tully, and K. M. Zurek, Directional detection of dark matter with two-dimensional targets, Phys. Lett. B 772, 239 (2017), arXiv:1606.08849 [hep-ph].
- [18] Y. Hochberg, Y. Kahn, M. Lisanti, K. M. Zurek, A. G. Grushin, R. Ilan, S. M. Griffin, Z.-F. Liu, S. F. Weber, and J. B. Neaton, Detection of sub-MeV Dark Matter with Three-Dimensional Dirac Materials, Phys. Rev. D97, 015004 (2018), arXiv:1708.08929 [hep-ph].
- [19] G. Cavoto, F. Luchetta, and A. Polosa, Sub-GeV Dark Matter Detection with Electron Recoils in Carbon Nanotubes, Phys. Lett. B 776, 338 (2018), arXiv:1706.02487 [hep-ph].
- [20] N. A. Kurinsky, T. C. Yu, Y. Hochberg, and B. Cabrera, Diamond Detectors for Direct Detection of Sub-GeV Dark Matter, Phys. Rev. D 99, 123005 (2019), arXiv:1901.07569 [hep-ex].
- [21] C. Blanco, J. Collar, Y. Kahn, and B. Lillard, Dark Matter-Electron Scattering from Aromatic Organic Targets, Phys. Rev. D 101, 056001 (2020), arXiv:1912.02822 [hep-ph].
- [22] S. M. Griffin, Y. Hochberg, K. Inzani, N. Kurinsky, T. Lin, and T. C. Yu, SiC Detectors for Sub-GeV Dark Matter, Phys. Rev. D (2020), arXiv:2008.08560 [hep-ph].
- [23] A. Simchony et al., Diamond and SiC Detectors for Rare Event Searches, J. Low Temp. Phys. 216, 363 (2024).
- [24] R. Essig *et al.*, Snowmass2021 Cosmic Frontier: The landscape of low-threshold dark matter direct detection in the next decade, in *Snowmass 2021* (2022) arXiv:2203.08297 [hep-ph].
- [25] A. Das, N. Kurinsky, and R. K. Leane, Dark Matter Induced Power in Quantum Devices, Phys. Rev. Lett. 132, 121801 (2024), arXiv:2210.09313 [hep-ph].
- [26] A. Das, N. Kurinsky, and R. K. Leane, Transmon Qubit constraints on dark matter-nucleon scattering, JHEP 07, 233, arXiv:2405.00112 [hep-ph].
- [27] P. Adari et al. (SENSEI), SENSEI: First Direct-Detection Results on sub-GeV Dark Matter from SENSEI at SNOLAB, (2023), arXiv:2312.13342 [astro-ph.CO].
- [28] J. Gao, Y. Hochberg, B. V. Lehmann, S. W. Nam, P. Szypryt, M. R. Vissers, and T. Xu, Detecting Light Dark Matter with Kinetic Inductance Detectors, (2024), arXiv:2403.19739 [hep-ph].
- [29] Y. Kahn and T. Lin, Searches for light dark matter using condensed matter systems, Rept. Prog. Phys. 85, 066901 (2022), arXiv:2108.03239 [hep-ph].
- [30] Y. Hochberg, Y. Kahn, N. Kurinsky, B. V. Lehmann, T. C. Yu, and K. K. Berggren, Determining Dark-Matter-Electron Scattering Rates from the Dielectric Function, Phys. Rev. Lett. 127, 151802 (2021), arXiv:2101.08263 [hep-ph].
- [31] C. Boyd, Y. Hochberg, Y. Kahn, E. D. Kramer, N. Kurinsky, B. V. Lehmann, and T. C. Yu, Directional detection of dark matter with anisotropic response functions, Phys. Rev. D 108, 015015 (2023), arXiv:2212.04505 [hep-ph].
- [32] S. Knapen, J. Kozaczuk, and T. Lin, Dark matter-electron scattering in dielectrics, Phys. Rev. D 104, 015031 (2021), arXiv:2101.08275 [hep-ph].
- [33] T. Trickle, Z. Zhang, K. M. Zurek, K. Inzani, and S. M. Griffin, Multi-Channel Direct Detection of Light Dark Matter: Theoretical Framework, JHEP 03, 036, arXiv:1910.08092 [hep-ph].
- [34] C. Schwemmbauer *et al.*, Direct dark matter searches using ALPS II's TES detection system, PoS **EPS-HEP2023**, 120 (2024).
- [35] G. G. Taylor, A. B. Walter, B. Korzh, B. Bumble, S. R. Patel, J. P. Allmaras, A. D. Beyer, R. O'Brient, M. D. Shaw, and E. E. Wollman, Low-noise single-photon counting superconducting nanowire detectors at infrared wavelengths up to 29 μm, Optica 10, 1672 (2023), arXiv:2308.15631 [quant-ph].
- [36] D. V. Reddy, R. R. Nerem, S. W. Nam, R. P. Mirin, and V. B. Verma, Superconducting nanowire single-photon detectors with 98% system detection efficiency at 1550 nm, Optica 7, 1649 (2020).
- [37] S. R. Patel, M. Colangelo, A. D. Beyer, G. G. Taylor, J. P. Allmaras, B. Bumble, E. E. Wollman, M. D. Shaw, K. K.

- Berggren, and B. Korzh, Improvements of readout signal integrity in mid-infrared superconducting nanowire single-photon detectors, Applied Physics Letters 124 (2024).
- [38] D. Y. Vodolazov, Single-photon detection by a dirty current-carrying superconducting strip based on the kinetic-equation approach, Physical Review Applied 7, 034014 (2017).
- [39] Y. P. Korneeva, N. Manova, I. Florya, M. Y. Mikhailov, O. Dobrovolskiy, A. Korneev, and D. Y. Vodolazov, Different single-photon response of wide and narrow superconducting $mo_x si_{1-x}$ strips, Phys. Rev. Appl. 13, 024011 (2020).
- [40] V. Verma et al., Single-photon detection in the mid-infrared up to 10 μ m wavelength using tungsten silicide superconducting nanowire detectors, APL photonics 6 (2021).
- [41] M. Colangelo, A. B. Walter, B. A. Korzh, E. Schmidt, B. Bumble, A. E. Lita, A. D. Beyer, J. P. Allmaras, R. M. Briggs, A. G. Kozorezov, et al., Large-area superconducting nanowire single-photon detectors for operation at wavelengths up to 7.4 μm, Nano Letters 22, 5667 (2022).
- [42] V. B. Verma *et al.*, Single-photon detection in the mid-infrared up to 10 micron wavelength using tungsten silicide superconducting nanowire detectors, APL Photonics Verma:2020gso (2020), arXiv:2012.09979 [physics.ins-det].
- [43] C. M. Natarajan, M. G. Tanner, and R. H. Hadfield, Superconducting nanowire single-photon detectors: physics and applications, Superconductor science and technology 25, 063001 (2012).
- [44] S. M. Griffin, G. D. Hadas, Y. Hochberg, K. Inzani, and B. V. Lehmann, Dark Matter–Electron Detectors for Dark Matter–Nuclei Interactions, appearing simultaneously with this work.
- [45] E. Armengaud *et al.* (EDELWEISS), Searching for low-mass dark matter particles with a massive Ge bolometer operated above-ground, Phys. Rev. D **99**, 082003 (2019), arXiv:1901.03588 [astro-ph.GA].
- [46] E. Armengaud et al. (EDELWEISS), Search for sub-GeV dark matter via the Migdal effect with an EDELWEISS germanium detector with NbSi transition-edge sensors, Phys. Rev. D 106, 062004 (2022), arXiv:2203.03993 [astro-ph.GA].
- [47] P. Agnes et al. (DarkSide-50), Search for low-mass dark matter WIMPs with 12^{*}ton-day exposure of DarkSide-50, Phys. Rev. D 107, 063001 (2023), arXiv:2207.11966 [hep-ex].
- [48] D. Franco, Light dark matter search with darkside-50 (2023), arXiv:2306.12151 [hep-ex].
- [49] I. Alkhatib *et al.* (SuperCDMS), Light Dark Matter Search with a High-Resolution Athermal Phonon Detector Operated Above Ground, Phys. Rev. Lett. **127**, 061801 (2021), arXiv:2007.14289 [hep-ex].
- [50] M. F. Albakry et al. (SuperCDMS), Search for low-mass dark matter via bremsstrahlung radiation and the Migdal effect in SuperCDMS, Phys. Rev. D 107, 112013 (2023), arXiv:2302.09115 [hep-ex].
- [51] A. H. Abdelhameed et al., First results from the cresst-iii low-mass dark matter program, Physical Review D 100, 10.1103/physrevd.100.102002 (2019).
- [52] D. Huang et al. (PandaX Collaboration), Search for Dark-Matter-Nucleon Interactions with a Dark Mediator in PandaX-4T, Phys. Rev. Lett. 131, 191002 (2023), arXiv:2308.01540 [hep-ex].
- [53] D. S. Akerib et al. (LUX), Results of a Search for Sub-GeV Dark Matter Using 2013 LUX Data, Phys. Rev. Lett. 122, 131301 (2019), arXiv:1811.11241 [astro-ph.CO].
- [54] R. Essig, J. Pradler, M. Sholapurkar, and T.-T. Yu, Relation between the Migdal Effect and Dark Matter-Electron Scattering in Isolated Atoms and Semiconductors, Phys. Rev. Lett. **124**, 021801 (2020), arXiv:1908.10881 [hep-ph].
- [55] L. Barak et al. (SENSEI), SENSEI: Direct-Detection Results on sub-GeV Dark Matter from a New Skipper-CCD, Phys. Rev. Lett. 125, 171802 (2020), arXiv:2004.11378 [astro-ph.CO].
- [56] D. Amaral et al. (SuperCDMS), Constraints on low-mass, relic dark matter candidates from a surface-operated SuperCDMS single-charge sensitive detector, Phys. Rev. D 102, 091101 (2020), arXiv:2005.14067 [hep-ex].
- [57] A. Aguilar-Arevalo et al. (DAMIC), Constraints on Light Dark Matter Particles Interacting with Electrons from DAMIC at SNOLAB, Phys. Rev. Lett. 123, 181802 (2019), arXiv:1907.12628 [astro-ph.CO].
- [58] R. Essig, T. Volansky, and T.-T. Yu, New Constraints and Prospects for sub-GeV Dark Matter Scattering off Electrons in Xenon, Phys. Rev. D 96, 043017 (2017), arXiv:1703.00910 [hep-ph].
- [59] P. Agnes et al. (DarkSide), Constraints on Sub-GeV Dark-Matter-Electron Scattering from the DarkSide-50 Experiment, Phys. Rev. Lett. 121, 111303 (2018), arXiv:1802.06998 [astro-ph.CO].
- [60] E. Aprile et al. (XENON), Light Dark Matter Search with Ionization Signals in XENON1T, Phys. Rev. Lett. 123, 251801 (2019), arXiv:1907.11485 [hep-ex].
- [61] H. An, M. Pospelov, J. Pradler, and A. Ritz, Direct Detection Constraints on Dark Photon Dark Matter, Phys. Lett. B747, 331 (2015), arXiv:1412.8378 [hep-ph].
- [62] R. Agnese et al. (SuperCDMS), First Dark Matter Constraints from a SuperCDMS Single-Charge Sensitive Detector, Phys. Rev. Lett. 121, 051301 (2018), [Erratum: Phys.Rev.Lett. 122, 069901 (2019)], arXiv:1804.10697 [hep-ex].
- [63] Q. Arnaud *et al.* (EDELWEISS), First germanium-based constraints on sub-MeV Dark Matter with the EDELWEISS experiment, Phys. Rev. Lett. **125**, 141301 (2020), arXiv:2003.01046 [astro-ph.GA].
- [64] A. Andrianavalomahefa et al. (FUNK Experiment), Limits from the Funk Experiment on the Mixing Strength of Hidden-Photon Dark Matter in the Visible and Near-Ultraviolet Wavelength Range, Phys. Rev. D 102, 042001 (2020), arXiv:2003.13144 [astro-ph.CO].
- [65] H. An, M. Pospelov, and J. Pradler, Dark Matter Detectors as Dark Photon Helioscopes, Phys. Rev. Lett. 111, 041302 (2013), arXiv:1304.3461 [hep-ph].
- [66] H. An, M. Pospelov, J. Pradler, and A. Ritz, New limits on dark photons from solar emission and keV scale dark matter, Phys. Rev. D 102, 115022 (2020), arXiv:2006.13929 [hep-ph].
- [67] R. Lasenby and A. Prabhu, Dark matter-electron scattering in materials: Sum rules and heterostructures, Phys. Rev. D 105, 095009 (2022), arXiv:2110.01587 [hep-ph].
- [68] R. H. Helm, Inelastic and Elastic Scattering of 187-Mev Electrons from Selected Even-Even Nuclei, Phys. Rev. 104, 1466

- (1956).
- [69] L. Baudis et al. (QROCODILE), To appear.
- [70] G. J. Feldman and R. D. Cousins, A Unified approach to the classical statistical analysis of small signals, Phys. Rev. D 57, 3873 (1998), arXiv:physics/9711021.
- [71] T. Emken, R. Essig, C. Kouvaris, and M. Sholapurkar, Direct Detection of Strongly Interacting Sub-GeV Dark Matter via Electron Recoils, JCAP **09**, 070, arXiv:1905.06348 [hep-ph].
- [72] A. J. Kerman, E. A. Dauler, W. E. Keicher, J. K. Yang, K. K. Berggren, G. Gol'Tsman, and B. Voronov, Kinetic-inductance-limited reset time of superconducting nanowire photon counters, Applied physics letters 88 (2006).
- [73] 3 Inch (76.2mm) Silicon Wafer Specifications, Silicon Materials Inc. (2022).
- [74] L. Baudis et al., Gator: a low-background counting facility at the Gran Sasso Underground Laboratory, JINST 6, P08010, arXiv:1103.2125 [astro-ph.IM].
- [75] G. R. Araujo, L. Baudis, Y. Biondi, A. Bismark, and M. Galloway, The upgraded low-background germanium counting facility Gator for high-sensitivity γ-ray spectrometry, JINST 17 (08), P08010, arXiv:2204.12478 [physics.ins-det].
- [76] E. Aprile et al. (XENON), The XENONnT dark matter experiment, Eur. Phys. J. C 84, 784 (2024), arXiv:2402.10446 [physics.ins-det].
- [77] D. R. García, D. Baur, J. Grigat, B. A. Hofmann, S. Lindemann, D. Masson, M. Schumann, M. von Sivers, and F. Toschi, GeMSE: a low-background facility for gamma-spectrometry at moderate rock overburden, JINST 17 (04), P04005, arXiv:2202.06540 [physics.ins-det].
- [78] E. Aprile et al. (XENON), Material radiopurity control in the XENONnT experiment, Eur. Phys. J. C 82, 599 (2022), arXiv:2112.05629 [physics.ins-det].