

# Work fluctuations for a confined Brownian particle: the role of initial conditions

Giovanni Battista Carollo<sup>1\*</sup>, Massimiliano Semeraro<sup>1</sup>, Giuseppe Gonnella<sup>1</sup> and Marco Zamparo<sup>1</sup>

<sup>1</sup>Dipartimento di Fisica, Università degli Studi di Bari and INFN, Sezione di Bari, via Amendola 173, 70126 Bari, Italy

E-mail: \* giovanni.carollo@uniba.it

July 2023

**Abstract.** We study the large fluctuations of the work injected by the random force into a Brownian particle under the action of a confining harmonic potential. In particular, we compute analytically the rate function for generic uncorrelated initial conditions, showing that, depending on the initial spread, it can exhibit no, one, or two singularities associated to the onset of linear tails. A dependence on the potential strength is observed for large initial spreads (entailing two singularities), which is lost for stationary initial conditions (giving one singularity) and concentrated initial values (no singularity). We discuss the mechanism responsible for the singularities of the rate function, identifying it as a big jump in the initial values. Analytical results are corroborated by numerical simulations.

*Keywords:* Nonequilibrium systems, Brownian particle, Additive functionals, Large deviation principles, Dynamical phase transitions, Big-jump phenomena

## 1. Introduction

Rare events represent an active research field in physics, mathematics and natural sciences [1, 2]. One way to describe them is suggested by large deviation theory [3, 4], which provides a quantitative evaluation of probabilities of events beyond the regime of normal fluctuations. This theory also offers the possibility to extend the usual equilibrium free-energy approach of statistical physics to non-equilibrium and dynamical contexts [5]. In fact, given an extensive physical observable  $W_\tau$  computed by cumulating a large number  $\tau$  of microscopic events, if a large deviation principle holds, then the asymptotics of the probability distribution  $P(W_\tau/\tau = w)$  can be characterised by the rate function  $I(w) = -\lim_{\tau \uparrow \infty} \frac{1}{\tau} \log P(W_\tau/\tau = w)$ , playing indeed a role similar to a free-energy.

A singularity in the rate function can separate the regime of typical fluctuations around the mean from the regime of far rare events. In dynamical contexts, singularities of this kind are associated with dynamical phase transitions [6–18]. In particular, if  $W_\tau$

is an observable measured along the trajectories of a given system, a singularity in the graph of the rate function  $I(w)$  can mark a phase separation in trajectory space. A relevant question is which are the trajectories contributing to the different regimes of  $I(w)$ . A possible answer could come from the so-called single big-jump principle [19–22], which explains rare events not in terms of an accumulation of many small microscopic events but solely as an effect of the biggest one. It would be interesting to analyse this principle in the context of dynamical phase transitions.

The dynamics of Brownian particles offers the possibility to deepen our understanding of the above subjects. Ref. [23] studied the work done by the thermal bath force on a single underdamped Brownian particle. In particular, the rate function of the work for a free particle was computed and, in the stationary regime, a singularity and an associated linear tail were found at negative values of the work. The consequences on the non validity of the Fluctuation Relation were discussed. Then, the effects of a confining potential were considered. A confining potential at the level of a single particle, in addition to having an intrinsic interest as experimentally realisable by means of an optical trap, can mimic the trapping created by other particles at finite densities, and has been studied with also this purpose [24–26]. Arguments were given in Ref. [23] to conclude that the presence of a harmonic potential would not modify the rate function for the thermal bath work with respect to the free case. Singular rate functions for trajectory dependent quantities have also been found for Brownian particles in a moving potential [27,28] or in contact with several baths [29], for Brownian particles under the action of an additional Gaussian force [30,31], for single harmonically confined active particles [32] and for active Brownian particles at finite densities [33–37].

In this paper, we consider again a harmonically confined Brownian particle and compute analytically the rate function of the work done by the random force of the thermal bath. We extend the analysis to the case of generic uncorrelated initial conditions. Our results prove the claims made in Ref. [23], as they show that the rate function does not depend on the strength of the potential in the stationary regime and for concentrated initial values. For generic initial conditions, we demonstrate that the rate function always possesses a singularity at a value of the work smaller than the mean work, except for the limiting case of concentrated initial values where such singularity moves to the boundary. This singularity corresponds to the singularity observed in Ref. [23] for the stationary, free particle. In addition, we demonstrate that a second singularity emerges above the mean work when the spread of the initial conditions is large enough. Each singularity is the beginning point of an associated linear tail in the graph of the rate function. We provide an interpretation of the singularities in terms of the single big-jump principle, showing that trajectories in the linear tail regimes are characterised by a big jump in the initial values.

The paper is organised as follows. In Section 2 we present the model and introduce the work injected by the random force. In this section, we also report a brief summary of the analytical approach developed in Ref. [38], which we use to compute the rate function. Section 3 is devoted to the computation of the scaled cumulant generating

function (SCGF) and the rate function, the latter being the Legendre transform of the former. In Section 4 we investigate on the trajectories phenomenology in order to explain the mechanism that causes the singularities of the rate function. Finally, Section 5 summarises our findings and future perspectives.

## 2. Model and Methods

### 2.1. Definition of the model

We consider a single unit-mass Brownian particle in one dimension under the action of a harmonic potential described by the following Langevin equation

$$\ddot{x}(t) = -\gamma\dot{x}(t) - kx(t) + \sqrt{2D}\eta(t), \quad (1)$$

where  $x(t)$  is the particle position,  $\gamma$  is the viscous friction coefficient,  $k$  (the potential strength) is the elastic constant,  $\eta(t)$  (the random force) is a Gaussian white noise with  $\langle\eta(t)\rangle = 0$  and  $\langle\eta(t)\eta(s)\rangle = \delta(t-s)$  and  $D$  is the diffusion coefficient. Following Ref. [23], we interpret  $-\gamma\dot{x}(t)$  and  $\sqrt{2D}\eta(t)$  as generic energy dissipation and injection channels, respectively, so that throughout calculations we keep  $D$  unspecified. The usual case of an equilibrium thermal bath at temperature  $T$  is recovered by fixing  $D = \gamma k_B T$  with  $k_B$  the Boltzmann constant, as prescribed by the Einstein relation. Introducing the velocity  $v(t)$ , Eq. (1) is recast into the following system of first-order differential equations

$$\begin{cases} \dot{x}(t) = v(t) \\ \dot{v}(t) = -\gamma v(t) - kx(t) + \sqrt{2D}\eta(t) \end{cases}, \quad (2)$$

with initial conditions  $x(0)$  and  $v(0)$ , to which we will refer as the equations of motion. We consider uncorrelated Gaussian initial conditions with zero mean and standard deviations  $\sigma_x$  for the position and  $\sigma_v$  for the velocity. The case of a stationary process is obtained with  $\sigma_x^2 = D/k\gamma$  and  $\sigma_v^2 = D/\gamma$  [39].

We will study the probability distribution of the work injected by the random force into the Brownian particle up to time  $\tau$ , defined as

$$\begin{aligned} W_\tau &\equiv \sqrt{2D} \int_0^\tau \eta(t)\dot{x}(t) dt \\ &= \frac{1}{2}[v^2(\tau) - v^2(0)] + \frac{k}{2}[x^2(\tau) - x^2(0)] + \gamma \int_0^\tau v(t)\dot{x}(t) dt, \end{aligned} \quad (3)$$

where in the second row we have used the  $\eta(t)$  expression extracted from Eq. (2). Our goal is in fact to compute analytically the rate function  $I(w)$  of the work injected per unit time:

$$I(w) \equiv -\lim_{\tau \uparrow \infty} \frac{1}{\tau} \log P\left(\frac{W_\tau}{\tau} = w\right),$$

where  $P(W_\tau/\tau = w)$  is the probability distribution expressed by the path integral

$$P\left(\frac{W_\tau}{\tau} = w\right) = \int \mathcal{P}_\tau \delta(W_\tau - w\tau) \mathcal{D}x \mathcal{D}v$$

with path probability

$$\mathcal{P}_\tau \propto e^{-\frac{1}{2} \left[ \frac{x(0)}{\sigma_x} \right]^2 - \frac{1}{2} \left[ \frac{v(0)}{\sigma_v} \right]^2} e^{-\frac{1}{4D} \int_0^\tau [\dot{v}(t) + \gamma v(t) + kx(t)]^2 dt} \delta(v(\tau) - \dot{x}(\tau)),$$

which weighs each trajectory realisation combining the distribution of the initial values with the Onsager-Machlup weight [40]. To compute the rate function  $I(w)$ , we follow the approach developed in Ref. [38], which is briefly summarised in the next subsection. Application of this approach to our problem is made in Section 3.

We mention that an alternative approach to deal with the work injected by a Gaussian external force into an underdamped Brownian particle is suggested in Refs. [28,30,31]. Although both methods are ultimately traced back to Gaussian integrals for computational purposes, the theory developed in Ref. [38] provides, with mathematical rigour, a large deviation principle for a general class of quadratic functionals and a comprehensive recipe for evaluating their rate functions.

## 2.2. Overview of the analytical approach

In order to evaluate the rate function  $I(w)$ , we resort to the approach recently proposed in Ref. [38] for quadratic functionals of stable Gauss-Markov chains, whose applicability to our problem is feasible upon a convenient time discretization. Results for the original problem are later obtained by performing a continuum limit. Let  $\{X_n\}_{n \geq 0}$  be a Markov chain taking values in  $\mathbb{R}^d$  (in our case  $d = 2$ , corresponding to position and velocity), and assume that there exist a drift matrix  $S$  with spectral radius  $\rho(S) < 1$  and an invertible, diagonal diffusion matrix  $C$  such that

$$X_{n+1} = SX_n + CG_n, \quad (4)$$

where  $\{G_n\}_{n \geq 0}$  is a sequence of i.i.d. standard Gaussian random vectors valued in  $\mathbb{R}^d$ . Suppose that the initial state  $X_0$  is a Gaussian random vector independent of  $\{G_n\}_{n \geq 0}$  with zero mean and positive-definite covariance matrix  $\Sigma_0$ . The chain (4) is stationary if and only if  $\Sigma_0 = \Sigma_s \equiv \sum_{m \geq 0} S^m C^2 (S^\top)^m$ ,  $\top$  denoting transposition, and the request on the spectral radius ensures that  $\Sigma_s$  actually exists. Let also

$$W_N = \frac{1}{2} \langle X_0, LX_0 \rangle + \frac{1}{2} \sum_{n=0}^N \langle X_n, UX_n \rangle + \frac{1}{2} \langle X_N, RX_N \rangle + \sum_{n=1}^N \langle X_n, VX_{n-1} \rangle \quad (5)$$

be a quadratic functional of the chain, where  $\langle \cdot, \cdot \rangle$  is the Euclidean scalar product and  $L$ ,  $U$ ,  $R$ , and  $V$  are  $d \times d$  real matrices with  $L$ ,  $U$ , and  $R$  symmetric. With full probability, the typical value of  $W_N$  is given by the following law of large numbers [38]

$$\lim_{N \uparrow \infty} \frac{W_N}{N} = \frac{1}{2} \text{tr} [(U + V^\top S + S^\top V) \Sigma_s]. \quad (6)$$

The theory developed in Ref. [38] describes the large deviations of  $W_N$ . To expose it, we need to formulate some mathematical details. For each real numbers  $\mu$  and  $\theta$  we introduce the Hermitian matrix

$$F_\mu(\theta) = C^{-2} + S^\top C^{-2} S - \mu U - (C^{-2} S + \mu V) e^{-i\theta} - (C^{-2} S + \mu V)^\top e^{i\theta}, \quad (7)$$

where  $i$  is the imaginary unit, and we term *primary domain* the set  $O$  of  $\mu$  for which  $F_\mu(\theta)$  is positive definite for all  $\theta$ . It turns out that  $O$  is an interval  $(\tilde{\mu}_-, \tilde{\mu}_+)$  with  $\tilde{\mu}_\pm$  extended real numbers, i.e.,  $\tilde{\mu}_\pm \in \mathbb{R} \cup \{-\infty, +\infty\}$ . For  $\mu \in O = (\tilde{\mu}_-, \tilde{\mu}_+)$ , it is possible to define the integrals

$$\varphi(\mu) \equiv -\frac{1}{4\pi} \int_0^{2\pi} d\theta \log \det F_\mu(\theta) - \log \det C, \quad (8)$$

$$\Phi_\mu(n) \equiv \frac{1}{2\pi} \int_0^{2\pi} d\theta e^{-in\theta} F_\mu^{-1}(\theta), \quad n \in \mathbb{Z}. \quad (9)$$

The matrices

$$\begin{aligned} H_\mu &\equiv I + (C^{-2}S + \mu V)\Phi_\mu(1), \\ K_\mu &\equiv I + \Phi_\mu(1)(C^{-2}S + \mu V), \end{aligned} \quad (10)$$

with  $I$  the identity matrix, can be shown to be invertible [38] and

$$\begin{aligned} \mathcal{L}_\mu &\equiv \Sigma_0^{-1} + S^\top C^{-2}S - \mu L - (S^\top C^{-2} + \mu V^\top)\Phi_\mu(0)H_\mu^{-1}(C^{-2}S + \mu V), \\ \mathcal{R}_\mu &\equiv C^{-2} - \mu R - (C^{-2}S + \mu V)K_\mu^{-1}\Phi_\mu(0)(S^\top C^{-2} + \mu V^\top) \end{aligned} \quad (11)$$

can be proved to be Hermitian [38]. The interval  $E \equiv (\mu_-, \mu_+) \subseteq O$  in which  $\mathcal{L}_\mu$  and  $\mathcal{R}_\mu$  are simultaneously positive definite is termed *effective domain*. We are now in the position to state the following large deviation result [38]. The SCGF of  $W_N/N$  in the large  $N$  limit, in symbols  $\lim_{N \uparrow \infty} \frac{1}{N} \ln \langle e^{\mu W_N} \rangle$ , turns out to be the function (8) with domain  $E$  fulfilling

$$-\infty \leq \tilde{\mu}_- \leq \mu_- < 0 < \mu_+ \leq \tilde{\mu}_+ \leq +\infty.$$

Moreover, the quadratic functional  $W_N/N$  satisfies a large deviation principle with rate function  $J(w)$  given by the Legendre transform of the function (8) in  $E$ , i.e.

$$J(w) = \sup_{\mu \in E} \{w\mu - \varphi(\mu)\}. \quad (12)$$

Within the effective domain  $E$ , the SCGF is differentiable, and the limits  $\lim_{\mu \downarrow \mu_-} \varphi'(\mu) \equiv w_-$  and  $\lim_{\mu \uparrow \mu_+} \varphi'(\mu) \equiv w_+$  exist by convexity. When  $\tilde{\mu}_- < \mu_-$  and/or  $\mu_+ < \tilde{\mu}_+$ , the SCGF is non-steep at the boundaries, i.e.,  $w_\pm$  are finite, and the general expression for the corresponding rate function is

$$J(w) = \begin{cases} w\mu_- - \varphi(\mu_-) & \text{if } w \leq w_- \\ j(w) & \text{if } w_- < w < w_+ \\ w\mu_+ - \varphi(\mu_+) & \text{if } w \geq w_+ \end{cases}$$

where  $j(w)$  is a convex function connecting continuously at  $w_\pm$  along with its first derivative. The rate function is characterised by second-order singularities at  $w_\pm$  and linear tails outside the interval  $(w_-, w_+)$ . Thus, whenever the effective domain is smaller than the primary one, at least one linear stretch in the rate function occurs. We stress that the matrices  $\Sigma_0$ ,  $L$ , and  $R$  neither affect the typical value of  $W_N$  nor the SCGF function expression and the primary domain. Instead, they play a crucial role in determining the effective domain extension, and hence in determining the occurrence of singularities and linear tails in the graph of the rate function.

### 3. Scaled cumulant generating function and rate function

In this section we apply the above method to our problem. Subsection 3.1 introduces a convenient time discretization. Subsection 3.2 gives the SCGF, whereas the effective domain is discussed in Subsection 3.3. Finally, the rate function is investigated in Subsection 3.4. The reader interested only in the latter can directly go over to the last subsection.

#### 3.1. Discretization

By time discretization, we recast the equations of motion (2) and the work (3) as a Gauss-Markov chain and a quadratic functional, respectively. To make a contact with the framework of Ref. [38], time discretization must provide an invertible, diagonal diffusion matrix  $C$ . To this aim we introduce a fictitious noise in the upper equation of Eq. (2) with vanishing diffusion coefficient in the continuum limit. Specifically, we divide the time interval of duration  $\tau$  in Eq. (3) into the sum of  $N$  time steps of size  $\epsilon$ , so that  $\tau = N\epsilon$ , and approximate the position and velocity derivatives as  $\frac{dx(t)}{dt} \simeq \frac{x_{n+1} - x_n}{\epsilon}$  and  $\frac{dv(t)}{dt} \simeq \frac{v_{n+1} - v_n}{\epsilon}$ , with discrete-time position  $x_n \equiv x(n\epsilon)$  and discrete-time velocity  $v_n \equiv v(n\epsilon)$ . In this way, we turn the equations of motion (2) into the following Markov chain

$$\begin{cases} x_{n+1} = x_n + v_n \epsilon + \sqrt{2\epsilon D_F} \xi_n \\ v_{n+1} = -k\epsilon x_n + (1 - \gamma\epsilon)v_n + \sqrt{2\epsilon D} \eta_n \end{cases}, \quad (13)$$

where  $\{\xi_n\}_{n \geq 0}$  and  $\{\eta_n\}_{n \geq 0}$  are two independent sequences of i.i.d. standard Gaussian random variables and  $D_F$  is a fictitious diffusion coefficient that goes to zero when  $\epsilon \downarrow 0$ . The precise dependence of  $D_F$  on  $\epsilon$  is irrelevant, but we suppose that  $D_F \propto \epsilon$  for simplicity. Results for the original continuum system will be obtained by performing the *continuum limit*  $\epsilon \downarrow 0$ . The drift and diffusion matrix extracted from Eq. (13) are

$$S \equiv \begin{pmatrix} 1 & \epsilon \\ -k\epsilon & 1 - \gamma\epsilon \end{pmatrix} \quad \text{and} \quad C \equiv \begin{pmatrix} \sqrt{2\epsilon D_F} & 0 \\ 0 & \sqrt{2\epsilon D} \end{pmatrix}. \quad (14)$$

The eigenvalues of  $S$  are  $1 - \frac{\epsilon}{2}(\gamma \pm \sqrt{\gamma^2 - 4k})$ , so that  $\rho(S) < 1$  for all sufficiently small  $\epsilon$ . Thus, the stationary covariance matrix exists for all sufficiently small  $\epsilon$  and reads

$$\begin{aligned} \Sigma_s &\equiv \sum_{m \geq 0} S^m C^2 (S^\top)^m \\ &= \begin{pmatrix} \frac{2D(2-\gamma\epsilon+k\epsilon^2)+2D_F(2\gamma^2+2k-\gamma^3\epsilon-2\gamma k\epsilon+k\gamma^2\epsilon^2)}{k(\gamma-k\epsilon)(4-2\gamma\epsilon+k\epsilon^2)} & -\frac{2D\epsilon+2D_F(2\gamma-\gamma^2\epsilon-k\epsilon+\gamma k\epsilon^2)}{(\gamma-k\epsilon)(4-2\gamma\epsilon+k\epsilon^2)} \\ -\frac{2D\epsilon+2D_F(2\gamma-\gamma^2\epsilon-k\epsilon+\gamma k\epsilon^2)}{(\gamma-k\epsilon)(4-2\gamma\epsilon+k\epsilon^2)} & \frac{4D+2D_F(2k-\gamma k\epsilon+k^2\epsilon^2)}{(\gamma-k\epsilon)(4-2\gamma\epsilon+k\epsilon^2)} \end{pmatrix} \\ &= \begin{pmatrix} \frac{D}{k\gamma} & 0 \\ 0 & \frac{D}{\gamma} \end{pmatrix} + \mathcal{O}(\epsilon). \end{aligned}$$

The leading order corresponds to the stationary covariance matrix for the continuum system [39], as expected.

Concerning the work injected by the random force into the Brownian particle, the integral contribution in Eq. (3) is discretized according to the trapezoidal rule for convenience as  $\int_0^\tau v(t)\dot{x}(t)dt \simeq \frac{1}{2} \sum_{n=0}^{N-1} (v_{n+1} + v_n)(x_{n+1} - x_n)$ , so that  $W_\tau \simeq W_N$  with the discrete-time work

$$W_N = \frac{1}{2}(v_N^2 + kx_N^2 + \gamma x_N v_N) - \frac{1}{2}(v_0^2 + kx_0^2 + \gamma x_0 v_0) + \frac{\gamma}{2} \sum_{n=1}^N (v_{n-1}x_n - v_n x_{n-1}). \quad (15)$$

Once  $W_N$  is recast as in Eq. (5), we find

$$-L = R \equiv \begin{pmatrix} k & \frac{\gamma}{2} \\ \frac{\gamma}{2} & 1 \end{pmatrix}, \quad U \equiv \begin{pmatrix} 0 & 0 \\ 0 & 0 \end{pmatrix}, \quad V \equiv \begin{pmatrix} 0 & \frac{\gamma}{2} \\ -\frac{\gamma}{2} & 0 \end{pmatrix}. \quad (16)$$

From Eq. (6), with full probability the typical value of the discrete-time work turns out to be

$$\lim_{N \uparrow \infty} \frac{W_N}{N} = \frac{\gamma\epsilon(D + D_F k)}{\gamma - k\epsilon} = D\epsilon + \mathcal{O}(\epsilon^2).$$

This formula and  $\tau = N\epsilon$  give the typical value of the work for the continuum system:  $\langle w \rangle \equiv \lim_{\tau \uparrow \infty} W_\tau/\tau = D$ . To conclude, we observe that if  $J(w) \equiv -\lim_{N \uparrow \infty} \frac{1}{N} \log P(W_N/N = w)$  denotes the rate function of  $W_N/N$  in Eq. (12), then the rate function  $I(w)$  of  $W_\tau/\tau$  is

$$I(w) = \lim_{\epsilon \downarrow 0} \frac{J(\epsilon w)}{\epsilon} = \limsup_{\epsilon \downarrow 0} \left\{ w\mu - \frac{\varphi(\mu)}{\epsilon} \right\}. \quad (17)$$

### 3.2. Scaled cumulant generating function

Here we aim to evaluate the SCGF  $\varphi(\mu)$  in Eq. (17). The first step is the knowledge of the Hermitian matrix  $F_\mu(\theta)$  defined by Eq. (7). From Eq. (14) and Eq. (16), we find

$$F_\mu(\theta) = \begin{pmatrix} l_{11} + m_{11} \cos \theta & l_{12} + m_{12} \cos \theta - ip_{12} \sin \theta \\ l_{12} + m_{12} \cos \theta + ip_{12} \sin \theta & l_{22} + m_{22} \cos \theta \end{pmatrix},$$

where the explicit expressions of the coefficients are

$$\begin{aligned} l_{11} &\equiv \frac{1}{D_F \epsilon} + \frac{k^2}{2D} \epsilon, & m_{11} &\equiv -\frac{1}{D_F \epsilon}, \\ l_{12} &\equiv -\frac{k}{2D} + \frac{1}{2D_F} + \frac{\gamma k}{2D} \epsilon, & m_{12} &\equiv \frac{k}{2D} - \frac{1}{2D_F}, & p_{12} &\equiv \gamma \mu + \frac{k}{2D} + \frac{1}{2D_F}, \\ l_{22} &\equiv \frac{1}{D\epsilon} - \frac{\gamma}{D} + \left( \frac{\gamma^2}{2D} + \frac{1}{2D_F} \right) \epsilon, & m_{22} &\equiv \frac{\gamma}{D}. \end{aligned}$$

We note that only the coefficient  $p_{12}$  depends on the variable  $\mu$ . The determinant of  $F_\mu(\theta)$  is given by

$$\det F_\mu(\theta) = \frac{1}{DD_F} (a_0 + a_1 \cos \theta + a_2 \cos^2 \theta),$$

where

$$\begin{aligned} a_0 &\equiv \frac{1}{\epsilon^2} - \frac{\gamma}{\epsilon} - DD_F\gamma^2\mu^2 - D_F\gamma k\mu - D\gamma\mu + \frac{\gamma^2}{2} - \frac{\gamma k}{2}\epsilon + \frac{k^2}{4}\epsilon^2, \\ a_1 &\equiv -\frac{2}{\epsilon^2} + \frac{2\gamma}{\epsilon} - k - \frac{\gamma^2}{2} + \frac{\gamma k}{2}\epsilon, \\ a_2 &\equiv \frac{1}{\epsilon^2} - \frac{\gamma}{\epsilon} + DD_F\gamma^2\mu^2 + k + \gamma k\mu D_F + \gamma\mu D. \end{aligned}$$

According to Sylvester's criterion, the Hermitian matrix  $F_\mu(\theta)$  is positive definite if and only if its upper left entry and its determinant are positive. The former is positive for all  $\theta$ ,  $\mu$ , and  $\epsilon > 0$ . For  $\epsilon > 0$  small enough, the latter is positive for all  $\theta$  provided that  $\mu \in (\tilde{\mu}_-, \tilde{\mu}_+)$  with

$$\tilde{\mu}_\pm \equiv \frac{-(D + D_F k) \pm \sqrt{DD_F\gamma^2 + (D + D_F k)^2 + D_F D k(k\epsilon - 2\gamma)\epsilon}}{2DD_F\gamma}.$$

Therefore, recalling the discussion in Subsection 2.2, the primary domain of the SCGF  $\varphi(\mu)$  is  $O = (\tilde{\mu}_-, \tilde{\mu}_+)$ . Bearing in mind that  $D_F \propto \epsilon$ , we note that

$$\begin{aligned} \tilde{\mu}_+ &= \frac{\gamma}{4D} + \mathcal{O}(\epsilon), \\ \tilde{\mu}_- &= -\frac{1}{D_F\gamma} + \mathcal{O}(\epsilon^0). \end{aligned} \tag{18}$$

We can now compute the function  $\varphi(\mu)$ . For  $\mu \in O$ , we have the identity

$$\frac{1}{2\pi} \int_0^{2\pi} d\theta \log(a_0 + a_1 \cos \theta + a_2 \cos^2 \theta) = 2 \log \left( \frac{g_1 + g_2 + \sqrt{2(a_0 - a_2 + g_1 g_2)}}{4} \right) \tag{19}$$

with

$$\begin{aligned} g_1 &\equiv \sqrt{a_0 - a_1 + a_2} = \frac{2}{\epsilon} - \gamma + \frac{k\epsilon}{2}, \\ g_2 &\equiv \sqrt{a_0 + a_1 + a_2} = \frac{k\epsilon}{2}. \end{aligned} \tag{20}$$

Thus, combining Eq. (8) with Eq. (19), we get the explicit expression

$$\begin{aligned} \varphi(\mu) &= -\log \left( \frac{g_1 + g_2 + \sqrt{2(a_0 - a_2 + g_1 g_2)}}{4} \right) - \log(2\epsilon) \\ &= \frac{1}{2} \left[ \gamma - \sqrt{\gamma(\gamma - 4D\mu)} \right] \epsilon + \mathcal{O}(\epsilon^2). \end{aligned}$$

We define

$$\phi(\mu) \equiv \lim_{\epsilon \downarrow 0} \frac{\varphi(\mu)}{\epsilon} = \frac{\gamma}{2} \left( 1 - \sqrt{1 - \frac{4D\mu}{\gamma}} \right), \tag{21}$$

to which we refer as the SCGF for the continuum system. This function is defined on the primary domain  $(-\infty, \gamma/4D)$ , which, manifestly, is the continuum limit of Eq. (18).

### 3.3. Effective domain

Here we establish the effective domain  $E$  in Eq. (17). To this aim, the explicit expressions of the matrices  $\mathcal{L}_\mu$  and  $\mathcal{R}_\mu$  in Eq. (11) are needed. This requires at first to compute the matrices  $\Phi_\mu(0)$  and  $\Phi_\mu(1)$  in Eq. (9) for  $\mu \in O$ . All the involved integrals in  $\Phi_\mu(0)$  and  $\Phi_\mu(1)$  fall within the following general case:

$$\begin{aligned} & \frac{1}{2\pi} \int_0^{2\pi} d\theta \frac{\zeta_0 + \zeta_1 \cos \theta + \zeta_2 \cos^2 \theta}{a_0 + a_1 \cos \theta + a_2 \cos^2 \theta} = \\ & = \frac{(a_2 \zeta_0 - \zeta_2 a_0)(g_1 + g_2) + (a_2 \zeta_1 - \zeta_2 a_1)(g_1 - g_2)}{a_2 g_1 g_2 \sqrt{2(a_0 - a_2 + g_1 g_2)}} + \frac{\zeta_2}{a_2}, \end{aligned}$$

where  $g_1$  and  $g_2$  are as in Eq. (20), whereas  $\zeta_0$ ,  $\zeta_1$ , and  $\zeta_2$  are generic numbers. Thus, for  $\mu \in O$ , we find

$$\begin{aligned} \Phi_\mu(0) &= \frac{DD_F(g_1 + g_2)}{g_1 g_2 \sqrt{2(a_0 - a_2 + g_1 g_2)}} \begin{pmatrix} l_{22} & -l_{12} \\ -l_{12} & l_{11} \end{pmatrix} \\ &+ \frac{DD_F(g_1 - g_2)}{g_1 g_2 \sqrt{2(a_0 - a_2 + g_1 g_2)}} \begin{pmatrix} m_{22} & -m_{12} \\ -m_{12} & m_{11} \end{pmatrix}, \\ \Phi_\mu(1) &= \frac{DD_F(g_1 - g_2)}{g_1 g_2 \sqrt{2(a_0 - a_2 + g_1 g_2)}} \begin{pmatrix} l_{22} & -l_{12} \\ -l_{12} & l_{11} \end{pmatrix} \\ &+ \frac{DD_F}{a_2} \left\{ 1 - \frac{a_0(g_1 + g_2) + a_1(g_1 - g_2)}{g_1 g_2 \sqrt{2(a_0 - a_2 + g_1 g_2)}} \right\} \begin{pmatrix} m_{22} & -m_{12} \\ -m_{12} & m_{11} \end{pmatrix} \\ &+ \frac{DD_F}{a_2} \left\{ 1 - \frac{(a_0 + a_2)(g_1 + g_2) + a_1(g_1 - g_2)}{g_1 g_2 \sqrt{2(a_0 - a_2 + g_1 g_2)}} \right\} \begin{pmatrix} 0 & -p_{12} \\ p_{12} & 0 \end{pmatrix}. \end{aligned}$$

Combining these expressions with Eq. (10) and Eq. (11), expanding around  $\epsilon = 0$  with  $D_F \propto \epsilon$ , a lengthy calculation that we omit gives the following simple result for the leading order of the matrices  $\mathcal{L}_\mu$  and  $\mathcal{R}_\mu$ :

$$\begin{aligned} \mathcal{L}_\mu &= \begin{pmatrix} k \frac{-\gamma + \sqrt{\gamma(\gamma - 4D\mu) + 2D\mu}}{2D} + \frac{1}{\sigma_x^2} & 0 \\ 0 & \frac{-\gamma + \sqrt{\gamma(\gamma - 4D\mu) + 2D\mu}}{2D} + \frac{1}{\sigma_v^2} \end{pmatrix} + \mathcal{O}(\epsilon), \\ \mathcal{R}_\mu &= \frac{\gamma + \sqrt{\gamma(\gamma - 4D\mu)} - 2D\mu}{2D} \begin{pmatrix} k & 0 \\ 0 & 1 \end{pmatrix} + \mathcal{O}(\epsilon). \end{aligned}$$

The interval  $E \equiv (\mu_-, \mu_+)$  accounts for those  $\mu \in O$  that make  $\mathcal{L}_\mu$  and  $\mathcal{R}_\mu$  positive-definite at the same time. It is straightforward to check that, at small  $\epsilon$ , the matrix  $\mathcal{R}_\mu$  is positive definite for all  $\mu$  in the primary domain  $O$ . Instead, at small  $\epsilon$ , the matrix  $\mathcal{L}_\mu$  is positive definite only if both the diagonal entries of the leading order are positive, that is only if

$$\sqrt{\gamma(\gamma - 4D\mu)} + 2D\mu > \gamma - \frac{2D}{\max\{k\sigma_x^2, \sigma_v^2\}}. \quad (22)$$

In this way, the effective domain of the SCGF in the continuum limit, which is  $\phi(\mu)$  given by Eq. (21), is the set of numbers  $\mu < \gamma/4D$  satisfying Eq. (22). Solving Eq. (22), for the continuum system we finally find  $E = (\mu_-, \mu_+)$  with

$$\begin{aligned} \mu_- &= -\frac{1}{M} - \sqrt{\frac{\gamma}{DM}}, & M &\equiv \max\{k\sigma_x^2, \sigma_v^2\}, \\ \mu_+ &= \begin{cases} \frac{\gamma}{4D} & \text{if } M \leq 4D/\gamma \\ -\frac{1}{M} + \sqrt{\frac{\gamma}{DM}} & \text{if } M > 4D/\gamma \end{cases}. \end{aligned} \quad (23)$$

We note that  $\mu_- > \tilde{\mu}_- = -\infty$  for every choice of the parameters, so that  $\phi(\mu)$  is non-steep at  $\mu_-$  in any situation, except for the limiting case of concentrated initial values defined by the limits  $\sigma_x, \sigma_v \downarrow 0$ . With  $\phi(\mu)$  given by Eq. (21) and  $\mu_{\pm}$  given by Eq. (23), from Eq. (17) we get

$$I(w) = \sup_{\mu \in (\mu_-, \mu_+)} \{w\mu - \phi(\mu)\}. \quad (24)$$

### 3.4. Rate function

Here we investigate  $I(w)$  given by Eq. (24), which constitutes the rate function for the continuum system and is one of the main objectives of the paper. Using Eq. (21) for  $\phi(\mu)$  and Eq. (23) for  $\mu_{\pm}$ , when  $M \equiv \max\{k\sigma_x^2, \sigma_v^2\} \leq 4D/\gamma$  we find

$$I(w) = \begin{cases} w\mu_- + \phi(\mu_-) = \sqrt{\frac{D\gamma}{M}} - w\left(\frac{1}{M} + \sqrt{\frac{\gamma}{DM}}\right) & \text{if } w \leq w_- \\ \frac{\gamma}{4Dw}(w - D)^2 & \text{if } w > w_- \end{cases}$$

with

$$w_- \equiv \lim_{\mu \downarrow \mu_-} \phi'(\mu) = \frac{D}{\sqrt{1 - \frac{4D}{\gamma}\mu_-}} = \frac{D}{1 + \sqrt{\frac{4D}{\gamma M}}} > 0.$$

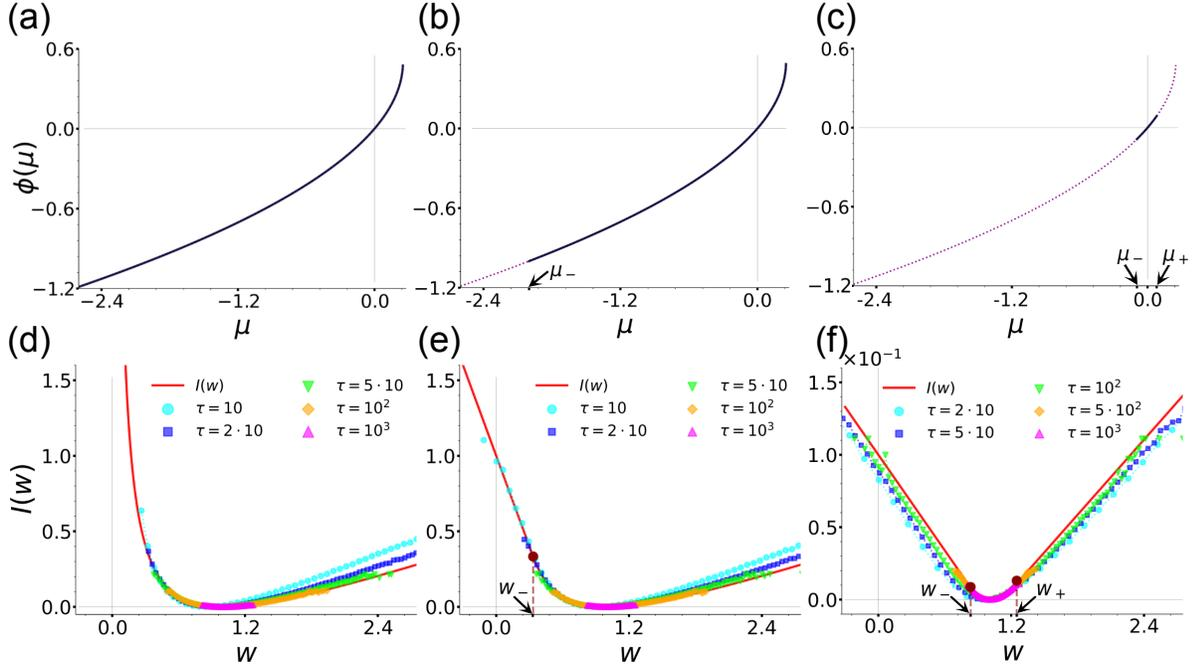
If instead  $M \equiv \max\{k\sigma_x^2, \sigma_v^2\} > 4D/\gamma$ , then we get

$$I(w) = \begin{cases} w\mu_- - \phi(\mu_-) = \sqrt{\frac{D\gamma}{M}} - w\left(\frac{1}{M} + \sqrt{\frac{\gamma}{DM}}\right) & \text{if } w \leq w_- \\ \frac{\gamma}{4Dw}(w - D)^2 & \text{if } w_- < w < w_+ \\ w\mu_+ - \phi(\mu_+) = w\left(\sqrt{\frac{\gamma}{DM}} - \frac{1}{M}\right) - \sqrt{\frac{D\gamma}{M}} & \text{if } w \geq w_+ \end{cases},$$

where  $w_-$  is as before and

$$w_+ \equiv \lim_{\mu \uparrow \mu_+} \phi'(\mu) = \frac{D}{\sqrt{1 - \frac{4D}{\gamma}\mu_+}} = \frac{D}{1 - \sqrt{\frac{4D}{\gamma M}}} > w_-.$$

We realise that the rate function always has a singularity at  $w_-$  below the mean  $D$  with an associated left linear tail. Moreover, when  $M > 4D/\gamma$  the model exhibits a second singularity at  $w_+$  above  $D$  and a corresponding right linear tail. We stress that the parameter  $M$  is the only place where the elastic constant  $k$  appears.



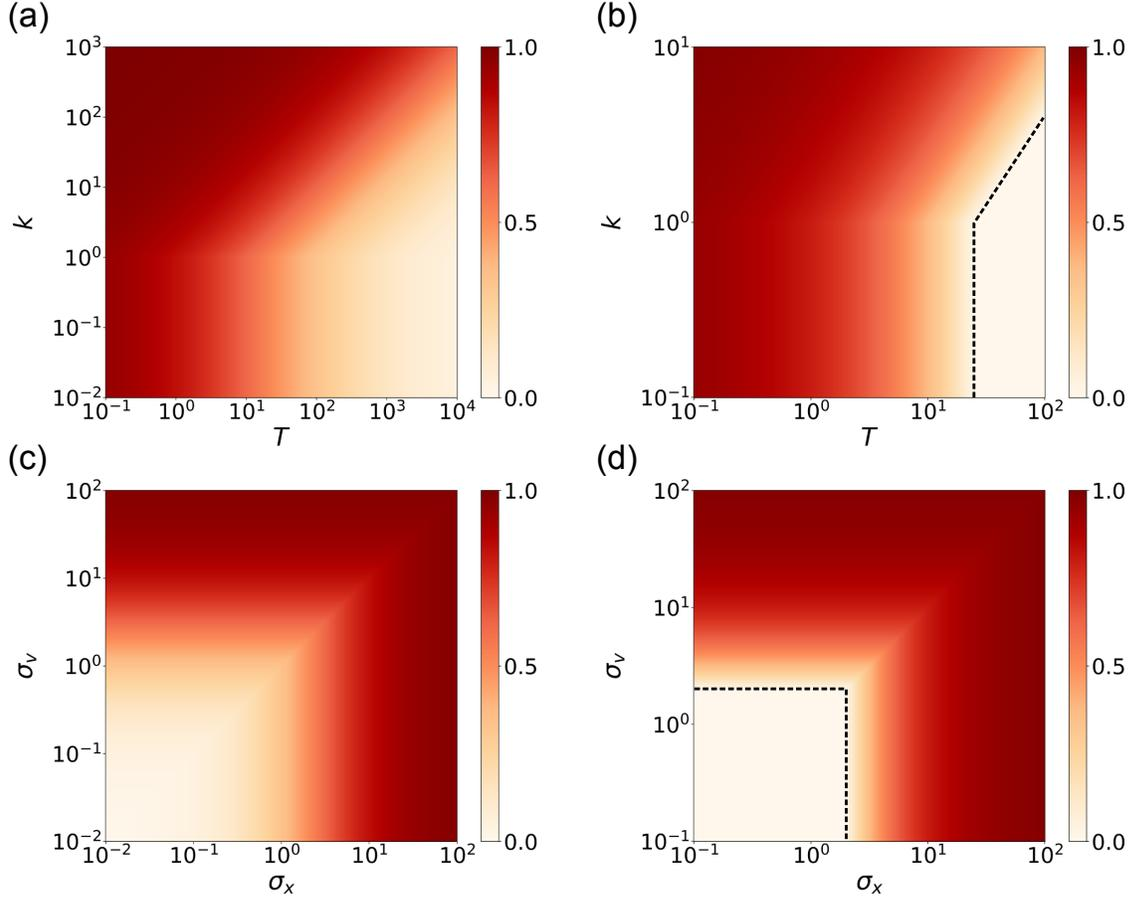
**Figure 1.** SCGF  $\phi(\mu)$  (top row) and rate function  $I(w)$  (bottom row) with system parameters  $\gamma = 1.0$ ,  $D = 1.0$ , and  $k = 1.0$  (in arbitrary units) for several initial conditions. (a) and (d): concentrated initial values  $x(0) = v(0) = 0$  given by the limits  $\sigma_x, \sigma_v \downarrow 0$ . (b) and (e): stationary system corresponding to  $\sigma_x^2 = D/k\gamma$  and  $\sigma_v^2 = D/\gamma$ . (c) and (f): generic initial conditions defined by  $\sigma_x = 10$  and  $\sigma_v = 10$  (in arbitrary units). In the top panels, the blue line shows the SCGF in the effective domain, whereas the purple dashed curve in (b) and (c) depicts its trend in the primary domain (see Subsections 3.2 and 3.3 for details). In the bottom panels, the red solid line is the analytical rate function, whereas the coloured dotted lines are the numerical rate functions at different values of  $\tau$ . In (e) and (f), the red dashed lines mark the beginning of the left linear tail at  $w_-$  and of the right linear tail at  $w_+$ .

In the special case of concentrated initial values defined by the limits  $\sigma_x, \sigma_v \downarrow 0$ , i.e., when the Brownian particle starts fluctuating from  $x(0) = v(0) = 0$ , we have  $M = 0 \leq 4D/\gamma$ , so that the rate function  $I(w)$  reads

$$I(w) = \begin{cases} +\infty & \text{if } w \leq 0 \\ \frac{\gamma}{4Dw}(w - D)^2 & \text{if } w > 0 \end{cases}. \quad (25)$$

In this limiting case the rate function does not display linear tails since the assumption  $x(0) = v(0) = 0$  rules out the possibility of negative fluctuations for the work, as it becomes a sum of positive contributions according to Eq. (3). We note that the rate function is independent of the elastic constant  $k$  in this limiting case. The rate function is independent of  $k$  also in the case of stationary system, corresponding to  $\sigma_x^2 = D/k\gamma$  and  $\sigma_v^2 = D/\gamma$ . In fact, for a stationary system we find  $M = D/\gamma \leq 4D/\gamma$ , giving

$$I(w) = \begin{cases} \frac{\gamma}{D}(D - 2w) & \text{if } w \leq \frac{D}{3} \\ \frac{\gamma}{4Dw}(w - D)^2 & \text{if } w > \frac{D}{3} \end{cases}. \quad (26)$$



**Figure 2.** Phase diagrams as deduced by the ratios  $r_- \equiv w_-/D < 1$  and  $r_+ \equiv D/w_+ < 1$  between the rate function singularities  $w_{\pm}$  and the mean value of the work  $D$ . Regarding  $r_+$ , white regions delimited by black dashed lines are the regions of parameters where the right linear tail does not occur, that is where  $M \equiv \max\{k\sigma_x^2, \sigma_v^2\} \leq 4D/\gamma$ . (a) and (b):  $r_-$  and  $r_+$  for  $D = \gamma k_B T$  in the  $T - k$  plane with  $\gamma = 1.0$ ,  $k_B = 1.0$ ,  $\sigma_x = 10$  and  $\sigma_v = 10$  (in arbitrary units). (c) and (d):  $r_-$  and  $r_+$  in the  $\sigma_x - \sigma_v$  plane with  $\gamma = 1.0$ ,  $D = 1.0$  and  $k = 1.0$  (in arbitrary units).

The left linear tail, and that alone, is now present. Eqs. (25) and (26) demonstrate the claim made in Ref. [23] that the injected power is completely insensitive to the presence of a harmonic confinement under concentrated initial values or stationary initial conditions. Consistently, they reproduce the analytic results of Ref. [23] for the free system corresponding to  $k = 0$ . As observed in Ref. [23], the rate function satisfies no Fluctuation Relation [41–44].

Fig. 1 reports the SCGF  $\phi(\mu)$  (top) and the rate function  $I(w)$  (bottom) for the concentrated initial values  $x(0) = v(0) = 0$ , for stationary initial conditions and for generic initial conditions entailing both left and right linear tails. The figure summarises the ability of the model to exhibit no linear tail, one linear tail, or two linear tails. In order to confirm analytical results, Fig. 1(bottom) also compares the analytical rate function with rate functions estimated by means of numerical simulations of the original model. In fact, we simulated the trajectories of the discrete-time model (13) with time

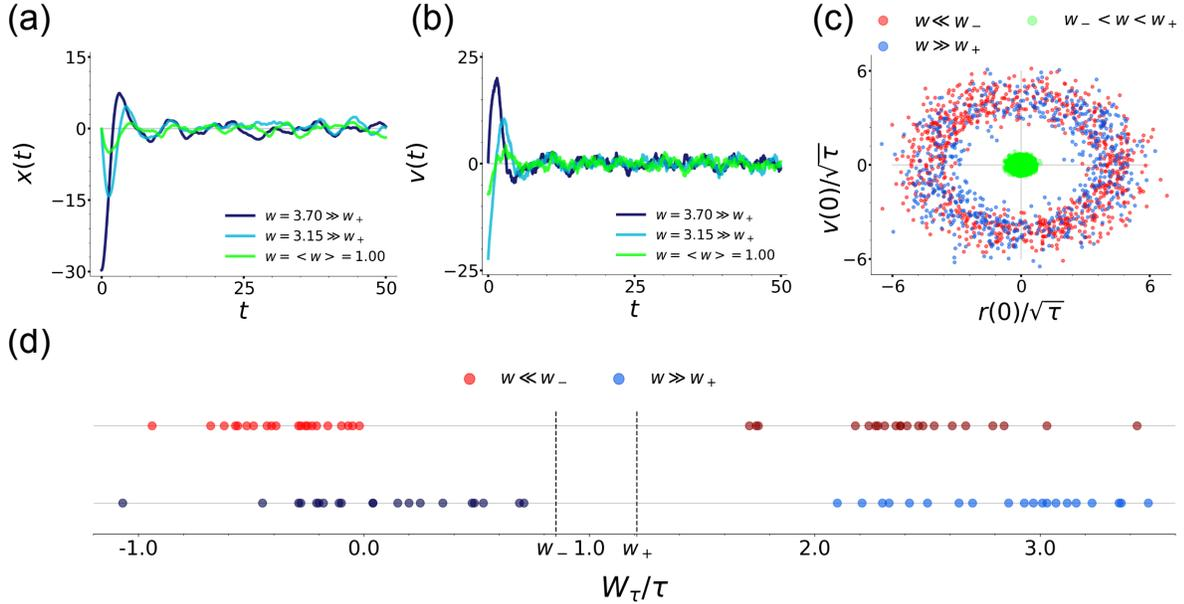
step  $\epsilon = 10^{-2}$  and fictitious diffusion coefficient  $D_F$  set equal to 0. Then, we sampled the injected work  $W_\tau$  for different times  $\tau = N\epsilon$  as prescribed by Eq. (15). In the regions of  $w$  around  $D$  that we are able to explore numerically, we find a good agreement between analytic results and simulations. Recall that  $D$  is the typical value of  $W_\tau$ , with  $D = 1.0$  (in arbitrary units) in Fig. 1.

Fig. 2 provides some phase diagrams of the system as deduced by the ratios  $r_- \equiv w_-/D$  and  $r_+ \equiv D/w_+$  between the rate function singularities  $w_\pm$ , where linear tails begin, and the mean work  $D$ . We have set  $r_+ \equiv 0$  when the right linear tail does not occur, that is when  $M \equiv \max\{k\sigma_x^2, \sigma_v^2\} \leq 4D/\gamma$ . In this way, we have  $r_- \in (0, 1)$  and  $r_+ \in [0, 1)$ , with  $r_- \uparrow 1$  when  $w_-$  approaches  $D$  from below,  $r_+ \uparrow 1$  when  $w_+$  approaches  $D$  from above, and  $r_+ \downarrow 0$  when the region  $M \leq 4D/\gamma$  is approached from outside. Panels (a) and (b) of Fig. 2 report the phase diagrams for  $r_-$  and  $r_+$ , respectively, in the  $T - k$  plane at fixed  $\gamma$ ,  $\sigma_x$  and  $\sigma_v$  with  $D = \gamma k_B T$ . We see that  $w_-$  and  $w_+$  approach  $D$  at low temperature  $T$  and/or large elastic constant  $k$ . At higher  $T$  and finite  $k$ ,  $w_-$  decreases to zero, whereas  $w_+$  increases to infinity up to a critical value of  $T$  where the right linear tail ceases to exist. This critical value is identified by the condition  $4k_B T = \max\{k\sigma_x^2, \sigma_v^2\}$ . Panels (c) and (d) of Fig. 2 report the phase diagrams for  $r_-$  and  $r_+$  in the  $\sigma_x - \sigma_v$  plane at fixed system parameters. We note that both  $w_-$  and  $w_+$  approach  $D$  at large  $\sigma_x$  and/or large  $\sigma_v$ . On the contrary, when  $\sigma_x$  and  $\sigma_v$  become small, the point  $w_-$  decreases to zero, whereas  $w_+$  ceases to exist as soon as  $\max\{k\sigma_x^2, \sigma_v^2\} = 4D/\gamma$ .

#### 4. Phenomenology of the trajectories

In this section we shed light on the physical mechanisms that originate singular trajectories, i.e. trajectories giving values  $w$  of the work in a linear tail of the RF  $I(w)$ . We pursue the goal by analysing the trajectories of the model with system parameters as in Fig. 1f, so that the rate function has both left and right linear tails. The simulation time  $\tau$  we consider is much larger than the inertial time  $t_I \equiv \gamma^{-1}$ . We fixed  $\gamma = 1.0$ ,  $D = 1.0$ ,  $k = 1.0$ ,  $\sigma_x = 10$ ,  $\sigma_v = 10$ , and  $\tau = 50 \gg t_I = 1.0$  (in arbitrary units).

Inspection of singular trajectories reveals the presence of some big jump phenomena. Fig. 3 reports three trajectories of the system, in terms of the position  $x(t)$  in Fig. 3a and the velocity  $v(t)$  in Fig. 3b, conditional on  $W_\tau = w\tau$  with one value  $w \sim \langle w \rangle = D$  (green lines) and two values  $w \gg w_+$  (blue lines) in the far right linear tail. We see that the singular trajectories are characterised by a short initial relaxation transient due to a big jump in one of the initial values:  $x(0) \sim -30$  in Fig. 3a for  $w = 3.70$  and  $v(0) \sim -25$  Fig. 3b for  $w = 3.15$ . An analogous behaviour characterises also the trajectories corresponding to  $w \ll w_-$  in the far left linear tail. Such big jumps are confirmed and characterised by Fig. 3c, where the initial position and velocity are reported for a large pool of trajectories conditional on  $W_\tau = w\tau$  with  $w \ll w_-$  (red),  $w \gg w_+$  (blue) and  $w_- \leq w \leq w_+$  (green). This panel clearly shows two different patterns for singular and non-singular trajectories, the former roughly localising on an annulus,



**Figure 3.** Trajectory characterisations. (a) and (b): typical position and velocity trajectories under non-stationary initial conditions corresponding to the works  $w = 3.70, 3.15 \gg w_+ = 1.25$  (blue) and  $w \sim \langle w \rangle = D = 1.0$  (green). (c): initial position and velocity for a pool of  $10^7$  trajectories conditional on  $W_\tau = w\tau$  with  $w \leq -0.6 \ll w_- = 0.83$  (red),  $w \geq 3.2 \gg w_+ = 1.25$  (blue) and  $w_- \leq w \leq w_+$  (green). (d): comparison between the values  $w$  of the work per unit time generated by singular trajectories ( $w \ll w_-$  red,  $w \gg w_+$  blue) and the values of the work per unit time associated with same initial conditions but opposite random force path (corresponding darker colours). The dashed vertical lines highlight the locations of  $w_\pm$ . In all cases we fixed  $\gamma = 1.0$ ,  $D = 1.0$ ,  $k = 1.0$ ,  $\sigma_x = 10$ ,  $\sigma_v = 10$  and  $\tau = 50 \gg t_I = 1.0$  (in arbitrary units).

so that at least one among  $x(0)$  and  $v(0)$  makes a big jump, the latter concentrating around the origin. At larger times  $\tau$ , green points tend to accumulate more and more densely around the origin, whereas red and blue points remain essentially unaltered. This implies that big jumps in the initial conditions are of order  $\sqrt{\tau}$ . Therefore, we conclude that big jumps of order  $\sqrt{\tau}$  in the initial values of position and velocity are an essential ingredient for singular trajectories to occur. Coherently with what we find here, we note that in Ref. [23] the physical origin of the singularity in the rate function of the stationary, free particle was ascribed to a very energetic initial condition. Similarly, a big jump mechanism causing a particle to roll uphill in the potential was suggested in Ref. [32] to explain a singular rate function.

It is interesting to observe that the patterns for  $w \ll w_-$  and those for  $w \gg w_+$  in Fig. 3c overlap, meaning that same initial big jumps can produce trajectories associated to values of the work in both the left and the right linear tail of the rate function. In order to distinguish such trajectories in terms of the injected work, we discuss the action of the random force  $\eta(t)$ . In fact, once a singular initial configuration is given, the linear tail where the value of the work falls is determined by the sign of the random

force realisation, as demonstrated by Fig. 3d. Specifically, consider a trajectory with  $w \gg w_+$ . This trajectory involves big jumps in the initial conditions and is characterised by a certain random force path. Fig. 3d shows that if we now construct a trajectory with same initial conditions and opposite random force, then the corresponding value of the work falls in the left linear tail. Similarly, if we consider a trajectory with  $w \ll w_-$  and change the sign of the random force, then we end up with a value of the work in the right linear tail of the rate function. In conclusion, changing the sign of the random force systematically turns a trajectory with  $w \gg w_+$  into a trajectory with  $w \ll w_-$ , and vice versa.

## 5. Conclusions

In this paper we have studied the large deviations of the power injected by the random force of the thermal bath on a Brownian particle under the action of an external harmonic potential with generic uncorrelated Gaussian initial conditions.

In particular, we have computed analytically the SCGF and the rate function using the approach recently proposed in Ref. [38] for quadratic functionals of stable Gauss-Markov chains. The SCGF is found to be non-steep at the left boundary, except from the limiting case of concentrated initial values, i.e.,  $x(0) = v(0) = 0$ . It is also non-steep at the right boundary when the variance of the initial position or initial velocity is large enough. The corresponding rate function therefore can exhibit no singularity and no linear tail, or one second-order singularity and one linear tail on the left, or two second-order singularities and two linear tails. Interestingly, the dependence of the rate function on the elastic constant  $k$  is found for large enough initial variances and lost for concentrated initial values and stationary initial condition, thus confirming the claim made in Ref. [23] for a confined Brownian particle.

In order to understand the physical mechanism originating the singularities, we have analysed the singular trajectories, i.e., the trajectories that give values of the work either in the left or in the right tail of the rate function. By resorting to numerical simulations, we have shown that singular trajectories are characterised by big jumps of order  $\sim \sqrt{\tau}$  in the initial position and/or the initial velocity. Once the big jumps occur, the random force path determines if the value of the work falls within the left linear tail or the right linear tail.

A natural extension of this research will be to consider correlations in the initial condition or coloured thermal noise, such as the Ornstein-Uhlenbeck process [31, 45] or the fractional Brownian motion [46]. Leaving the field of Gaussian processes, another possible extension will be to consider an anharmonic potential, which could disrupt the singularities of the rate function, and continuous-time random walks, for which large deviation principles are known in great generality [47, 48]. On a more practical note, in analogy with experiments on Fluctuation Relations [49, 50], we argue that our findings could be tested by means of optical trap experiments with  $\mu\text{m}$  diameter beads.

## 6. Acknowledgments

This work has been supported by the Italian Ministry of University and Research via the project PRIN/2020 PFCXPE and by Apulia Region via the project UNIBA044 of the research programme REFIN - Research for Innovation. GBC is financially supported by Apulia Region via the initiative *Dottorati di ricerca in Puglia XXXVII ciclo*.

## References

- [1] S. Albeverio, V. Jentsch, and H. Kantz, *Extreme events in nature and society*. Springer Science & Business Media, 2006.
- [2] E. Gumbel, *Statistics of Extremes*. Dover Publications, 2012.
- [3] A. Dembo and O. Zeitouni, *Large Deviations Techniques and Applications*, 2nd ed. Springer: New York, 1988.
- [4] F. den Hollander, *Large Deviations*. Providence, RI: American Mathematical Society, 2000.
- [5] H. Touchette, “The large deviation approach to statistical mechanics,” *Phys. Rep.*, vol. 478, no. 1-3, pp. 1–69, 2009. [Online]. Available: <https://www.sciencedirect.com/science/article/pii/S0370157309001410>
- [6] R. L. Jack, “Ergodicity and large deviations in physical systems with stochastic dynamics,” *Eur. Phys. J. B*, vol. 93, no. 4, pp. 1–22, 2020. [Online]. Available: <https://link.springer.com/article/10.1140/epjb/e2020-100605-3>
- [7] J. P. Garrahan, R. L. Jack, V. Lecomte, E. Pitard, K. van Duijvendijk, and F. van Wijland, “First-order dynamical phase transition in models of glasses: an approach based on ensembles of histories,” *J. Phys. A: Math. Theor.*, vol. 42, no. 7, p. 075007, jan 2009. [Online]. Available: <https://iopscience.iop.org/article/10.1088/1751-8113/42/7/075007>
- [8] R. L. Jack and P. Sollich, “Large Deviations and Ensembles of Trajectories in Stochastic Models,” *Prog. Theor. Phys. Supp.*, vol. 184, pp. 304–317, 03 2010. [Online]. Available: <https://academic.oup.com/ptps/article/doi/10.1143/PTPS.184.304/1855786>
- [9] R. Lefevere, M. Mariani, and L. Zambotti, “Large deviations of the current in stochastic collisional dynamics,” *J. Math. Phys.*, vol. 52, no. 3, p. 033302, 03 2011. [Online]. Available: <https://pubs.aip.org/aip/jmp/article/52/3/033302/232159/Large-deviations-of-the-current-in-stochastic>
- [10] T. Speck, A. Engel, and U. Seifert, “The large deviation function for entropy production: the optimal trajectory and the role of fluctuations,” *J. Stat. Mech. Theory Exp.*, vol. 2012, no. 12, p. P12001, dec 2012. [Online]. Available: <https://iopscience.iop.org/article/10.1088/1742-5468/2012/12/P12001>
- [11] F. Corberi, G. Gonnella, A. Piscitelli, and M. Zannetti, “Heat exchanges in a quenched ferromagnet,” *J. Phys. A Math. Theor.*, vol. 46, no. 4, p. 042001, jan 2013. [Online]. Available: <https://iopscience.iop.org/article/10.1088/1751-8113/46/4/042001>
- [12] J. Szavits-Nossan, M. R. Evans, and S. N. Majumdar, “Constraint-driven condensation in large fluctuations of linear statistics,” *Phys. Rev. Lett.*, vol. 112, p. 020602, Jan 2014. [Online]. Available: <https://link.aps.org/doi/10.1103/PhysRevLett.112.020602>
- [13] M. Zannetti, F. Corberi, and G. Gonnella, “Condensation of fluctuations in and out of equilibrium,” *Phys. Rev. E*, vol. 90, p. 012143, Jul 2014. [Online]. Available: <https://journals.aps.org/pre/abstract/10.1103/PhysRevE.90.012143>
- [14] P. T. Nyawo and H. Touchette, “A minimal model of dynamical phase transition,” *Europhys. Lett.*, vol. 116, no. 5, p. 50009, dec 2016. [Online]. Available: <https://doi.org/10.1209/0295-5075/116/50009>
- [15] F. Corberi and A. Sarracino, “Probability distributions with singularities,” *Entropy*, vol. 21, no. 3, p. 312, 2019. [Online]. Available: <https://www.mdpi.com/432288>
- [16] G. Gradenigo and S. N. Majumdar, “A first-order dynamical transition in the displacement

- distribution of a driven run-and-tumble particle,” *J. Stat. Mech. Theory Exp.*, vol. 2019, no. 5, p. 053206, 2019. [Online]. Available: <https://iopscience.iop.org/article/10.1088/1742-5468/ab11be>
- [17] M. Zamparo, “Large deviations in renewal models of statistical mechanics,” *J. Phys. A Math. Theor.*, vol. 52, no. 49, p. 495004, nov 2019. [Online]. Available: <https://iopscience.iop.org/article/10.1088/1751-8121/ab523f>
- [18] —, “Statistical fluctuations under resetting: rigorous results,” *J. Phys. A Math. Theor.*, vol. 55, p. 484001, 2022. [Online]. Available: <https://iopscience.iop.org/article/10.1088/1751-8121/aca452/meta>
- [19] D. K. S. Foss and S. Zachary, *An Introduction to Heavy-Tailed and Subexponential Distributions*. Springer New York, 2011.
- [20] A. Vezzani, E. Barkai, and R. Burioni, “Single-big-jump principle in physical modeling,” *Phys. Rev. E*, vol. 100, no. 1, p. 012108, 2019. [Online]. Available: <https://journals.aps.org/pre/abstract/10.1103/PhysRevE.100.012108>
- [21] R. Burioni and A. Vezzani, “Rare events in stochastic processes with sub-exponential distributions and the big jump principle,” *J. Stat. Mech. Theory Exp.*, vol. 2020, no. 3, p. 034005, mar 2020. [Online]. Available: <https://iopscience.iop.org/article/10.1088/1742-5468/ab74ca>
- [22] M. Zamparo, “Critical fluctuations in renewal models of statistical mechanics,” *J. Math. Phys.*, vol. 62, no. 11, p. 113301, 11 2021. [Online]. Available: <https://doi.org/10.1063/5.0049786>
- [23] J. Farago, “Injected power fluctuations in langevin equation,” *J. Stat. Phys.*, vol. 107, pp. 781–803, 2002. [Online]. Available: <https://link.springer.com/article/10.1023/A:1014538214117>
- [24] G. Szamel, “Self-propelled particle in an external potential: Existence of an effective temperature,” *Phys. Rev. E*, vol. 90, p. 012111, Jul 2014. [Online]. Available: <https://journals.aps.org/pre/abstract/10.1103/PhysRevE.90.012111>
- [25] S. K. Nandi and N. S. Gov, “Nonequilibrium mode-coupling theory for dense active systems of self-propelled particles,” *Soft Matter*, vol. 13, pp. 7609–7616, 2017. [Online]. Available: <https://pubs.rsc.org/en/content/articlelanding/2017/SM/C7SM01648D>
- [26] E. Woillez, Y. Kafri, and N. S. Gov, “Active trap model,” *Phys. Rev. Lett.*, vol. 124, p. 118002, Mar 2020. [Online]. Available: <https://link.aps.org/doi/10.1103/PhysRevLett.124.118002>
- [27] R. Van Zon and E. Cohen, “Stationary and transient work-fluctuation theorems for a dragged brownian particle,” *Phys. Rev. E*, vol. 67, no. 4, p. 046102, 2003. [Online]. Available: <https://journals.aps.org/pre/abstract/10.1103/PhysRevE.67.046102>
- [28] A. Pal and S. Sabhapandit, “Work fluctuations for a brownian particle in a harmonic trap with fluctuating locations,” *Phys. Rev. E*, vol. 87, p. 022138, Feb 2013. [Online]. Available: <https://journals.aps.org/pre/abstract/10.1103/PhysRevE.87.022138>
- [29] P. Visco, “Work fluctuations for a brownian particle between two thermostats,” *J. Stat. Mech. Theory Exp.*, vol. 2006, no. 06, p. P06006, 2006. [Online]. Available: <https://iopscience.iop.org/article/10.1088/1742-5468/2006/06/P06006>
- [30] S. Sabhapandit, “Work fluctuations for a harmonic oscillator driven by an external random force,” *Europhys. Lett.*, vol. 96, no. 2, p. 20005, oct 2011. [Online]. Available: <https://dx.doi.org/10.1209/0295-5075/96/20005>
- [31] A. Pal and S. Sabhapandit, “Work fluctuations for a brownian particle driven by a correlated external random force,” *Phys. Rev. E*, vol. 90, p. 052116, Nov 2014. [Online]. Available: <https://link.aps.org/doi/10.1103/PhysRevE.90.052116>
- [32] M. Semeraro, G. Gonnella, A. Suma, and M. Zamparo, “Work fluctuations for a harmonically confined active ornstein-uhlenbeck particle,” *arXiv:2302.12535*, 2023. [Online]. Available: <https://arxiv.org/abs/2302.12535>
- [33] F. Cagnetta, F. Corberi, G. Gonnella, and A. Suma, “Large fluctuations and dynamic phase transition in a system of self-propelled particles,” *Phys. Rev. Lett.*, vol. 119, no. 15, p. 158002, 2017. [Online]. Available: <https://journals.aps.org/prl/abstract/10.1103/PhysRevLett.119.158002>
- [34] T. Nemoto, É. Fodor, M. E. Cates, R. L. Jack, and J. Tailleur, “Optimizing active work:

- Dynamical phase transitions, collective motion, and jamming,” *Phys. Rev. E*, vol. 99, p. 022605, Feb 2019. [Online]. Available: <https://link.aps.org/doi/10.1103/PhysRevE.99.022605>
- [35] É. Fodor, T. Nemoto, and S. Vaikuntanathan, “Dissipation controls transport and phase transitions in active fluids: mobility, diffusion and biased ensembles,” *New J. Phys.*, vol. 22, no. 1, p. 013052, jan 2020. [Online]. Available: <https://iopscience.iop.org/article/10.1088/1367-2630/ab6353>
- [36] P. Chiarantoni, F. Cagnetta, F. Corberi, G. Gonnella, and A. Suma, “Work fluctuations of self-propelled particles in the phase separated state,” *J. Phys. A Math. Theor.*, vol. 53, no. 36, p. 36LT02, 2020. [Online]. Available: <https://iopscience.iop.org/article/10.1088/1751-8121/ab8f3c>
- [37] Y.-E. Keta, É. Fodor, F. van Wijland, M. E. Cates, and R. L. Jack, “Collective motion in large deviations of active particles,” *Phys. Rev. E*, vol. 103, no. 2, p. 022603, 2021. [Online]. Available: <https://journals.aps.org/pre/abstract/10.1103/PhysRevE.103.022603>
- [38] M. Zamparo and M. Semeraro, “Large deviations for quadratic functionals of stable gauss–markov chains and entropy production,” *J. Math. Phys.*, vol. 64, no. 2, p. 023302, 2023. [Online]. Available: <https://pubs.aip.org/aip/jmp/article/64/2/023302/2874002/Large-deviations-for-quadratic-functionals-of>
- [39] C. Gardiner, *Stochastic methods*. Springer Berlin, 2009, vol. 4.
- [40] L. Onsager and S. Machlup, “Fluctuations and irreversible processes,” *Phys. Rev.*, vol. 91, pp. 1505–1512, Sep 1953. [Online]. Available: <https://journals.aps.org/pr/abstract/10.1103/PhysRev.91.1505>
- [41] G. Gallavotti and E. G. D. Cohen, “Dynamical ensembles in stationary states,” *J. Stat. Phys.*, vol. 80, no. 5-6, pp. 931–970, sep 1995. [Online]. Available: <https://link.springer.com/article/10.1007/BF02179860>
- [42] J. Kurchan, “Fluctuation theorem for stochastic dynamics,” *J. Phys. A Math. Gen.*, vol. 31, no. 16, pp. 3719–3729, apr 1998. [Online]. Available: <https://iopscience.iop.org/article/10.1088/0305-4470/31/16/003>
- [43] J. L. Lebowitz and H. Spohn, “A Gallavotti–Cohen-Type Symmetry in the Large Deviation Functional for Stochastic Dynamics,” *J. Stat. Phys.*, vol. 95, no. 1/2, pp. 333–365, 1999. [Online]. Available: <https://link.springer.com/article/10.1023/A:1004589714161>
- [44] U. Seifert, “Stochastic thermodynamics, fluctuation theorems and molecular machines,” *Rep. Prog. Phys.*, vol. 75, no. 12, p. 126001, 2012. [Online]. Available: <https://iopscience.iop.org/article/10.1088/0034-4885/75/12/126001>
- [45] M. Semeraro, A. Suma, I. Petrelli, F. Cagnetta, and G. Gonnella, “Work fluctuations in the active ornstein–uhlenbeck particle model,” *Journal of Statistical Mechanics: Theory and Experiment*, vol. 2021, no. 12, p. 123202, dec 2021. [Online]. Available: <https://dx.doi.org/10.1088/1742-5468/ac3d37>
- [46] T. Guggenberger, A. Chechkin, and R. Metzler, “Absence of stationary states and non-boltzmann distributions of fractional brownian motion in shallow external potentials,” *New J. Phys.*, vol. 24, p. 073006, 2022. [Online]. Available: <https://iopscience.iop.org/article/10.1088/1367-2630/ac7b3c/meta>
- [47] M. Zamparo, “Large deviations in discrete-time renewal theory,” *Stoch. Process. Their Appl.*, vol. 139, pp. 80–109, 2021. [Online]. Available: <https://www.sciencedirect.com/science/article/pii/S0304414921000697>
- [48] —, “Large deviation principles for renewal–reward processes,” *Stoch. Process. Their Appl.*, vol. 156, pp. 226–245, 2023. [Online]. Available: <https://www.sciencedirect.com/science/article/pii/S0304414922002411>
- [49] G. Wang, E. M. Sevick, E. Mittag, D. J. Searles, and D. J. Evans, “Experimental demonstration of violations of the second law of thermodynamics for small systems and short time scales,” *Physical Rev. Lett.*, vol. 89, no. 5, p. 050601, 2002. [Online]. Available: <https://journals.aps.org/prl/abstract/10.1103/PhysRevLett.89.050601>
- [50] J. R. Gomez-Solano, L. Bellon, A. Petrosyan, and S. Ciliberto, “Steady-state fluctuation relations for systems driven by an external random force,” *Europhys. Lett.*, vol. 89, no. 6, p. 60003, 2010.

[Online]. Available: <https://iopscience.iop.org/article/10.1209/0295-5075/89/60003/meta>