Multi-Bin Batching for Increasing LLM Inference Throughput

Ozgur Guldogan[†], Jackson Kunde[‡], Kangwook Lee[‡], Ramtin Pedarsani[†]

Abstract

As large language models (LLMs) grow in popularity for their diverse capabilities, improving the efficiency of their inference systems has become increasingly critical. Batching LLM requests is a critical step in scheduling the inference jobs on servers (e.g. GPUs), enabling the system to maximize throughput by allowing multiple requests to be processed in parallel. However, requests often have varying generation lengths, causing resource underutilization, as hardware must wait for the longest-running request in the batch to complete before moving to the next batch. We formalize this problem from a queueing-theoretic perspective, and aim to design a control policy which is throughput-optimal. We propose Multi-Bin Batching, a simple yet effective method that can *provably improve LLM inference throughput* by grouping requests with similar (predicted) execution times into predetermined bins. Through a combination of theoretical analysis and experiments, including real-world LLM inference scenarios, we demonstrate significant throughput gains compared to standard batching approaches.

1 Introduction

Large Language Model (LLM) inference systems are becoming increasingly popular due to their various abilities, such as text generation (Li et al., 2024), coding assistance (Chen et al., 2021), and question answering (Jiang et al., 2021). As the demand for LLM inference systems grows, so does the need to optimize their efficiency.

Several techniques have been proposed to improve the efficiency of LLM inference systems, and *batched inference* (Sheng et al., 2023; Kwon et al., 2023; Jin et al., 2023) is one of the most promising techniques among them. With batched inference, multiple requests are processed simultaneously, using the underlying hardware's parallelism to improve throughput. Figure 1(a) shows the measured throughput of the Phi-3.5 Mini Instruct model (Abdin et al., 2024) for various batch sizes on an NVIDIA A100 80G GPU. Throughput is calculated as the number of total tokens generated across all requests divided by time.

However, batched inference comes with some critical drawbacks. The execution time of each request depends on the number of tokens generated, which varies across requests. In standard batched inference systems, a computing unit remains locked until all requests in the batch are completed, leading to resource underutilization when requests within a batch have widely differing execution times. This inefficiency offsets the throughput gains achieved through parallelism¹.

Inspired by this, a natural question arises: can we achieve near-optimal throughput from batched inference?

We propose a novel control policy to optimize batched inference by introducing multi-bin batching that can *provably improve LLM inference throughput* by grouping requests based on their predicted output lengths. Instead of placing all requests into a single queue, we create multiple "bins", each serving as a waiting area for requests with similar (predicted) output lengths. This binning policy ensures that requests with comparable execution times are grouped together, minimizing inefficiencies due to varying execution times. Batches are then formed within each bin and dispatched to a central queue to be processed.

To see why this approach is beneficial, consider the example illustrated in Figure 1(b), where four requests arrive at nearly the same time, with execution times of 1, 5, 2, and 6 seconds, respectively. In a standard

[†]University of California, Santa Barbara, USA

[‡]University of Wisconsin-Madison, USA

¹With some low-level system engineering, one could potentially allow for dispatch of waiting requests in the queue to a *partially busy* computing node (Yu et al., 2022). We assume such fine-grained request dispatching is not available in this paper. See Section 2 for more details.

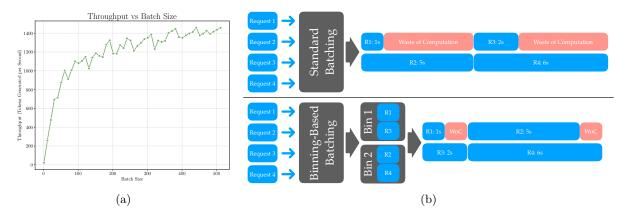


Figure 1: (a) Batch serving improves the throughput for the LLM inference systems. (b) Standard batching causes underutilization of resources due to varying answer sizes.

batching system with a batch size of B = 2, the requests would be grouped based on their arrival time, forming two batches: (Request 1: 1s, Request 2: 5s) and (Request 3: 2s, Request 4: 6s). The total execution time would be 11 seconds (5 seconds for the first batch and 6 seconds for the second). On the other hand, two-bin batching (one bin for service time between 1 to 3 seconds and another for those between 4 to 6 seconds) will result in different batches: (Request 1: 1s, Request 3: 2s) and (Request 2: 5s, Request 4: 6s). This will reduce the total execution time to 8 seconds, demonstrating how multi-bin batching can improve LLM inference throughput.

Our analysis shows that as the number of bins increases, the throughput approaches the system's theoretical maximum, achieving asymptotic throughput optimality by minimizing the inefficiencies caused by varying execution times within batches.

We evaluate multi-bin batching in a variety of settings, utilizing Microsoft's Phi-3.5-mini-instruct model on an NVIDIA A100-80G GPU, and achieve consistent throughput improvements of up to 70% with oracle length information. Our experiments span simulated results with linear models, end-to-end LLM inference using oracle bin assignments, and robustness analyses under symmetrical prediction errors, all of which demonstrate substantial performance gains as the number of bins increases.

To summarize, our contributions are as follows:

- We propose a novel binning-based scheduling strategy that dynamically groups requests into bins based on output lengths, minimizing inefficiencies from varying execution times and optimizing throughput for LLM inference systems.
- We use queueing-theoretical analysis to show that our multi-bin batching strategy achieves asymptotical throughput optimality as the number of bins gets large. Additionally, we characterize the number of bins required to achieve a desired throughput improvement.
- Our comprehensive experiments on real-world LLM models demonstrate that our proposed multi-bin batching system enhances throughput by up to 70% with oracle length information, compared to standard batching approaches.

2 Related Work

LLM Inference and Scheduling. Recent research has focused on optimizing large language model (LLM) inference through various scheduling techniques and tools from queueing theory. Wu et al. (2023) utilizes a novel preemptive scheduling algorithm, skip-join Multi-Level Feedback Queue, to improve the job completion time of LLM inference systems. Inoue (2021) considers a dynamic batching scenario (the system serves at most B jobs, if there are less than B jobs at the queue it serves them) and derives closed-form upper bounds for the mean latency. Cheng et al. (2024b) proposes a new scheduling method, slice-level scheduling that splits the maximum output length of the model into slices and serves batches slice by slice, which utilizes the

memory more efficiently and reduces the response time. Llumnix (Sun et al., 2024) addresses the challenges of heterogeneous and unpredictable LLM inference requests through runtime rescheduling across multiple model instances, improving tail latencies and resource utilization. Yang et al. (2024) analyze LLM inference queueing delay using an M/G/1 model, demonstrating that enforcing maximum output token limits and optimizing batch size can significantly reduce latency.

LLM Serving and Answer Length Estimation. There have been several studies on improving the throughput and the latency of LLM inference systems via estimating the answer length of the requests. Zheng et al. (2024) proposed a response time prediction model for LLM inference systems by prompting the model with an extra question to predict the response time. Instead of directly predicting execution times, Fu et al. (2024) predict the ranking of requests based on their execution times, and then propose a shortest-job-first scheduling algorithm to address the head-of-line blocking problem. Qiu et al. (2024) uses a light proxy model to predict the execution time of the requests and then uses a speculative shortest-job-first scheduling algorithm to improve the throughput of LLM inference systems. S³ (Jin et al., 2023) estimates the answer length of the requests and uses it to optimize the memory efficiency of the LLM inference systems and it increases the effective batch size of the system thanks to the increased memory efficiency. Cheng et al. (2024a) uses input length to predict the response length of the requests and then uses it to optimize the batch size, it achieves higher throughput and reduces response time. Similarly, SyncIntellects (Lin et al., 2024b) enhanced response length prediction using a transformer-based model and implemented QoS-friendly length control, resulting in improved throughput and latency of LLM inference systems.

LLM Inference Optimization. Recent studies have focused on optimizing the inference efficiency of LLM models through various techniques. Quantization has emerged as a key approach to reduce the memory footprint and improve the inference efficiency of LLM models. Methods like LLM.Int8() (Dettmers et al., 2022), GPTQ (Frantar et al., 2023), SmoothQuant (Xiao et al., 2023), and AWQ (Lin et al., 2024a) have demonstrated effective weight quantization techniques for LLM models, while QLoRA (Dettmers et al., 2024) combines quantization with parameter-efficient fine-tuning. Memory management innovations such as PagedAttention (Kwon et al., 2023) have significantly improved the serving throughput. KV cache optimizations, including compression techniques like Gear (Kang et al., 2024) have further improved the memory efficiency of LLM inference systems. Systems like FastServe (Wu et al., 2023), and FlexGen (Sheng et al., 2023) have integrated these techniques to create comprehensive LLM serving solutions.

Continuous Batching. Recent studies have proposed dispatching additional requests to the computing node before the current batch is fully processed, an approach known as continuous batching (Yu et al., 2022). However, employing continuous batching is not always easy due to the different computational and memory demands of the prefill and generation phases of LLM inference. This challenge is compounded by the reliance on hyperparameters which governs the balance between requests in the prefill and generation phases. Such reliance not only introduces operational complexity but also makes the system harder to analyze theoretically. Despite these challenges, continuous batching is increasingly being employed in practice; while we do not consider continuous batching in this work, adapting our strategy to increase the throughput of continuous batching systems is an interesting future research direction.

3 Problem Setup and the Multi-Bin Batching Algorithm

We begin by introducing the system model and key assumptions that form the foundation of our analysis. This model represents a typical LLM inference system as a queueing system with specific characteristics. Following this, we will propose our novel batching algorithm, which leverages a multi-binning approach to optimize request processing.

Assumption 3.1. The LLM inference system is a single-server queueing system with an infinite queue length capacity. The system receives requests from a Poisson process with rate λ .

Assumption 3.1 is a standard assumption in queueing theory, and it is well-suited for LLM inference systems since requests are typically generated by users in a random manner. Although this analysis assumes a single-server system, extension to multi-server systems is rather straightforward.

The system forms batches of size B, and the serving time of a batch is determined by the maximum of the serving times of its requests. For the purposes of this paper, we assume a "first formed batch, first served" policy, where batches are processed in the order they are fully formed, regardless of when its constituent requests arrived. Alternative policies, such as "shortest batch, first served", could also be considered depending on specific system requirements.

Assumption 3.2. The service time of each request is independent and identically distributed (i.i.d.) with a uniform distribution in the range $[l_{\min}, l_{\max}]$, i.e., $l \sim U(l_{\min}, l_{\max})$.

We make this assumption to simplify the analysis, and it is justified since LLM answer lengths typically fall within a specific range due to maximum token length limitations. We also extend our analysis to the case where the service time is exponentially distributed, which can be found in the Appendix A.4.

In our theoretical analysis, we assume that the system always forms batches of size B and then starts processing them. However, in real systems, there could be a parameter that specifies the maximum time a batch can wait before it is processed. This way the system can ensure that the latency of a request does not exceed a certain threshold and the quality of service is maintained.

3.1 Multi-Bin Batching Algorithm

We propose a novel scheduling policy that aims to improve the throughput of LLM inference systems. The key idea is to group requests into k bins based on their service times before forming batches within each bin. This binning procedure reduces inefficiencies by ensuring that requests with similar execution times are batched together.

Algorithm 1: Multi-Bin Batching with k-bins (k-Bin Batching)

Input: Bin boundaries, $[l_{i-1}, l_i]$, i = 1, ..., k-bins, batch size B, and serving policy

- 1 for each incoming request do
- **2** Estimate its service time l;
- **3** Assign the request to bin *i* where $l_{i-1} \leq l < l_i$;
- 4 for each bin do
- 5 Form batches of size B when available;
- **6** Add completed batches to the service queue;
- 7 Serve batches from the service queue based on the serving policy provided;
- **s** The serving time of a batch is the maximum of the serving times of the requests in the batch;

The multi-bin batching algorithm is illustrated in Figure 2. This algorithm works by first dividing the range of possible service times into k bins with boundaries determined by prior knowledge or system profiling. Incoming requests are assigned to bins based on their estimated service times and grouped into batches of size B. Completed batches are added to a service queue and processed using the "first completed batch, first served" policy, the default for this paper. By batching requests

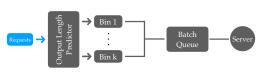


Figure 2: k-Bin Batching

with similar service times together, this method reduces the serving time of each batch, and ensures efficient processing across all bins.

4 Throughput Analysis

In this section, we present a queueing-theoretical analysis to show that our multi-bin batching policy improves the throughput of LLM inference systems and achieves asymptotic throughput optimality. To analyze the throughput of the system, we first derive the optimal decision boundaries for each bin in our batching system. Using these boundaries, we calculate the expected service time of a batch of requests processed under the multi-bin batching policy. The expected throughput of the system is stated in the following proposition.

Proposition 4.1. The expected throughput of the system is the ratio of the batch size to the expected service time. Specifically, it can be written as

$$Throughput = \frac{B}{\mathbb{E}[t_{service}]},\tag{1}$$

where B is the batch size and $\mathbb{E}[t_{service}]$ is the expected service time of a batch of B requests.

Remark 4.1. The theoretically maximum capacity of the system is achieved when the service time of a batch, $t_{service}$, equals the average service time of a single request rather than the maximum service time within the batch. In this case, the expected throughput becomes, $Throughput_{max} = \frac{B}{\mathbb{E}[t]}$, where $\mathbb{E}[t]$ is the mean service time of a single request. This scenario represents the idealized case of perfect parallelism without any delays due to batching overhead.

For our multi-bin batching system, we can derive the expected service time of a batch of B requests as follows:

$$\mathbb{E}[t_{\text{service, k}}] = \sum_{i=1}^{k} \Pr(\text{bin} = i) \mathbb{E}\left[\max_{j \in [B]} \mathbf{x}_j | \text{bin} = i\right],$$
(2)

where $\Pr(bin = i)$ is the probability that a batch served by the system is in bin *i*, and the expected service time of a batch of *B* requests from bin *i* is denoted by $\mathbb{E}\left[\max_{j\in[B]} x_j | bin = i\right]$. We also denote it as $\mathbb{E}[t_{\text{service, k}}]$ to emphasize that it is the expected service time of multi-bin batching system with *k* bins. Then, the first step is to determine the optimal decision boundaries for each bin in the multi-bin batching system for a fixed number of bins *k*, as provided by the following lemma.

Lemma 4.1. Under Assumption 3.2 and a fixed number of bins k, the throughput is maximized when each bin has equal probability mass, and the decision boundaries are determined as follows:

$$l_{i-1} = l_{\min} + \frac{i-1}{k} (l_{\max} - l_{\min}), \quad l_i = l_{\min} + \frac{i}{k} (l_{\max} - l_{\min}), \quad i \in [k].$$
(3)

The proof of Lemma 4.1 is given in A.1. We first show that the expected service time is a convex function of the decision boundaries, and then we show that it is minimized when each bin has equal probability mass.

Given the optimal decision boundaries in Lemma 4.1, for a fixed number of bins k, we can have the following theorem for the expected throughput of the system.

Theorem 4.2. Under Assumption 3.2, the expected throughput of the k-bin batching is

$$Throughput_k = \frac{B}{\mathbb{E}[t_{service, k}]} = \frac{B}{\frac{l_{\max} + l_{\min}}{2} + \frac{1}{k} \left(\frac{B}{B+1}l_{\max} + \frac{1}{B+1}l_{\min} - \frac{l_{\max} + l_{\min}}{2}\right)},\tag{4}$$

and it is an increasing function of the number of bins k.

The proof of Theorem 4.2 is given in A.2. The proof utilizes the optimal decision boundaries in Lemma 4.1 to derive the expected service time of a batch of with k bins. Then, we derive the expected throughput of the system with k bins as a function of the number of bins k.

Remark 4.2. The standard batching system is a special case of the multi-bin batching system with k = 1. If we substitute k = 1 into Equation 4, we can derive the expected throughput of the system with standard batching. Since the expected throughput of the system with the multi-bin batching is an increasing function of the number of bins k, the throughput of the system with our multi-bin batching system is higher than the standard batching system. Hence, the multi-bin batching system can improve the throughput of the system. **Remark 4.3.** The expected throughput of the system with multi-bin batching increases with the number of bins k and converges to the maximum capacity of the system as $k \to \infty$:

$$c_{\max} = \lim_{k \to \infty} Throughput_k = \frac{B}{\frac{l_{\max} + l_{\min}}{2}}.$$
(5)

With infinitely many bins, the binning becomes so fine-grained that the batch service time equals that of a single request, achieving the optimal throughput asymptotically.

In the following theorem, we derive the minimum number of bins k required to achieve a target throughput below the maximum capacity.

Theorem 4.3. Under Assumptions 3.1, and 3.2, for any $\epsilon > 0$, the desired throughput of the system $c_{\max} - \epsilon$ can be achieved by the multi-bin batching system with k bins, where k is the smallest integer satisfying the condition

$$k \ge \left[\frac{\left(c_{\max} - \epsilon\right)\left(\frac{B}{B+1}l_{\max} + \frac{1}{B+1}l_{\min} - \frac{l_{\max} + l_{\min}}{2}\right)}{\epsilon^{\frac{l_{\max} + l_{\min}}{2}}}\right] = O\left(\frac{1}{\epsilon}\right). \tag{6}$$

The proof of Theorem 4.3 is given in A.3. The proof utilizes the expected throughput derivation in Theorem 4.2 to find the smallest integer that achieves the desired throughput.

Figure 3 shows the average throughput of the system with varying numbers of bins k as a function of the arrival rate λ . In this figure, we assumed that the batch size B = 128, the minimum service time $l_{\text{min}} = 1$, and the maximum service time $l_{\text{max}} = 20$, resulting a maximum theoretical capacity of $c_{\text{max}} = \frac{128}{20+1} \approx 12.3$. We submit 128000 requests to the system and measure the time taken to process all the requests. We run the simulations for 10 times and report the average throughput of the system. Then, we calculate the average throughput of the system as the number of requests processed per unit time. The results show that throughput increases with the number of bins k, approaching the maximum capacity when k = 5. However, increasing the number of bins introduces a trade-off: as k grows, the time required to construct batches also increases, potentially leading to higher latency. In the next

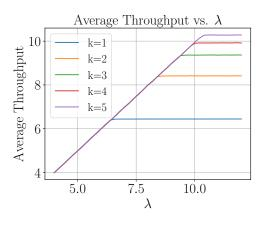


Figure 3: Average throughput of k-bin batching vs the arrival rate.

section, we evaluate the latency of the system with multi-bin batching and compare it with the standard batching system.

5 Latency Analysis

The latency of a request is defined as the total time from when it enters the system until it is completely served. The latency of a request consists of two components: the queuing time and the service time. In the previous section, we analyzed the expected service time of a request for our multi-bin batching scheduling policy. In this section, we focus on the queuing time, which can be further decomposed into two components: the time spent waiting to form the current batch and the time spent waiting for the current batch to start processing. In this analysis, we focus on the time spent waiting to form the current batch, which provides a lower bound for the latency of a request.

To derive this theoretical lower bound for latency, we assume ideal conditions where batches are processed immediately upon formation.

Assumption 5.1. The number of servers in the system is infinite. Therefore, any batch that is ready for processing begins immediately without delay.

This assumption allows us to approximate latency in an idealized setting, where the waiting time for batches to start processing is negligible. While this lower bound holds across all load conditions, it closely approximates the latency in underloaded systems. We denote the expected latency of a request as $\mathbb{E}[t_{\text{latency}}]$. The following lemma provides the expected latency of a request in our system with the assumption of infinite servers.

Lemma 5.1. Under Assumptions 3.2, and 5.1, and given the arrival rate λ and k-bins with equal probability mass, the expected latency of a request is given by

$$\mathbb{E}[t_{latency}] = \frac{l_{\max} + l_{\min}}{2} + \frac{1}{k} \left(\frac{B}{B+1} l_{\max} + \frac{1}{B+1} l_{\min} - \frac{l_{\max} + l_{\min}}{2} \right) + \frac{B-1}{2\lambda} k.$$
(7)

The proof of Lemma 5.1 is given in B.1. The proof utilizes the fact that the arrival process is Poisson and the effective arrival rate of each bin is λ/k .

In Figure 4, we plot the average latency of a request as a function of the arrival rate λ for different k values. We use the parameters $l_{\min} = 1$, $l_{\max} = 20$, B = 128, and k = 1, 2, 3. We submit 128000 requests to the system and measure the latency of each request. We run the simulations for 10 times and report the average. It can be seen that our Lemma 5.1 provides a close approximation of the latency of a request in our system when the arrival rate is low. As the arrival rate increases, the average latency of a request decreases until the system reaches its maximum throughput. Overall, our multibin batching control policy with k-bins can provide a higher throughput compared to the standard batching system with a minor increase in the latency of a request. The results where the service time is exponentially distributed are given in the Appendix A.4.

Average Laten 100 One Server, k=1 Infinite Servers, k One Server, k=2 80 Infinite Servers, k=2 Average Latency One Server, k=3 Infinite Servers, k 60 40 20 0 10 12 4 6 8 λ

Figure 4: The latency of a request vs the arrival rate λ for different k values.

6 LLM Experiments

To thoroughly analyze the throughput improvements from our multibin batching approach, we conduct three different experiments, with increasing levels of realism. Each experiment has two main components: the *service time* for a request and the *bin assignment* for that request. In the first experiment, we model the service time as a linear function of the number of tokens generated by the model and use the known service time to determine the bin, referred to as oracle bin predictions. In the second experiment, we replace the linear model and instead send requests to a language model and use the actual inference time. Finally, in the third experiment, we introduce errors in the binning process by simulating symmetrical inaccuracies in output length predictions. Across all experiments, we simulate requests arriving as a Poisson process with rate λ .

6.1 Simulated LLM Inference

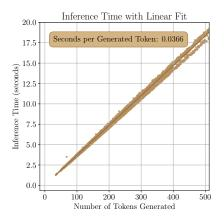


Figure 5: The linear relationship between the number of tokens generated and the inference time

To simulate the LLM inference time, we collect responses to questions from the GSM8K dataset (Cobbe et al., 2021) using Microsoft's Phi-3.5 mini-instruct model (Abdin et al., 2024). We use greedy sampling on an NVIDIA A100-80G GPU. We plot the number of generated tokens in a response against the inference time and perform a linear regression to approximate the time to generate each token. Token generation time can be closely approximated by a linear function for a large range of context lengths due to memory bounds.

Thus, we assume a linear relationship between the number of generated tokens and the overall inference time. This linear relationship can be seen at Figure 5.

Now, we simulate requests as questions from the GSM8K dataset according to a Poisson arrival process. We bin each request using the known response lengths collected from Phi-3.5-mini-instruct. As described in the multi-bin batching control policy, once a full batch size of B requests is completed within a bin, that batch is added to a central queue. When a server is available, we simulate the service time for each request according to the linear model described earlier and let the service time for the entire batch be the maximum of the individual requests' service time. This reflects the reality that a server is busy until the model has generated complete outputs for all requests within a batch.

Figure 6 shows a comparison of latencies and maximum throughput across different numbers of bins as system traffic increases. Here, we fixed a batch size of 8 and simulated 8 servers, which can simultaneously serve batches. We set the decision boundaries such that each bin is equiprobable. As the number of bins k increases, the system throughput also increases, approaching its maximum capacity(throughput threshold). Interestingly, when k is small, such as $k \in [2, 4]$ the minimum latency is superior to the minimum latency without our method, when k = 1. This counterintuitive result may stem from differences between the theoretical assumption of uniform output length distributions and the actual distributions observed in the dataset. Similar trends are observed under exponential

output length distributions, as detailed in the Appendix A.4. To better understand the throughput gains from our control policy, we replace the linear model with the actual inference times for an LLM responding to a batch of requests. During inference, the server is considered fully occupied. Specifically, we generate responses with Microsoft's instruction-tuned Phi-3.5 Mini model, using a batch size of 8, a maximum of 1024 tokens, and a single simulated server running on an NVIDIA A100-80G.

Rather than simulating various arrival rates, we focus on a single large arrival rate, where all requests arrive simultaneously. This setup ensures full server utilization, eliminating delays from waiting to form batches, and allows us to directly measure the throughput gains from our control policy under ideal conditions. The recorded throughput closely approximates the system's maximum achievable throughput. Consistent with Section 6.1, throughput increases as the number of bins k grows, improving by approximately 70% from no binning

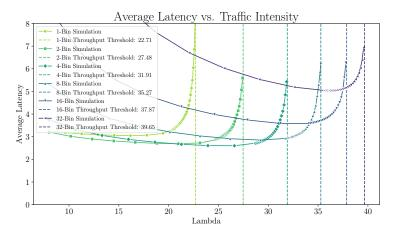


Figure 6: Throughput rises with more bins, while latency initially drops then increases again.

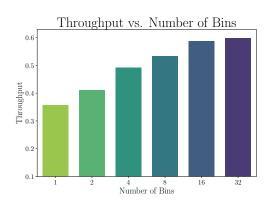


Figure 7: Throughput with known output lengths.

to 32 bins. This result underscores the effectiveness of our control policy in optimizing resource utilization and reducing inefficiencies from variability in request execution times.

6.2 Effect of Symmetrical Prediction Errors

In this subsection, we evaluate the robustness of the multi-bin batching policy by simulating the system under an error model with symmetrical inaccuracies in length prediction. Bin assignments are assumed to occur within the true bin and its neighboring bins, following an approximately symmetrical distribution.

The error model is defined as follows: for a true bin i, the predicted bin is $i \pm 1$ with probability p_e , and the correct bin i with probability $1 - 2p_e$, for $i \in \{2, 3, ..., k - 1\}$. For the edge bins (i = 1 or i = k), predictions fall into the adjacent bin with probability p_e and the correct bin with probability $1 - p_e$.

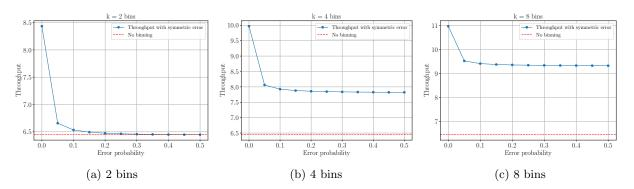


Figure 8: Throughput of the system with respect to the error probability p_e for different values of k.

Figure 8 presents the system throughput for different numbers of bins k as a function of the error probability p_e . The simulation setup mirrors that used in earlier experiments, with p_e values ranging from 0.01 to 0.5. We assumed that the batch size B = 128, the minimum service time $l_{\min} = 1$, and the maximum service time $l_{\max} = 20$. We submit 128000 requests to the system and measure the time taken to process all the requests. We run the simulations for 10 times and report the average throughput of the system.

Even with symmetrical prediction errors, the throughput of the system increases as the number of bins k grows. Systems with more bins demonstrate higher resilience to prediction inaccuracies, confirming the robustness of the multi-bin batching policy under this error model. This result highlights the policy's potential to maintain performance despite errors in length prediction. We present additional results using a predictor for end-to-end LLM inference experiments, detailed in the Appendix C.1.

7 Conclusion

This paper introduced multi-bin batching, a novel approach to optimize Large Language Model (LLM) inference systems by grouping requests with similar output lengths. Our method provides a provable throughput improvement, mitigating resource underutilization in standard batched inference systems. Experimental results demonstrate significant performance gains compared to standard batching. Our solution contributes to LLM inference optimization and can be readily integrated into existing systems. As LLMs continue to play a critical role in various applications, this approach enables more efficient deployments. Future work could focus on improving bin prediction models and developing adaptive binning strategies to further enhance system performance.

Acknowledgments

Ozgur Guldogan and Ramtin Pedarsani were supported by NSF Award CCF-2236483 and NSF Award CCF-2342253. Kangwook Lee was supported in part by NSF CAREER Award CCF-2339978, Amazon Research Award, and a grant from FuriosaAI. Jackson Kunde was supported by the 2024 Wisconsin Hilldale Undergraduate Research Fellowship.

References

Marah Abdin, Sam Ade Jacobs, Ammar Ahmad Awan, Jyoti Aneja, Ahmed Awadallah, Hany Awadalla, Nguyen Bach, Amit Bahree, Arash Bakhtiari, Harkirat Behl, et al. Phi-3 technical report: A highly capable language model locally on your phone. arXiv preprint arXiv:2404.14219, 2024.

- Mark Chen, Jerry Tworek, Heewoo Jun, Qiming Yuan, Henrique Pondé de Oliveira Pinto, Jared Kaplan, Harri Edwards, Yuri Burda, Nicholas Joseph, Greg Brockman, Alex Ray, Raul Puri, Gretchen Krueger, Michael Petrov, Heidy Khlaaf, Girish Sastry, Pamela Mishkin, Brooke Chan, Scott Gray, Nick Ryder, Mikhail Pavlov, Alethea Power, Lukasz Kaiser, Mohammad Bavarian, Clemens Winter, Philippe Tillet, Felipe Petroski Such, Dave Cummings, Matthias Plappert, Fotios Chantzis, Elizabeth Barnes, Ariel Herbert-Voss, William Hebgen Guss, Alex Nichol, Alex Paino, Nikolas Tezak, Jie Tang, Igor Babuschkin, Suchir Balaji, Shantanu Jain, William Saunders, Christopher Hesse, Andrew N. Carr, Jan Leike, Joshua Achiam, Vedant Misra, Evan Morikawa, Alec Radford, Matthew Knight, Miles Brundage, Mira Murati, Katie Mayer, Peter Welinder, Bob McGrew, Dario Amodei, Sam McCandlish, Ilya Sutskever, and Wojciech Zaremba. Evaluating large language models trained on code. *CoRR*, abs/2107.03374, 2021. URL https://arxiv.org/abs/2107.03374.
- Ke Cheng, Wen Hu, Zhi Wang, Peng Du, Jianguo Li, and Sheng Zhang. Enabling efficient batch serving for lmaas via generation length prediction, 2024a. URL https://arxiv.org/abs/2406.04785.
- Ke Cheng, Wen Hu, Zhi Wang, Hongen Peng, Jianguo Li, and Sheng Zhang. Slice-level scheduling for high throughput and load balanced llm serving. arXiv preprint arXiv:2406.13511, 2024b.
- Wei-Lin Chiang, Zhuohan Li, Zi Lin, Ying Sheng, Zhanghao Wu, Hao Zhang, Lianmin Zheng, Siyuan Zhuang, Yonghao Zhuang, Joseph E Gonzalez, et al. Vicuna: An open-source chatbot impressing gpt-4 with 90%* chatgpt quality. See https://vicuna. lmsys. org (accessed 14 April 2023), 2(3):6, 2023.
- Karl Cobbe, Vineet Kosaraju, Mohammad Bavarian, Mark Chen, Heewoo Jun, Lukasz Kaiser, Matthias Plappert, Jerry Tworek, Jacob Hilton, Reiichiro Nakano, et al. Training verifiers to solve math word problems. arXiv preprint arXiv:2110.14168, 2021.
- Tim Dettmers, Mike Lewis, Younes Belkada, and Luke Zettlemoyer. Gpt3. int8 (): 8-bit matrix multiplication for transformers at scale. Advances in Neural Information Processing Systems, 35:30318–30332, 2022.
- Tim Dettmers, Artidoro Pagnoni, Ari Holtzman, and Luke Zettlemoyer. Qlora: Efficient finetuning of quantized llms. Advances in Neural Information Processing Systems, 36, 2024.
- Jacob Devlin, Ming-Wei Chang, Kenton Lee, and Kristina Toutanova. BERT: pre-training of deep bidirectional transformers for language understanding. CoRR, abs/1810.04805, 2018. URL http://arxiv.org/ abs/1810.04805.
- Elias Frantar, Saleh Ashkboos, Torsten Hoefler, and Dan Alistarh. OPTQ: Accurate quantization for generative pre-trained transformers. In *The Eleventh International Conference on Learning Representations*, 2023. URL https://openreview.net/forum?id=tcbBPnfwxS.
- Yichao Fu, Siqi Zhu, Runlong Su, Aurick Qiao, Ion Stoica, and Hao Zhang. Efficient llm scheduling by learning to rank. arXiv preprint arXiv:2408.15792, 2024.
- Yoshiaki Inoue. Queueing analysis of gpu-based inference servers with dynamic batching: A closed-form characterization. *Performance Evaluation*, 147:102183, May 2021. ISSN 0166-5316. doi: 10.1016/j.peva. 2020.102183. URL http://dx.doi.org/10.1016/j.peva.2020.102183.
- Zhengbao Jiang, Jun Araki, Haibo Ding, and Graham Neubig. How can we know when language models know? on the calibration of language models for question answering. *Transactions of the Association for Computational Linguistics*, 9:962–977, 2021.
- Yunho Jin, Chun-Feng Wu, David Brooks, and Gu-Yeon Wei. s³: Increasing gpu utilization during generative inference for higher throughput. Advances in Neural Information Processing Systems, 36:18015–18027, 2023.
- PC Joshi. Recurrence relations between moments of order statistics from exponential and truncated exponential distributions. Sankhyā: The Indian Journal of Statistics, Series B, pages 362–371, 1978.

- Hao Kang, Qingru Zhang, Souvik Kundu, Geonhwa Jeong, Zaoxing Liu, Tushar Krishna, and Tuo Zhao. Gear: An efficient kv cache compression recipefor near-lossless generative inference of llm. arXiv preprint arXiv:2403.05527, 2024.
- Woosuk Kwon, Zhuohan Li, Siyuan Zhuang, Ying Sheng, Lianmin Zheng, Cody Hao Yu, Joseph Gonzalez, Hao Zhang, and Ion Stoica. Efficient memory management for large language model serving with pagedattention. In *Proceedings of the 29th Symposium on Operating Systems Principles*, pages 611–626, 2023.
- Junyi Li, Tianyi Tang, Wayne Xin Zhao, Jian-Yun Nie, and Ji-Rong Wen. Pre-trained language models for text generation: A survey. ACM Computing Surveys, 56(9):1–39, 2024.
- Ji Lin, Jiaming Tang, Haotian Tang, Shang Yang, Wei-Ming Chen, Wei-Chen Wang, Guangxuan Xiao, Xingyu Dang, Chuang Gan, and Song Han. Awq: Activation-aware weight quantization for on-device llm compression and acceleration. *Proceedings of Machine Learning and Systems*, 6:87–100, 2024a.
- Xue Lin, Zhibo Zhang, Peining Yue, Haoran Li, Jin Zhang, Baoyu Fan, Huayou Su, and Xiaoli Gong. Syncintellects: Orchestrating llm inference with progressive prediction and qos-friendly control. In 2024 IEEE/ACM 32nd International Symposium on Quality of Service (IWQoS), pages 1–10, 2024b. doi: 10.1109/IWQoS61813.2024.10682949.
- Haoran Qiu, Weichao Mao, Archit Patke, Shengkun Cui, Saurabh Jha, Chen Wang, Hubertus Franke, Zbigniew T. Kalbarczyk, Tamer Başar, and Ravishankar K. Iyer. Efficient interactive llm serving with proxy model-based sequence length prediction. In *The 5th International Workshop on Cloud Intelligence* / AIOps at ASPLOS 2024, volume 5, pages 1–7, San Diego, CA, USA, 2024. Association for Computing Machinery.
- Ying Sheng, Lianmin Zheng, Binhang Yuan, Zhuohan Li, Max Ryabinin, Beidi Chen, Percy Liang, Christopher Re, Ion Stoica, and Ce Zhang. FlexGen: High-throughput generative inference of large language models with a single GPU. In Andreas Krause, Emma Brunskill, Kyunghyun Cho, Barbara Engelhardt, Sivan Sabato, and Jonathan Scarlett, editors, *Proceedings of the 40th International Conference on Machine Learning*, volume 202 of *Proceedings of Machine Learning Research*, pages 31094–31116. PMLR, 23–29 Jul 2023. URL https://proceedings.mlr.press/v202/sheng23a.html.
- Biao Sun, Ziming Huang, Hanyu Zhao, Wencong Xiao, Xinyi Zhang, Yong Li, and Wei Lin. Llumnix: Dynamic scheduling for large language model serving. In 18th USENIX Symposium on Operating Systems Design and Implementation (OSDI 24), pages 173–191, Santa Clara, CA, July 2024. USENIX Association. ISBN 978-1-939133-40-3. URL https://www.usenix.org/conference/osdi24/presentation/ sun-biao.
- Bingyang Wu, Yinmin Zhong, Zili Zhang, Gang Huang, Xuanzhe Liu, and Xin Jin. Fast distributed inference serving for large language models. arXiv preprint arXiv:2305.05920, 2023.
- Guangxuan Xiao, Ji Lin, Mickael Seznec, Hao Wu, Julien Demouth, and Song Han. Smoothquant: Accurate and efficient post-training quantization for large language models. In *International Conference on Machine Learning*, pages 38087–38099. PMLR, 2023.
- Yuqing Yang, Yuedong Xu, and Lei Jiao. A queueing theoretic perspective on low-latency llm inference with variable token length. arXiv preprint arXiv:2407.05347, 2024.
- Gyeong-In Yu, Joo Seong Jeong, Geon-Woo Kim, Soojeong Kim, and Byung-Gon Chun. Orca: A distributed serving system for {Transformer-Based} generative models. In 16th USENIX Symposium on Operating Systems Design and Implementation (OSDI 22), pages 521–538, 2022.
- Lianmin Zheng, Wei-Lin Chiang, Ying Sheng, Tianle Li, Siyuan Zhuang, Zhanghao Wu, Yonghao Zhuang, Zhuohan Li, Zi Lin, Eric Xing, et al. Lmsys-chat-1m: A large-scale real-world llm conversation dataset. arXiv preprint arXiv:2309.11998, 2023.

Zangwei Zheng, Xiaozhe Ren, Fuzhao Xue, Yang Luo, Xin Jiang, and Yang You. Response length perception and sequence scheduling: An llm-empowered llm inference pipeline. Advances in Neural Information Processing Systems, 36, 2024.

Appendix

A Proofs for Throughput Analysis

We give the proofs for the throughput analysis in this section.

A.1 Proof of Lemma 4.1

In this section, we provide the proof of Lemma 4.1.

Proof. We begin by defining the expected service time of a request in bin i as follows,

$$\mathbb{E}\left[\max_{j\in[B]} x_j | \text{bin} = i\right] = \frac{B}{B+1} l_{i-1} + \frac{1}{B+1} l_i.$$
(8)

Since, the service time of a request in bin i is uniformly distributed in the range $[l_{i-1}, l_i]$, the expected value of the maximum of B uniform random variables in the range $[l_{i-1}, l_i]$ is well-known and can be computed easily. Then, the expected service time of the system is given by,

$$\mathbb{E}\left[t_{\text{service, k}}\right] = \sum_{i=1}^{k} \Pr(\min = i) \mathbb{E}\left[\max_{j \in [B]} \mathbf{x}_{j} | \min = i\right]$$
(9)

It can be written as,

$$\mathbb{E}\left[t_{\text{service, k}}\right] = \sum_{i=1}^{k} \frac{l_i - l_{i-1}}{l_{\max} - l_{\min}} \left(\frac{B}{B+1}l_{i-1} + \frac{1}{B+1}l_i\right).$$
(10)

For k bins, we have k - 1 decision boundaries, and $l_0 = l_{\min}$ and $l_k = l_{\max}$. We can denote the expected service time of the system as a function of $l_1, l_2, \ldots, l_{k-1}$ as follows,

$$f_k(l_1, l_2, \dots, l_{k-1}) = \sum_{i=1}^k \frac{l_i - l_{i-1}}{l_{\max} - l_{\min}} \left(\frac{B}{B+1} l_{i-1} + \frac{1}{B+1} l_i \right).$$
(11)

We can compute the partial derivative of $f_k(l_1, l_2, \ldots, l_{k-1})$ with respect to $l_i, i \in [k-1]$ as follows,

$$\frac{\partial f_k(l_1, l_2, \dots, l_{k-1})}{\partial l_i} = -\frac{B-1}{B+1} \frac{l_{i+1}}{l_{\max} - l_{\min}} + \frac{2(B-1)}{B+1} \frac{l_i}{l_{\max} - l_{\min}} - \frac{B-1}{B+1} \frac{l_{i-1}}{l_{\max} - l_{\min}}.$$
 (12)

Then, the second-order partial derivative of $f_k(l_1, l_2, \ldots, l_{k-1})$ with respect to $l_i l_j, i, j \in [k-1]$ is given by,

$$\frac{\partial^2 f_k(l_1, l_2, \dots, l_{k-1})}{\partial l_i \partial l_j} = \begin{cases} \frac{2(B-1)}{B+1} \frac{1}{l_{\max} - l_{\min}} & \text{if } i = j, \\ -\frac{B-1}{B+1} \frac{1}{l_{\max} - l_{\min}} & \text{if } |i-j| = 1, \\ 0 & \text{otherwise.} \end{cases}$$
(13)

The Hessian matrix of $f_k(l_1, l_2, \ldots, l_{k-1})$ is a tridiagonal matrix in the form of,

$$\nabla^2 f_k(l_1, l_2, \dots, l_{k-1}) = \frac{B-1}{(B+1)(l_{\max} - l_{\min})} \begin{bmatrix} 2 & -1 & 0 & \cdots & 0 & 0\\ -1 & 2 & -1 & \cdots & 0 & 0\\ 0 & -1 & 2 & \cdots & 0 & 0\\ \vdots & \vdots & \vdots & \ddots & \vdots & \vdots\\ 0 & 0 & 0 & \cdots & 2 & -1\\ 0 & 0 & 0 & \cdots & -1 & 2 \end{bmatrix}.$$
 (14)

The determinant of the Hessian matrix can be computed via the recursive formula for the determinant of a tridiagonal matrix as follows,

$$\det(\nabla^2 f_k(l_1, l_2, \dots, l_{k-1})) = k \left(\frac{(B-1)}{(B+1)(l_{\max} - l_{\min})}\right)^{k-1} > 0$$
(15)

Since k > 1 and B > 1, the determinant of the Hessian matrix is positive, which implies that the Hessian matrix is positive definite. Therefore, the function $f_k(l_1, l_2, \ldots, l_{k-1})$ is convex with respect to $l_1, l_2, \ldots, l_{k-1}$. Then, one can solve Equation equation 12 for l_i by setting the partial derivative to zero, i.e., $\frac{\partial f_k(l_1, l_2, \ldots, l_{k-1})}{\partial l_i} = 0$. It can be seen that the optimal decision boundaries are given by,

$$l_i = l_{\min} + \frac{i}{k}(l_{\max} - l_{\min}) \quad \forall i \in [k-1].$$
 (16)

This completes the proof.

A.2 Proof of Theorem 4.2

In this section, we provide the proof of Theorem 4.2.

Proof. The expected service time of a batch of B requests is,

$$\mathbb{E}[t_{\text{service, k}}] = \sum_{i=1}^{k} \Pr(\min = i) \mathbb{E}\left[\max_{j \in [B]} \mathbf{x}_{j} | \min = i\right] = \sum_{i=1}^{k} \frac{1}{k} \left(\frac{B}{B+1}l_{i} + \frac{1}{B+1}l_{i-1}\right),$$
(17)

because each bin has equal probability mass, and the service time of a batch of requests follows from the uniform distribution in the range $[l_{i-1}, l_i]$. If we substitute the optimal decision boundaries in Equation 3 into Equation 17, we can derive the expected service time of a batch of *B* requests with multi-bin batching as follows,

$$\mathbb{E}[t_{\text{service, k}}] = \frac{1}{k} \sum_{i=1}^{k} \frac{B}{B+1} \left(l_{\min} + \frac{i}{k} (l_{\max} - l_{\min}) \right) + \frac{1}{B+1} \left(l_{\min} + \frac{i-1}{k} (l_{\max} - l_{\min}) \right)$$
(18)

$$=\frac{1}{k}\frac{B}{B+1}\frac{k+1}{2}(l_{\max}-l_{\min})+\frac{1}{k}\frac{1}{B+1}\frac{k-1}{2}(l_{\max}-l_{\min})+l_{\min}$$
(19)

$$=\frac{l_{\max}+l_{\min}}{2} + \frac{1}{k}\left(\frac{B}{B+1}l_{\max} + \frac{1}{B+1}l_{\min} - \frac{l_{\max}+l_{\min}}{2}\right)$$
(20)

Then, the expected throughput of the system with multi-bin batching with k bins is,

Throughput_k =
$$\frac{B}{\mathbb{E}[t_{\text{service, k}}]} = \frac{B}{\frac{l_{\max}+l_{\min}}{2} + \frac{1}{k}\left(\frac{B}{B+1}l_{\max} + \frac{1}{B+1}l_{\min} - \frac{l_{\max}+l_{\min}}{2}\right)},$$
 (21)

and it can be observed that it is an increasing function of the number of bins k since the denominator is decreasing with respect to k.

A.3 Proof of Theorem 4.3

Here we provide the proof of Theorem 4.3.

Proof. The desired throughput of the system is $c_{\max} - \epsilon$. From Theorem 4.2, the expected throughput of the system with multi-bin batching with k bins is,

Throughput_k =
$$\frac{B}{\frac{l_{\max}+l_{\min}}{2} + \frac{1}{k}\left(\frac{B}{B+1}l_{\max} + \frac{1}{B+1}l_{\min} - \frac{l_{\max}+l_{\min}}{2}\right)}.$$
(22)

Then, we can find the smallest integer k that satisfies the following condition,

$$c_{\max} - \epsilon \le \text{Throughput}_k = \frac{B}{\frac{l_{\max} + l_{\min}}{2} + \frac{1}{k} \left(\frac{B}{B+1} l_{\max} + \frac{1}{B+1} l_{\min} - \frac{l_{\max} + l_{\min}}{2}\right)}.$$
(23)

We can solve the above inequality for k to find the smallest integer k that satisfies the desired throughput of the system,

$$(c_{\max} - \epsilon) \left[\left(\frac{l_{\max} + l_{\min}}{2} \right) + \frac{1}{k} \left(\frac{B}{B+1} l_{\max} + \frac{1}{B+1} l_{\min} - \frac{l_{\max} + l_{\min}}{2} \right) \right] \le B.$$

$$(24)$$

It can be simplified as follows,

$$B - \epsilon \left(\frac{l_{\max} + l_{\min}}{2}\right) + (c_{\max} - \epsilon) \frac{1}{k} \left(\frac{B}{B+1}l_{\max} + \frac{1}{B+1}l_{\min} - \frac{l_{\max} + l_{\min}}{2}\right) \le B.$$

$$(25)$$

This implies,

$$k \ge \frac{\left(c_{\max} - \epsilon\right)\left(\frac{B}{B+1}l_{\max} + \frac{1}{B+1}l_{\min} - \frac{l_{\max} + l_{\min}}{2}\right)}{\epsilon^{\frac{l_{\max} + l_{\min}}{2}}}.$$
(26)

Therefore, the smallest integer k that satisfies the desired throughput of the system is given as in the statement of the theorem.

A.4 Exponentially Distributed Service Time

In this section, we provide the expected service time of a batch of B requests when the service time of each request is exponentially distributed with rate μ . Hence, here we make the following assumption:

Assumption A.1. The service time of each request is independent and identically distributed (i.i.d.) with an exponential distribution with rate μ , i.e., $l \sim Exp(\mu)$.

Then, for our multi-bin batching system, we need to decide the optimal decision boundaries to minimize the expected service time of a batch of B requests. One can utilize the order statistics of the truncated exponential distribution (Joshi, 1978) to derive the expected service time of a batch of B requests with kbins. However, the exact values of truncated exponential order statistics are not easy to compute. Therefore, we use a simpler approach to derive an upper bound on the expected service time of a batch of B requests with k bins. For the bins before the last bin, we can upper bound the expected service time of a batch of B requests as the decision boundary of that bin, i.e., for bin i, the expected service time of a batch of Brequests is upper bounded by l_i . For the last bin, the exact expected service time of a batch of B requests is known and it is $l_{k-1} + \frac{H_B}{\mu}$, where H_B is the B-th harmonic number. Then, we have the following lemma.

Lemma A.1. Under Assumption A.1, the expected service time of a batch of B requests with k bins is upper bounded by,

$$\mathbb{E}[t_{service, k}] \le \sum_{i=1}^{k-1} \Pr(bin = i)l_i + \Pr(bin = k) \left(l_{k-1} + \frac{H_B}{\mu}\right).$$
(27)

and this upper bound is minimized when the decision boundaries are set as,

$$l_{i} = \frac{1}{\mu} \sum_{j=1}^{i} \log(L_{k-j}) \quad \forall i \in [k-1]$$
(28)

where L_m is defined recursively as:

$$L_m = \begin{cases} H_B & \text{if } m = 1\\ 1 + \log(L_{m-1}) & \text{if } m > 1 \end{cases}$$
(29)

Proof. The upper bound on the expected service time of a batch of B requests with k bins is derived based on the following observation.

$$\mathbb{E}[t_{\text{service, k}}|\text{bin} = i] \le l_i \quad \forall i \in [k-1],$$
(30)

and the exact expected service time of a batch of B requests with k bins is given by $l_{k-1} + \frac{H_B}{\mu}$. This is well-known in the literature, it is the maximum of shifted exponential random variables. Then, the expected service time of a batch of B requests with k bins is upper bounded by the sum of the expected service time of each bin. The upper bound could be written as follows,

$$\mathbb{E}[t_{\text{service, k}}] \le \sum_{i=1}^{k-1} \Pr(\text{bin} = i)l_i + \Pr(\text{bin} = k) \left(l_{k-1} + \frac{H_B}{\mu}\right).$$
(31)

The probability of each bin is given by $Pr(bin = i) = exp(-\mu l_{i-1}) - exp(-\mu l_i)$. Then, we apply the following change of variables before minimizing the upper bound. Let $q_i = exp(-\mu l_i)$ ($q_0 = 1$), then the upper bound can be written as,

$$\mathbb{E}[t_{\text{service, k}}] \le \sum_{i=1}^{k-1} (q_{i-1} - q_i) \frac{\log(1/q_i)}{\mu} + q_{k-1} \left(\frac{\log(1/q_{k-1})}{\mu} + \frac{H_B}{\mu}\right) = f(q_1, q_2, \dots, q_{k-1}).$$
(32)

It can be seen the upper bound function can be decomposed as a function of $q_1, q_2, \ldots, q_{k-1}$ and a multiplicative factor of $1/\mu$. Therefore, we will assume that $\mu = 1$ for simplicity. Then, we can write the upper bound function as,

$$f(q_1, q_2, \dots, q_{k-1}) = \sum_{i=1}^{k-1} (q_{i-1} - q_i) \log(1/q_i) + q_{k-1} \left(\log(1/q_{k-1}) + H_B\right)$$
(33)

$$=\sum_{i=1}^{k-1} (q_i - q_{i-1}) \log(q_i) + q_{k-1} (H_B - \log(q_{k-1})).$$
(34)

We can compute the partial derivative of $f(q_1, q_2, \ldots, q_{k-1})$ with respect to $q_i, i \in [k-2]$ as follows,

$$\frac{\partial f(q_1, q_2, \dots, q_{k-1})}{\partial q_i} = \log(q_i) + \frac{q_i - q_{i-1}}{q_i} - \log(q_{i+1}) \quad \forall i \in [k-2].$$
(35)

Then, the partial derivative with respect to q_{k-1} is given by,

$$\frac{\partial f(q_1, q_2, \dots, q_{k-1})}{\partial q_{k-1}} = H_B - \frac{q_{k-2}}{q_{k-1}}.$$
(36)

Then, the second-order partial derivative of $f(q_1, q_2, \ldots, q_{k-1})$ with respect to $q_i q_j, i, j \in [k-1]$ is given by,

$$\frac{\partial^2 f(q_1, q_2, \dots, q_{k-1})}{\partial q_i \partial q_j} = \begin{cases} \frac{1}{q_i} + \frac{q_{i-1}}{q_i^2} & \text{if } i = j \text{ and } i \in [k-2], \\ \frac{q_{i-1}}{q_i^2} & \text{if } i = j = k-1, \\ -\frac{1}{q_{\max(i,j)}} & \text{if } |i-j| = 1, \\ 0 & \text{otherwise.} \end{cases}$$
(37)

Then, the Hessian matrix of $f(q_1, q_2, \ldots, q_{k-1})$ is a tridiagonal matrix in the form of,

$$\nabla^{2} f(q_{1}, q_{2}, \dots, q_{k-1}) = \begin{bmatrix} \frac{q_{1}+q_{0}}{q_{1}^{2}} & -\frac{1}{q_{2}} & 0 & \cdots & 0 & 0\\ -\frac{1}{q_{2}} & \frac{q_{2}+q_{1}}{q_{2}^{2}} & -\frac{1}{q_{2}} & \cdots & 0 & 0\\ 0 & -\frac{1}{q_{3}} & \frac{q_{3}+q_{2}}{q_{3}^{2}} & \cdots & 0 & 0\\ \vdots & \vdots & \vdots & \ddots & \vdots & \vdots\\ 0 & 0 & 0 & \cdots & \frac{q_{k-1}+q_{k-2}}{q_{k-1}^{2}} & -\frac{1}{q_{k-1}}\\ 0 & 0 & 0 & \cdots & -\frac{1}{q_{k-1}} & \frac{q_{k-2}}{q_{k-1}^{2}} \end{bmatrix}.$$
(38)

The determinant of the matrix can be found using the following recursive formula:

$$f_n = A_{n,n} f_{n-1} - A_{n,n-1} A_{n-1,n} f_{n-2} \quad \forall n \in [2, k-1]$$
(39)

where $f_1 = A_{1,1}$ and $f_0 = 1$. For all $n \in [2, k - 2]$, it can be seen that:

$$f_n = \frac{q_{n-1} + q_n}{q_n^2} f_{n-1} - \frac{1}{q_n^2} f_{n-2}$$
(40)

Our claim is that:

$$f_n = \frac{1}{q_1 q_2 \dots q_{n-1} q_n^2} + \frac{1}{q_n} f_{n-1} \quad \forall n \in [2, k-2]$$
(41)

It holds for n = 1. Then, we can prove it by induction. Assume that it holds for n - 1. Then, we can write the following:

$$f_n = \frac{q_{n-1} + q_n}{q_n^2} f_{n-1} - \frac{1}{q_n^2} f_{n-2}$$
(42)

$$=\frac{q_{n-1}+q_n}{q_n^2}\left(\frac{1}{q_1q_2\dots q_{n-2}q_{n-1}^2}+\frac{1}{q_{n-1}}f_{n-2}\right)-\frac{1}{q_n^2}f_{n-2}$$
(43)

$$=\frac{1}{q_1q_2\dots q_{n-1}q_n^2} + \frac{1}{q_n}f_{n-1}$$
(44)

Hence, it is proven by induction.

Then, we can compute the determinant of the Hessian as:

$$\det(\nabla^2 f) = f_{k-1} = \frac{q_{k-2}}{q_{k-1}^2} f_{k-2} - \frac{1}{q_{k-1}^2} f_{k-3}$$
(45)

We can replace the f_{k-2} with the formula:

$$f_{k-2} = \frac{1}{q_1 q_2 \dots q_{k-3} q_{k-2}^2} + \frac{1}{q_{k-2}} f_{k-3}$$
(46)

Then, we can compute the determinant of the matrix as:

$$\det(\nabla^2 f) = \frac{q_{k-2}}{q_{k-1}^2} \left(\frac{1}{q_1 q_2 \dots q_{k-3} q_{k-2}^2} + \frac{1}{q_{k-2}} f_{k-3} \right) - \frac{1}{q_{k-1}^2} f_{k-3}$$
(47)

$$=\frac{1}{q_1q_2\dots q_{k-2}q_{k-1}^2}$$
(48)

Therefore, the determinant of the Hessian matrix is as follows:

$$\det(\nabla^2 f) = \frac{1}{q_1 q_2 \dots q_{k-2} q_{k-1}^2} > 0 \tag{49}$$

Since all q_i are positive. Therefore, the upper bound for the total service time is a convex function of the decision points for the bins. Then, the optimal decision boundaries can be found by setting the partial derivative of the upper bound function to zero. We can start from the partial derivative with respect to q_{k-1} as follows:

$$\frac{\partial f}{\partial q_{k-1}} = H_B - \frac{q_{k-2}}{q_{k-1}} = 0 \implies q_{k-2} = q_{k-1}H_B \tag{50}$$

Then, we can compute the partial derivative with respect to $q_i, i \in [k-2]$ as follows:

$$\frac{\partial f}{\partial q_i} = \log(q_i) + \frac{q_i - q_{i-1}}{q_i} - \log(q_{i+1}) = 0 \implies \frac{q_{i-1}}{q_i} = 1 + \log\left(\frac{q_i}{q_{i+1}}\right) \tag{51}$$

Utilizing the above equation and $q_0 = 1$, we can derive,

$$\frac{1}{q_1} = 1 + \log\left(\frac{q_1}{q_2}\right) \tag{52}$$

$$= 1 + \log\left(1 + \log\left(\frac{q_2}{q_3}\right)\right) \tag{53}$$

$$= 1 + \log\left(1 + \log\left(1 + \ldots + \log\left(\frac{q_{k-2}}{q_{k-1}}\right)\right)\right)$$
(54)

$$= 1 + \log \left(1 + \log \left(1 + \ldots + \log(H_B) \right) \right) = L_{k-1}$$
(55)

$$\implies q_1 = \frac{1}{L_{k-1}} \tag{56}$$

where L_{k-1} is defined recursively as:

$$L_m = \begin{cases} H_B & \text{if } m = 1\\ 1 + \log(L_{m-1}) & \text{if } m > 1 \end{cases}$$
(57)

Similarly, we can derive q_i for $i \in [k-1]$ as follows:

$$q_{i} = \frac{1}{\prod_{j=1}^{i} L_{k-j}} \quad \forall i \in [k-1]$$
(58)

Then, the optimal decision boundaries are given by,

$$l_i = -\frac{1}{\mu} \log(q_i) = \frac{1}{\mu} \sum_{j=1}^i \log(L_{k-j}) \quad \forall i \in [k-1].$$
(59)

This completes the proof.

Given the optimal decision boundaries in Lemma A.1, we can derive the expected service time of a batch of B requests with k bins.

Corollary A.1.1. Under Assumption A.1, and the optimal decision boundaries in Lemma A.1, the expected service time of a batch of B requests with k bins is given by,

$$Throughput_{k} = \frac{B}{\mathbb{E}[t_{service, k}]} \\ \geq \frac{B\mu}{\sum_{i=1}^{k-1} \frac{L_{k-i}-1}{\prod_{j=1}^{i} L_{k-j}} \cdot \sum_{j=1}^{i} \log(L_{k-1-j}) + \frac{1}{\prod_{j=1}^{k-1} L_{k-j}} \left(\sum_{j=1}^{k-1} \log(L_{k-1-j}) + H_{B} \right)}$$
(60)

Proof. The proof of corollary follows from the optimal decision boundaries in Lemma A.1 and the expected service time of a batch of B requests with k bins.

Similarly to the uniform distribution case, we provide numerical results for the exponentially distributed service time case. In Figure 9, we provide the throughput and expected latency of the system with respect to the arrival rate λ for different values of k. We assume that the service time of each request is exponentially distributed with rate $\mu = 0.1$, the batch size is B = 200, and the total number of requests is N = 200000. We run the simulations for 10 different seeds and provide the average throughput and expected latency of the system. It can be observed that the throughput of the system increases with the number of bins k with the multi-bin batching policy in Figure 9(a). The average latency of the system depicted in Figure 9(b) decreases with the number of bins k. It can be seen that with the increasing number of bins, the system first achieves a lower latency but after a certain point, the latency starts to increase. This is different from the results in the uniform distribution case, where the latency increases with the number of bins.

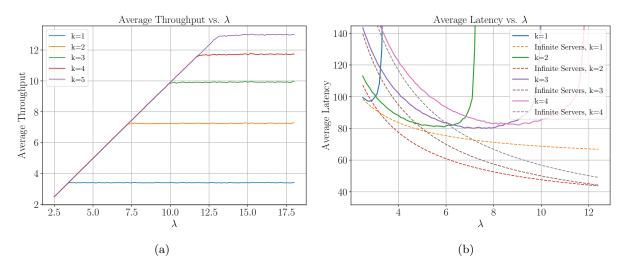


Figure 9: (a) Throughput of the system with respect to the arrival rate λ for different values of k. (b) Expected latency of a request with respect to the arrival rate λ for different values of k.

B Proofs for Latency Analysis

B.1 Proof of Lemma 5.1

In this section, we provide the proof of Lemma 5.1.

Proof. Under the assumption of infinite servers, the latency consists of the time spent waiting to complete the current batch and the service time. Therefore, the expected latency of a request is given by

$$\mathbb{E}[t_{\text{latency}}] = \mathbb{E}[t_{\text{batch}}] + \mathbb{E}[t_{\text{service}}].$$
(61)

The expected time spent waiting to complete the current batch is given by

$$\mathbb{E}[t_{\text{batch}}] = \sum_{i=1}^{k} \mathbb{P}(\text{bin} = i) \mathbb{E}[t_{\text{batch}} | \text{bin} = i].$$
(62)

Since the bins are equally likely, the arrival rate for each bin is λ/k . Then, for each request in the batch, the expected time spent waiting to complete the current batch is given by

$$\mathbb{E}[t_{\text{batch}}|\text{bin} = i] = \frac{1}{B} \sum_{j=1}^{B} \frac{(B-j)k}{\lambda} = \frac{B-1}{2\lambda}k.$$
(63)

Then, the expected time spent waiting to complete the current batch is given by

$$\mathbb{E}[t_{\text{batch}}] = \frac{B-1}{2\lambda}k.$$
(64)

The expected service time of a request is given by Theorem 4.2. Therefore, the expected latency of a request can be derived as in the statement of the lemma. \Box

C Additional Experimental Results

In this section, we provide additional experimental results.

C.1 End-to-End LLM Inference with Predictor

To evaluate the effectiveness of our approach in a more realistic scenario, we implemented a predictor system by fine-tuning a BERT model (Devlin et al., 2018). We add one linear layer to estimate the output length of a request and then we bin the request based on this estimate. In this way, we only need to train the length predictor once, even for different numbers of bins or bin sizes. This predictor was trained using L_1 loss to estimate the output length of an LLM response based on the input prompt. Therefore, during inference, the predictor can

Table 1: Bin classification accuracy of theBERT-based predictor

Number of Bins	Accuracy
2	86.14%
4	62.97%
8	42.29%

assign a prompt to one of the k bins based on the defined ranges for each bin. During the experiments, we set the decision boundaries such that each bin is equiprobable. To train and evaluate our predictor we used a subset of the LMSYS-Chat-1M (Zheng et al., 2023), ~120k samples for training, ~20k samples for validation, and ~60k samples for testing. Table 1 shows the bin classification accuracies of the BERT-based predictor. As expected, the accuracy decreases as the number of bins increases, reflecting the increased complexity of the classification task.

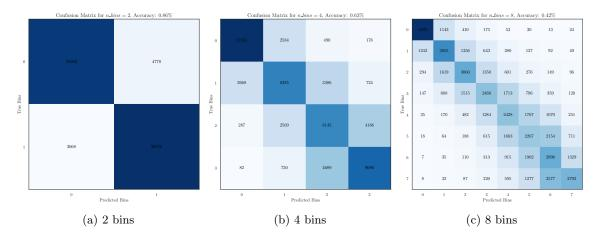


Figure 10: Confusion matrices for the BERT-based length predictor for 2, 4, and 8 bins.

In Figure 10, we provide the confusion matrices for the BERT-based length predictor for 2, 4, and 8 bins. It can be observed that our predictor mostly predicts the bin within the range of the actual bin and its neighboring bins. Let us denote the ± 1 bin accuracy rate as the percentage of requests that are predicted to be in i - 1, i, i + 1 bins when the actual bin is *i*. The ± 1 bin accuracy rate for 4 and 8 bins is 95.91% and 79.42%, respectively. It can be observed that even though our predictor makes mistakes, it mostly predicts the bin within the range of the actual bin and its neighboring bins. Due to that, we can still achieve a good performance with the multi-bin batching policy.

We conducted end-to-end inference experiments using Vicuna 13B (Chiang et al., 2023), employing our BERT-based predictor for bin assignment. We follow a similar setup as the oracle length experiments, using a single simulated server on an NVIDIA A100-80G GPU with a batch size of 8 and a maximum of 512 generated tokens with 800 requests.

Figure 11 illustrates the relationship between the number of bins and inference throughput when using our BERT-based predictor. The throughput improvement has been reduced compared to the oracle length results, due to the imperfect accuracy of the predictor. This demonstrates the importance of accurate bin assignment in maximizing throughput. The throughput improvement from no binning to 4 bins is approximately 8%, which is lower than the 45% improvement seen with oracle lengths (from no binning to 4 bins). This differ-

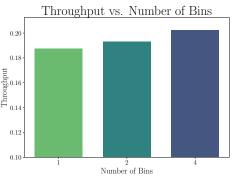


Figure 11: Inference throughput improves with more bins using a BERT-based predictor.

ence can be attributed to the predictor's classification errors, which occasionally lead to suboptimal batching decisions. While the predictor-based approach shows reduced performance compared to the oracle scenario, it still improves throughput compared to the no-binning baseline. These results suggest that a learned predictor can assist with bin assignment in some LLM inference cases, but its impact is closely tied to its accuracy.