Using the Difference of the Inclinations of a Pair of Counter-Orbiting Satellites to Measure the Lense-Thirring Effect

Lorenzo Iorio¹

¹Ministero dell' Istruzione e del Merito. Viale Unità di Italia 68, I-70125, Bari (BA), Italy

Abstract

Let two test particles A and B revolving about a spinning primary along ideally identical orbits in opposite directions be considered. From the general expressions of the precessions of the orbital inclination induced by the post–Newtonian gravitomagnetic and Newtonian quadrupolar fields of the central object, it turns out that the Lense–Thirring inclination rates of A and B are equal and opposite, while the Newtonian ones due to the primary's oblateness are identical. Thus, the difference of the inclination shifts of the two orbiters would allow, in principle, to cancel out the classical effects by enhancing the general relativistic ones. The conditions affecting the orbital configurations that must be satisfied for this to occur and possible observable consequences in the field of Earth are investigated. In particular, a scenario involving two spacecraft in polar orbits, branded POLAr RElativity Satellites (POLARES) and reminiscent of an earlier proposal by Van Patten and Everitt in the mid–1970s, is considered. A comparison with the ongoing experiment with the LAser GEOdynamics Satellite (LAGEOS) and LAser RElativity Satellite (LARES) 2 is made.

Keywords: classical general relativity; experimental studies of gravity; experimental tests of gravitational theories; satellite orbits; harmonics of the gravity potential field

1. Introduction

To the first post–Newtonian (1pN) order, the General Theory of Relativity (GTR) predicts, among other things, that the orbital motion of a test particle freely orbiting a massive primary undergoes certain long-term, cumulative perturbations due to the gravitomagnetic field of the central object caused by its spin angular momentum. They are called the Lense-Thirring (LT) effect [1, 2], although recent historical studies [3, 4, 5] pointed out that it would be more correct to rename it as Einstein-Thirring-Lense effect. Basically, it consists of variations of the orientation of both the orbital plane and of the orbit within the orbital plane itself which manifest themselves cumulatively revolution after revolution. Instead, the shape and the size of the path are left unaffected along with the time of passage at the pericentre. The LT effect is quite small in ordinary weak-field and slow-motion scenarios like the surroundings of, say, the Earth or the Sun. Suffice it to say that the perihelion of Mercury, whose orbital period amounts to about 88 days, is shifted by the solar angular momentum by just 2 milliarcseconds per century (mas cty⁻¹). Moreover, the orbital plane of the LAser GEOdynamics Satellite (LAGEOS) [6], revolving about the Earth in less than 4 hours, precesses at a rate as little as a few tens of milliarcseconds per year (mas yr⁻¹) due to the terrestrial gravitomagnetic field. On the other hand, such a general relativistic feature of motion should play a decisive role in the intricate dynamics of accreting matter close to Kerr black holes [7]. For example, it should drive the relativistic jets emanating from the surroundings of the supermassive black holes lurking in the active nuclei of radio galaxies [8, 9]. Furthermore, after an accretion disk is formed around a supermassive black hole, initially with a strong misalignment with respect to the spin of the latter, as a consequence of a tidal disruption event of a nearby passing star, the LT effect causes the former to precess at early times before it finally aligns with the hole's equatorial plane, ending the precession [10, 11, 12]. Finally, it is believed to cause quasi periodic oscillations in the X-ray flux of accreting compact objects [13, 14]. In such extreme natural laboratories, the expected magnitude of the aforementioned LT-driven effects is large, thus not posing a challenge to their detection. Rather, it is the interpretation of these phenomena that is difficult because of lot competing effects whose physical mechanisms are not yet understood with enough accuracy [14]. As a consequence, it is of the utmost importance to have accurate and reliable tests of the LT effect performed in better known environments in order to extrapolate its validity also to the aforementioned strong field scenarios.

A wealth of gravitomagnetic effects other than the LT one exist to all scales [15, 16, 17, 18, 19, 20]. Among them, the Pugh–Schiff [21, 22] precession of the spin axes of four gyroscopes carried onboard a drag–free spacecraft orbiting the spinning Earth was successfully measured with a 19% accuracy [23, 24] by the dedicated Gravity Probe B (GP-B) mission [25, 26]. To date, it still remains the only undisputed test of a gravitomagnetic effect in the existing peer–reviewed literature.

Returning to the LT effect, tests of it performed in astronomical scenarios in the solar system are quite rare. At present, there are reports in the literature of experiments made with Mercury in the Sun's field [27, 28, 29] and with the Juno probe [30] around Jupiter [31, 32]. Although none of them is in disagreement with the predictions of GTR, the reported uncertainties and the correlations with other estimated parameters are large enough to make the obtained results inconclusive.

As far as the terrestrial field is concerned, attempts have been underway for almost 30 years [33] to measure the LT orbital precessions using some geodetic satellites [34] tracked with the Satellite Laser Ranging (SLR) technique [35]; for reviews, see, e.g., [36, 37, 38], and references therein. Although the pericenter is also impacted by the gravitomagnetic field, for 20 years now one has focused on the nodes of some satellites of the LAGEOS family [37, 39, 40]. Such a choice is due to the fact that the node of a satellite is much less severely disturbed than the perigee by the competing non–gravitational accelerations [41, 42, 43, 44, 45]. In 1976, Van Patten and Everitt [46, 47] proposed to look at the sum of the nodes of a pair of low-altitude, drag-free spacecraft moving in opposite directions along ideally identical circular orbits passing through the Earth's poles. Indeed, while the LT precessions add up, the nominally much larger competing Newtonian node shifts due to the Earth's quadrupole mass moment, which would act as a major source of systematic bias, cancel out, in principle, for such an orbital configuration. An essentially equivalent version of such an idea, which its promoters intended would have allowed a $\simeq 1\%$ measurement of the LT effect, was put forth 10 years later by Ciufolini [48] who proposed to use a pair of passive SLR satellites following ideally identical non-polar orbits whose inclinations to the Earth's equator are displaced by 180°. Indeed, such a scenario is conceptually equivalent to the one by Van Patten and Everitt, apart from the technical details pertaining the tracking method and the mechanism of compensation of the non-gravitational perturbations, since, also in this case, the classical node precessions cancel out while the LT ones add up. The idea by Ciufolini [48] came to fruition in the last years with the launch of the LAser Relativity Satellite (LARES) 2 [49] in July 2022 joining LAGEOS, which had already been in orbit for almost 50 years. Ciufolini and coworkers [49] claimed that it would be possible to perform a LT test with such satellites accurate to $\simeq 0.2\%$. Unfortunately, their actual orbital configurations are different just enough to not allow the cancellation of the classical precessions to a good enough level [50].

Here, the proposal of using a pair of counter–revolving satellites in polar orbits, collectively dubbed POLAr RElativity Satellites (POLARES), is reexamined by showing that it would ideally be possible to use not only the sum of their nodes but also the difference of their inclinations to extract the LT effect reducing the biasing impact of the Earth's oblateness to an acceptable level. In principle, should the orbits be sufficiently elliptical, also the difference of the perigees could be adopted [51]. However, this would likely force to use expensive drag–free technologies to counterbalance the non–gravitational perturbations the perigees of geodetic satellites are particularly sensitive to.

The following physical and orbital parameters will be used in the rest of the paper. Among the constants of Nature, G is the Newtonian constant of gravitation, and C is the speed of light in vacuum. As far as the key physical parameters of the Earth are concerned, $\mu := GM$ is the standard gravitational parameter given by the product of G times the mass M, $J = J\hat{k}$ is the spin angular momentum, \hat{k} is the spin axis, R is the mean equatorial radius, J_2 is the first even zonal harmonic coefficient of degree $\ell = 2$ and order m = 0 of the multipolar expansion of the geopotential accounting for deviations from spherical symmetry, and ρ_{atm} is the atmospheric density ay some height. The relevant orbital parameters characterizing the satellite's motion referred to some Earth–centered inertial (ECI) reference frame are the semimajor axis a, the eccentricity e, the semilatus rectum p := a(1 - e), the inclination of the orbital plane I, and the longitude of the ascending node Ω . Furthermore, $n_{\rm K} := \sqrt{\mu/a^3}$ is the Keplerian mean motion.

The paper is organized as follows. In Section 2, the general expressions for the classical and relativistic rates of change of the inclination and the nodes, averaged over one orbital revolution and valid for an arbitrary orientation of the primary's spin axis, are reviewed. Their consequences for counter–revolving satellites in polar orbits are discussed, with particular emphasis on the difference of the inclinations. The impact of the orbital injection errors on the difference of the inclinations and the sum of then nodes is the subject of Section 3. A comparison with LAGEOS and LARES 2 is made in Section 4. Section 5 summarizes the findings and offers conclusions.

2. The general expressions for the LT and J_2 precessions of the orbital plane and their consequences

The spin axis of a celestial body in the solar system is usually parameterized as

$$\hat{k} = \{\cos\alpha\cos\delta, \sin\alpha\cos\delta, \sin\delta\} \tag{1}$$

in terms of the right ascension (R.A.) α and declination (decl.) δ of its north pole of rotation referred to the Earth's Mean Equator and Mean Equinox (MEME) at 12:00 Terrestrial Time on 1 January 2000 (J2000.0). It should be noted that, in general, α , δ are time–dependent because of possible gravitational pulls exerted by other more or less distant bodies; in the case of Earth, they induce, e.g., the lunisolar precession and nutation [52].

In view of the following developments, it is useful to introduce the unit vectors \hat{l} , \hat{m} , \hat{h} defined as

$$\hat{l} = \{\cos\Omega, \sin\Omega, 0\}, \tag{2}$$

$$\hat{\boldsymbol{m}} = \{-\cos I \sin \Omega, \cos I \cos \Omega, \sin I\}, \tag{3}$$

$$\hat{\mathbf{h}} = \{ \sin I \sin \Omega, -\sin I \cos \Omega, \cos I \} \tag{4}$$

in such a way that $\hat{l} \times \hat{m} = \hat{h}$ holds. The unit vector \hat{l} is directed along the line of nodes towards the ascending node, while \hat{h} is aligned with the satellite's orbital angular momentum.

The LT and Newtonian precessions of the inclination I and node Ω , valid for an arbitrary orientation of the primary's spin axis \hat{k} with respect to the inertial system adopted, are

$$\dot{I}^{\rm LT} = \frac{2GJ}{c^2 a^3 (1 - e^2)^{3/2}} \hat{k} \cdot \hat{l} = \frac{2GJ \cos \delta \cos (\alpha - \Omega)}{c^2 a^3 (1 - e^2)^{3/2}},\tag{5}$$

$$\dot{I}^{J_2} = -\frac{3}{2} n_{\rm K} J_2 \left(\frac{R}{p}\right)^2 \left(\hat{\boldsymbol{k}} \cdot \hat{\boldsymbol{l}}\right) \left(\hat{\boldsymbol{k}} \cdot \hat{\boldsymbol{h}}\right) = \frac{3}{2} n_{\rm K} J_2 \left(\frac{R}{p}\right)^2 \cos \delta \cos \left(\alpha - \Omega\right) \left[-\cos I \sin \delta + \sin I \cos \delta \sin \left(\alpha - \Omega\right)\right],\tag{6}$$

$$\dot{\Omega}^{LT} = \frac{2GJ \csc I}{c^2 a^3 (1 - e^2)^{3/2}} \hat{k} \cdot \hat{m} = \frac{2GJ \left[\sin \delta + \cos \delta \cot I \sin (\alpha - \Omega) \right]}{c^2 a^3 (1 - e^2)^{3/2}},$$
(7)

$$\dot{\Omega}^{J_2} = -\frac{3}{2} n_{\rm K} J_2 \left(\frac{R}{p}\right)^2 \csc I \left(\hat{\boldsymbol{k}} \cdot \hat{\boldsymbol{m}}\right) \left(\hat{\boldsymbol{k}} \cdot \hat{\boldsymbol{h}}\right) =$$

$$= \frac{3}{2} n_{\rm K} J_2 \left(\frac{R}{p}\right)^2 \sin I \left[-\cot I \sin \delta + \cos \delta \sin (\alpha - \Omega)\right] \left[\sin \delta + \cot I \cos \delta \sin (\alpha - \Omega)\right]. \tag{8}$$

Interestingly, the LT shift of the inclination given by Equation (5) does not depend on the inclination itself.

From Equations (5)–(6) it turns out that, if the primary's spin axis is aligned with the reference z axis, corresponding to

$$\delta = 90^{\circ},\tag{9}$$

both the LT and the classical rates of change of *I* vanish, contrary to the node shifts which reduce to the well known secular precessions

$$\dot{\Omega}^{LT} = \frac{2GJ}{c^2 a^3 \left(1 - e^2\right)^{3/2}},\tag{10}$$

$$\dot{\Omega}^{J_2} = -\frac{3}{2} n_{\rm K} J_2 \left(\frac{R}{p}\right)^2 \cos I. \tag{11}$$

widely used in the literature, as per Equations (7)–(8). The entire body of published works on the SLR–based LT tests, including [48], rely upon Equations (10)–(11), while the inclination has never been considered so far in this context.

If \hat{k} is generally not aligned with the reference z axis, the situation goes as follows. If A and B denote two satellites moving along orbits with ideally identical shapes and sizes, the condition to be met for them to move along opposite directions is

$$I_{\rm B} = 180^{\circ} - I_{\rm A},$$
 (12)

$$\Omega_{\rm B} = \Omega_{\rm A} + 180^{\circ}.\tag{13}$$

Indeed, from Equation (4) and Equations (12)–(13), it turns out just

$$\hat{\boldsymbol{h}}_{\mathrm{B}} = -\hat{\boldsymbol{h}}_{\mathrm{A}}.\tag{14}$$

Moreover, it is also

$$\hat{\mathbf{l}}_{\mathrm{B}} = -\hat{\mathbf{l}}_{\mathrm{A}},\tag{15}$$

$$\hat{\boldsymbol{m}}_{\mathrm{B}} = \hat{\boldsymbol{m}}_{\mathrm{A}},\tag{16}$$

so that

$$\hat{\boldsymbol{l}}_{\mathrm{B}} \times \hat{\boldsymbol{m}}_{\mathrm{B}} = \hat{\boldsymbol{m}}_{\mathrm{A}} \times \hat{\boldsymbol{l}}_{\mathrm{A}} = -\hat{\boldsymbol{h}}_{\mathrm{A}} = \hat{\boldsymbol{h}}_{\mathrm{B}}. \tag{17}$$

From Equations (5)–(6) and Equations (14)–(16), it follows that, for a given orientation of \hat{k} , the LT inclination rates are equal and opposite, while the classical ones are identical. Thus, in principle, one can look at the difference of the inclination rates of two counter–orbiting satellites

$$\dot{I}^{A} - \dot{I}^{B} \tag{18}$$

since the LT effect would be enhanced, while the competing classical shifts would exactly cancel out.

Instead, the opposite holds for the node shifts: the LT rates are identical, while the J_2 -driven ones are opposite. Incidentally, this proves that, independently of the actual value of the inclination of the orbital planes and of the orientation of the primary's spin axis, the counter-orbiting scenario is conceptually equivalent to the LAGEOS-LARES 2 one by Ciufolini [48], relying upon Equations (10)–(11), in the sense that also for a pair of counter-revolving satellites the sum of the LT node rates add up, while the Newtonian ones cancel out. However, it should be stressed that the orbital geometry proposed by Ciufolini [48] is not supplemented by any condition on the satellites' nodes. Thus, for a general orientation of \hat{k} , the sole condition on the inclination given by Equation (12) does not allow to cancel out the classical node precessions by summing them, not even in the ideal case of identical semimajor axes and eccentricities. Indeed, by imposing only Equation (12), one has

$$(\hat{\boldsymbol{k}} \cdot \hat{\boldsymbol{m}}_{\mathrm{A}})(\hat{\boldsymbol{k}} \cdot \hat{\boldsymbol{h}}_{\mathrm{A}}) + (\hat{\boldsymbol{k}} \cdot \hat{\boldsymbol{m}}_{\mathrm{B}})(\hat{\boldsymbol{k}} \cdot \hat{\boldsymbol{h}}_{\mathrm{B}}) = \cos \delta \left[\sin (\alpha - \Omega_{\mathrm{A}}) + \sin (\alpha - \Omega_{\mathrm{B}})\right] \left[\cos 2I_{\mathrm{A}} \sin \delta + \cos \delta \cos \left(\alpha - \frac{\Sigma \Omega}{2}\right) \sin 2I_{\mathrm{A}} \sin \frac{\Delta \Omega}{2}\right],$$

where

$$\Sigma\Omega := \Omega_{\rm A} + \Omega_{\rm B},\tag{19}$$

$$\Delta\Omega := \Omega_{A} - \Omega_{B}. \tag{20}$$

If condition

$$I = 90^{\circ}, \tag{21}$$

$$\Omega = \alpha, \tag{22}$$

implying that the orbit is polar since Equations (21)–(22) yield

$$\hat{\boldsymbol{k}} \cdot \hat{\boldsymbol{h}} = 0, \tag{23}$$

is also imposed, then the LT inclination rate of Equation (5), which is independent of I, does not vanish, while the classical one does so, as per Equation (6).

Thus, if Equation (9) does not hold, a pair of counter–orbiting satellites moving along identical polar orbits would allow, in principle, to measure the LT effect also using the difference of their inclinations as well as the sum of their nodes.

The actual value of I did not enter the above reasonings.

Does all this have any practical relevance in the case of a possible mission around the Earth? The answer is positive for the following reasons. The ECI which is routinely used in satellite's data reductions is the Geocentric Celestial Reference System (GCRS) [53]. It is essentially characterized by the MEME, being also dubbed as J2000 system. More precisely, the orientation of GCRS coincides by default with that of the International Celestial Reference System (ICRS), as per the Recommendation 2 of the IAU 2006 Resolution B.2 by the International Astronomical Union (IAU) [53]. In turn, the fundamental plane of ICRS is almost coincident with the Earth's mean equator at J2000.0, up to a constant offset, known as frame bias, as little as a few tens milliarcseconds [54]. Thus, the reference z axis of the ECI adopted is substantially aligned with the Earth's spin axis at J2000.0. The data analyses of any future satellite–based mission aimed at measuring the LT effect will necessarily be carried out over a time span during which the terrestrial spin axis will not coincide with the J2000 one due to, e.g., the lunisolar precession. Thus, the general expressions of Equations (5)–(8) are to be used implying, among other things, that also the LT effect on the inclination can be looked at; according to Equation (5), the later than the year 2000 the mission launches or data analysis begins, the greater the LT effect on inclination. By the way, the same considerations should be extended also to the current LAGEOS–LARES 2 experiment since the latter one was launched about two years after J2000.0 and their data analyses will continue for several years onwards.

3. The impact of the unavoidable departures of the actual orbits from the ideal ones

The final orbital configurations of the satellites once launched would differ from their idealized counterparts because of the unavoidable orbit injection errors. Scope of this Section is investigating their impact on the level of cancellation of the classical perturbations due to the Earth's oblateness which can be actually achievable by taking the difference of the inclinations (Section 3.1) and the sum of the nodes (Section 3.2) of the two POLARES.

To this aim, the equations for the rates of change of I and Ω , averaged over one orbital revolution, were simultaneously integrated with respect to time over a time span 10 years long by inserting Equations (5)–(8) in their right–hand–sides in order to obtain time–dependent shifts $\Delta I(t)$, $\Delta\Omega(t)$ for both satellites. Furthermore, also the secular trend and the annual harmonic variations of J_2 , as modeled in the Earth's gravity model ITSG-Grace2018, retrievable at http://doi.org/10.5880/ICGEM.2018. 003, were taken into account. Finally, the precessional motion of the Earth's spin axis was included according to [55, pp. 176-177] as well. The start date was assumed to be, say, 35 years after J2000.0, corresponding to a hypothetical launch in the next ten years. In each integration, the initial values of the semimajor axes, the eccentricities, the nodes and the inclinations were modified from time to time by small quantities compared to their ideal counterparts in order to simulate orbit injection errors.

3.1. The difference of the inclinations

Figure 1 shows the plots of the differences of the nominal integrated shifts of the inclinations induced by the LT effect and the Earth's oblateness obtained for an orbital height of 2 000 km for both spacecraft up to 4 km and almost circular orbits whose eccentricities differ by 0.00376. Equations (12)–(13) and Equations (21)–(22) were used for the initial values I_0 , Ω_0 of the inclinations and the nodes up to offsets of 10 mas in I_0 and 10 arcseconds in Ω_0 . Furthermore, also the plot of the absolute value of

$$I^{J_2}(t) := \frac{\Delta I_{A}^{J_2}(t) - \Delta I_{B}^{J_2}(t)}{\Delta I_{A}^{LT}(t) - \Delta I_{B}^{LT}(t)}$$
(24)

is depicted. The ratio I^{J_2} is a measure of the nominal systematic bias induced by the Earth's quadrupole mass moment on the expected LT signal; the larger it is, the greater the indirect impact of the errors of the various parameters $(G, J_2, R, \mu, J, a_{A,B}, e_{A,B}, I_{A,B}, \Omega_{A,B}, \ldots)$ entering it. It turns out that the expected LT signal is at the mas level. Instead, the J_2 one is just up to about 80 times larger. Such a feature is important since it allows to make the mismodeling in Equation (24) induced by the several sources of errors affecting it negligible. By varying the offsets in the orbital elements, it turns out that differences in the values of the semimajor axes and the eccentricities as large as those of the existing LAGEOS and LARES 2 [49] are well tolerated. Discrepancies of the initial values of the nodes from their ideal values of Equation (13) and Equation (22) up to $\delta\Omega_0 \simeq 0.1^\circ$ would not yield a dramatic increase of I^{J_2} . As far as the inclinations are concerned, departures from the ideal values of Equation (12) and Equation (21) up to $\delta I \simeq 100$ mas would not change the pattern of Figure 1.

3.2. The sum of the nodes

By defining

$$\mathcal{N}^{J_2}(t) := \frac{\Delta \Omega_{\mathcal{A}}^{J_2}(t) + \Delta \Omega_{\mathcal{B}}^{J_2}(t)}{\Delta \Omega_{\mathcal{A}}^{\mathsf{LT}}(t) + \Delta \Omega_{\mathcal{B}}^{\mathsf{LT}}(t)},\tag{25}$$

it is possible to repeat the previous analysis also for the sum of the nodes of POLARES. The results are in Figure 2. The combined

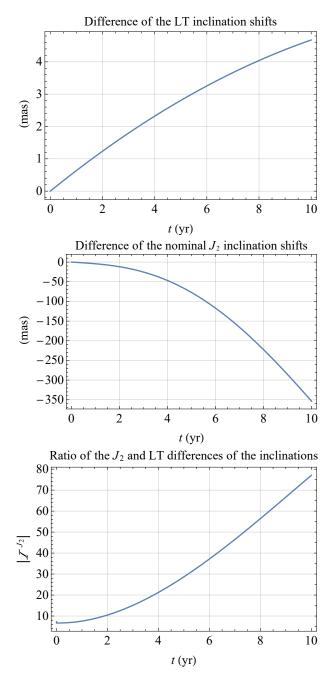


Figure 1. Differences of the nominal LT (upper panel) and J_2 (middle panel) shifts of the inclinations, in mas, of a pair of counter-orbiting satellites numerically integrated over 10 years. The temporal variations of both \hat{k} [55, pp. 176-177] and J_2 , modeled according to ITSG-Grace2018, were included as well. An initial epoch 35 years after J2000.0 was assumed. An orbital height of 2 000 km was adopted for both satellites up to an offset of 10 km. The initial values of the inclinations differ from Equations (12)–(13) and Equations (21)–(22) by 10 mas. The lower panel shows the plot of the absolute value of Equation (24).

LT signature reaches the arcsec level over 10 year, while the nominal bias due to J_2 is up to $\simeq 90$ times larger than the former over the same time span.

4. The LAGEOS-LARES 2 case

Recently, Ciufolini and coworkers [56] claimed that LAGEOS and LARES 2 will allow them to perform a test of the LT effect accurate to $\approx 0.2\%$ by monitoring the sum of their nodes, in accordance with the earlier proposal put forth by Ciufolini in [48].

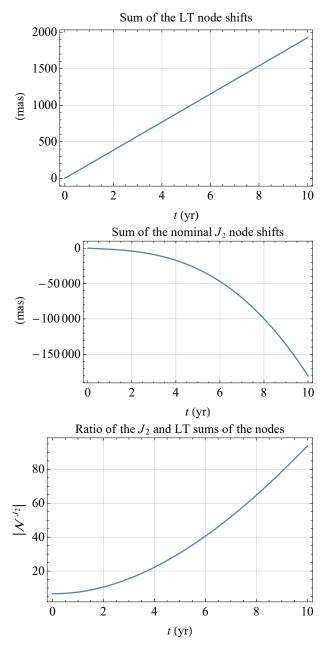


Figure 2. Sums of the nominal LT (upper panel) and J_2 (middle panel) shifts of the nodes, in mas, of a pair of counter-orbiting satellites numerically integrated over 10 years. The temporal variations of both \hat{k} [55, pp. 176-177] and J_2 , modeled according to ITSG-Grace2018, were included as well. An initial epoch 35 years after J2000.0 was assumed. An orbital height of 2 000 km was adopted for both satellites up to an offset of 10 km. The initial values of the inclinations differ from Equations (12)–(13) and Equations (21)–(22) by 10 mas. The lower panel shows the plot of the absolute value of Equation (25).

In fact, all of the analyses by Ciufolini and coworkers over the years has always been based on Equation (9) and Equations (10)–(11), which were not satisfied since the very epoch of the LARES 2 launch, occurred about 22 years after J2000.0. On the other hand, even if Equations (10)–(11) could be applied to the LAGEOS–LARES 2 experiment, the present author showed in [50] that the ambitious goal by Ciufolini and coworkers [56] could not be met because of the consequences of the imperfect cancellation of the summed J_2 –driven node precessions. By repeating the same analysis as in Section 3, one gets Figures 3 to 4 which clearly exemplify how it is not possible to achieve the accuracy goal stated in [56], not even looking at the difference of the inclinations.

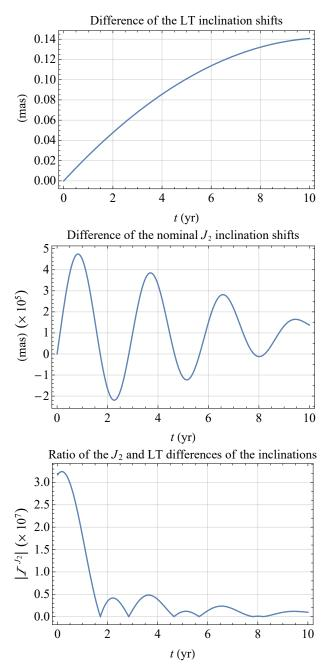


Figure 3. Differences of the nominal LT (upper panel) and J_2 (middle panel) shifts of the inclinations, in mas, of LAGEOS and LARES 2 numerically integrated over 10 years. The temporal variations of both \hat{k} [55, pp. 176-177] and J_2 , modeled according to ITSG-Grace2018, were included as well. The launch date of LARES 2 was assumed as initial epoch. The initial values of the satellites' semimajor axis, eccentricity and inclination were retrieved from [49, Tab. 1], while those of the nodes were calculated with the WEB resource https://www.n2yo.com/. The lower panel shows the plot of the absolute value of Equation (24).

5. Summary and conclusions

It has been shown that, for a general orientation of the primary's spin axis with respect to the inertial reference frame adopted, the Lense–Thirring rates of change of the orbital inclinations of two satellites moving along ideally identical orbits in opposite directions are equal and opposite, while those induced by the primary's oblateness have the same sign. However, the opposite happens for the nodes: the relativistic rates are the same, while the classical ones differ by a minus sign. Thus, the difference of the inclinations and the sum of the nodes of two counter–revolving spacecraft allow, in principle, to cancel out the aliasing Newtonian shifts due to the quadrupole mass moment of the central body and enhance the gravitomagnetic ones.

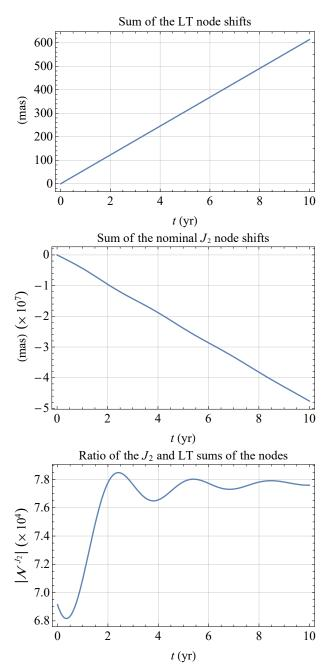


Figure 4. Sums of the nominal LT (upper panel) and J_2 (middle panel) shifts of the nodes, in mas, of LAGEOS and LARES 2 numerically integrated over 10 years. The temporal variations of both \hat{k} [55, pp. 176-177] and J_2 , modeled according to ITSG-Grace2018, were included as well. The launch date of LARES 2 was assumed as initial epoch. The initial values of the satellites' semimajor axis, eccentricity and inclination were retrieved from [49, Tab. 1], while those of the nodes were calculated with the WEB resource https://www.n2yo.com/. The lower panel shows the plot of the absolute value of Equation (25).

The earlier proposal by Van Patten and Everitt–here branded POLARES–of using a pair of drag–free spacecraft moving in opposite directions along identical circular orbits passing through the Earth's poles is reexamined in view of the aforementioned results. Indeed, they would be applicable to a hypothesized new mission since at the time of its launch, still to come, the terrestrial spin axis would be displaced with respect to its orientation at the epoch J2000.0, which is substantially assumed as reference z axis of the geocentric inertial reference system usually adopted in actual satellites' data reductions.

For an orbital altitude of, say, 2000 km, the combined relativistic inclination and node shifts of POLARES would amount to a few milliarcseconds and a couple of arcseconds, respectively, after 10 years from the launch. By assuming not too stringent

orbital injection errors, the nominal ratios of the signatures due to the Earth's first even zonal harmonic to the Lense–Thirring ones in both the differences of the inclinations and the sum of the nodes can be kept to a level sufficiently low to allow the indirect consequences on them of errors on the various physical and orbital parameters to be considered negligible.

It is not the case of the ongoing LAGEOS–LARES 2 experiment, both for the sum of the nodes and the difference of the inclinations, because of the imperfect cancellation of the classical orbital shifts for both the orbital elements.

Should the POLARES concept be implemented with passive, geodetic satellites of LAGEOS-type, a detailed investigation of several non-gravitational accelerations affecting them would be needed: it is outside the scopes of the present paper.

Data availability

No new data were generated or analysed in support of this research.

Conflict of interest statement

I declare no conflicts of interest.

References

- [1]J. Lense and H. Thirring, "Über den Einfluß der Eigenrotation der Zentralkörper auf die Bewegung der Planeten und Monde nach der Einsteinschen Gravitationstheorie," *Phys. Z* **19** (1918) 156–163.
- [2]B. Mashhoon, F. W. Hehl, and D. S. Theiss, "On the gravitational effects of rotating masses: The Thirring–Lense papers.," *Gen. Relativ. Gravit.* **16** (1984) 711–750.
- [3]H. Pfister, "On the history of the so-called Lense-Thirring effect," Gen. Relativ. Gravit. 39 (2007) 1735-1748.
- [4]H. Pfister, "The History of the So-Called Lense-Thirring Effect," in The Eleventh Marcel Grossmann Meeting On Recent Developments in Theoretical and Experimental General Relativity, Gravitation and Relativistic Field Theories, H. Kleinert, R. T. Jantzen, and R. Ruffini, eds., pp. 2456–2458. World Scientific, 2008
- [5]H. Pfister, "Gravitomagnetism: From Einstein's 1912 Paper to the Satellites LAGEOS and Gravity Probe B," in *Relativity and Gravitation*, J. Bičák and T. Ledvinka, eds., vol. 157 of *Springer Proceedings in Physics*,, pp. 191–197. Springer, 2014.
- [6]S. C. Cohen and D. E. Smith, "LAGEOS Scientific results: Introduction," J. Geophys. Res. 90 (1985) 9217–9220.
- [7]J. M. Bardeen and J. A. Petterson, "The Lense-Thirring Effect and Accretion Disks around Kerr Black Holes," Astrophys. J. Lett. 195 (1975) L65.
- [8]M. J. Rees, "Relativistic jets and beams in radio galaxies," *Nature* 275 (1978) 516–517.
- [9]M. J. Rees, "Black Hole Models for Active Galactic Nuclei," Annu. Rev. Astron. Astr. 22 (1984) 471-506.
- [10]N. Stone and A. Loeb, "Observing Lense-Thirring Precession in Tidal Disruption Flares," Phys. Rev. Lett. 108 (2012) 061302, arXiv:1109.6660 [astro-ph.HE].
- [11]A. Franchini, G. Lodato, and S. Facchini, "Lense-Thirring precession around supermassive black holes during tidal disruption events," *Mon. Not. Roy. Astron. Soc.* **455** (2016) 1946–1956, arXiv:1510.04879 [astro-ph.HE].
- [12]D. R. Pasham, M. Zajaček, C. J. Nixon, et al., "Lense-Thirring precession after a supermassive black hole disrupts a star," Nature 630 (2024) 325–328, arXiv:2402.09689 [astro-ph.HE].
- [13]L. Stella and M. Vietri, "Lense-Thirring Precession and Quasi-periodic Oscillations in Low-Mass X-Ray Binaries," Astrophys. J. Lett. 492 (1998) L59-L62, arXiv:astro-ph/9709085 [astro-ph].
- [14]L. Stella and A. Possenti, "Lense-Thirring Precession in the Astrophysical Context," Space Sci. Rev. 148 (2009) 105-121.
- [15]V. B. Braginsky, C. M. Caves, and K. S. Thorne, "Laboratory experiments to test relativistic gravity," Phys. Rev. D 15 (1977) 2047–2068.
- [16]I. G. Dymnikova, "REVIEWS OF TOPICAL PROBLEMS: Motion of particles and photons in the gravitational field of a rotating body (In memory of Vladimir Afanas'evich Ruban)," Sov. Phys. Usp. 29 (1986) 215–237.
- [17]A. Tartaglia, "Angular-momentum effects in weak gravitational fields," Europhys. Lett. 60 (2002) 167-173, arXiv:gr-qc/0201005 [gr-qc].
- [18]M. L. Ruggiero and A. Tartaglia, "Gravitomagnetic effects," Nuovo Cim. B 117 (2002) 743, arXiv:gr-qc/0207065 [gr-qc].
- [19]G. Schäfer, "Gravitomagnetic Effects," Gen. Relativ. Gravit. 36 (2004) 2223–2235, gr-qc/0407116.
- [20]G. Schäfer, "Gravitomagnetism in Physics and Astrophysics," Space Sci. Rev. 148 (2009) 37-52.
- [21]G. E. Pugh, "Proposal for a Satellite Test of the Coriolis Prediction of General Relativity," research memorandum, Weapons Systems Evaluation Group, The Pentagon, Washington D.C., 1959.
- [22]L. Schiff, "Possible new experimental test of general relativity theory," Phys. Rev. Lett. 4 (1960) 215-217.
- [23]C. W. F. Everitt, D. B. Debra, B. W. Parkinson, et al., "Gravity Probe B: Final Results of a Space Experiment to Test General Relativity," Phys. Rev. Lett. 106 (2011) 221101, arXiv:1105.3456 [gr-qc].
- [24] C. W. F. Everitt, B. Muhlfelder, D. B. Debra, et al., "The Gravity Probe B test of general relativity," Class. Quantum Gravit. 32 (2015) 224001.
- [25]C. W. F. Everitt, "The Gyroscope experiment I: General description and analysis of gyroscope performance," in *Proceedings of the International School of Physics "Enrico Fermi"*. Course LVI. Experimental Gravitation, B. Bertotti, ed., pp. 331–360. Academic Press, 1974.
- [26]C. W. F. Everitt, S. Buchman, D. B. Debra, et al., "Gravity Probe B: Countdown to Launch," in Gyros, Clocks, Interferometers ...: Testing Relativistic Gravity in Space, C. Lämmerzahl, C. W. F. Everitt, and F. W. Hehl, eds., vol. 562 of Lecture Notes in Physics, pp. 52–82. Springer, 2001.
- [27]R. S. Park, W. M. Folkner, and A. S. Konopliv, "Estimation of Solar Angular Momentum from Lense-Thirring Precession of Mercury," *IAU General Assembly* 22 (2015) 2227771.
- [28]D. Pavlov and I. Dolgakov, "General relativity tests by the dynamics of the Solar system," in *Proceedings of the Journées 2023 "Systèmes de rférénce spatio-temporels"*, C. Bizouard, A. Fienga, and F. Paganelli, eds., pp. 156–160. Observatoire de la Côte d'Azur, 2024.
- [29]D. Pavlov and I. Dolgakov, "Studying the Properties of Spacetime with an Improved Dynamical Model of the Inner Solar System," Universe 10 (2024) 413.
- [30]S. J. Bolton, J. Lunine, D. Stevenson, et al., "The Juno Mission," Space Sci. Rev. 213 (2017) 5-37.
- [31]S. Finocchiaro, L. Iess, W. M. Folkner, and S. Asmar, "The Determination of Jupiter's Angular Momentum from the Lense-Thirring Precession of the Juno Spacecraft," in *AGU Fall Meeting Abstracts*, vol. 2011, pp. P41B–1620. 2011.

- [32]D. Durante, P. Cappuccio, I. di Stefano, et al., "Testing General Relativity with Juno at Jupiter," Astrophys. J. 971 (2024) 145.
- [33]I. Ciufolini, D. M. Lucchesi, F. Vespe, and A. Mandiello, "Measurement of dragging of inertial frames and gravitomagnetic field using laser-ranged satellites.," Nuovo Cim. A 109A (1996) 575-590.
- [34]M. Pearlman, D. Arnold, M. Davis, et al., "Laser geodetic satellites: a high-accuracy scientific tool," J. Geod. 93 (2019) 2181-2194.
- [35]D. Coulot, F. Deleflie, P. Bonnefond, et al., "Satellite laser ranging," in Encyclopedia of Solid Earth Geophysics, H. K. Gupta, ed., Encyclopedia of Earth Sciences Series, pp. 1049–1055. Springer, 2011.
- [36]L. Iorio, H. I. M. Lichtenegger, M. L. Ruggiero, and C. Corda, "Phenomenology of the Lense-Thirring effect in the solar system," *Astrophys. Space Sci.* 331 (2011) 351–395, arXiv:1009.3225 [gr-qc].
- [37]I. Ciufolini, A. Paolozzi, R. Koenig, et al., "Fundamental Physics and General Relativity with the LARES and LAGEOS satellites," Nucl. Phys. B Proc. Suppl. 243 (2013) 180–193, arXiv:1309.1699 [gr-qc].
- [38]G. Renzetti, "History of the attempts to measure orbital frame-dragging with artificial satellites," Centr. Eur. J. Phys. 11 (2013) 531-544.
- [39]D. M. Lucchesi, L. Anselmo, M. Bassan, et al., "General Relativity Measurements in the Field of Earth with Laser–Ranged Satellites: State of the Art and Perspectives," *Universe* 5 (2019) 141.
- [40]D. M. Lucchesi, M. Visco, R. Peron, et al., "A 1% Measurement of the Gravitomagnetic Field of the Earth with Laser–Tracked Satellites," *Universe* 6 (2020) 139.
- [41] A. Milani, A. Nobili, and P. Farinella, Non-gravitational perturbations and satellite geodesy. Adam Hilger, 1987.
- [42]D. M. Lucchesi, "Reassessment of the error modelling of non-gravitational perturbations on LAGEOS II and their impact in the Lense-Thirring determination. Part I," *Planet. Space Sci.* 49 (2001) 447–463.
- [43]D. M. Lucchesi, "Reassessment of the error modelling of non–gravitational perturbations on LAGEOS II and their impact in the Lense–Thirring derivation–Part II," *Planet. Space Sci.* **50** (2002) 1067–1100.
- [44]D. M. Lucchesi, "LAGEOS Satellites Germanium Cube-Corner-Retroreflectors and the Asymmetric Reflectivity Effect," *Celest. Mech. Dyn. Astr.* 88 (2004) 269–291
- [45]D. M. Lucchesi, I. Ciufolini, J. I. Andrés, et al., "LAGEOS II perigee rate and eccentricity vector excitations residuals and the Yarkovsky–Schach effect," Planet. Space Sci. 52 (2004) 699–710.
- [46]R. A. Van Patten and C. W. F. Everitt, "A Possible Experiment with Two Counter-Orbiting Drag-Free Satellites to Obtain a New Test of Einstein's General Theory of Relativity and Improved Measurements in Geodesy," *Celest. Mech. Dyn. Astr.* 13 (1976) 429–447.
- [47]R. A. Van Patten and C. W. F. Everitt, "Possible experiment with two counter-orbiting drag-free satellites to obtain a new test of Einstein's general theory of relativity and improved measurements in geodesy," *Phys. Rev. Lett.* **36** (1976) 629–632.
- [48]I. Ciufolini, "Measurement of the Lense-Thirring drag on high-altitude, laser-ranged artificial satellites," Phys. Rev. Lett. 56 (1986) 278–281.
- [49]I. Ciufolini, A. Paolozzi, E. C. Pavlis, et al., "The LARES 2 satellite, general relativity and fundamental physics," Eur. Phys. J. C 83 (2023) 87.
- [50]L. Iorio, "Limitations in Testing the Lense-Thirring Effect with LAGEOS and the Newly Launched Geodetic Satellite LARES 2," *Universe* 9 (2023) 211, arXiv:2304.14649 [gr-gc].
- [51]L. Iorio, "A new proposal for measuring the Lense-Thirring effect with a pair of supplementary satellites in the gravitational field of the Earth," *Phys. Lett. A* 308 (2003) 81–84, arXiv:gr-qc/0206073 [gr-qc].
- [52]J. Souchay and N. Capitaine, "Precession and Nutation of the Earth," in Tides in Astronomy and Astrophysics, J. Souchay, S. Mathis, and T. Tokieda, eds., vol. 861 of Lecture Notes in Physics, pp. 115–166. Springer, 2013.
- [53]G. Petit and B. Luzum, eds., IERS Conventions (2010), vol. 36 of IERS Technical Note. Verlag des Bundesamts für Kartographie und Geodäsie, Frankfurt am Main 2010
- [54]N. Capitaine and P. T. Wallace, "High precision methods for locating the celestial intermediate pole and origin," Astron. Astrophys. 450 (2006) 855–872.
- [55]O. Montenbruck and E. Gill, Satellite Orbits. Spinger-Verlag, Berlin Heidelberg, 2000.
- [56]I. Ciufolini, C. Paris, E. C. Pavlis, et al., "On the high accuracy to test dragging of inertial frames with the LARES 2 space experiment," Eur. Phys. J. C 84 (2024) 998.