Electromagnetic Properties of Indium Isotopes Elucidate the Doubly Magic Character of ¹⁰⁰Sn

Karthein J.^{1,} , Ricketts C.M.², Garcia Ruiz R.F.^{1,2,3,†}, Billowes J.², Binnersley C.L.², Cocolios T.E.⁴, Dobaczewski J.^{5,6}

Farooq-Smith G.J.^{4,⊕}©, Flanagan K.T.²©, Georgiev G.⁷©, Gins W.⁴©, de Groote R.P.⁴©, Gustafsson F.P.⁴©, Holt J.D.^{8,9}©,

Kanellakopoulos A.⁴, Koszorús Á.⁴, Leimbach D.^{3,10}, Lynch K.M.^{2,3}, Miyagi T.^{11,12,13,0}, Nazarewicz W.¹⁴

Nevens G.⁴, Reinhard P.-G.¹⁵, Sahoo B.K.¹⁶, Vernon A.R.², Wilkins S.G.^{3,§}, Yang X.F.¹⁷, Yordanov D.T.^{3,7}

¹Massachusetts Institute of Technology, Cambridge, MA, USA

² Department of Physics and Astronomy, The University of Manchester, Manchester, UK

³CERN, Geneva, Switzerland

⁴KU Leuven, Instituut voor Kern- en Stralingsfysica, Leuven, Belgium

⁵ School of Physics, Engineering and Technology, University of York, UK

⁶Institute of Theoretical Physics, Faculty of Physics, University of Warsaw, Warsaw, Poland

⁷ IJCLab, CNRS/IN2P3, Université Paris-Saclay, Orsay, France

⁸ TRIUMF, Vancouver, BC, Canada

⁹Department of Physics, McGill University, Montréal, QC, Canada

¹⁰Department of Physics, The University of Gothenburg, Gothenburg, Sweden

¹¹ Technische Universität Darmstadt, Department of Physics, Darmstadt, Germany

¹² ExtreMe Matter Institute EMMI, GSI Helmholtzzentrum für Schwerionenforschung GmbH, Darmstadt, Germany
¹³ Max-Planck-Institut für Kernphysik, Heidelberg, Germany

¹⁴ Facility for Rare Isotope Beams & Department of Physics and Astronomy, Michigan State University, East Lansing, MI, USA

¹⁵Institut für Theoretische Physik, Friedrich-Alexander-Universität, Erlangen/Nürnberg, Germany

¹⁶Atomic, Molecular and Optical Physics Division, Physical Research Laboratory, Navrangpura, Ahmedabad, India

¹⁷ School of Physics and State Key Laboratory of Nuclear Physics and Technology, Peking University, Beijing, China

[®] present: Department of Oncology Physics, Edinburgh Cancer Centre, Western General Hospital, Edinburgh, UK

 $^{\circ}$ present: Center for Computational Sciences, University of Tsukuba, Ibaraki, Japan

§ present: Massachusetts Institute of Technology, Cambridge, MA, USA

Correspondence: ^{\$}karthein@tamu.edu, [†]rgarciar@mit.edu

(Dated: October 2, 2024)

Understanding the nuclear properties in the vicinity of 100 Sn – suggested to be the heaviest doubly magic nucleus with equal proton number Z and neutron number N– has been a long-standing challenge for experimental and theoretical nuclear physics. In particular, contradictory experimental evidence exists regarding the role of nuclear collectivity in this region of the nuclear chart. Here, we provide additional evidence for the doubly-magic character of 100 Sn by measuring the ground-state electromagnetic moments and nuclear charge radii of indium (Z = 49) isotopes as N approaches 50 from above using precision laser spectroscopy. Our results span almost the complete range between the two major neutron closed shells at N = 50 and N = 82 and reveal parabolic trends as a function of the neutron number, with a clear reduction toward these two neutron closed-shells. A detailed comparison between our experimental and numerical results from two complementary nuclear many-body frameworks, density functional theory and ab initio methods, exposes deficiencies in nuclear models and establishes a benchmark for future theoretical developments. Studying magic nuclei has guided our understanding of atomic nuclei. In analogy with the filled electron shells in atomic noble gasses, these nuclear systems with filled proton or neutron shells exhibit relatively simple structures with enhanced binding and high energies of excited states^{1–3}. The area of the nuclear chart surrounding the N = Z = 50 isotope ¹⁰⁰Sn is of particular interest as this isotope has been proposed to be doubly magic with closed shells of protons and neutrons⁴.

The importance of nuclear structure studies approaching ¹⁰⁰Sn has been widely recognized^{4–17}. Theoretically, significant progress has been achieved in describing isotopes around ¹⁰⁰Sn. Complementary many-body methods can now calculate ground state properties (binding energies, radii, and electromagnetic moments) of these nuclei^{3,12,13,15,18–20}. However, despite great interest, the experimental knowledge of this neutron-deficient region of the nuclear chart is still incomplete due to low production yields. In particular, contradictory experimental evidence exists on the evolution of collective properties when approaching ¹⁰⁰Sn^{4,6,9,21,22} (see Fig. 1a).

Here, we report results on the hyperfine structure and isotope shifts from precision laser spectroscopy experiments performed on neutron-deficient indium (Z = 49) isotopes down to the neutron number N = 52 and neutron-rich indium isotopes up to N = 82. These data allowed us to extract the nuclear quadrupole moments, magnetic dipole moments, and charge radii. This makes it possible to comprehensively describe the evolution of nuclear structure towards the N = 50closed shell. With a single proton hole in the Z = 50 shell, the electromagnetic properties of indium isotopes provide a compelling laboratory to study the interplay between single-particle and collective properties of nuclei between the two major neutron-closed shells N = 50 and N = 82. The study of indium isotopes dates back almost 100 years, where investigations of its stable isotopes provided some of the earliest indications of nuclear deformation²³.

Laser Spectroscopy Measurements and Theoretical Developments – The $^{101-131}$ In isotopes were produced in two separate campaigns at the Isotope Separator On-Line Device (ISOLDE) at CERN, where a 1.4 GeV proton beam from CERN's Proton Synchrotron Booster induces nuclear reactions in thick lanthanum (in the case of $^{101-115}$ In) or uranium (in the case of $^{113-131}$ In; see also Ref.²⁰) carbide targets, with the latter one employing a proton-to-neutron converter²⁴ to suppress isobaric contamination. These reactions produce a multitude of short-lived isotopes of different chemical elements. Through diffusion by heating the target to > 2000 °C, these nuclides are extracted from the target and subsequently ionized via multi-step, element-selective, resonant laser ionization²⁵ (see 304 nm and 325 nm laser transitions in Fig.2). The ions are then accelerated to 39948(1) eV (in the case of $^{101-115}$ In) or 40034(1) eV²⁰ (in the case of $^{113-131}$ In) and mass-selected for the isotope of interest using ISOLDE's separator magnets.

Following cooling and bunching in ISOLDE's radio-frequency quadrupole trap²⁶, the ions are guided into the Collinear Resonance Ionization Spectroscopy (CRIS) setup²⁷. At CRIS, the arriving ion bunch is neutralized through electron exchange with sodium vapor to be left with a fast neutral beam²⁸. This atom beam is overlapped with lasers both temporally and spatially to induce a multi-step ionization and finally deflected onto an ion detector, resulting in nearly background-free signal detection. The Methods section in Ref.²⁰ gives more details on the setup.

The hyperfine spectrum is measured by scanning the first laser step over the 246.0 nm and 246.8 nm transitions (see the two right magenta laser transitions and the resulting ¹⁰¹In spectrum in Fig.2). Magnetic dipole and electric quadrupole parameters, $A_{\rm hf}$ and $B_{\rm hf}$, as well as isotope shifts of the $I^{\pi} = 9/2^+$ nuclear ground state and the $I^{\pi} = 1/2^-$ nuclear-excited state (if applicable), were extracted from the measured spectra (see Methods-A for details).

The results are presented in Tables 1 and 2. Table 1 lists the spectroscopic nuclear quadrupole moments Q_s and the nuclear magnetic moments μ for ^{101–115}In. The results for ^{117–131}In are taken from Ref.²⁰. Table 2 presents the differential mean-square nuclear charge radii $\delta \langle r^2 \rangle$ for ^{101–131}In. The nuclear magnetic moments μ are calculated following the description in

Ref.²⁰.

The data collection is described in Ref.²⁰. Details of the data analysis for the 101-115 In isotopes can be found in the Methods section B, and for the 117-131 In isotopes in Ref.²⁰.

Our experimental results are compared with predictions from two complementary many-body methods, the ab initio and nuclear density functional theory (DFT). The valence-space formulation of the ab initio in-medium-similarityrenormalization-group (VS-IMSRG) calculations^{46,47} (see Methods-H for further details) were performed using two- and three-nucleon interactions derived from chiral effective field theory^{48,49} and are labeled "1.8/2.0(EM)"⁵⁰ and " Δ N²LO_{GO}"⁵¹. The former is constrained by properties of two-, three- and four-nucleon systems and reproduces ground-state energies across the nuclear chart while underpredicting absolute charge radii^{12,52}. Δ N²LO_{GO} was recently developed to include Δ -isobar degrees of freedom and is also fit to reproduce saturation properties of infinite nuclear matter, thereby improving radii predictions. Converged values for all observables discussed here were obtained with a storage scheme allowing sufficiently large inclusion of three-nucleon force matrix elements⁵³. Both interactions produce similar results for Q_s and $\delta \langle r^2 \rangle$; hence only the 1.8/2.0(EM) results are presented.

We performed DFT calculations for neutrons using the Hartree–Fock (HF; labeled "DFT: Sky(HF)") and Hartree–Fock–Bogoliubov (HFB; labeled "DFT: Sky(HFB)") approaches, i.e., single-nucleon (HF) or nucleon–hole pair excitations (HFB) as basis states with HFB introducing some pairing correlations. For protons, the HF single-hole configuration was used. Calculations were performed for the UNEDF1 Skyrme functional⁵⁴ using the methodology recently developed in Refs.^{55,56}.

We also considered other energy density functionals: a Skyrme functional SV-min⁵⁷ with mixed volume and surface pairing at BCS level⁵⁸, Fy(HFB, Δr)⁵⁹ a Fayans functional with additional gradient terms in surface energy and pairing⁶⁰ employing full HFB, and Fy(HFB, IVP) as a Fayans functional in which proton- and neutron-pairing terms have different strengths (for details, see Methods-I and Extended Data Tables 1 and 2). All three parametrizations are fitted to the same pool of ground-state properties from Ref.⁵⁷. At the same time, the two Fayans functionals include differential radii in the calibration dataset to reproduce the isotopic trends of charge radii better. In all cases, odd-even isotopes were computed by blocking the proton $I^{\pi} = 9/2^+$ orbital. The statistical uncertainties stemming from parameter calibration were estimated using linear regression⁶¹. To simplify the presentation, we show the uncertainties only for Fy(HFB, Δr). The uncertainty bands for the other two cases are comparable. The SV-min approach and UNEDF1 Skyrme functionals, without a full treatment of pairing, give comparable results. Hence, only "DFT: Sky(HF)" and "DFT: Sky(HFB)" calculations with UNEDF1 are shown in the figures for clarity. Both DFT and ab initio calculations were carried out with bare nucleon charges and g-factors.

Evolution of Collectivity Around N = Z = 50 – Collective properties of nuclei around ¹⁰⁰Sn have been the focus of intense interest in nuclear physics laboratories worldwide. As the ground states of even-even tin isotopes have nuclear spin I = 0, the evolution of their quadrupole collectivity can be studied by measuring the B(E2) rate for exciting their first 2⁺ states. The experimental results for the tin isotopic chain are summarized in Fig. 1a) after conversion to spectroscopic quadrupole moments Q_s^{14} to enable direct comparison with the spectroscopic quadrupole moments of indium.

Similar to the nuclear quadrupole moments of indium²⁰, a reduction of the B(E2) values in tin towards N = 82 indicates a reduction in collectivity^{38,39}, thus providing evidence for the doubly magic character of ¹³²Sn(Z = 50, N = 82). However, the large uncertainties of B(E2) values for neutron-deficient tin isotopes do not allow an unambiguous conclusion toward N = 50. See also results of recent lifetime measurements in odd-N systems in the region⁶². Our high-precision Q_s results in indium establish a clear reduction in collective properties towards N = 50, thus strongly supporting the doubly magic character of ¹⁰⁰Sn(Z = N = 50). In fact, the indium Q_s at N = 50 + 2 and N = 82 - 2 agree well within one combined standard

deviation, thereby suggesting a similar proton and a vanishing neutron core polarization at N = 50 and $N = 82^{20}$, the *E*2-level signature of a doubly magic shell closure^{63,64}.

While differential charge radii $\delta \langle r^2 \rangle$ generally increase on average with increasing neutron number, an additional small parabolic trend found between shell closures also provides sensitivity to nuclear deformation^{3,65,66}. This parabolic trend can be emphasized by subtracting the overall linear reference. The resulting "residual" differences $\delta \langle r_{res}^2 \rangle$, shown in Fig. 1b), were obtained by fitting the experimental data set with a parabolic function and removing the linear trend between the fit's values at N = 50 and N = 82 (see also Methods-E and F, as well as Extended Data Figures 1, 2, and 3 for details).

In both indium and tin, the reduction in residual differential radii $\delta \langle r_{res}^2 \rangle$ towards N = 82 indicates a decrease in collectivity, thus providing evidence for the established doubly magic character of $^{132}\text{Sn}(Z = 50, N = 82)^3$. However, while the extent of existing precision tin radii (limited to $N \ge 58^3$) and indium radii (limited to $N \ge 56^{29}$) prevented a conclusion toward N = 50, our high-precision results for $\delta \langle r_{res}^2 \rangle$ in indium down to $^{101}\text{In}(N = 52)$ present a clear reduction towards N = 50. Well-aligned with our conclusions for Q_s , this reduction in $\delta \langle r_{res}^2 \rangle$ also supports the doubly magic character of $^{100}\text{Sn}(Z = N = 50)$.

The experimental results are compared with the theoretical predictions in Fig. 1c) for quadrupole moments, and Fig. 1d) for residual differential charge radii. Both the DFT and VS-IMSRG calculations predict parabolic trends for the quadrupole moments. However, the magnitude of Q_s is significantly underestimated by the VS-IMSRG calculations. This underestimation is observed in all ab initio calculations based on spherical references and results from neglected many-particle, many-hole excitations when truncated at the two- or three-body levels⁶⁷. We note, however, that quadrupole collectivity is well reproduced by methods based on deformed references⁶⁸. The difference in the DFT predictions for quadrupole moments is small as compared to the predicted uncertainty of the calculations (see light blue error band). The (small) differences in the Q_s are related to pairing strength differences. Consider, e.g., the two Fayans functionals. Fy(HFB, Δr) uses the same strength for proton and neutron pairing, thus overestimating the latter. The functional Fy(HFB, IVP) allows for a separate tuning for neutron pairing strength leading to a somewhat larger Q_s . This trend in Q_s results from pairing driving the nucleus towards a spherical shape against the increase of other deformation effects at the mid-shell⁶⁹.

All theories generally reproduce the dominating linear trend in the differential charge radii (a plot of the trend can be found, for completion, in Methods-E and in the Extended Data Fig. ??). However, the parabolic behavior (Fig. 1d) between the closed shells is reproduced by the VS-IMSRG results (although somewhat underestimated), while only the DFT-Fayans calculations with a full treatment of pairing closely approach the observed trend. DFT-Skyrme-based calculations without full pairing underestimate the curvature.

In conclusion, both the radii and quadrupole moments indicate that quadrupole deformation dominates the ground states in the indium isotopes in the neutron mid-shell region, similar to what has been indicated for Sn isotopes¹⁴. However, the inverse DFT behavior between Q_s and $\delta \langle r_{res}^2 \rangle$ in the prediction of nuclear deformation with an increase in pairing strength highlights missing nucleus-deforming effects (e.g., quadrupole vibrations) in state-of-the-art DFT functionals. Extensive correlation studies between Q_s and $\delta \langle r^2 \rangle$ for different DFT parametrizations, described in more detail in Methods-J and Extended Data Figure 5, confirm this conclusion. Meanwhile, the use of nucleon-hole pair excitations (HFB) over singlenucleon (HF) basis states in DFT, recently found to be crucial in describing nuclear magnetic moments when approaching a shell closure²⁰, seems to have a negligible effect on both Q_s and $\delta \langle r_{res}^2 \rangle$ (green lines in Figs. 1c) and d).

The magnetic moments μ for both the $I^{\pi} = 9/2^+$ ground state and the $I^{\pi} = 1/2^-$ isomers continue the near-linear trend from Ref.²⁹ when approaching N = 50. For completion, our results are compared with literature and theoretical results in Extended Data Figure 4 in Methods-G. As recently found for neutron-rich isotopes⁷⁰, the inclusion of two-body currents

in IMSRG-VS calculations is essential to describe the magnitude of μ in neutron-deficient isotopes. While both DFT and IMSRG-VS calculations provide a relatively good description of the observed trends, a clear discrepancy can be noticed at N = 50, where, in contrast to IMSRG-VS, DFT calculations predict a marked jump for $I^{\pi} = 9/2^+$.

Lastly, we studied the collective potential energy surfaces (PES) from which we conclude that static triaxial deformations are irrelevant for the cases studied. Details can be found in Methods-K and Extended Data Figure 6.

Future Direct Measurements of 100 *Sn* – Efforts to produce even more exotic neutron-deficient tin and indium isotopes are ongoing at ISOLDE. Moreover, the next-generation RIB facilities now in operation, such as FRIB in the U.S., RIKEN in Japan, and SPIRAL2 in France, will enable the study of 100 Sn and its immediate neighbors.

Acknowledgements – This work was supported by ERC Consolidator Grant no. 648381 (FNPMLS); STFC grants ST/L005794/1, ST/L005786/1, ST/P004423/1, ST/M006433/1, ST/V001035/1, ST/P003885/1, and ST/V001116/1) including an Ernest Rutherford grant (ST/L002868/1); the U.S. Department of Energy, Office of Science, Office of Nuclear Physics under grants DE-SC0021176, DE-SC0023175, and DOE-DE-SC0013365; GOA 15/010 and C14/22/104 from KU Leuven, BriX Research Program No. P7/12; the FWO-Vlaanderen (Belgium); the European Unions Grant Agreement 654002 (ENSAR2); the Polish National Science Centre under Contract 2018/31/B/ST2/02220; a Leverhulme Trust Research Project Grant; the National Key R&D Program of China (contract no. 2018YFA0404403); the National Natural Science Foundation of China (no. 11875073); the Deutsche Forschungsgemeinschaft (DFG, German Research Foundation) – Project-ID 279384907 – SFB 1245; the European Research Council (ERC) under the European Union's Horizon 2020 research and innovation program (Grant Agreement No. 101020842); and the Natural Sciences and Engineering Research Council of Canada under grants SAPIN-2018-00027 and RGPAS-2018-522453, as well as the Arthur B. McDonald Canadian Astroparticle Physics Research Institute. JK acknowledges support from a Feodor-Lynen postdoctoral Research Fellowship of the Alexander-von-Humboldt Foundation. We acknowledge the CSC-IT Center for Science Ltd., Finland, for allocating computational resources. This project was partly undertaken on the University of York's high-performance Viking Cluster. We are grateful for computational support from the University of York High-Performance Computing service, Viking, and the Research Computing team. The VS-IMSRG calculations were performed with an allocation of computing resources on Cedar at WestGrid and The Digital Research Alliance of Canada and at the Jülich Supercomputing Center. BKS acknowledges use of ParamVikram-1000 HPC facility at Physical Research Laboratory (PRL), Ahmedabad, for carrying out the atomic calculations and his work at PRL supported by the Department of Space, Government of India. We would like to thank the ISOLDE technical team for their support and assistance.

Author Contributions Statement – RFGR, JB, CLB, TEC, GJFS, KTF, WG, RPdG, AKo, KML, GN, ARV, SGW, and XFY proposed the experiment(s). CLB, TEC, GJFS, KTF, RFGR, GG, WG, RPdG, FPG, AKa, AKo, DL, KML, CMR, ARV, SGW, XFY and DY conducted the experiment(s). JK developed the Bayesian analysis code, the Gaussian process interpolation, and the Monte Carlo studies. JK, CMR, ARV, CLB, and RFGR analyzed the experimental results. JK and KML compiled the results and calculated the final values and uncertainties. JD, WN, and PGR performed theoretical (DFT) nuclear calculations and correlation studies. JDH and TM performed theoretical (VS-IMSRG) nuclear calculations. BKS performed theoretical (AR-RCC) atomic calculations. JK prepared the manuscript and figures with input from all authors, especially RFGR, TEC, JD, KTF, RPdG, JDH, AKo, KML, TM, WN, GN, PGR, BKS, and XFY.

Competing Interest Statement - The authors declare no competing interests.

Tables -

Table 1. Experimental results table 1. Mass number A, neutron number N, nuclear spin and parity I^{π} , m

agnetic dipole hyperfine parameter, $A_{\rm hf}$, nuclear magnetic moments μ , electric quadrupole hyperfine parameter, $B_{\rm hf}$, and spectroscopic nuclear quadrupole moments $Q_{\rm s}$ (using the calculated electric-field gradient $\delta^2 V / \delta z^2 = 57,600(400) e \cdot {\rm fm}^2 / {\rm MHz}$ from Ref.³⁰; see

Methods-B for details) for $I^{\pi} = 9/2^+$ ground states and $I^{\pi} = 1/2^-$ excited states (if available) of odd-*A* indium (*Z* = 49) isotopes using 246.0 nm (5p ${}^{2}P_{1/2} \rightarrow 8s {}^{2}S_{1/2}$) and 246.8 nm (5p ${}^{2}P_{3/2} \rightarrow 9s {}^{2}S_{1/2}$) transitions. The results are compared to literature values²⁹ in italic font measured with the 451 nm (5p ${}^{2}P_{3/2} \rightarrow 6s {}^{2}S_{1/2}$) transition. Experimental uncertainties are in parenthesis, and theory-derived ones are in brackets.

A_{hf} (MHz) **B**hf (MHz) $Q_{\rm s} (e \cdot {\rm fm}^2)$ $\mu (\mu_N)$ I^{π} N A 5p ²P_{3/2} 9s ²S_{1/2} 5p ²P_{1/2} 8s ²S_{1/2} this work literature 5p ²P_{3/2} 5p ²P_{3/2} 5p ²P_{3/2} (lit.) 137(3) 2413(4) 260(2) 5.861(10)280(10) 48.6(16)[3] 9/2* 255(4)n/a n/a 101 52 1/2--418(19)-0.113(5)-52(27)-28(24) -45(4)n/a 9/2+ 387(10) 67.1(17)[4] 252(2)136(2)2372(1)253(2)5.760(3)n/a n/a 103 54 $1/2^{-1}$ -55(5)-29(13)-458(17)-49(2)-0.125(4)n/a 9/2+ 248(1)134(2)2334(1)437(8) 76.0(13)[5] 79.9(49)[6] 250(1)5.667(2)5.675(5) 105 56 1/2--63(9)-34(15)-534(6)-57(1)-0.144(1)n/a 9/2+ 244(5)133(4)2304(1)247(2)5.594(2)5.585(8) 455(12) 79.0(20)[5] 77.8(50)[5] 107 58 1/2--66(13)-35(24) -569(42) -61(1)-0.154(3) n/a 9/2+ 479(8) 83.2(14)[5] 81.1(26)[6] 242(4)132(2) 2279(1) 244(1)5.533(2) 5.538(4) 109 60 1/2--60(4)-33(12) -634(3)-68(1)-0.171(1)n/a 9/2+ 240(5) 129(3) 2269(1) 5.503(7) 443(19) 76.9(33)[5] 77.4(21)[5] 243(1)5.508(3) 111 62 1/2--61(18) -33(22) -686(4)-73(1) -0.185(1) n/a 9/2* 446(11) 77.5(18)[5] 77.0(1)[5] 241(1)131(1)2278(1) 243(1)5.530(4) 5.5289(2) 113 64 1/2--82(6)-44(4)-784(5)-84(1)-0.211(1) -0.21074(2) 452.4(2.9) 9/2* 5.5408(2) 78.5(5)[5] 78.0(1)[5] 241.9(3) 130.5(4) 2282(1) 244(1)5.541(2) 115 66 1/2--79(9) -0.20(2)* -0.24398(5) -43(17)

<i>Note:</i> * = only obtained	from one low-statistic sp	pectrum of the 246.8-nm transition.

Table 2. Experimental results table 2. Mass number *A*, neutron number *N*, nuclear spin and parity I^{π} , isotope shifts (IS) and resulting differential mean square nuclear charge radii $\delta \langle r^2 \rangle$ with respect to the centroid of the stable ¹¹⁵In for $I^{\pi} = 9/2^+$ ground states of odd-*A* indium (*Z* = 49) isotopes for the 246.0 nm (5p ${}^2P_{1/2} \rightarrow 8s {}^2S_{1/2}$) and 246.8 nm (5p ${}^2P_{3/2} \rightarrow 9s {}^2S_{1/2}$) transitions (using our calculations for the field and mass shifts, and the atomic mass values from Ref.⁷¹). Our results are compared to literature values²⁹ in italic font measured with the 451 nm (5p ${}^2P_{3/2} \rightarrow 6s {}^2S_{1/2}$) transition. Experimental uncertainties are in parenthesis, and theory-derived ones are in brackets.

Δ	$A \mid N \mid I^{\pi}$		IS (MHz)		$\delta \langle r^2 \rangle$ (fm ²)		
А			246.8 nm	246.0 nm	246.8 nm	246.0 nm	451 nm (lit.)
101	52	9/2+	-2401(7)	-2417(10)	-1.274(5)[57]	-1.326(6)[41]	n/a
103	54	9/2+	-1936(13)	-1933(9)	-1.019(8)[48]	-1.054(6)[35]	n/a
105	56	9/2+	-1524(13)	-1512(8)	-0.795(8)[39]	-0.820(5)[28]	-0.816(15)[33]
107	58	9/2+	-1168(18)	-1133(19)	-0.607(11)[31]	-0.610(12)[22]	-0.640(11)[26]
109	60	9/2+	-838(10)	-840(5)	-0.433(7)[23]	-0.453(3)[16]	-0.457(7)[19]
111	62	9/2+	-538(19)	-550(7)	-0.277(12)[15]	-0.297(5)[11]	-0.289(11)[13]
113	64	9/2+	-264(10)	-271(25)	-0.136(6)[8]	-0.146(15)[5]	-0.143(0)[6]
115	66	9/2+	0	0	0	0	0
113	64	9/2+	-278(5)	-265(5)	-0.145(3)[8]	-0.142(3)[5]	-0.143(0)[6]
115	66	9/2+	0	0	0	0	0
117	68	9/2+	265(3)	243(5)	0.137(2)[7]	0.130(3)[5]	0.131(3)[6]
119	70	9/2+	475(3)	n/a	0.241(2)[13]	n/a	0.248(3)[11]
121	72	9/2+	654(2)	n/a	0.326(1)[20]	n/a	0.344(3)[17]
123	74	9/2+	756(3)	n/a	0.363(2)[26]	n/a	0.433(3)[22]
125	76	9/2+	941(4)	n/a	0.453(3)[32]	n/a	0.508(6)[27]
127	78	9/2+	1129(4)	1115(5)	0.546(3)[38]	0.576(3)[27]	0.570(7)[32]
129	80	9/2+	1251(2)	1254(5)	0.598(1)[43]	0.646(3)[31]	n/a
131	82	9/2+	1364(4)	n/a	0.645(3)[49]	n/a	n/a

Article Figures -

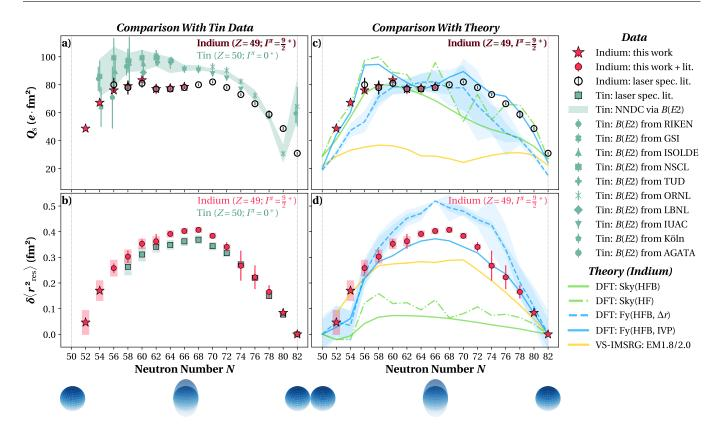


Fig. 1. Evolution of the nuclear deformation between the two magic neutron numbers N = 50 and 82 in tin and indium. Measurements in even-*N*, ground-state indium isotopes (Z = 49; black circles = literature; red stars = this work; $I^{\pi} = 9/2^+$) are compared to measurements in even-*N*, ground-state tin isotopes (Z = 50; mint = literature; $I^{\pi} = 0^+$) in the left column, and to nuclear theory (colored lines; with (darker) systematic and (lighter) statistical standard deviation bands, if applicable) in the right column. The blue spheres at the bottom represent a visual guide for the evolution of nuclear deformation between the two closed shells at N = 50 and 82. The raw data for this figure can be found in Ref.⁹⁹.

– **a/c**) Spectroscopic quadrupole moments Q_8 with their experimental uncertainties. *Indium:* Laser spectroscopy results from this work (red stars; 5p ${}^2P_{3/2} \rightarrow 9s {}^2S_{1/2}$ transition) and literature (black circles; Ref.²⁰ for N > 74 (same transition) and Ref.²⁹ for 54 < N < 74 (different 5p ${}^2P_{3/2} \rightarrow 6s {}^2S_{1/2}$ transition and recalculated based on the latest atomic theory published in Ref.³⁰)) with their experimental uncertainties; *Tin:* Numerous *B(E2)* measurements (mint borderless markers) with their standard deviations converted to spectroscopic quadrupole moments Q_8 using Eq. 6 in¹⁴ from RIKEN³¹, GSI^{8,32–34}, ISOLDE^{35,36}, MSU^{7,37}, TUD¹³, ORNL^{38–41}, LBNL⁴², IUAC⁴³, Köln¹³, GANIL⁴⁴ and shown with their 2016 average by NNDC⁴⁵ as a mint one-sigma uncertainty band. *Theory:* Selected density-functional and ab initio calculations. For details, see the text.

- b/d) Residual differential charge radii $\delta \langle r_{res}^2 \rangle$ with their experimental (thin; based on the weighted variance in case of indium; see Methods-F) and theory-derived (broad) standard deviations. *Indium:* Laser spectroscopy results as weighted average of the transitions from this work (red stars) and including the two recalculated transitions from Ref.²⁹ (red circles), if available. *Tin:* Recalculated laser spectroscopy results from the 5p² ³P₀ \rightarrow 5p6s ³P₁ transition from Ref.³ in mint square markers. *Theory:* Selected density-functional and ab initio calculations. For details, see the text and Methods-C, E, and F.

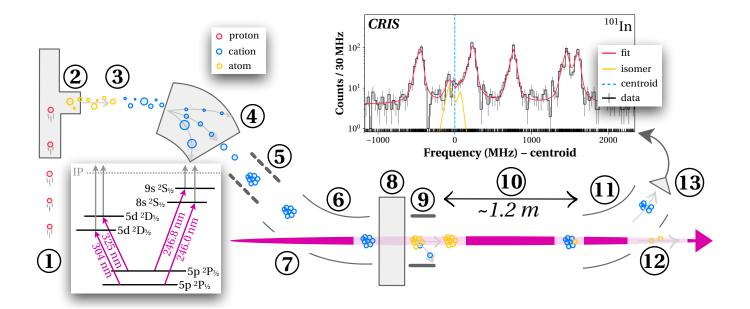


Fig. 2. Schematic of the Collinear Resonance Ionization Spectroscopy (CRIS)²⁷ experiment at CERN-ISOLDE: 1.4 GeV protons (1) from CERN's Proton Synchrotron Booster induce nuclear reactions (2) inside a lanthanum carbide target at the ISOLDE facility. Elements of interest are resonantly laser-ionized (3) beyond their ionization potential (IP) with RILIS²⁵, magnetic mass selected for the ion of interest (4), bunched and cooled (5) in ISCOOL²⁶, and bent into the CRIS beamline (6). There, ions undergo neutralization in a charge-exchange cell (8) while a deflector (9) removes all remaining ions. Lasers are collinearly overlapped using laser ports (7,12) and interact with the neutral fast beam in the laser-interaction area (10; ~1.2 m length). Resonantly ionized ions of interest are finally bent (11) onto a particle detector (13), while background atoms remain neutral and hit the beam dump (12). The plot at the top right shows part of an example spectrum (black line with statistical standard deviation; 30 MHz binning) for the $I^{\pi} = 9/2^+$ ground state and $I^{\pi} = 1/2^-$ isomer in ¹⁰¹In with a fitted theoretical line shape (red line). The inset at the bottom left shows the first resonant laser excitation transitions used for the ionization at RILIS (left two) and spectroscopy (right two). See text for details.

Article References –

- F. Wienholtz, D. Beck, K. Blaum, C. Borgmann, M. Breitenfeldt, <u>et al.</u>, Masses of exotic calcium isotopes pin down nuclear forces, Nature 498, 346–349 (2013).
- [2] D. Steppenbeck, S. Takeuchi, N. Aoi, P. Doornenbal, M. Matsushita, <u>et al.</u>, Evidence for a new nuclear 'magic number' from the level structure of ⁵⁴Ca, Nature **502**, 207–210 (2013).
- [3] C. Gorges, L. Rodríguez, D. Balabanski, M. Bissell, K. Blaum, et al., Laser spectroscopy of neutron-rich tin isotopes: A discontinuity in charge radii across the N = 82 shell closure, Phys. Rev. Lett. 122, 192502 (2019).
- [4] C. B. Hinke, M. Böhmer, P. Boutachkov, T. Faestermann, H. Geissel, et al., Superallowed Gamow–Teller decay of the doubly magic nucleus ¹⁰⁰Sn, Nature 486, 341–345 (2012).
- [5] P. Walker, Doubly magic discovery of tin-100, Phys. World 7, 28–28 (1994).
- [6] I. G. Darby, R. K. Grzywacz, J. C. Batchelder, C. R. Bingham, L. Cartegni, <u>et al.</u>, Orbital dependent nucleonic pairing in the lightest known isotopes of tin, Phys. Rev. Lett. **105**, 162502 (2010).
- [7] V. M. Bader, A. Gade, D. Weisshaar, B. A. Brown, T. Baugher, <u>et al.</u>, Quadrupole collectivity in neutron-deficient Sn nuclei: ¹⁰⁴Sn and the role of proton excitations, Phys. Rev. C **88**, 051301(R) (2013).
- [8] G. Guastalla, D. D. DiJulio, M. Górska, J. Cederkäll, P. Boutachkov, <u>et al.</u>, Coulomb excitation of ¹⁰⁴Sn and the strength of the ¹⁰⁰Sn shell closure, Phys. Rev. Lett. **110**, 172501 (2013).
- [9] T. Faestermann, M. Górska, and H. Grawe, The structure of ¹⁰⁰Sn and neighbouring nuclei, Prog. Part. Nucl. Phys. **69**, 85–130 (2013).
- [10] L. Coraggio, A. Covello, A. Gargano, N. Itaco, and T. T. S. Kuo, Shell-model study of quadrupole collectivity in light tin isotopes, Phys. Rev. C 91, 041301(R) (2015).
- [11] K. Auranen, D. Seweryniak, M. Albers, A. D. Ayangeakaa, S. Bottoni, <u>et al.</u>, Superallowed α decay to doubly magic ¹⁰⁰Sn, Phys. Rev. Lett. **121**, 182501 (2018).
- [12] T. Morris, J. Simonis, S. Stroberg, C. Stumpf, G. Hagen, et al., Structure of the lightest tin isotopes, Phys. Rev. Lett. 120, 152503 (2018).
- [13] T. Togashi, Y. Tsunoda, T. Otsuka, N. Shimizu, and M. Honma, Novel shape evolution in sn isotopes from magic numbers 50 to 82, Phys. Rev. Lett. 121, 062501 (2018).
- [14] A. P. Zuker, Quadrupole dominance in the light Sn and in the Cd isotopes, Phys. Rev. C 103, 024322 (2021).
- [15] M. Mougeot, D. Atanasov, J. Karthein, R. N. Wolf, P. Ascher, et al., Mass measurements of ^{99–101}In challenge ab initio nuclear theory of the nuclide ¹⁰⁰Sn, Nature Phys. 17, 1099–1103 (2021).
- [16] M. Reponen, R. P. de Groote, L. Al Ayoubi, O. Beliuskina, M. L. Bissell, <u>et al.</u>, Evidence of a sudden increase in the nuclear size of proton-rich silver-96, Nat. Comm. **12**, 4596 (2021).
- [17] L. Nies, D. Atanasov, M. Athanasakis-Kaklamanakis, M. Au, K. Blaum, <u>et al.</u>, Isomeric excitation energy for ^{99m}In from mass spectrometry reveals constant trend next to doubly magic ¹⁰⁰Sn, Phys. Rev. Lett. **131**, 022502 (2023).
- [18] D. T. Yordanov, L. V. Rodríguez, D. L. Balabanski, J. Bieroń, M. L. Bissell, <u>et al.</u>, Structural trends in atomic nuclei from laser spectroscopy of tin, Commun. Phys. **3**, 107 (2020).
- [19] U. C. Perera, A. V. Afanasjev, and P. Ring, Charge radii in covariant density functional theory: A global view, Phys. Rev. C 104, 064313 (2021).
- [20] A. R. Vernon, R. F. G. Ruiz, T. Miyagi, C. L. Binnersley, J. Billowes, et al., Nuclear moments of indium isotopes reveal abrupt change at magic number 82, Nature 607, 260–265 (2022).
- [21] A. Banu, J. Gerl, C. Fahlander, M. Górska, H. Grawe, et al., ¹⁰⁸Sn studied with intermediate-energy coulomb excitation, Phys. Rev. C 72, 061305 (2005).

- [22] P. Doornenbal, S. Takeuchi, N. Aoi, M. Matsushita, A. Obertelli, et al., Intermediate-energy coulomb excitation of ¹⁰⁴Sn: Moderate *E2* strength decrease approaching ¹⁰⁰Sn, Phys. Rev. C **90**, 061302 (2014).
- [23] H. Schüler and T. Schmidt, Über abweichungen des atomkerns von der kugelsymmetrie, Z. Phys. 94, 457–468 (1935).
- [24] A. Gottberg, T. Mendonca, R. Luis, J. Ramos, C. Seiffert, et al., Experimental tests of an advanced proton-to-neutron converter at ISOLDE-CERN, Nucl. Instr. Meth. Phys. B 336, 143–148 (2014).
- [25] S. Rothe, B. A. Marsh, C. Mattolat, V. N. Fedosseev, and K. Wendt, A complementary laser system for ISOLDE RILIS, J. Phys. Conf. Ser. 312, 052020 (2011).
- [26] E. Mané, J. Billowes, K. Blaum, P. Campbell, B. Cheal, et al., An ion cooler-buncher for high-sensitivity collinear laser spectroscopy at ISOLDE, Eur. Phys. J. A 42, 503–507 (2009).
- [27] A. Vernon, R. de Groote, J. Billowes, C. Binnersley, T. Cocolios, et al., Optimising the collinear resonance ionisation spectroscopy (CRIS) experiment at CERN-ISOLDE, Nucl. Instr. Meth. Phys. B 463, 384–389 (2020).
- [28] A. Vernon, J. Billowes, C. Binnersley, M. Bissell, T. Cocolios, <u>et al.</u>, Simulation of the relative atomic populations of elements $1 \le Z \le 89$ following charge exchange tested with collinear resonance ionization spectroscopy of indium, Spec. Act. B **153**, 61–83 (2019).
- [29] J. Eberz, U. Dinger, G. Huber, H. Lochmann, R. Menges, et al., Spins, moments and mean square charge radii of ^{104–127} In determined by laser spectroscopy, Nucl. Phys. A 464, 9–28 (1987).
- [30] R. G. Ruiz, A. Vernon, C. Binnersley, B. Sahoo, M. Bissell, <u>et al.</u>, High-precision multiphoton ionization of accelerated laser-ablated species, Phys. Rev. X 8, 041005 (2018).
- [31] P. Doornenbal, S. Takeuchi, N. Aoi, M. Matsushita, A. Obertelli, <u>et al.</u>, Intermediate-energy coulomb excitation of ¹⁰⁴Sn: Moderate *E2* strength decrease approaching ¹⁰⁰Sn, Phys. Rev. C **90**, 061302(R) (2014).
- [32] A. Banu, J. Gerl, C. Fahlander, M. Górska, H. Grawe, et al., ¹⁰⁸Sn studied with intermediate-energy coulomb excitation, Phys. Rev. C 72, 061305(R) (2005).
- [33] P. Doornenbal, P. Reiter, H. Grawe, H. J. Wollersheim, P. Bednarczyk, <u>et al.</u>, Enhanced strength of the 2+1→0+g.s. transition in ¹¹⁴Sn studied via coulomb excitation in inverse kinematics, Phys. Rev. C 78, 031303(R) (2008).
- [34] R. Kumar, P. Doornenbal, A. Jhingan, R. K. Bhowmik, S. Muralithar, et al., Enhanced 0+g.s.→2+1 E2 transition strength in¹¹²Sn, Phys. Rev. C 81, 024306 (2010).
- [35] J. Cederkäll, A. Ekström, C. Fahlander, A. M. Hurst, M. Hjorth-Jensen, <u>et al.</u>, Sub-barrier coulomb excitation of ¹¹⁰Sn and its implications for the ¹⁰⁰Sn shell closure, Phys. Rev. Lett. **98**, 172501 (2007).
- [36] A. Ekström, J. Cederkäll, C. Fahlander, M. Hjorth-Jensen, F. Ames, <u>et al.</u>, 0+gs→2+1 transition strengths in ¹⁰⁶Sn and ¹⁰⁸Sn, Phys. Rev. Lett. **101**, 012502 (2008).
- [37] C. Vaman, C. Andreoiu, D. Bazin, A. Becerril, B. A. Brown, <u>et al.</u>, Z = 50 shell gap near ¹⁰⁰Sn from intermediate-energy coulomb excitations in even-mass ^{106–112}Sn isotopes, Phys. Rev. Lett. **99**, 162501 (2007).
- [38] D. Radford, C. Baktash, J. Beene, B. Fuentes, A. Galindo-Uribarri, <u>et al.</u>, Nuclear structure studies with heavy neutron-rich RIBS at the HRIBF, Nucl. Phys. A **746**, 83–89 (2004).
- [39] D. Radford, C. Baktash, C. Barton, J. Batchelder, J. Beene, et al., Coulomb excitation and transfer reactions with rare neutron-rich isotopes, Nucl. Phys. A 752, 264–272 (2005).
- [40] J. M. Allmond, D. C. Radford, C. Baktash, J. C. Batchelder, A. Galindo-Uribarri, et al., Coulomb excitation of ^{124,126,128}Sn, Phys. Rev. C 84, 061303(R) (2011).
- [41] J. M. Allmond, A. E. Stuchbery, A. Galindo-Uribarri, E. Padilla-Rodal, D. C. Radford, et al., Investigation into the semimagic nature of the tin isotopes through electromagnetic moments, Phys. Rev. C 92, 041303(R) (2015).
- [42] G. J. Kumbartzki, N. Benczer-Koller, K.-H. Speidel, D. A. Torres, J. M. Allmond, <u>et al.</u>, Z = 50 core stability in ¹¹⁰Sn from magneticmoment and lifetime measurements, Phys. Rev. C **93**, 044316 (2016).
- [43] R. Kumar, M. Saxena, P. Doornenbal, A. Jhingan, A. Banerjee, et al., No evidence of reduced collectivity in coulomb-excited sn isotopes, Phys. Rev. C 96, 054318 (2017).

- [44] M. Siciliano, J. Valiente-Dobón, A. Goasduff, F. Nowacki, A. Zuker, et al., Pairing-quadrupole interplay in the neutron-deficient tin nuclei: First lifetime measurements of low-lying states in ^{106,108}Sn, Phys. Lett. B 806, 135474 (2020).
- [45] B. Pritychenko, M. Birch, B. Singh, and M. Horoi, Tables of *E*2 transition probabilities from the first states in even–even nuclei, At. Data Nucl. Data Tab. **107**, 1 (2016).
- [46] S. Stroberg, A. Calci, H. Hergert, J. Holt, S. Bogner, et al., Nucleus-dependent valence-space approach to nuclear structure, Phys. Rev. Lett. 118, 032502 (2017).
- [47] S. R. Stroberg, H. Hergert, S. K. Bogner, and J. D. Holt, Nonempirical interactions for the nuclear shell model: An update, Ann. Rev. Nucl. Part. Sci. 69, 307–362 (2019).
- [48] E. Epelbaum, H.-W. Hammer, and U.-G. Meißner, Modern theory of nuclear forces, Rev. Mod. Phys. 81, 1773–1825 (2009).
- [49] R. Machleidt and D. Entem, Chiral effective field theory and nuclear forces, Phys. Rep. 503, 1–75 (2011).
- [50] K. Hebeler, S. K. Bogner, R. J. Furnstahl, A. Nogga, and A. Schwenk, Improved nuclear matter calculations from chiral lowmomentum interactions, Phys. Rev. C **83**, 031301 (2011).
- [51] W. G. Jiang, A. Ekström, C. Forssén, G. Hagen, G. R. Jansen, et al., Accurate bulk properties of nuclei from A = 2 to ∞ from potentials with δ isobars, Phys. Rev. C **102**, 054301 (2020).
- [52] S. Stroberg, J. Holt, A. Schwenk, and J. Simonis, Ab-initio limits of atomic nuclei, Phys. Rev. Lett. 126, 022501 (2021).
- [53] T. Miyagi, S. R. Stroberg, P. Navrátil, K. Hebeler, and J. D. Holt, Converged ab initio calculations of heavy nuclei, Phys. Rev. C 105, 014302 (2022).
- [54] M. Kortelainen, Z. Sun, G. Hagen, W. Nazarewicz, T. Papenbrock, <u>et al.</u>, Universal trend of charge radii of even-even Ca-Zn nuclei, Phys. Rev. C 105, 1021303 (2022).
- [55] P. L. Sassarini, J. Dobaczewski, J. Bonnard, and R. F. G. Ruiz, Nuclear DFT analysis of electromagnetic moments in odd near doubly magic nuclei, J. Phys. G **49**, 11LT01 (2022).
- [56] J. Bonnard, J. Dobaczewski, G. Danneaux, and M. Kortelainen, Nuclear dft electromagnetic moments in heavy deformed open-shell odd nuclei, Phys. Lett. B **843**, 138014 (2023).
- [57] P. Klüpfel, P.-G. Reinhard, T. J. Bürvenich, and J. A. Maruhn, Variations on a theme by skyrme: A systematic study of adjustments of model parameters, Phys. Rev. C 79, 034310 (2009).
- [58] M. Bender, P.-H. Heenen, and P.-G. Reinhard, Self-consistent mean-field models for nuclear structure, Rev. Mod. Phys. 75, 121–180 (2003).
- [59] P.-G. Reinhard and W. Nazarewicz, Toward a global description of nuclear charge radii: Exploring the fayans energy density functional, Phys. Rev. C **95**, 064328 (2017).
- [60] S. Fayans, S. Tolokonnikov, E. Trykov, and D. Zawischa, Nuclear isotope shifts within the local energy-density functional approach, Nucl. Phys. A 676, 49–119 (2000).
- [61] J. Dobaczewski, W. Nazarewicz, and P.-G. Reinhard, Error estimates of theoretical models: a guide, J. Phys. G 41, 074001 (2014).
- [62] G. Pasqualato, A. Gottardo, D. Mengoni, A. Goasduff, J. Valiente-Dobón, <u>et al.</u>, An alternative viewpoint on the nuclear structure towards ¹⁰⁰Sn: Lifetime measurements in 105sn, Phys. Lett. B. **845**, 138148 (2023).
- [63] G. Co, V. D. Donno, M. Anguiano, R. N. Bernard, and A. M. Lallena, Electric quadrupole and magnetic dipole moments of odd nuclei near the magic ones in a self-consistent approach, Phys. Rev. C 92, 024314 (2015).
- [64] L. V. Rodríguez, D. L. Balabanski, M. L. Bissell, K. Blaum, B. Cheal, et al., Doubly-magic character of ¹³²Sn studied via electromagnetic moments of ¹³³Sn, Phys. Rev. C 102, 051301 (2020).
- [65] R. F. G. Ruiz, M. L. Bissell, K. Blaum, A. Ekström, N. Frömmgen, et al., Unexpectedly large charge radii of neutron-rich calcium isotopes, Nature Phys. **12**, 594 (2016).
- [66] R. P. de Groote, J. Billowes, C. L. Binnersley, M. L. Bissell, T. E. Cocolios, et al., Measurement and microscopic description of odd–even staggering of charge radii of exotic copper isotopes, Nature Phys. 16, 620–624 (2020).

- [67] S. R. Stroberg, J. Henderson, G. Hackman, P. Ruotsalainen, G. Hagen, et al., Systematics of *E*2 strength in the sd shell with the valence-space in-medium similarity renormalization group, Phys. Rev. C **105**, 034333 (2022).
- [68] J. Yao, B. Bally, J. Engel, R. Wirth, T. Rodríguez, et al., Ab initio treatment of collective correlations and the neutrinoless double beta decay of ⁴⁸Ca, Phys. Rev. Lett. **124**, 232501 (2020).
- [69] P.-G. Reinhard and E. Otten, Transition to deformed shapes as a nuclear Jahn-Teller effect, Nucl. Phys. A 420, 173–192 (1984).
- [70] T. Miyagi, NuHamil : A numerical code to generate nuclear two- and three-body matrix elements from chiral effective field theory, Eur. Phys. J. A **59**, 150 (2023).
- [71] M. Wang, W. Huang, F. Kondev, G. Audi, and S. Naimi, The AME 2020 atomic mass evaluation (II). tables, graphs and references, Chin. Phys. C 45, 030003 (2021).
- [72] W. Gins, R. de Groote, M. Bissell, C. G. Buitrago, R. Ferrer, <u>et al.</u>, Analysis of counting data: Development of the SATLAS python package, Comp. Phys. Comm. **222**, 286–294 (2018).

Methods

A | **Hyperfine Spectrum from Raw Data** – The raw time-of-flight information per resonantly ionized ion was recorded on a MagneTOFTMdetector by ETP Electron Multipliers Pty. Ltd. and correlated with a Doppler-shift corrected wavemeter readout of the scanning laser frequency (see the right two magenta transitions in Fig. 2) in the rest frame of the ion at $V_0 =$ 39948(1) eV (in the case of ^{101–115}In) or 40034(1) eV²⁰ (in the case of ^{113–131}In). The time-of-flight distribution was used to remove isobaric contamination and trigger noise from the ion signal at its mass-dependent time of flight $t_i = \sqrt{\frac{2eV_0}{m_i}}$ with the elementary charge *e*. The pure hyperfine spectrum was then plotted as counts per frequency bin at the 5 MHz minimal resolution limited by the wavemeter. While the minimal bin width was typically used for fitting the spectra, studies using different bin widths up to 50 MHz were performed and used as the basis for the systematic fit uncertainty.

B | Hyperfine Parameter and Centroid Frequencies – This section focuses on the analysis of $^{101-115}$ In. Details on the $^{117-131}$ In isotopes can be found in Ref.²⁰.

The hyperfine parameters, A_{hf} and B_{hf} , as well as the centroid frequency, v_0 , were determined through Bayesian analysis by use of binned maximum likelihood estimation. An independent analysis using the SATLAS package⁷² was used to confirm the validity of the code.

Due to the complex nature of the cumulative distribution function of the Voigt profile (see, e.g., Ref.⁷³) required for binned maximum likelihood estimation, the peak shape was estimated with a pseudo-Voigt profile using the parameters published in Ref.⁷⁴. Extensive Monte-Carlo studies were performed to verify the validity of this approximation, and deviations were found to be well within one standard deviation of the statistical uncertainty of the fit.

From all 80+ individual measurements of isotopes ranging from ^{101–115}In, the weighted average was calculated for the hyperfine parameters per individual isotope and transition (labeled "i"). From this data, the magnetic moments $\mu_i = \frac{I_i}{I_{ref}} \cdot \frac{A_{hf,i}}{A_{hf,ref}} \cdot \mu_{ref}$ and quadrupole moments $Q_i = \frac{B_{hf,i}}{e \cdot \delta^2 V / \delta z^2}$ were calculated using the nuclear spin *I* and the nuclear *E*-field gradient $\delta^2 V / \delta z^2 = 57,600(400) e \cdot \text{fm}^2 / \text{MHz}^{30}$. In our case, the weighted average for the stable and highly abundant ¹¹⁵In was used as a reference isotope (labeled "ref") to minimize systematic uncertainties from our measurement. In the case of the magnetic moments, the weighted average with the weighted standard deviation as its uncertainty of the four resulting values per isotope from the two studied transitions was calculated using $\mu_{ref} = 5.5408(2)\mu_N^{75}$. All values are presented in Tab. 1.

C | Atomic Calculations – The differential charge radii

$$\delta \langle r^2 \rangle = \frac{v_i - v_{\text{ref}}}{F} - \frac{M}{F} \cdot \frac{m_i - m_{\text{ref}}}{m_i \cdot m_{\text{ref}}}$$

were calculated from the isotope shift $\Delta v_i = v_i - v_{ref}$, the mass *m* with $m_{ref} = m(^{115}In)$ or $m(^{116}Sn)$ from Ref.⁷⁷, the mass shift constant *M* and the field shift constant *F*.

For indium, we have improved calculations of isotope shift constants over our previous results⁷⁸ by considering single, double, and triple excitation approximations in the analytical response coupled-cluster (AR-RCC) theory. In addition, we have included atomic orbitals belonging up to orbital angular momentum l = 6 in contrast to our previous work where orbitals up to l = 4 value were only considered. Corrections from the Breit and lower-order quantum electrodynamics interactions are also accounted for, improving the accuracy of the calculations. As a result, we have obtained M = 325(71) GHz·u and F = 1.577(15) GHz·fm⁻² for the $5p^2P_{3/2} \rightarrow 9s^2S_{1/2}$ transition, M = 216(51) GHz·u and F = 1.626(15) GHz·fm⁻² for the $5p^2P_{1/2} \rightarrow 8s^2S_{1/2}$ transition, M = -92(74) GHz·u and F = 1.889(16) GHz·fm⁻² for the $5p^2P_{3/2} \rightarrow 6s^2S_{1/2}$ transition from Ref.²⁹, and M = -158(55) GHz·u and F = 1.913(16) GHz/fm² for the $5p^2P_{1/2} \rightarrow 6s^2S_{1/2}$ transition from Ref.²⁹.

For tin, we used M = 170(96) GHz·u and F = 2.043(113) GHz·fm⁻² from a recent analysis in Ref.⁷⁹ for the 5p^{2 3}P₀ \rightarrow 5p6s ³P₁ transition from Ref.³.

D | **Gaussian Process Interpolation** – We employed a Gaussian process interpolation algorithm for the isotope shifts to establish a continuous time evolution of the reference centroid frequencies v_{ref} also at the point in times of the measurement of an ion of interest v_i . This step is necessary to avoid systematic shifts in the isotope shifts since the individual frequency measurements using the wavemeter are dependent on environmental conditions such as room temperature. Moving to Gaussian processes for this interpolation has recently led to success across a broad spectrum of physics⁸⁰. Most importantly, this technique removes all priors with respect to the choice of the temporal distribution of the frequencies and provides a statistical uncertainty for the reference isotope at the median time of the measurement of the ion of interest, which can be carried forward to the calculation of the differential charge radii $\delta \langle r^2 \rangle$. The final isotope shift values are in Tab. 2.

E | **Residual Differential Charge Radii** – We isolated the parabolic trend of the measured differential charge radii with *N* by subtracting the linear component of the $\delta \langle r^2 \rangle$ trend to study the subtle effects of the nuclear deformation and pairing. These "residual" changes $\delta \langle r_{res}^2 \rangle$ were obtained by fitting the experimental data for the isotopic chains of indium and tin, each with a parabolic function $fit(N) = \delta \langle r^2 \rangle_{N=82} + b \cdot (N-82) + c \cdot (N-50) \cdot (N-82)$ (see Extended Data Figure 2). This function was fixed to the experimental differential charge radii at N = 82, $\delta \langle r^2 \rangle_{N=82}$. The linear trends between the fit's values at N = 50 and N = 82 were then subtracted from all differential charge radii per isotope. We also note that semi-empirical models, such as the Zamick-Talmi model⁸¹, have been proposed to explain the quadratic increase in nuclear radii between neutron closed shells.

Due to slight systematic shifts observed between the calculated charge radii of different transitions as described in Methods-F and Extended Data Figure 3, the weighted average of all existing transitions in indium (the two from this work (red stars in Extended Data Figure 1) and in addition, the two recalculated transitions from Ref.²⁹ (red circles in Extended Data Figure 1) using the latest atomic theory (see Methods-C), if available, and their weighted variance as experimental uncertainty were used for these shell-to-shell fits and thus for all presented $\delta \langle r^2 \rangle$ and $\delta \langle r_{res}^2 \rangle$ values in the figures of this article.

The theoretical uncertainty of this fit contains two contributions. First, a Monte-Carlo simulation was performed using 10000 random pairs of *F* and *M* from a uniform distribution within the ranges of the values' theoretical uncertainties. For each random pair of *F* and *M* values, a set of $\delta \langle r^2 \rangle$ was calculated from the measured isotope shifts per transition and fitted with the same parabolic function. Next, the linear trend between *N* = 50 and *N* = 82 of each fit was used to calculate a set of $\delta \langle r_{res}^2 \rangle$ per transition.

Finally, the standard deviation over all 10000 sets of $\delta \langle r_{res}^2 \rangle$ for each isotope was calculated. This quantity allowed us to determine the uncorrelated contribution of the highly correlated theoretical uncertainties on *F* and *M*. This correlation is reflected in a primary rotation of the trend in $\langle \delta r^2 \rangle$ when *F* and *M* values change for the same experimental isotope shifts of a single transition. Hence, when subtracting the linear components for two sets of *F* and *M*, their slope would change, but the residual parabola would remain except for a minuscule change in curvature. In other words, the large theoretical uncertainties from the *F* and *M* values are mostly removed when calculating $\delta \langle r_{res}^2 \rangle$ due to their highly correlated nature.

This effect is captured in our Monte Carlo studies, in which we primarily find a (small) standard deviation in $\delta \langle r_{res}^2 \rangle$ at the central data points (= change in curvature) and a vanishing standard deviation toward the closed shells (= fixed in the process to $\delta \langle r_{res}^2 \rangle = 0$).

The second uncertainty contribution captures the fact that there is no isotope shift measurement for N = 50 yet; thus, this value is interpolated with this parabolic fit. This uncertainty is numerically propagated from the Jacobi matrix of the parabolic fit of the differential charge radii using their experimental uncertainties. This fit uncertainty is finally inflated by the square root of the reduced chi-square $\sqrt{\chi^2_{red}}$ of this fit to account for the imperfect representation of our data by this simple parabolic model. This uncertainty is carried forward to calculating $\delta \langle r^2_{res} \rangle$. Finally, both uncertainty contributions were added in quadrature.

For theoretical calculation, these so-called "residual" differential charge radii $\delta \langle r_{res}^2 \rangle$ were derived from the individual linear trends spanning between *N* = 50 and *N* = 82.

F | **Differential Charge Radii Comparison with Literature** – Globally speaking, atomic theory has made tremendous progress in recent years to allow for comparisons of differential charge radii of different transitions⁷⁸. In the case of indium $I^{\pi} = 9/2^+$ ground states, results for four different transitions are now available and agree well within their combined uncertainties (see Extended Data Figure 3a).

With a closer look at Extended Data Figure 3b), a slight global systematic shift can be found between different transitions. This systematic shift, in principle, is covered by sizeable theoretical uncertainties but highlights the need for further theoretical advances, particularly for the most exotic isotopes, as the deviations grow.

Moreover, a > 1 σ deviation at N = 74 and N = 76 was found between the experimental values from the two transitions from Ref.²⁹ and our results. While a measurement has to be performed to clarify this deviation between measurements, we decided to present instead the weighted average between all four transitions (the two presented here and the two, where available, from Ref.²⁹) to compare our results in indium with ones in tin and theoretical calculations in indium. As experimental uncertainty, we display the square root of the weighted variance to account for the deviation between the measurements, in particular at N = 74 and N = 76. This procedure was used in Extended Data Figures 1 and 2 for the differential charge radii $\delta \langle r^2 \rangle$, as well as in Fig. 1 and Extended Data Figure 2 for the residual differential charge radii $\delta \langle r_{res}^2 \rangle$ explained in the previous Methods-E.

Please note that while the linear behavior subtracted for the residual differential charge radii was derived from the parabolic fit of the weighted average of the differential charge radii in indium, the Monte-Carlo-derived theoretical uncertainty was calculated from the mean standard deviation of the individual transitions since the simulation was distributed over the transition-dependent F and M values, as described in more details in the previous Methods-E.

G | **Magnetic Moments** – For completion, we provide a plot of the magnetic moments presented in Tab. 1. Our results for the $I^{\pi} = 9/2^+$ ground states and $I^{\pi} = 1/2^-$ isomers shown in Extended Data Figure 4 continue the near-linear increase from Ref.²⁹ when approaching N = 50 and agree with our DFT results of the Hartree-Fock basis (see Ref.²⁰ for details). Our VS-IMSRG calculations⁸² show that the inclusion of two-body operators (labeled "1B+2B") improves the agreement with the experiment compared to results that only use one-body operators (labeled "1B").

H | Valence-Space In-Medium Similarity Renormalization Group – The valence-space in-medium similarity renormalization group (VS-IMSRG)^{47,83} is an ab initio many-body method starting from two-plus-three-nucleon interactions expressed within the harmonic oscillator basis. In particular, we use two state-of-the-art interactions derived within the context of chiral effective field theory, labeled "1.8/2.0 (EM)"^{50,84} and " $\Delta N^2 LO_{GO}$ "⁵¹.

The calculations were performed in the 15 major HO shells with frequency $\hbar \omega = 16$ MeV. For three-nucleon matrix elements, an additional truncation $E_{3\text{max}}$ defined as the sum of the three-body HO quanta needs to be introduced, and suffi-

ciently large $E_{3\text{max}} = 24$ was used with recently introduced storage scheme⁵³. After transforming to the spherical Hartree-Fock basis, we solve the VS-IMSRG flow equation at the two-body level of approximation, IMSRG(2), and obtain an approximate unitary transformation⁸⁵ such that a targeted valence space is decoupled from the full many-body space. We furthermore use ensemble normal ordering to capture the effects of three-nucleon forces between valence particles⁴⁶. The same unitary transformation is applied for the radius, magnetic dipole, and electric quadrupole operators to compute the radius and electromagnetic moments consistently⁸⁶. We note that while magnetic moments are generally well reproduced, albeit with effects of two-body currents still neglected. However, within a spherical reference, many-body correlations at the two- or even three-body level are typically insufficient to fully capture quadrupole collectivity^{67,87}.

In this work, we use the multi-shell VS-IMSRG⁸⁸ to decouple the $\{1p_{1/2}, 1p_{3/2}, 0f_{5/2}, 0g_{9/2}\}$ and neutron $\{2s_{1/2}, 1d_{3/2}, 1d_{5/2}, 0g_{7/2}, 0h_{11/2}\}$ valence space above the ⁷⁸Ni core, the same space as used in the previous work for neutron-rich indium isotopes²⁰. The two- and three-nucleon HO matrix elements were computed with the NuHamil code⁷⁰, the VS-IMSRG step was performed with the imsrg++ code⁸⁹, and the subsequent valence-space problem was exactly solved with the KSHELL code⁹⁰.

I | **The Fayans Functional Fy(HFB, IVP)** – The most widely used non-relativistic DFT calculations use the Skyrme functional⁹¹. An interesting extension is the Fayans functional, which was proposed in Refs.^{92–95} and received renewed attention^{59,96}. It differs from the Skyrme functional in three aspects: density dependence in terms of rational approximations rather than power-law; an additional gradient term in the surface energy; and a gradient term in the pairing functional. The latter two terms provide increased flexibility for describing isotopic differences in charge radii. The Fayans parametrization Fy(HFB, Δr) was presented in Ref.⁹⁶. The parametrization Fy(HFB, IVP) presented here goes one step further by making proton and neutron pairing terms different. Below, we briefly provide the functional and its parameters.

The kinetic energy and Coulomb Hartree terms of Fayans EDF are exactly the same as in the Skyrme model. The Fayans interaction functional is usually written in terms of dimensionless densities

$$x_t = \frac{\rho_t}{\rho_{\text{sat}}},\tag{11}$$

where $t \in \{+, -\}$ and ρ_{sat} is a scaling parameter of the Fayans functional, which characterizes the saturation density of the symmetric nuclear matter with Fermi energy $\varepsilon_F = (9\pi/8)^{2/3}\hbar^2/2mr_s^2$ and the Wigner-Seitz radius $r_s = (3/4\pi\rho_{sat})^{1/3}$. Note that we have to distinguish between the parameter ρ_{sat} , which is a fixed input to the model, and the equilibrium density ρ_{eq} , which is the result of the calibration process and characterizes the Fayans functional (see below).

The Fayans functional, in a similar fashion to the Skyrme functional, is expressed in terms of the local densities $\rho_{\pm} = \rho_p \pm \rho_n$, kinetic densities τ_{\pm} , spin-orbit densities J_{\pm} , and pairing densities $\check{\rho}_{p/n}$. We use it in the form of FaNDF⁰ of Ref.⁹⁴

starting from the total energy as

$$E = E_{\rm kin} + \int d^3 r \mathscr{E}_{\rm Fy}(\rho, \tau, \vec{j}, \vec{J})$$

+ $E_{\rm C}[\rho_{\rm C}] = E_{\rm res}$ (I2a)

$$E_{\rm kin} = \int d^3r \left[\frac{\hbar^2}{2m_n} \tau_p + \frac{\hbar^2}{2m_n} \tau_n \right]$$
(I2b)

$$\mathscr{E}_{Fy} = \mathscr{E}_{Fy}^{(vol)}(\rho) + \mathscr{E}_{Fy}^{(surf)}(\rho) + \mathscr{E}_{Fy}^{(ls)}(\rho, \vec{J}) + \mathscr{E}_{Fv}^{(pair)}(\rho, \breve{\rho})$$
(I2c)

$$\mathscr{E}_{\rm Fy}^{\rm (vol)} = \frac{2}{3} \varepsilon_F^0 \rho_0 \Big[a_+^{\rm v} \frac{1 - h_{1+}^{\rm v} x_+^{\sigma}}{1 + h_{2+}^{\rm v} x_+^{\sigma}} x_+^2 \\ + a_-^{\rm v} \frac{1 - h_{1-}^{\rm v} x_+}{1 + h_2^{\rm v} x_+} x_-^2 \Big]$$
(I2d)

$$\mathscr{E}_{\rm Fy}^{\rm (surf)} = \frac{2}{3} \epsilon_F^0 \rho_0 \Big[\frac{a_{\rm F}^{\rm s} r_0^2 (\nabla x_+)^2}{1 + h_{\rm F}^{\rm s} x_+^{\rm o} + h_{\nabla}^{\rm s} r_0^2 (\nabla x_+)^2} \Big]$$
(I2e)

$$\mathscr{E}_{\rm Fy}^{\rm (ls)} = C_0^{(\nabla J)} \rho \vec{\nabla} \cdot \vec{J} + C_1^{(\nabla J)} \rho_- \vec{\nabla} \cdot \vec{J}_- , \qquad (I2f)$$

$$\mathscr{E}_{\rm Fy}^{\rm (pair)} = \frac{2\epsilon_F^0}{3\rho_0} \Big[(f_{\rm ex}^{(\xi)} + \delta f^{(\xi)}) \check{\rho}_p^2 + (f_{\rm ex}^{(\xi)} - \delta f^{(\xi)}) \check{\rho}_n^2 + \Big(h_1^{(\xi)} x_+^{\gamma} + h_{\nabla}^{(\xi)} r_0^2 (\nabla x_+)^2 \Big) (\check{\rho}_p^2 + \check{\rho}_n^2) \Big],$$
(I2g)
$$(9\pi)^{2/3} \hbar^2 (3\pi)^{1/3}$$

$$\varepsilon_F^0 = \left(\frac{9\pi}{8}\right)^{2/3} \frac{\hbar^2}{2mr_0^2}, r_0 = \left(\frac{3\pi}{8}\rho_0\right)^{1/3}.$$
(I2h)

Following the original FaNDF⁰ definitions⁹⁴, we use $\hbar^2/2m_p = 20.749811 \text{ MeV fm}^2$, $\hbar^2/2m_n = 20.721249 \text{ MeV fm}^2$, $e^2 = 1.43996448 \text{ MeV fm}$, $\rho_{\text{sat}} = 0.16 \text{ fm}^{-3}$, $\gamma = 2/3$, and $\sigma = 1/3$. The Coulomb energy E_{C} consists out of the direct (Hartree) term with the charge density ρ_C and exchange treated in Slater approximation employing ρ_p . The center-of-mass correction is subtracted a posteriori with $E_{\text{cm}} = \langle \hat{P}_{\text{cm}}^2 \rangle/(2m)$ using an average nucleon mass m. The model parameters for Fy(HFB, IVP) are given in Extended Data Table 1, and the nuclear matter properties of this functional are shown in Extended Data Table 2. The latter quantifies the physical volume properties of the functional and is useful for comparison with other nuclear models.

Pairing deserves special attention because the pairing functional (I2g) alone does not fully determine the results. The size of the pairing space also plays a role. We employ a soft single-particle (s.p.) energy cutoff

$$w_{\alpha}^{(\text{cut})} = \frac{1}{1 + \exp\left(\frac{\varepsilon_{\alpha} - (\varepsilon_F + \varepsilon_{\text{cut}})}{\varepsilon_{\text{cut}}/10}\right)}$$
(13)

including all s.p. states α up to about $\epsilon_{cut} = 15$ MeV above the Fermi energy ϵ_F . The s.p. pairing gap is modified as $\Delta_{\alpha} \rightarrow \Delta_{\alpha} w_{\alpha}^{(cut)}$ to turn off the contributions from all s.p. states above the pairing band. A further problem is that nuclear pairing is generally weak and often approaches the critical point of the pairing phase transition. This holds particularly for the parametrization Fy(HFB, IVP). The proton number Z = 49 of In isotopes is next to the magic number at Z = 50, aggravating the phase transition problem. Thus we use pairing stabilization as described in Ref.⁹⁷ with a stabilizing lower bound of pairing energy of 0.3 MeV. The parameters in Extended Data Tables 1 and 2 were fitted in connection with that particular pairing treatment.

J | Correlation Studies for Different DFT Parametrizations – In order to improve the description of nuclear charge radii, the DFT parametrization Fy(HFB, IVP) was developed in this work (see Methods-I and Extended Data Tables 1 and 2 for details). To study the interplay between charge radii and deformations, we inspected the correlation between the nuclear quadrupole moments and charge radii for three DFT parametrizations. The corresponding error ellipses are shown in Extended Data Figure 5 together with experimental values. All three predictions agree within their error ellipses with the experiment and with each other. While the Fy(HFB, IVP) model with an isovector pairing term shows a strong correlation between Q_s and $\delta \langle r^2 \rangle$, no such correlation was found for the other models.

K | **Study on Triaxiality** – Neutron-poor isotopes in the Cd-In-Sn region are known to have soft potential-energy surfaces (PES) in the landscape of quadrupole deformations. This raises the question of the potential triaxiality of these nuclei, which will be explored in this section.

Extended Data Figure 6 shows the PES along axially symmetric quadrupole deformation for selected In and Cd isotopes. The even-even Cd isotopes with N < 76 have extremely soft PES without well-developed deformed minima. Such a situation is prone to triaxiality. Thus we further checked for triaxial minima in the even-even Cd isotopes using the fully 3D DFT code of¹⁰⁹ and found none. The right panel of Extended Data Figure 6 shows the PES for the $I^{\pi} = 9/2^+$ configuration in odd-even In isotopes. This PES exhibits a quite different behavior, with the odd proton exerting a strong quadrupole polarization which gives rise to a well-defined axial-prolate minimum for all isotopes. Such a more rigid PES gives no leeway to escape to a triaxial configuration. Thus, we conclude that static triaxial deformations are irrelevant for the cases studied.

| **Data Availability** – The full dataset of the 101-115In isotopes is available in Ref.⁹⁸, and of the 113-131In isotopes in Ref.¹⁰⁰. An example spectrum for the previously unmeasured 101In isotope, most relevant to this work, is included in Fig. 2 of this article.

| **Code Availability** – Both data repositories, Ref.⁹⁸ for $^{101-115}$ In and Ref.¹⁰⁰ for $^{113-131}$ In, contain Python scripts to read the raw data, which can be analyzed using code described in detail in Ref.^{72,101}. Data analysis used NumPy¹⁰², SciPy¹⁰³, Pandas^{104,105}, and iMinuit^{106,107}. Figures were produced using Matplotlib¹⁰⁸.

| Extended Data Tables -

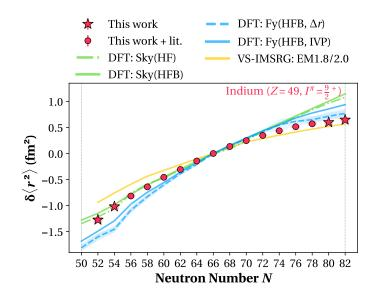
Ext. Data Table 1. Parameters of the Fayans functional Fy(HFB, IVP) as given formally in Eqs. (I2). The parameters are dimensionless by
virtue of their scaling factors, which are quantitatively fixed by setting $\rho_0 = 0.08 \text{ fm}^{-3}$.

luvery	$\mu = 0.00 \text{ mm}^2$				
Parameters of the Fayans functional					
a_{+}^{v}	-9.713904136	a_{-}^{v}	39.50667	361	
h_{1+}^{v}	0.6169508407	h_{1-}^{v}	-0.6023073	3454	
$h_{2+}^{v'}$	0.2050299401	$\begin{vmatrix} h_{1-}^{\mathrm{v}}\\ h_{2-}^{\mathrm{v}} \end{vmatrix}$	50.90229	444	
$\begin{vmatrix} h_{2+}^{v} \\ a_{+}^{s} \\ h_{+}^{s} \end{vmatrix}$	0.5334324600	-			
h_{+}^{s}	0				
h_{∇}^{s}	0.3580477000				
$C_0^{(\nabla J)}$	0.1822808000	$C_1^{(\nabla J)}$	0.0575660	850	
$f_{\rm ex}^{(\xi)}$	-4.606138500	$\delta f^{(\xi)}$	-0.1795859	9000	
$h_1^{(\xi)}$	4.609019500				
$h_{\nabla}^{(\xi)}$	2.283529600				

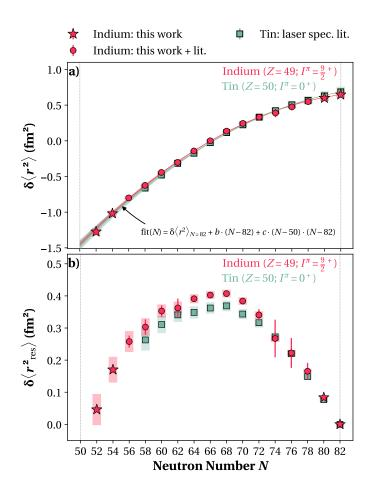
Ext. Data Table 2. Properties of symmetric nuclear matter at its equilibrium point for the Fayans parametrization Fy(HFB, IVP). For a definition of the nuclear matter parameters see, e.g.,⁵⁷.

Nuclear matter parameters				
binding energy E/A	-15.827 MeV			
equilibrium density ρ_{eq}	$0.16483 \mathrm{fm}^{-3}$			
incompressibility K	210.97 MeV			
effective mass m^*/m	1			
symmetry energy J	27.684 MeV			
slope of symm. energy $L = \partial_{\rho} L _{eq}$	43.343 MeV			
sum rule enhancement κ_{TRK}	0			

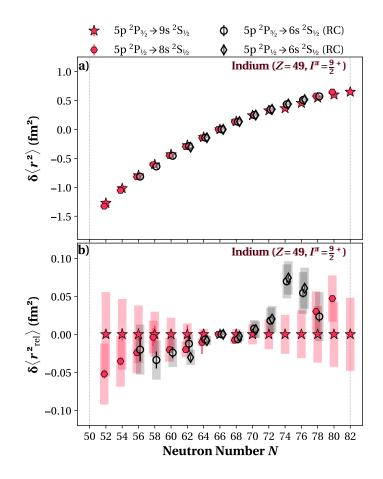
| Extended Data Figures -



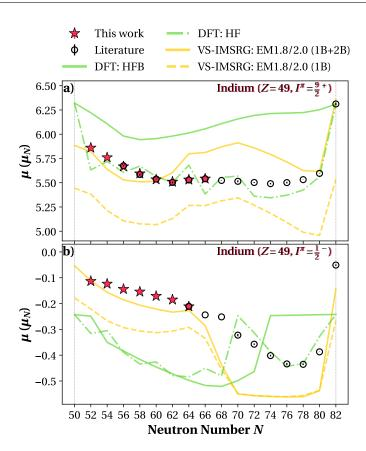
Ext. Data Fig. 1. Differential charge radii $\delta \langle r^2 \rangle$ of odd indium isotopes between the two magic neutron numbers N = 50 and 82. $I^{\pi} = 9/2^+$ ground states with respect to the charge radius of 115 In⁷⁶ are shown as a weighted average of both transitions from this work (red stars) and including the two recalculated transitions from Ref.²⁹ (red circles), if available, (for details, see Methods-F) with experimental (thin; based on the weighted variance in case of indium; see Methods-F) and theory-derived (broad error bars) standard deviations and compared to theoretical calculations (colored lines; with (darker) systematic and (lighter) statistical standard deviation bands, if applicable).



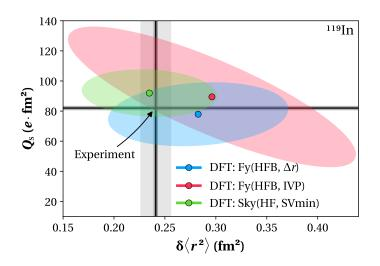
Ext. Data Fig. 2. Deduction of relative differential charge radii: a) Differential charge radii $\delta \langle r^2 \rangle$ for tin (green square markers; Ref.³ for N < 58 and Ref.³ for N > 56) with respect to the charge radius of 116 Sn(N = 66)⁷⁶ and indium with respect to the charge radius of 115 In(N = 66)⁷⁶ as a weighted average of both transitions from this work (red stars) and including the two recalculated transitions from Ref.²⁹ (red circles), if available, (for details, see Methods-F). The parabolic fits were fixed to the differential charge radii at N = 82 and shown with their MC-based one-standard-deviation uncertainty bands. b) Residual differential charge radii $\delta \langle r_{res}^2 \rangle$ after subtraction of the linear trend between the fit results in a) at N = 50 and N = 82 shown with their experimental (thin; based on the weighted variance in case of indium; see Methods-F) and theory-derived (broad error bars) standard deviations.



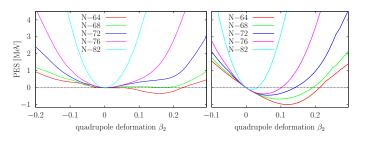
Ext. Data Fig. 3. Systematic shifts in differential charge radii of different transitions: a) Differential charge radii $\delta \langle r^2 \rangle$ for different transitions of $I^{\pi} = 9/2^+$ indium ground states (red stars and hexagons for this work; black circles and diamonds for recalculated isotope shifts from Ref.²⁹ based on our atomic theory results). b) Relative differential charge radii $\delta \langle r_{rel}^2 \rangle$ for the same transitions after subtraction of this work's $5p^2P_{3/2} \rightarrow 9s^2S_{1/2}$ transition for improved visibility of the systematic shift. Please note that the markers are slightly shifted toward each other for improved visibility. Experimental uncertainties (thin; based on the weighted variance in case of indium; see Methods-F) and theory-derived (broad error bars) standard deviations are shown.



Ext. Data Fig. 4. Nuclear magnetic moments μ of odd indium isotopes between the two magic neutron numbers N = 50 and 82. $I^{\pi} = 9/2^+$ ground states in panel a) and $I^{\pi} = 1/2^-$ isomers in panel b) from this work (red stars) are compared to the weighted average, if available, of the literature values (black circles) from Ref.²⁹ (^{105–127}In for $I^{\pi} = 9/2^+$ and ^{113–125}In for $I^{\pi} = 1/2^-$) and Ref.²⁰ (^{113–131}In) with their respective standard deviations and theoretical calculations (colored lines). For details, see text.



Ext. Data Fig. 5. Correlation studies in density functional theory: Typical correlation between the spectroscopic quadrupole moments Q_s and differential charge radii $\delta \langle r^2 \rangle$ for different DFT parametrizations shown as ellipses and compared to experimental results (vertical and horizontal black lines with grey bars as their uncertainties). The systematic errors from the approximate angular momentum projection have been incorporated. For details, see text.



Ext. Data Fig. 6. Potential energy surfaces (PES) for selected In and Cd isotopes. The even-even Cd isotopes (left panel) with N < 76 have extremely soft potential energy surfaces (PES) without well-developed deformed minima. In In isotopes (right panel), in contrast, the PES exhibit well-defined axial-prolate minima for all isotopes. For details, see text.

| Methods References -

- [73] R. Kumar, The generalized modified bessel function and its connection with voigt line profile and humbert functions, Adv. Appl. Math. 114, 101986 (2020).
- [74] G. K. Wertheim, M. A. Butler, K. W. West, and D. N. E. Buchanan, Determination of the Gaussian and Lorentzian content of experimental line shapes, Rev. Sci. Instr. 45, 1369–1371 (1974).
- [75] C. P. Flynn and E. F. W. Seymour, Knight shift of the nuclear magnetic resonance in liquid indium, Proc. Phys. Soc. 76, 301–303 (1960).
- [76] I. Angeli and K. Marinova, Table of experimental nuclear ground state charge radii: An update, At. Data Nucl Data Tab. 99, 69–95 (2013).
- [77] W. Huang, M. Wang, F. Kondev, G. Audi, and S. Naimi, The ame 2020 atomic mass evaluation (i). evaluation of input data, and adjustment procedures*, Chin. Phys. C 45, 030002 (2021).
- [78] B. K. Sahoo, A. R. Vernon, R. F. G. Ruiz, C. L. Binnersley, J. Billowes, <u>et al.</u>, Analytic response relativistic coupled-cluster theory: the first application to indium isotope shifts, New J. of Phys. **22**, 012001 (2020).
- [79] F. O. A. Parnefjord Gustafsson, <u>The evolution of nuclear moments and charge radii approaching ¹⁰⁰Sn</u>, Ph.D. thesis, KU Leuven (2021).
- [80] J. Horak, J. M. Pawlowski, J. Rodríguez-Quintero, J. Turnwald, J. M. Urban, et al., Reconstructing QCD spectral functions with Gaussian processes, Phys. Rev. D 105, 036014 (2022).
- [81] L. Zamick, Two body contribution to the effective radius operator, Ann. Phys. 66, 784-789 (1971).
- [82] T. Miyagi, X. Cao, R. Seutin, S. Bacca, R. F. G. Ruiz, et al., Impact of two-body currents on magnetic dipole moments of nuclei (2023), arXiv:2311.14383 [nucl-th].
- [83] H. Hergert, S. Bogner, T. Morris, A. Schwenk, and K. Tsukiyama, The in-medium similarity renormalization group: A novel ab initio method for nuclei, Phys. Rept. 621, 165–222 (2016).
- [84] J. Simonis, S. R. Stroberg, K. Hebeler, J. D. Holt, and A. Schwenk, Saturation with chiral interactions and consequences for finite nuclei, Phys. Rev. C 96, 014303 (2017).
- [85] T. D. Morris, N. M. Parzuchowski, and S. K. Bogner, Magnus expansion and in-medium similarity renormalization group, Phys. Rev. C 92, 034331 (2015).
- [86] N. M. Parzuchowski, S. R. Stroberg, P. Navrátil, H. Hergert, and S. K. Bogner, Ab initio electromagnetic observables with the inmedium similarity renormalization group, Phys. Rev. C 96, 034324 (2017).
- [87] J. Henderson, G. Hackman, P. Ruotsalainen, S. Stroberg, K. Launey, et al., Testing microscopically derived descriptions of nuclear collectivity: Coulomb excitation of ²²Mg, Phys. Lett. B 782, 468–473 (2018).

- [88] T. Miyagi, S. R. Stroberg, J. D. Holt, and N. Shimizu, Ab initio multishell valence-space hamiltonians and the island of inversion, Phys. Rev. C 102, 034320 (2020).
- [89] S. Stroberg, Github, "IMSRG" **0.1.0** (2018).
- [90] N. Shimizu, T. Mizusaki, Y. Utsuno, and Y. Tsunoda, Thick-restart block lanczos method for large-scale shell-model calculations, Comp. Phys. Comm. 244, 372–384 (2019).
- [91] M. Bender, P.-H. Heenen, and P.-G. Reinhard, Self-consistent mean-field models for nuclear structure, Rev. Mod. Phys. 75, 121–180 (2003).
- [92] S. Fayans, E. Trykov, and D. Zawischa, Influence of effective spin-orbit interaction on the collective states of nuclei, Nucl. Phys. A 568, 523–543 (1994).
- [93] E. Krömer, S. Tolokonnikov, S. Fayans, and D. Zawischa, Energy-density functional approach for non-spherical nuclei, Phys. Lett. B 363, 12–16 (1995).
- [94] S. A. Fayans, Towards a universal nuclear density functional, JETP Lett. 68, 169–174 (1998).
- [95] S. V. Tolokonnikov, I. N. Borzov, M. Kortelainen, Y. S. Lutostansky, and E. E. Saperstein, First applications of the fayans functional to deformed nuclei, J. Phys. G 42, 075102 (2015).
- [96] A. J. Miller, K. Minamisono, A. Klose, D. Garand, C. Kujawa, et al., Proton superfluidity and charge radii in proton-rich calcium isotopes, Nature Phys. **15**, 432–436 (2019).
- [97] J. Erler, P. Klüpfel, and P. G. Reinhard, A stabilized pairing functional, Eur. Phys. J. A 37, 81–86 (2008).
- [98] J. Karthein for the CRIS Collaboration, Dataset: Electromagnetic Properties of Indium Isotopes Elucidate the Doubly Magic Character of ¹⁰⁰Sn, 10.5281/zenodo.10138423 (2023).
- [99] J. Karthein for the CRIS Collaboration, Raw Data Results Figure: Electromagnetic Properties of Indium Isotopes Elucidate the Doubly Magic Character of ¹⁰⁰Sn, 10.5281/zenodo.10138423 (2023).
- [100] A. Vernon for the CRIS Collaboration, Dataset: Nuclear moments of indium isotopes reveal abrupt change at magic number 82, 10.5281/zenodo.6406949 (2022).
- [101] W. Gins, R. de Groote, M. Bissell, C. G. Buitrago, R. Ferrer, et al., Analysis of counting data: Development of the SATLAS python package (2017).
- [102] C. R. Harris, K. J. Millman, S. J. Van Der Walt, R. Gommers, P. Virtanen, et al., Array programming with numpy, Nature **585**, 357–362 (2020).
- [103] P. Virtanen, R. Gommers, T. E. Oliphant, M. Haberland, T. Reddy, <u>et al.</u>, Scipy 1.0: fundamental algorithms for scientific computing in python, Nature Meth. **17**, 261–272 (2020).
- [104] T. pandas development team, pandas-dev/pandas: Pandas (2023).
- [105] Wes McKinney, Data Structures for Statistical Computing in Python, in Proc. 9th Python Sc. Conf. (2010) pp. 56–61.
- [106] H. Dembinski, P. Ongmongkolkul, C. Deil, H. Schreiner, M. Feickert, et al., scikit-hep/iminuit (2023).
- [107] F. James and M. Roos, Minuit: A System for Function Minimization and Analysis of the Parameter Errors and Correlations, Comp. Phys. Comm. 10, 343–367 (1975).
- [108] J. D. Hunter, Matplotlib: A 2D graphics environment, Comp Sc. & Eng. 9, 90–95 (2007).
- [109] J. A. Maruhn, P.-G. Reinhard, P. D. Stevenson, and A. S. Umar, The TDHF Code Sky3D, Comp. Phys. Comm. 185, 2195–2216 (2014) .