Hedging Complexity in Generalization via a Parametric Distributionally Robust Optimization Framework

Garud Iyengar, Henry Lam, Tianyu Wang

Department of Industrial Engineering and Operations Research, Columbia University, New York, NY 10027, garud@ieor.columbia.edu, henry.lam@columbia.edu, tianyu.wang@columbia.edu

Empirical risk minimization (ERM) and distributionally robust optimization (DRO) are popular approaches for solving stochastic optimization problems that appear in operations management and machine learning. Existing generalization error bounds for these methods depend on either the complexity of the cost function or dimension of the random perturbations. Consequently, the performance of these methods can be poor for high-dimensional problems with complex objective functions. We propose a simple approach in which the distribution of random perturbations is approximated using a parametric family of distributions. This mitigates both sources of complexity; however, it introduces a model misspecification error. We show that this new source of error can be controlled by suitable DRO formulations. Our proposed parametric DRO approach has significantly improved generalization bounds over existing ERM and DRO methods and parametric ERM for a wide variety of settings. Our method is particularly effective under distribution shifts and works broadly in contextual optimization. We also illustrate the superior performance of our approach on both synthetic and real-data portfolio optimization and regression tasks.

Key words: distributionally robust optimization, generalization error, complexity, parametric, distribution shift, contextual optimization

1. Introduction

The goal of data-driven stochastic optimization is to solve

$$\min_{x \in \mathcal{X}} \left\{ Z(x) := \mathbb{E}_{\xi \sim \mathbb{P}^*} [h(x;\xi)] \right\},\tag{1}$$

where $x \in \mathcal{X}$ is the decision, ξ is a random perturbation in the sample space Ξ distributed according to \mathbb{P}^* , and $h: \mathcal{X} \times \Xi \to \mathbb{R}$ is the cost function. Typically, \mathbb{P}^* is unknown and one only has access to i.i.d. samples $\hat{\xi}_i \sim \mathbb{P}^*$, i = 1, ..., n. Problems of this nature arise in many different settings from machine learning to decision making (Shapiro et al. 2014, Birge and Louveaux 2011). A standard approach to approximately solve (1) is Empirical Risk Minimization (ERM), where one replaces the unknown \mathbb{P}^* with the empirical measure $\hat{\mathbb{P}}_n := \frac{1}{n} \sum_{i=1}^n \delta_{\hat{\xi}_i}$, leading to the problem (Hastie et al. 2009)

$$\min_{x \in \mathcal{X}} \left\{ \hat{Z}^{ERM}(x) := \mathbb{E}_{\hat{\mathbb{P}}_n}[h(x;\xi)] = \frac{1}{n} \sum_{i=1}^n h(x;\hat{\xi}_i) \right\}.$$
(2)

ERM is conceptually natural; see Vapnik (1999), Shalev-Shwartz and Ben-David (2014), Shapiro et al. (2014) for comprehensive surveys on its statistical guarantees. A second approach that is gaining popularity in recent years is Distributionally Robust Optimization (DRO), where the unknown \mathbb{P}^* is replaced by the worst-case distribution over a so-called ambiguity set \mathcal{A} , giving rise to the problem

$$\min_{x \in \mathcal{X}} \left\{ \hat{Z}^{DRO}(x) := \max_{\mathbb{P} \in \mathcal{A}} \mathbb{E}_{\mathbb{P}}[h(x;\xi)] \right\}.$$
(3)

Here, \mathcal{A} is constructed using the data and, if \mathcal{A} is chosen so that, at least intuitively speaking, it covers the unknown \mathbb{P}^* with high confidence, then (3) outputs a solution with a worst-case performance guarantee. In order to guarantee a statistically consistent solution, it is common to set $\mathcal{A} = \{\mathbb{P} | d(\mathbb{P}, \hat{\mathbb{P}}_n) \leq \varepsilon\}$ for some statistical distance d, and ε shrinking to zero as n increases. This approach has been studied with d set to the Wasserstein distance (Esfahani and Kuhn 2018), f-divergence (Ben-Tal et al. 2013), kernel distance (Staib and Jegelka 2019) and other variants. Compared to ERM, DRO offers a worst-case protection against model shifts and is especially useful to handle problems with only partial information. Moreover, its solutions possess different statistical behaviors from ERM that are advantageous for certain situations (as we will review in the sequel). DRO has been successfully applied to many applications in machine learning and statistics including linear regression (Chen et al. 2018, Shafieezadeh-Abadeh et al. 2019), neural networks (Sagawa et al. 2020, Duchi et al. 2020) and transfer learning (Volpi et al. 2018); in operations including newsvendor problems (Hanasusanto et al. 2015, Natarajan et al. 2018), portfolio optimization (Blanchet et al. 2022a, Doan et al. 2015) and energy systems (Wang et al. 2018). See, e.g., the survey (Rahimian and Mehrotra 2019) for a recent overview.

Despite their wide usages, both ERM and DRO could have poor performances in highdimensional complex-structured problems. This can be explained via their generalization errors. To this end, let \hat{x} denote an approximate solution for (1). The generalization error of \hat{x} , measured by the excess risk, or equivalently the optimality gap or regret, is defined as:

$$\mathcal{E}(\hat{x}) := Z(\hat{x}) - Z(x^*),\tag{4}$$

where $x^* \in \arg\min_{x \in \mathcal{X}} Z(x)$ denotes an optimal solution of (1). The expression (4) quantifies the performance of \hat{x} relative to the oracle best benchmark x^* in terms of the attained *true* objective value. In the literature, bounds on $\mathcal{E}(\hat{x})$ are typically of the form

$$\mathcal{E}(\hat{x}) \le \frac{B}{n^{\alpha}},\tag{5}$$

where B, α are positive quantities dependent on the method used to obtain \hat{x} . For ERM, $\alpha = \frac{1}{2}$ and B depends on the complexity $\text{Comp}(\mathcal{H})$ of the function class $\mathcal{H} = \{h(x, \cdot) : x \in \mathcal{X}\}$. This complexity measures how rich is the function class and the proneness to overfitting, exemplified by well-known measures such as the Vapnik–Chervonenki (VC) dimension (Vapnik 1999, Bartlett and Mendelson 2002) and local Rademacher complexity (Bartlett et al. 2005, Xu and Zeevi 2020). On the other hand, approaches to analyze the generalization error of DRO generally fall into two categories. The first approach views DRO as a regularization of ERM, where the regularizer depends on the choice of d (Duchi and Namkoong 2019, Gotoh et al. 2021, Lam 2019, Blanchet et al. 2019, Gao 2022, Gupta 2019, Blanchet et al. 2022b), which results in (α, B) similar to ERM. In the second approach, the ambiguity set \mathcal{A} is constructed as a non-parametric confidence region for \mathbb{P}^* , resulting in a worst-case performance bound on \hat{x} (Esfahani and Kuhn 2018, Bertsimas et al. 2018, Delage and Ye 2010, Wiesemann et al. 2014, Goh and Sim 2010). This can be converted into a bound for $\mathcal{E}(\hat{x})$ where B depends only on the true loss $h(x^*, \cdot)$ instead of the complexity of the hypothesis class (Zeng and Lam 2022), but now α typically degrades as $1/D_{\xi}$ where D_{ξ} denotes the dimension of the randomness ξ . In other words, in all the existing bounds for ERM and DRO, the generalization error $\mathcal{E}(\hat{x})$ depends on either the complexity of the cost function class or the distribution dimension. Moreover, these bounds are in a sense tight. Hence, for a high-dimensional problem with a complex cost function, both ERM and DRO could incur poor performances.

Given the above challenge, our goal is to create a new approach with better guarantees for highdimensional complex problems, by removing the dependence of the generalization error bound on *both* the complexity $\text{Comp}(\mathcal{H})$ in B and the distribution dimension D_{ξ} in α from (5). Our approach is conceptually simple: We center the ambiguity set \mathcal{A} at a suitable parametric distribution, instead of the empirical distribution $\hat{\mathbb{P}}_n$. Therefore, we call our approach *parametric DRO* (P-DRO). Intuitively speaking, we follow the second analysis approach for DRO described above to obtain Bdepending only on $h(x^*, \cdot)$ instead of the cost function complexity. Moreover, because we center \mathcal{A} at a parametric distribution, α no longer depends on D_{ξ} . These thus remove both $\text{Comp}(\mathcal{H})$ and D_{ξ} . However, they come with the price of the model misspecification error associated with the chosen family of parametric distributions. Our main insight is that by choosing the size ε of the ambiguity set \mathcal{A} appropriately, the worst-case nature of P-DRO can exert control on the impact of model misspecification, and ultimately exhibit a desirable trade-off between this model error and the simultaneous removal of complexity and dimension dependence.

Our framework broadly generalizes to two important settings. First is distribution shifts, i.e., when training and testing data are different. While previous literature has argued that DRO is able to protect against unexpected distribution shifts, the arguments are based on a worst-case bound applied to the objective, i.e., $Z(\hat{x}) \leq \hat{Z}^{DRO}(\hat{x})$ with high probability. This protection guarantee does not directly indicate whether the excess risk performance of the DRO solution is superior to other possibilities. In contrast, we show how P-DRO solutions exhibit a better trade-off among distribution shift, parametric model misspecification errors, and complexity and dimension compared to other alternatives in terms of the excess risk of the shifted testing data. Second, we generalize P-DRO to the contextual optimization setting, where the distribution of ξ depends on observable exogenous features. In this setting, P-DRO is arguably even more dominant since non-parametric methods are arguably difficult to implement: As the decision is now a map from the feature, using the empirical distribution alone is unable to generalize the decision to feature values that are not observed before in a continuous feature space, and this necessitates the use of more sophisticated kernel, tree-based or other smoothing approaches.

The rest of this paper is organized as follows. Section 2 introduces existing generalization error bounds of ERM and DRO, and uses them to motivate our investigation. Section 3 presents P-DRO and its foundational theory. Section 4 incorporates computation errors incurred by the Monte Carlo sampling into the generalization bounds. Section 5 extends our results to distribution shifts settings and contextual optimization. Section 6 discusses the overall trade-off among different errors and compares P-DRO with other alternatives in detail. Section 7 presents numerical results on both synthetic and real data examples. Additional discussions and experimental results, and proofs of all theorems are deferred to the Appendix.

2. Background

We briefly discuss how existing bounds for the excess risk $\mathcal{E}(\hat{x})$ for ERM and DRO are constructed, and set the stage for our new P-DRO bounds. Let $\hat{Z}(\cdot)$ denote the estimated objective function via a particular approximation scheme, e.g., ERM uses the sample average objective $\hat{Z}^{ERM}(\cdot)$ in (2) and DRO uses the worst-case objective $\hat{Z}^{DRO}(\cdot)$ in (3), \hat{x} denote the corresponding approximate solution, and x^* denote the optimal solution of the stochastic optimization problem (1). Then we have that

$$\mathcal{E}(\hat{x}) = [Z(\hat{x}) - \hat{Z}(\hat{x})] + [\hat{Z}(\hat{x}) - \hat{Z}(x^*)] + [\hat{Z}(x^*) - Z(x^*)]$$

$$\leq [Z(\hat{x}) - \hat{Z}(\hat{x})] + [\hat{Z}(x^*) - Z(x^*)], \qquad (6)$$

where (6) follows from the definition $\hat{x} \in \arg\min_{x \in \mathcal{X}} \hat{Z}(x)$. Next, we bound the two terms in (6), and the optimal overall generalization bound relies on a balance between these two terms.

ERM. Here, $\hat{Z}(\cdot)$ is taken as $\hat{Z}^{ERM}(\cdot)$ and \hat{x} is the ERM solution. A bound for the second term $\hat{Z}(x^*) - Z(x^*)$ in (6) follows from standard bounds for the difference between expectation and the sample mean. On the other hand, the first term $Z(\hat{x}) - \hat{Z}(\hat{x})$ in (6) depends on the (random) solution \hat{x} , and is bounded by its supremum $\sup_{x \in \mathcal{X}} |Z(x) - \hat{Z}(x)|$ (or a localized version). Using tools from empirical process theory (van der Vaart and Wellner 1996), one can obtain a bound of the form $\mathcal{E}(\hat{x}) \leq O\left(\sqrt{\frac{MZ(x^*)\operatorname{Comp}(\mathcal{H})\log n}{n}}\right)$ (Vapnik 1999, Boucheron et al. 2005), where $M = \sup_{x \in \mathcal{X}} \|h(x; \cdot)\|_{\infty}$ and $\operatorname{Comp}(\mathcal{H})$ is some complexity measure, such as the VC dimension, metric entropy, or the Rademacher complexity, of the hypothesis class $\mathcal{H} = \{h(x; \cdot) | x \in \mathcal{X}\}$. We use the metric entropy to represent $\operatorname{Comp}(\mathcal{H})$ throughout the paper unless otherwise stated. Note that some regularized-ERM approaches can attain better generalization performance than the standard ERM and we defer this discussion to Section 6.

DRO bound using the regularization perspective. Here $\hat{Z}(\cdot)$ is taken as $\hat{Z}^{DRO}(\cdot)$ and \hat{x} is the DRO solution. Recent works (Lam 2016, Duchi and Namkoong 2019, Gao et al. 2022) show that, for a small enough ε ,

$$\hat{Z}^{DRO}(x) = \hat{Z}^{ERM}(x) + \mathcal{V}_d(x)\sqrt{\varepsilon} + O(\varepsilon), \ \forall x \in \mathcal{X}.$$
(7)

Here $\mathcal{V}_d(x)$ is a variability measure of the cost function h that depends on the statistical distance d used to define the ambiguity set. For example, $\mathcal{V}_d(x)$ is the Lipschitz norm of $h(x; \cdot)$ when d is 1-Wasserstein distance (Blanchet et al. 2019, Gao et al. 2022), gradient norm when d is p-Wasserstein distance (Gao et al. 2022) and $\sqrt{\operatorname{Var}_{\mathbb{P}^*}[h(x,\xi)]}$ when d is an f-divergence (Lam 2016, 2018, Duchi and Namkoong 2019, Duchi et al. 2021, Gotoh et al. 2018, 2021, Bennouna and Van Parys 2021). The expansion (7) can be used to bound the second term $\hat{Z}(x^*) - Z(x^*)$ in (6) by combining with ERM bounds. Moreover, for appropriately chosen ε (depending on the hypothesis class complexity $\operatorname{Comp}(\mathcal{H})$; see Examples EC.1 and EC.2 in Appendix EC.2), (7) together with the empirical Bernstein inequality (Maurer and Pontil 2009) implies the bound

$$Z(x) \le \hat{Z}^{DRO}(x) + O\left(\frac{1}{n}\right), \ \forall x \in \mathcal{X},$$
(8)

which can then be used to bound the first term $Z(\hat{x}) - \hat{Z}(\hat{x})$ (Duchi and Namkoong 2019, Gao 2022). Putting these together one arrives at the bound $\mathcal{E}(\hat{x}) \leq O\left(\mathcal{V}_d(x^*)\sqrt{\frac{\operatorname{Comp}(\mathcal{H})}{n}}\right)$. Compared to the bound for ERM, in the DRO bound the term $MZ(x^*)$ is replaced by $\mathcal{V}_d(x^*)$; however, both bounds involve $\operatorname{Comp}(\mathcal{H})$.

DRO bound from a robustness perspective. Again $\hat{Z}(\cdot)$ is taken as $\hat{Z}^{DRO}(\cdot)$ and \hat{x} is the DRO solution. Suppose ε is chosen large enough so that

$$\mathbb{P}[d(\mathbb{P}^*, \hat{\mathbb{P}}_n) \le \varepsilon] \ge 1 - \delta, \tag{9}$$

i.e., \mathcal{A} covers the ground-truth \mathbb{P}^* with probability $1-\delta$. Note that this choice of ε does not depend on the cost function h. The first term $Z(\hat{x}) - \hat{Z}(\hat{x})$ in (6) is non-positive with probability at least $1-\delta$ (Ben-Tal et al. 2013, Bertsimas et al. 2018), while the second term $\hat{Z}(x^*) - Z(x^*)$ depends on ε and $h(x^*;\xi)$, but not on $\operatorname{Comp}(\mathcal{H})$ (Zeng and Lam 2022). However, for (9) to hold, we typically need to choose $\varepsilon = O(n^{-1/D_{\xi}})$, which in turn degrades the bound for the second term. This is the case for the Wasserstein distance due to its concentration for the empirical distribution (Fournier and Guillin (2015)). This is also the case for f-divergences since they are defined only for absolutely continuous distributions (Jiang and Guan 2018) and so the associated DRO ball center requires smoothing $\hat{\mathbb{P}}_n$ appropriately, e.g., the kernel density estimator (Zhao and Guan 2015, Chen et al. 2022) requires $\varepsilon = O((nh_n^{D_{\xi}})^{-\frac{1}{2}} \vee h_n^2)$ to ensure $\mathbb{P}^* \in \mathcal{A}$ with high confidence. The only exception is the maximum mean discrepancy (MMD) where one can set $\varepsilon = O(1/\sqrt{n})$, but in this case, to bound the second term one needs to assume that $h(x^*, \cdot)$ belongs to a reproducing kernel Hilbert space (RKHS) (Zeng and Lam 2022), or otherwise the resulting bound degrades again.

New bounds based on parametric distributions. The bounds discussed above are shown in the rows marked "standard" in Table 1 for the basic setup. As noted above, these bounds either depend on the hypothesis class complexity $\text{Comp}(\mathcal{H})$ or the distributional dimension D_{ξ} . Our approach P-DRO uses an appropriately chosen parametric model as the center of ambiguity set \mathcal{A} . This choice results in a bound replacing both $\text{Comp}(\mathcal{H})$ and D_{ξ} with a potentially much smaller parametric complexity $\text{Comp}(\Theta)$. However, in doing so, we incur a model misspecification term \mathcal{E}_{apx} . The trade-off between $\text{Comp}(\Theta)$ and \mathcal{E}_{apx} is shown in the row marked "parametric" in Table 1. When sample size n is not too large, the gain in $\text{Comp}(\Theta)$ over $\text{Comp}(\mathcal{H})$ can be significant enough that outweighs the increase in errors due to \mathcal{E}_{apx} . Moreover, if we simply apply the same parametric model in ERM, we obtain a bound that depends less desirably on \mathcal{E}_{apx} by having an additional $\mathcal{M}\mathcal{E}_{apx}^{\frac{3}{4}}$ error (shown at the left entry of the second row). Overall, when a problem has large $\text{Comp}(\mathcal{H})$ and D_{ξ} , but small $\text{Comp}(\Theta)$ and \mathcal{E}_{apx} , P-DRO has a better generalization error bound than the existing approaches for relatively small sample size n. In this sense, P-DRO provides an efficient mechanism to take advantage of parametric distributional structures.

	ERM	DRO with metric d				
Standard	$\sqrt{\frac{MZ(x^*)\mathrm{Comp}(\mathcal{H})}{n}}$	$\Big \text{ (regularization) } \mathcal{V}_d(x^*) \sqrt{\frac{\text{Comp}(\mathcal{H})}{n}} \text{(robustness) } \mathcal{V}_d(x^*) \cdot \frac{1}{n^{1/D_{\xi}}} \Big $				
Parametric	$\mathcal{V}_d(x^*)\left(\sqrt{\frac{\operatorname{Comp}(\Theta)}{n}} + \mathcal{E}_{apx}\right) + M\mathcal{E}_{apx}^{\frac{3}{4}}$	$\mathcal{V}_d(x^*)\left(\sqrt{\frac{\operatorname{Comp}(\Theta)}{n}} + \mathcal{E}_{apx}\right)$				

Table 1 Generalization errors of different methods under the basic setup. Each error is represented by a $(1-\delta)$ -probability upper bound, where we ignore numerical constants and $\log(1/\delta)$ and $\log n$ terms in the numerator.

For interested readers, we provide further details on the existing generalization error bounds that we have discussed earlier in Appendix EC.2.

3. Parametric-DRO: Main Results

Given i.i.d. sample $\{\hat{\xi}_i\}_{i=1}^n$ and a class of parametric distributions $\mathcal{P}_{\Theta} = \{\mathbb{P}_{\theta} : \theta \in \Theta\}$, P-DRO solves (3) with the ambiguity set

$$\mathcal{A} = \{ \mathbb{P} | d(\mathbb{P}, \hat{\mathbb{Q}}) \le \varepsilon \},\$$

where $\hat{\mathbb{Q}}$ is an appropriately chosen distribution in \mathcal{P}_{Θ} . Parametric-ERM (P-ERM) is the special case obtained by setting $\varepsilon = 0$.

We consider two main types of metrics d.

(a) Integral Probability Metric (IPM). The IPM $d(\mathbb{P}, \mathbb{Q})$ (Müller 1997) is defined as

$$d(\mathbb{P},\mathbb{Q}) := \sup_{\{f:\mathcal{V}_d(f) \leq 1\}} \Big| \mathbb{E}_{\mathbb{P}}[f] - \mathbb{E}_{\mathbb{Q}}[f] \Big|,$$

where $\mathcal{V}_d(f)$ is an appropriately defined variability measure with $\mathcal{V}_d(\alpha f) = \alpha \mathcal{V}_d(f)$ for $\alpha \geq 0$ (Zhao and Guan 2015). Special cases include the 1-Wasserstein distance ($\mathcal{V}_d(f) = ||f||_{\text{Lip}}$), total variation (TV) distance ($\mathcal{V}_d(f) = 2||f||_{\infty}$) and MMD ($\mathcal{V}_d(f) = ||f||_{\mathcal{H}}$). For convenience, we also abbreviate $\mathcal{V}_d(x) = \mathcal{V}_d(h(x; \cdot))$ when no confusion arises, which leads to the $\mathcal{V}_d(x^*)$ in Table 1 earlier.

(b) f-divergence lower bounded by the TV-distance. Let P and Q be two distributions and P is absolutely continuous w.r.t. Q. For a convex function f: [0,∞) → (-∞,∞] such that f(x) is finite ∀x > 0, f(1) = 0, the f-divergence of P from Q is defined as:

$$d_f(\mathbb{P}, \mathbb{Q}) = \int f\left(\frac{d\mathbb{P}}{d\mathbb{Q}}\right) d\mathbb{Q} = \mathbb{E}_{\mathbb{Q}}\left[f\left(\frac{d\mathbb{P}}{d\mathbb{Q}}\right)\right]$$

We consider f-divergences that can be lower bounded by the TV-distance as follows

$$d_{TV}(\mathbb{P},\mathbb{Q}) \le C_f \sqrt{d_f(\mathbb{P},\mathbb{Q})},$$
(10)

where $C_f > 0$ is a constant. The χ^2 -divergence $(f(t) = (t - 1)^2/2)$, Kullback-Leibler (KL) divergence $(f(t) = t \log t - (t - 1))$ and squared Hellinger (H^2) distance $(f(t) = (\sqrt{t} - 1)^2)$ are examples of f-divergences that satisfy the lower bound condition.

In order to analyze P-DRO, we first make the following general assumption.

ASSUMPTION 1 (Oracle estimator). Let $Comp(\Theta)$ be the complexity of \mathcal{P}_{Θ} , and $\mathcal{E}_{apx}(\mathbb{P}^*, \mathcal{P}_{\Theta})$ (abbreviated to \mathcal{E}_{apx}) is a non-negative function such that $\mathcal{E}_{apx}(\mathbb{P}^*, \mathcal{P}_{\Theta}) = 0$ if $\mathbb{P}^* \in \mathcal{P}_{\Theta}$. Then, for all $\delta \in (0, 1)$, there exists $\alpha > 0$ such that the center $\hat{\mathbb{Q}} \in \mathcal{P}_{\Theta}$ of the ambiguity set \mathcal{A} satisfies

$$d(\mathbb{P}^*, \hat{\mathbb{Q}}) \le \mathcal{E}_{apx}(\mathbb{P}^*, \mathcal{P}_{\Theta}) + \left(\frac{Comp(\Theta)}{n}\right)^{\alpha} \log(1/\delta) =: \Delta(\delta, \Theta),$$
(11)

with probability $1 - \delta$.

Assumption 1 holds under a wide range of parametric models and estimation procedures, although the detailed verification of $\text{Comp}(\Theta)$ and \mathcal{E}_{apx} must be done on a case-by-case basis. Here we discuss two important examples.

EXAMPLE 1. Suppose d is given by the 1-Wasserstein distance, the set of parametric distributions $\mathcal{P}_{\Theta} = \{\mathcal{N}(\mu, \Sigma) | \mu \in \mathbb{R}^{D_{\xi}}\}$ with known Σ , and $\xi \sim \mathbb{Q}^*$ with sub-Gaussian marginal distribution with parameter σ , i.e., $\mathbb{E}[\exp(v^{\top}(\xi - \mathbb{E}[\xi]))] \leq \exp(\|v\|^2 \sigma^2/2), \forall v \in \mathbb{R}^{D_{\xi}}$. Then Assumption 1 holds for $\hat{\mathbb{Q}} = \mathcal{N}(\frac{1}{n}\sum_{i=1}^{n}\hat{\xi}_i, \Sigma), \mathcal{E}_{apx} = W_1(\mathbb{P}^*, \mathbb{Q}^*)$ with $\mathbb{Q}^* = \mathcal{N}(\mathbb{E}[\xi], \Sigma), \ \alpha = \frac{1}{2}$ and $\operatorname{Comp}(\Theta) = D_{\xi}\sigma^2$.

This result is established as follows. By the triangle inequality, $W_1(\mathbb{P}^*, \hat{\mathbb{Q}}) \leq W_1(\mathbb{P}^*, \mathbb{Q}^*) + W_1(\mathbb{Q}^*, \hat{\mathbb{Q}})$. Next, bound $W_1(\mathbb{Q}^*, \hat{\mathbb{Q}}) \leq W_2(\mathbb{Q}^*, \hat{\mathbb{Q}}) = \sqrt{\sum_{j=1}^{D_{\xi}} |\frac{1}{n} \sum_{i=1}^{n} (\hat{\xi}_i)_j - \mathbb{E}[\xi]_j|^2}$, where the equality follows from the fact that $\hat{\mathbb{Q}}$ and \mathbb{Q}^* are both Gaussian (Dowson and Landau 1982). Next, we apply the sub-Gaussian concentration inequality (Wainwright 2019) to all D_{ξ} components and obtain $W_2(\mathbb{Q}^*, \hat{\mathbb{Q}}) \leq \sigma \sqrt{\frac{D_{\xi} \log(1/\delta)}{n}}$.

EXAMPLE 2 (THEOREM 13 IN LIANG (2021)). Suppose d is given by the KL-divergence and the parametric class \mathcal{P}_{Θ} is the class of all distributions of the random variable $g_{\theta}(Z)$, where Z is a fixed random variable and g_{θ} is given by a feed-forward neural network parametrized by $\theta \in \Theta$. Let

$$\hat{\theta}_n \in \operatorname*{arg\,min}_{\theta:\theta\in\Theta} \max_{\substack{\omega:f_\omega\in\mathcal{F},\\ \|f_\omega\|_\infty\leq B}} \left\{ \mathbb{E}_Z f_\omega(g_\theta(Z)) - \mathbb{E}_{\hat{\mathbb{P}}_n} f_\omega(\xi) \right\},$$

denote the Generative Adversarial Network (GAN) estimator with the discriminator class $\mathcal{F} = \{f_{\omega}(x) : \mathbb{R}^{D_{\xi}} \to \mathbb{R}\}$, realized by a neural network with weight parameter ω . Then Assumption 1 holds for $\hat{\mathbb{Q}}$ set to the distribution of $g_{\hat{\theta}_n}(Z)$, $\alpha = \frac{1}{2}$, and

$$\begin{aligned} \mathcal{E}_{apx} &= \sup_{\theta} \inf_{\omega} \left\| \log \frac{p_*}{p_{\theta}} - f_{\omega} \right\|_{\infty} + B \inf_{\theta} \left\| \log \frac{p_{\theta}}{p_*} \right\|_{\infty}^{\frac{1}{2}},\\ \operatorname{Comp}(\Theta) &= \operatorname{Pdim}(\mathcal{F}), \end{aligned}$$

where p_* (resp. p_{θ}) denotes the density of \mathbb{P}^* (resp. $g_{\theta}(Z)$), and $\operatorname{Pdim}(\mathcal{F})$ is the pseudo dimension of \mathcal{F} . Here, \mathcal{E}_{apx} reflects the expressiveness of the generator and $\operatorname{Comp}(\Theta)$ describes the statistical complexity of the discriminator.

Note that α is dimension-independent in both examples above, and this is also generally the case for other interesting metrics; see Appendix EC.3.1 for more examples that satisfy Assumption 1. These examples include situations where: 1) $\hat{\mathbb{Q}}$ is estimated through GAN and d is the H^2 -distance, and 2) $\hat{\mathbb{Q}}$ is estimated through a Gaussian mixture model and d is the 1-Wasserstein distance. On the other hand, $\text{Comp}(\Theta)$ scales with the number of parameters. Connecting to operational practice, parametric modeling has been widely used, e.g., normal distributions in assets returns (DeMiguel et al. 2009) and exponential distributions in product demands (Liyanage and Shanthikumar 2005). Classical maximum likelihood and moment methods possess finite-sample guarantees (Spokoiny 2012, Boucheron et al. 2013), and so are modern generative models such as GAN (Xu et al. 2019, Goodfellow et al. 2020), e.g., Example 2 above and Zhang et al. (2017), Liang (2021). These all lead to the satisfaction of Assumption 1 under a wide array of settings.

Our first main result is as follows.

THEOREM 1 (Generalization bounds for P-DRO). Let x^{P-DRO} denote the solution to P-DRO. Suppose Assumption 1 holds and the size of the ambiguity set $\varepsilon \ge \Delta(\delta, \Theta)$ defined in (11). Then, with probability at least $1 - \delta$, the generalization error $\mathcal{E}(x^{P-DRO})$ of P-DRO satisfies the following: (a) When d is an IPM,

$$\mathcal{E}(x^{P-DRO}) \le 2\mathcal{V}_d(x^*)\varepsilon. \tag{12}$$

(b) When d is a non-IPM metric satisfying (10), e.g., χ^2 , KL, H^2 ,

$$\mathcal{E}(x^{P-DRO}) \le 4C_d \|h(x^*; \cdot)\|_{\infty} \sqrt{\varepsilon}.$$
(13)

(c) When d is the χ^2 -divergence, the above bound can be improved to

$$\mathcal{E}(x^{\text{P-DRO}}) \leq 2\sqrt{\varepsilon \operatorname{Var}_{\mathbb{P}^*}[h(x^*;\xi)]} + 2\varepsilon^{\frac{3}{4}} \|h(x^*;\cdot)\|_{\infty}.$$

Theorem 1 immediately gives the bounds on $\mathcal{E}(x^{p-DRO})$ (excluding constant factors) with probability at least $1 - \delta$ for the following examples:

- (1) 1-Wasserstein distance in Example 1: $\mathcal{E}(x^{\text{p-DRO}}) \leq 2 \|h(x^*; \cdot)\|_{\text{Lip}} \Delta(\delta, \Theta).$
- (2) KL-divergence in Example 2: $\mathcal{E}(x^{\mathsf{P-DRO}}) \leq 2 \|h(x^*; \cdot)\|_{\infty} \sqrt{\Delta(\delta, \Theta)}.$

In Appendix EC.3.3, we further show that the improved bound for the χ^2 -divergence in Theorem 1(c) can be extended to general *f*-divergence such as the KL divergence and H^2 -distance, under additional conditions (conditions of Examples EC.6 and EC.7). These extensions state that there exist constants c_1 and c_2 such that $\mathcal{E}(x^{\text{P-DRO}}) \leq c_1 \sqrt{\varepsilon \operatorname{Var}_{\mathbb{P}^*}[h(x^*;\xi)]} + c_2 \varepsilon^{\frac{3}{4}} \|h(x^*;\cdot)\|_{\infty}$ with probability at least $1 - \delta$.

Next, for comparison, we establish bounds for the generalization error of P-ERM.

THEOREM 2 (Generalization bounds for P-ERM). Suppose Assumption 1 holds and let $M = \sup_{x,\xi} |h(x;\xi)| < \infty$. Then with probability at least $1 - \delta$, the generalization error $\mathcal{E}(x^{P-ERM})$ of P-ERM satisfies the following:

(a) When d is an IPM,

$$\mathcal{E}(x^{\text{P-ERM}}) \leq 2\left(\sup_{x \in \mathcal{X}} \mathcal{V}_d(x)\right) \Delta(\delta, \Theta).$$

(b) When d is a non-IPM satisfying (10), e.g., χ^2 , KL, H^2 ,

$$\mathcal{E}(x^{P-\text{ERM}}) \le 4C_d M \sqrt{\Delta(\delta, \Theta)}.$$

(c) When d is the χ^2 -divergence, the above bound can be improved to

$$\sqrt{2\Delta(\delta,\Theta)}\sqrt{Var_{\mathbb{P}^*}[h(x^*;\xi)]} + 2M\left(\Delta(\delta,\Theta)\right)^{\frac{3}{4}}.$$
(14)

Note that the bound for $\mathcal{E}(x^{P-\text{ERM}})$ in Theorem 2 involves a worst-case term of the form $\sup_{x \in \mathcal{X}} \mathcal{V}_d(x)$ or $M = \sup_{x,\xi} |h(x;\xi)|$, which can be significantly larger than the terms of the form $\mathcal{V}_d(x^*)$ or $||h(x^*;\cdot)||_{\infty}$ that appear in the bound for $\mathcal{E}(x^{P-\text{DRO}})$ in Theorem 1. That is, the bound for $\mathcal{E}(x^{P-\text{ERM}})$ amplifies the model error \mathcal{E}_{apx} when using P-ERM and, conversely, it demonstrates the power of P-DRO in curbing the impact of model error.

The main results of this section are summarized in the "Parametric" row of Table 1, with each entry representing the best result for each method from Theorems 1 and 2 respectively. In particular, the bound in the P-DRO entry is attained with the 1-Wasserstein distance, and the bound in the P-ERM entry is attained with the χ^2 -divergence. The following show explicitly these bounds presented in the table:

COROLLARY 1 (More explicit generalization bounds for P-DRO and P-ERM). Ignoring the appearance of $\log(1/\delta)$ and numerical constants, if we set $\varepsilon = C \cdot \Delta(\delta, \Theta)$ with $C \ge 1$, then when d is taken as the 1-Wasserstein distance, we have:

$$\mathcal{E}(x^{P-DRO}) \leq \|h(x^*; \cdot)\|_{Lip} \left(\left(\frac{Comp(\Theta)}{n}\right)^{\alpha} + \mathcal{E}_{apx} \right)$$
$$\mathcal{E}(x^{P-ERM}) \leq \sup_{x \in \mathcal{X}} \|h(x; \cdot)\|_{Lip} \left(\left(\frac{Comp(\Theta)}{n}\right)^{\alpha} + \mathcal{E}_{apx} \right).$$

When d is taken as the χ^2 -divergence, we have:

$$\begin{aligned} \mathcal{E}(x^{P-DRO}) &\leq \sqrt{Var_{\mathbb{P}^*}[h(x^*;\xi)]} \left(\left(\frac{Comp(\Theta)}{n}\right)^{\frac{\alpha}{2}} + \mathcal{E}_{apx} \right) + \|h(x^*;\cdot)\|_{\infty} \mathcal{E}_{apx}^{\frac{3}{4}} \\ \mathcal{E}(x^{P-ERM}) &\leq \sqrt{Var_{\mathbb{P}^*}[h(x^*;\xi)]} \left(\left(\frac{Comp(\Theta)}{n}\right)^{\frac{\alpha}{2}} + \mathcal{E}_{apx} \right) + M \mathcal{E}_{apx}^{\frac{3}{4}}. \end{aligned}$$

Note that α depends on the metric d, where $\alpha = \frac{1}{2}$ when d is the 1-Wasserstein distance and $\alpha = 1$ when d is the χ^2 -divergence. We can readily see that the bound in the P-DRO entry in Table 1 is attained by 1-Wasserstein distance, and the bound in the P-ERM entry is attained by χ^2 -divergence. For the other two bounds in Corollary 1 not shown in Table 1, note that P-DRO with χ^2 -divergence still improves its P-ERM counterpart by turning the uniform quantity M into $||h(x^*; \cdot)||_{\infty}$, a quantity that depends on h evaluated only at x^* , and likewise, P-DRO with 1-Wasserstein turns the uniform quantity $\sup_{x \in \mathcal{X}} ||h(x; \cdot)||_{Lip}$ in P-ERM into $||h(x^*; \cdot)||_{Lip}$. Corollary 1 follows by observing that the choice of the ambiguity size ε in P-DRO satisfies the conditions in Theorem 1, and we plug in the concrete expression of $\Delta(\delta, \Theta)$ in Assumption 1 to obtain the bounds for P-DRO and P-ERM.

We close this section by explaining the main proof ideas in establishing Theorems 1 and 2. We first discuss Theorem 1. Here $\hat{Z}(\cdot)$ is taken as $\hat{Z}^{P-DRO}(x) := \sup_{d(\mathbb{P},\hat{\mathbb{Q}}) \leq \varepsilon} [h(x;\xi)]$. Intuitively, we would like to set the ambiguity size ε to achieve the best trade-off between the coverage probability $\mathbb{P}(d(\mathbb{P}^*,\hat{\mathbb{Q}}) \leq \varepsilon)$, which controls the probability that the first term $Z(\hat{x}) - \hat{Z}^{DRO}(\hat{x})$ in (6) is non-positive, and the size of the ambiguity set, which determines the magnitude of the second term $\hat{Z}(x^*) - Z(x^*)$ in (6). Specifically, with the parametric distribution in Assumption 1 set as the ball center, we can analyze this trade-off as follows:

- (i) Assumption 1 and our choice of ε ensures $\mathbb{P}[d(\mathbb{P}^*, \hat{\mathbb{Q}}) \leq \varepsilon] \geq 1 \delta$.
- (ii) In the event $d(\mathbb{P}^*, \hat{\mathbb{Q}}) \leq \varepsilon$, we have $\mathbb{P}^* \in \mathcal{A}$ and $\mathbb{E}_{\mathbb{P}^*}[g(\xi)] \leq \sup_{\mathbb{P} \in \mathcal{A}} \mathbb{E}_{\mathbb{P}}[g(\xi)]$ for any measurable function g. Therefore, the first term $Z(\hat{x}) \hat{Z}^{P-DRO}(\hat{x})$ in (6) is non-positive with probability at least 1δ . This observation holds for all three cases in Theorem 1.
- (iii) When d is an IPM, the second term

$$\begin{split} \hat{Z}^{DRO}(x^*) - Z(x^*) &\leq \max_{\mathbb{P}: d(\mathbb{P}, \hat{\mathbb{Q}}) \leq \varepsilon} |\mathbb{E}_{\mathbb{P}}[h(x^*; \xi)] - \mathbb{E}_{\mathbb{P}^*}[h(x^*; \xi)]| \\ &\leq \max_{\mathbb{P}: d(\mathbb{P}, \hat{\mathbb{Q}}) \leq \varepsilon} \left\{ \sup_{f: \mathcal{V}_d(f) \leq \mathcal{V}_d(h(x^*, \cdot))} |\mathbb{E}_{\mathbb{P}}[f] - \mathbb{E}_{\mathbb{P}^*}[f]| \right\} \\ &\leq \mathcal{V}_d(x^*) \max_{\mathbb{P}: d(\mathbb{P}, \hat{\mathbb{Q}}) \leq \varepsilon} d(\mathbb{P}, \mathbb{P}^*) \\ &\leq \mathcal{V}_d(x^*) (d(\mathbb{P}, \hat{\mathbb{Q}}) + d(\hat{\mathbb{Q}}, \mathbb{P}^*)) \leq 2\mathcal{V}_d(x^*)\varepsilon. \end{split}$$

(iv) When d is an f-divergence satisfying (10), we have

$$\hat{Z}^{DRO}(x^*) \leq \max_{\mathbb{P}: d_{TV}(\mathbb{P}, \hat{\mathbb{Q}}) \leq C_d \sqrt{\varepsilon}} \mathbb{E}_{\mathbb{P}}[h(x^*; \xi)],$$

which allows us to reduce to the previous case.

(v) For the χ^2 -divergence more specifically, the Cauchy-Schwarz inequality implies that

$$\begin{split} & \sup_{\mathbb{P}:\chi^{2}(\mathbb{P},\hat{\mathbb{Q}})\leq\varepsilon} |\mathbb{E}_{\mathbb{P}}[h(x^{*};\xi)] - \mathbb{E}_{\mathbb{P}^{*}}[h(x^{*};\xi)]| \\ & \leq \sup_{\mathbb{P}:\chi^{2}(\mathbb{P},\hat{\mathbb{Q}})\leq\varepsilon} |\mathbb{E}_{\mathbb{P}}[h(x^{*};\xi)] - \mathbb{E}_{\hat{\mathbb{Q}}}[h(x^{*};\xi)]| + |\mathbb{E}_{\hat{\mathbb{Q}}}[h(x^{*};\xi)] - \mathbb{E}_{\mathbb{P}^{*}}[h(x^{*};\xi)] \\ & \leq 2\sqrt{2\varepsilon} \mathrm{Var}_{\hat{\mathbb{Q}}}[h(x^{*};\xi)]. \end{split}$$

The final bound for this case follows by writing $\operatorname{Var}_{\hat{\mathbb{Q}}}[h(x^*;\xi)]$ in terms of $\operatorname{Var}_{\mathbb{P}^*}[h(x^*;\xi)]$ and $\chi^2(\mathbb{P}^*,\hat{\mathbb{Q}}).$

Finally, for Theorem 2, consider the decomposition (6), without the worst-case machinery of DRO here, we bound the two terms by $\sup_{x \in \mathcal{X}} |Z(x) - \hat{Z}(x)|$, which leads to the appearance of $\sup_{x \in \mathcal{X}} \mathcal{V}_d(x)$. The improved χ^2 result follows by replacing the uniform bound $\sup_{x \in \mathcal{X}} \sqrt{\operatorname{Var}_{\mathbb{P}^*}[h(x;\xi)]}$ with an alternative bound $\sqrt{\operatorname{Var}_{\mathbb{P}^*}[h(x^{\mathsf{P}-\mathsf{ERM}};\xi)]} \leq \sqrt{\operatorname{Var}_{\mathbb{P}^*}[h(x^*;\xi)]} + 2M(\chi^2(\mathbb{P}^*,\hat{\mathbb{Q}}))^{\frac{3}{4}}$ that is valid for the solution $x^{\mathsf{P}-\mathsf{ERM}}$.

4. Parametric-DRO with Monte Carlo Approximation

When the center $\hat{\mathbb{Q}}$ is continuous, the inner maximization $\sup_{\mathbb{P}\in\mathcal{A}} \mathbb{E}_{\mathbb{P}}[h(x;\xi)]$ in (3) can be computationally challenging. For example, for the 1-Wasserstein distance (Esfahani and Kuhn 2018) and *f*-divergence (Bayraksan and Love 2015), the dual problem of the inner maximization is reformulated as follows:

$$\sup_{\mathbb{P}\in\mathcal{A}} \mathbb{E}_{\mathbb{P}}[h(x;\xi)] = \inf_{\lambda \ge 0} \{\lambda \varepsilon + \mathbb{E}_{\xi_0 \sim \hat{\mathbb{Q}}}[\sup_{\xi \in \Xi} \{h(x;\xi) - \lambda \| \xi_0 - \xi \| \}]\}$$
(1-Wasserstein Distance)
$$\sup_{\mathbb{P}\in\mathcal{A}} \mathbb{E}_{\mathbb{P}}[h(x;\xi)] = \inf_{\lambda \ge 0, \mu \in \mathbb{R}} \{\mu + \lambda \varepsilon + \mathbb{E}_{\xi \sim \hat{\mathbb{Q}}}[(\lambda f)^*(h(x;\xi) - \mu)]\},$$
(f-divergence)

where the objective involves a high-dimensional integral over $\hat{\mathbb{Q}}$ instead of the empirical distribution. This makes the problem harder to evaluate and optimize than DRO that uses the empirical distribution as the ball center. There are two approaches to handle this issue: sample average approximation (SAA) that reduces the problem to a structure resembling the standard empirical DRO, and stochastic approximation. We discuss the first approach in this section. The second approach is discussed in Appendix EC.4.5.

4.1. Monte Carlo sampling to solve the inner problem in P-DRO

Let $\tilde{\xi}_i \sim \hat{\mathbb{Q}}$, i = 1, ..., m denote m i.i.d. samples. We approximate $\hat{\mathbb{Q}}$ with the Monte Carlo estimate $\hat{\mathbb{Q}}_m := \frac{1}{m} \sum_{i=1}^m \delta_{\tilde{\xi}_i}$ and then define $\hat{\mathcal{A}} = \{\mathbb{P} | d(\mathbb{P}, \hat{\mathbb{Q}}_m) \leq \varepsilon\}$. Let $x^{\mathsf{P}-\mathsf{DRO}_m}$ denote the corresponding solution. We show how to bound the generalization error $\mathcal{E}(x^{\mathsf{P}-\mathsf{DRO}_m})$ and investigate how to compute a sample size m that ensures that $\mathcal{E}(x^{\mathsf{P}-\mathsf{DRO}_m}) \approx \mathcal{E}(x^{\mathsf{P}-\mathsf{DRO}_m})$ within a constant error. More precisely, note that the approximate solution $x^{\mathsf{P}-\mathsf{DRO}_m}$ incurs both the statistical error arising from finite training data and the Monte Carlo sampling error from finite m, and our goal is to choose m to ensure that the Monte Carlo sampling error is smaller than the statistical error. In this section, we assume $h(x; \xi) \in [0, M]$, for all x, ξ .

We first have the following bound for Wasserstein DRO that can be straightforwardly derived:

THEOREM 3 (Generalization bounds for Wasserstein P-DRO with Monte Carlo errors). Suppose Assumption 1 holds with $\mathbb{E}_{\mathbb{Q}}[\exp(\|\xi\|^a)] < \infty$ for some $a > 1, \forall \mathbb{Q} \in \mathcal{P}_{\Theta}$. Suppose also that the size of the ambiguity set satisfies $\varepsilon \geq 2\Delta(\delta, \Theta)$, and the distance metric d defining \mathcal{A} is the 1-Wasserstein distance. Then $m = O((2/\varepsilon)^{D_{\xi}})$ ensures that

$$\mathcal{E}(x^{P-DRO_m}) \le 2\varepsilon \|h(x^*; \cdot)\|_{Lip}.$$

with probability $1 - \delta$.

Suppose $\mathcal{E}_{apx} \approx 0$, i.e., the family \mathcal{P}_{Θ} approximates \mathbb{P}^* well. Then $\varepsilon = 2\Delta(\delta, \Theta)$ implies that the required Monte Carlo sample size $m = O(n^{\alpha D_{\xi}})$. This means that m does not depend on $\text{Comp}(\mathcal{H})$.

However, it depends exponentially on D_{ξ} . Moreover, a key in proving Theorem 3 is that we can maintain the bound $\mathbb{P}[d(\mathbb{P}^*, \hat{\mathbb{Q}}_m) \leq \varepsilon] \geq 1 - \delta$ since $W_1(\mathbb{P}^*, \hat{\mathbb{Q}}_m) \leq W_1(\mathbb{P}^*, \hat{\mathbb{Q}}) + W_1(\hat{\mathbb{Q}}, \hat{\mathbb{Q}}_m) \leq \varepsilon$ for large m. This argument does not hold more generally, because $d(\mathbb{P}^*, \hat{\mathbb{Q}}_m)$ can be infinite for any m when \mathbb{P}^* is continuous and d is an f-divergence. These challenges motivate us to derive a more general result that leverages the equivalence between DRO and regularization.

THEOREM 4 (Generalization bounds for general P-DRO with Monte Carlo errors). Suppose Assumption 1 holds and the size of the ambiguity set $\varepsilon \ge \Delta(\delta, \Theta)$. When d is χ^2 -divergence or 1-Wasserstein distance, if the Monte Carlo size satisfies $m \ge C\left(\frac{M}{\mathcal{V}_d(x^*)\varepsilon}\right)^6 Comp(\mathcal{H})\log m$ for some constant C, then with probability at least $1 - \delta$, $\mathcal{E}(x^{P-DRO_m}) \le 3\mathcal{E}_{P-DRO}$, where \mathcal{E}_{P-DRO} is the corresponding generalization error upper bound in Theorem 1.

Suppose $\mathcal{E}_{apx} \approx 0$. Then $m \approx \text{Comp}(\mathcal{H})n^{6\alpha}$. Thus, we remove the exponential dependence on D_{ξ} for the Monte Carlo size m at the cost of a linear dependence on the hypothesis class complexity. In addition to the proof techniques in Theorem 1, the key idea here is to use the variability regularization property of DRO to show the bounded Monte Carlo sampling error:

$$\left|\sup_{d(\mathbb{P},\hat{\mathbb{Q}})\leq\varepsilon} \mathbb{E}_{\mathbb{P}}[h(x;\xi)] - \sup_{d(\mathbb{P},\hat{\mathbb{Q}}_m)\leq\varepsilon} \mathbb{E}_{\mathbb{P}}[h(x;\xi)]\right| \leq \mathcal{E}_d, \forall x \in \mathcal{X}.$$
(15)

To prove (15), the idea is to first apply the following variability regularization:

$$\sup_{d(\mathbb{P},\hat{\mathbb{Q}})\leq\varepsilon} \mathbb{E}_{\mathbb{P}}[h(x;\xi)] = \mathbb{E}_{\hat{\mathbb{Q}}}[h(x;\xi)] + \mathcal{V}_d(x)\sqrt{\varepsilon} + O(\varepsilon), \forall x \in \mathcal{X},$$
(16)

such that we can decompose the left-hand side of (15) to be a combination of $|\mathbb{E}_{\hat{\mathbb{Q}}}[h(x;\xi)] - \mathbb{E}_{\hat{\mathbb{Q}}_m}[h(x;\xi)]|$ and the difference in $\mathcal{V}_d(x)$ between $\hat{\mathbb{Q}}$ and $\hat{\mathbb{Q}}_m$ (e.g., $\sqrt{\operatorname{Var}_{\hat{\mathbb{Q}}}[h(x;\xi)]} - \sqrt{\operatorname{Var}_{\hat{\mathbb{Q}}_m}[h(x;\xi)]}|$ when d is χ^2 -divergence). Then we apply uniform concentration inequalities for these terms over the hypothesis class $\operatorname{Comp}(\mathcal{H})$ to show (15) holds under large m. However, we need to apply (16) carefully under finite samples. When d is χ^2 -divergence, we do not have $\sup_{\mathbb{P}:\chi^2(\mathbb{P},\hat{\mathbb{Q}})\leq\varepsilon}\mathbb{E}_{\mathbb{P}}[h(x;\xi)] \geq$ $\mathbb{E}_{\mathbb{P}}[h(x;\xi)] + \mathcal{V}_d(x)\sqrt{\varepsilon}, \forall x \in \mathcal{X}$ when $\operatorname{Var}_{\hat{\mathbb{Q}}}[h(x;\xi)]$ is small. Therefore, we split \mathcal{X} depending on the size of $\operatorname{Var}_{\hat{\mathbb{Q}}}[h(x;\xi)]$ into several regions and investigate the variability regularization effect in each region to give a tighter bound of the Monte Carlo sampling error, i.e., the left-hand side in (15).

In Appendix EC.4.2, we present Theorem EC.3 for χ^2 -divergence and Theorem EC.4 for 1-Wasserstein distance which give generalization bounds on $\mathcal{E}(x^{p-DRO_m})$, from which Theorem 4 follows. Moreover, the metric d in Theorem 4 can be extended to the p-Wasserstein distance for $p \in [1,2]$ with $\mathcal{V}_d(x)$ being the gradient norm, and the minimum required Monte Carlo size m also does not depend exponentially in D_{ξ} . This result is in Corollary EC.1 in Appendix EC.4.3.

Define $x^{\mathsf{P}-\mathsf{ERM}_m}$ as the corresponding $\mathsf{P}-\mathsf{ERM}$ solution using Monte Carlo approximation with m samples. We end this section by providing a bound on the number of samples required to ensure that $\mathcal{E}(x^{\mathsf{P}-\mathsf{ERM}_m}) \approx \mathcal{E}(x^{\mathsf{P}-\mathsf{ERM}})$.

THEOREM 5 (Generalization bounds for P-ERM with Monte Carlo errors). Suppose Assumption 1 holds for the metric d. Let \mathcal{E}_{P-ERM} denote the generalization error upper bound in Theorem 2. Then, with probability at least $1 - \delta$, $\mathcal{E}(x^{P-ERM_m}) \leq 2\mathcal{E}_{P-ERM}$ provided the Monte Carlo size m satisfies:

$$\frac{m}{MComp(\mathcal{H})\log m} \ge \max\left\{\frac{1}{Z(x^*) + \mathcal{E}_{P-ERM}}, \frac{Z(x^*) + \mathcal{E}_{P-ERM}}{\mathcal{E}_{P-ERM}^2}\right\}$$

This result utilizes arguments similar to those used to establish Theorem 4 to control the term $\sup_{x \in \mathcal{X}} |\mathbb{E}_{\hat{\mathbb{Q}}}[h(x;\xi)] - \mathbb{E}_{\hat{\mathbb{Q}}_m}[h(x;\xi)]|$. However, the analysis here is much simpler than P-DRO since one does not have to control the variability regularization term. Note that, ignoring the model misspecification error \mathcal{E}_{apx} , the required Monte Carlo sample size m is proportional to the function complexity $M\text{Comp}(\mathcal{H})$ and $n^{2\alpha}$, which does not depend on D_{ξ} exponentially.

Considering the Monte Carlo error in this section, P-DRO can be viewed as translating the statistical errors associated with non-parametric methods, entailed by the distribution dimension or function complexity, to model misspecification errors and additional computational effort associated with Monte Carlo sampling in Theorems 3 and 4. The computational cost is driven by two factors. The first is the computational cost of sampling from the parametric model $\hat{\mathbb{Q}}$, which is likely to be low since most parametric models in practice are sampling-friendly, and therefore we can allow the number of Monte Carlo samples $m \gg n$, the number of data points available from \mathbb{P}^* . The second is the computational cost in solving the corresponding DRO problem. Note that the optimization problem in P-DRO_m is the same as that in non-parametric DRO, albeit with a larger number of samples. One can leverage recently proposed procedures for large-scale DRO with the f-divergence (Levy et al. 2020, Jin et al. 2021) and Wasserstein distance (Sinha et al. 2018). We expect improvements in computing large-scale DRO will lead to more efficient methods in solving P-DRO.

5. Extensions

5.1. Extension to Distribution Shifts

We extend our P-DRO framework to the setting with distribution shifts where the testing distribution \mathbb{P}^{te} is different from the training distribution \mathbb{P}^{tr} of the data used to compute the solution \hat{x} . We are interested in the generalization error $\mathcal{E}^{te}(\hat{x}) = \mathbb{E}_{\mathbb{P}^{te}}[h(\hat{x};\xi)] - \min_{x \in \mathcal{X}} \mathbb{E}_{\mathbb{P}^{te}}[h(x;\xi)].$

ASSUMPTION 2 (Oracle estimator under distribution shifts). Assumption 1 holds when \mathbb{P}^* there is replaced by \mathbb{P}^{tr} . Besides, there exist some numerical constants $c_1, c_2 > 0$ such that:

$$d(\mathbb{P}^{te}, \hat{\mathbb{Q}}) \le c_1 d(\mathbb{P}^{te}, \mathbb{P}^{tr}) + c_2 d(\mathbb{P}^{tr}, \hat{\mathbb{Q}}).$$
(17)

The first part of Assumption 2 holds naturally since we still construct $\hat{\mathbb{Q}}$ using i.i.d. samples $\{\hat{\xi}_i\}_{i=1}^n$ from \mathbb{P}^{tr} . For the second part, when d is an IPM, the triangle inequality immediately implies (17)

with $c_1 = c_2 = 1$. When d is not an IPM, (17) may still hold when \mathbb{P}^{te} is absolutely continuous with respect to \mathbb{P}^{tr} . For example, when d is KL-divergence, we show that $c_1 = 1, c_2 = ||d\mathbb{P}^{te}/d\mathbb{P}^{tr}||_{\infty} < \infty$ in Lemma EC.9 in Appendix EC.5.

We have the following results:

COROLLARY 2 (Generalization bounds for P-DRO under distribution shifts). Suppose Assumption 2 holds, and the size $\varepsilon \geq c_1 d(\mathbb{P}^{te}, \mathbb{P}^{tr}) + c_2 \Delta(\delta, \Theta)$. Then the bounds in Theorem 1 hold when $\mathcal{E}(x^{P-DRO})$ there is replaced by $\mathcal{E}^{te}(x^{P-DRO})$.

COROLLARY 3 (Generalization bounds for P-ERM under distribution shift). Suppose Assumption 2 holds. Then the bounds in Theorem 2 hold when $\mathcal{E}(x^{P-ERM})$ there is replaced by $\mathcal{E}^{te}(x^{P-ERM})$ if one replaces $\Delta(\delta, \Theta)$ with $c_1 d(\mathbb{P}^{te}, \mathbb{P}^{tr}) + c_2 \Delta(\delta, \Theta)$.

These two results can be established using techniques similar to those used to establish Theorem 2. They show the same insights and strengths of P-DRO compared with P-ERM, but with an additional benefit under distribution shifts: The generalization error of P-ERM here suffers from the product of the distribution shift amount $d(\mathbb{P}^{tr},\mathbb{P}^{te})$ and uniform quantity over \mathcal{X} such as M and $\sup_{x\in\mathcal{X}}\mathcal{V}_d(x)$. On the other hand, the additional term in the generalization error of P-DRO involves only $d(\mathbb{P}^{tr},\mathbb{P}^{te})\mathcal{V}_d(x^*)$. For comparison, we also discuss generalization error bounds of standard nonparametric ERM and DRO under distribution shifts and highlight the additional terms they involve in Appendix EC.5.1.

5.1.1.Comparisons with Existing Approaches. We compare our bounds with those available in the literature on distribution shifts. A commonly used evaluation metric under distribution shifts is the "discrepancy metric" $\operatorname{\mathsf{disc}}_{L}(\mathcal{H};\mathbb{P}^{te},\mathbb{P}^{tr}) = \sup_{h_{1},h_{2}\in\mathcal{H}} |\mathbb{E}_{\mathbb{P}^{te}}L(h_{1},h_{2}) - \mathbb{E}_{\mathbb{P}^{tr}}L(h_{1},h_{2})|$ for a given loss function $L: \mathcal{H} \times \mathcal{H} \to \mathbb{R}$ (Mansour et al. 2009, Ben-David et al. 2010, Zhang et al. 2019). This metric depends on the hypothesis class \mathcal{H} , and one requires samples from both \mathbb{P}^{tr} and \mathbb{P}^{te} to evaluate the metric. In contrast, our bound is in terms of the metric $d(\mathbb{P}^{te},\mathbb{P}^{tr})$ that does not consider the interactions between \mathcal{H} and $\mathbb{P}^{tr}, \mathbb{P}^{te}$, which means our method could be less sensitive to large $\operatorname{Comp}(\mathcal{H})$ under distribution shifts compared to the use of the "discrepancy metric". We also do not need samples from \mathbb{P}^{te} . However, we require the knowledge of an upper bound on $d(\mathbb{P}^{te},\mathbb{P}^{tr})$. Lee and Raginsky (2018) establish a bound on the generalization error when $\hat{\mathbb{Q}}$ is the empirical distribution, and d is the p-Wasserstein distance. This approach suffers from the curse of dimensionality as is the case for standard Wasserstein-DRO approaches, and this is also apparent in the numerical results in Section 7. There are works that assume specific types of distribution shifts, e.g., group (Sagawa et al. 2020), latent covariate shifts (Duchi et al. 2020), and conditional shifts (Sahoo et al. 2022). Extending the P-DRO approach to distributional shifts with specialized structures appears to be an interesting future direction.

5.2. Extension to Contextual Optimization

We extend our model formulation to contextual optimization (Ban and Rudin 2019, Bertsimas and Kallus 2020) where $\xi \sim \mathbb{P}^*_{\xi|y}$ depends on the covariate $y \in \mathbb{R}^{D_y}$ that is observed before making the decision x. In this setting the data $\mathcal{D}_n := \{(\hat{y}_i, \hat{\xi}_i)\}_{i=1}^n$, and the contextual DRO problem (Bertsimas and Van Parys 2022, Esteban-Pérez and Morales 2022) is given by

$$\min_{x \in \mathcal{X}} \max_{d(\mathbb{P}_{\xi|y}, \hat{\mathbb{Q}}_{\xi|y}) \le \varepsilon} \mathbb{E}_{\mathbb{P}_{\xi|y}}[h(x;\xi)],$$
(18)

where $\hat{\mathbb{Q}}_{\xi|y}$ is estimated from \mathcal{D}_n and depends on y, which is chosen from a class of parametric distributions $\mathcal{P}_{\Theta,y}$. Here, we can extend the definition of distribution class \mathcal{P}_{Θ} in Section 3 to incorporate the presence of y in the distribution class. For example, extending Example 1, $\mathcal{P}_{\Theta,y} = \{\mathcal{N}(By,\Sigma)|B \in \mathbb{R}^{D_{\xi} \times D_y}\}$, and extending Example 2, $\mathcal{P}_{\Theta,y}$ is the class of all distributions of the random variable $g_{\theta}(Z, y)$ for a fixed random variable Z. Note that the size of the ambiguity set ε is fixed for all values of the covariate y.

We show how the P-DRO approach proposed in Section 3 can be generalized to contextualized DRO (18). We establish two types of generalization bounds: First is a point-wise bound that holds with high probability for all $y \in \mathcal{Y}$, and second is a bound that holds on average over the random covariate Y. We investigate both types for reasons that will be apparent as we discuss these bounds.

5.2.1. Point-wise Generalization Error Bound. Here we are interested in bounding the error:

$$\mathcal{E}_{y}(\hat{x}) = \mathbb{E}_{\mathbb{P}^{*}_{\xi|y}}[h(\hat{x};\xi)] - \min_{x \in \mathcal{X}} \mathbb{E}_{\mathbb{P}^{*}_{\xi|y}}[h(x;\xi)],$$
(19)

and make the following assumption:

ASSUMPTION 3 (Oracle conditional estimator). Let $Comp(\Theta, y)$ be the complexity of $\mathcal{P}_{\Theta,y}$, and $\mathcal{E}_{apx}(\mathbb{P}^*_{\xi|y}, \mathcal{P}_{\Theta,y})$ (abbreviated to $\mathcal{E}_{apx}(y)$) is a non-negative function such that $\mathcal{E}_{apx}(\mathbb{P}^*_{\xi|y}, \mathcal{P}_{\Theta,y}) = 0$ if $\mathbb{P}^*_{\xi|y} \in \mathcal{P}_{\Theta,y}$. Then given any $y \in \mathcal{Y}$, for all $\delta \in (0,1)$, there exists $\alpha > 0$ such that the center $\hat{Q}_{\xi|y} \in \mathcal{P}_{\Theta,y}$ of the ambiguity set satisfies

$$d(\mathbb{P}^*_{\xi|y}, \hat{\mathbb{Q}}_{\xi|y}) \le \mathcal{E}_{apx}(\mathbb{P}^*_{\xi|y}, \mathcal{P}_{\Theta,y}) + \left(\frac{Comp(\Theta, y)}{n}\right)^{\alpha} \log(1/\delta) =: \Delta(\delta, \Theta, y),$$
(20)

with probability $1 - \delta$.

Note that the oracle estimation property in (20) holds with high probability for any given fixed y. Next, we provide an example satisfying Assumption 3.

EXAMPLE 3. Suppose d is given by the 1-Wasserstein distance, the set of parametric distributions $\mathcal{P}_{\Theta,y} = \{N(f_{\theta}(y), \Sigma) | \theta \in \Theta, \Sigma \in \mathbb{S}_{++}^{D_{\xi} \times D_{\xi}}\}$ and the true distribution $\xi := f_{\theta^*}(y) + \eta$, where $f_{\theta^*}(y)$ is a deterministic function of y parametrized by the unknown θ^* , and η is independent of y with
$$\begin{split} \|\eta\|_2^2 &\leq C_\eta, \ \mathbb{E}[\eta] = 0 \ \text{and} \ \mathbb{E}[\eta\eta^\top] = \Sigma. \ \text{Then under some mild conditions (i.e., Assumption EC.1 in} \\ \text{Appendix EC.6), Assumption 3 holds for } \hat{\mathbb{Q}}_{\xi|y} &= \mathcal{N}(f_{\hat{\theta}}(y), \hat{\Sigma}) \ \forall y \in \mathcal{Y} \text{ where } \hat{\theta} \in \arg\min_{\theta \in \Theta} \sum_{i=1}^n \|\hat{\xi}_i - f_{\theta}(\hat{y}_i)\|_2^2, \ \text{and} \ \hat{\Sigma} &= \frac{1}{n} \sum_{i=1}^n (\hat{\xi}_i - f_{\hat{\theta}}(\hat{y}_i)) (\hat{\xi}_i - f_{\hat{\theta}}(\hat{y}_i))^\top \text{ with } \alpha = \frac{1}{2}, \ \mathcal{E}_{apx}(y) = W_1(\mathbb{P}^*_{\xi|y}, \mathcal{N}(\mathbb{E}[\xi|y], \Sigma)) \text{ and} \\ \text{Comp}(\Theta, y) &= O(\text{Comp}(\mathcal{F}) \lor \text{Tr}(\Sigma) \max\{C_\eta^2, D_\xi\}) \text{ where } \text{Comp}(\mathcal{F}) \text{ is the function complexity of} \\ \mathcal{F}(:=\{f_\theta(\cdot): \theta \in \Theta\}). \end{split}$$

The following result extends our guarantees for P-DRO and P-ERM in Section 3 to contextual optimization.

COROLLARY 4 (Generalization bounds for contextual P-DRO and P-ERM). Suppose

Assumption 3 holds and the size $\varepsilon \geq \sup_{y} \Delta(\delta, \Theta, y)$. Then for any given $y \in \mathcal{Y}$, with probability at least $1 - \delta$, the bounds in Theorem 1 hold when $\mathcal{E}(x^{P-DRO})$ there are replaced by $\mathcal{E}_{y}(x^{P-DRO})$. And the bounds in Theorem 2 hold when $\mathcal{E}(x^{P-ERM})$ there is replaced by $\mathcal{E}_{y}(x^{P-ERM})$ if one replaces $\Delta(\delta, \Theta)$ with $\Delta(\delta, \Theta, y)$.

This result follows a similar argument as the non-contextual case by using Assumption 3 that exerts a high-probability condition on $\mathcal{E}_y(\hat{x})$ for any $y \in \mathcal{Y}$, and the strengths of P-DRO and comparisons with P-ERM presented previously all carry over to this contextual case. However, Assumption 3 is arguably overly strong, as the covariate Y is random and it could be difficult to ensure the high-probability condition holds for every single $y \in \mathcal{Y}$ and the satisfying ε in Corollary 4 can be overly large since the term $\text{Comp}(\Theta, y)$ in $\Delta(\delta, \Theta, y)$ can be extremely large under some y, as we will see in Example 4. This motivates us to consider the average generalization error presented in the next subsection.

5.2.2. Average Generalization Error Bound. The *average* generalization error $\mathcal{E}_{\mathcal{Y}}(\hat{x})$ of a contextual decision $\hat{x}(y)$ is defined as

$$\mathcal{E}_{\mathcal{Y}}(\hat{x}) := \mathbb{E}_{\mathcal{D}_n} \mathbb{E}_y \left(\mathbb{E}_{\mathbb{P}^*_{\xi|y}}[h(\hat{x}(y);\xi)] - \mathbb{E}_{\mathbb{P}^*_{\xi|y}}[h(x^*(y);\xi)] \right),$$
(21)

where the first expectation is over the random dataset \mathcal{D}_n , the second expectation is over the covariate distribution, and $x^*(y) \in \arg\min_{x \in \mathcal{X}} \mathbb{E}_{\mathbb{P}^*_{\xi|y}}[h(x;\xi)]$. This average generalization error $\mathcal{E}_{\mathcal{Y}}(\hat{x})$ is the same as the average regret introduced in Hu et al. (2022).

Comparing (21) with the point-wise generalization error in (19), the difference is that we involve the expectation over the dataset \mathcal{D}_n and the new covariate distribution Y. The two expectations in (21) represent two sources of uncertainty: uncertainty in the historical data \mathcal{D}_n , and uncertainty in the value of the covariate Y. In order to balance these two sources of uncertainty, we assume that we have access to an oracle that satisfies the following assumption. ASSUMPTION 4 (Average performance of oracle conditional estimator). Denote $\hat{d} := \sup_{y \in \mathcal{Y}} \mathcal{E}_{apx}(y) + (\mathbb{E}_y[Comp(\Theta, y)]/n)^{\alpha}$ with $\mathcal{E}_{apx}(y)$ and $Comp(\Theta, y)$ defined in Assumption 3. Suppose the estimator $\hat{\mathbb{Q}}_{\xi|y}$ satisfies

$$\mathbb{P}\left(d(\mathbb{P}^*_{\xi|y}, \hat{\mathbb{Q}}_{\xi|y}) - \hat{d} \ge t\right) \le c_1 \exp(-c_2 a_n t^2),\tag{22}$$

for some $c_1, c_2 \ge 0$, and all $t \ge 0$, a_n with n being the sample size, is an increasing deterministic sequence such that $a_n \to \infty$ as $n \to \infty$.

Next, we show an example of a setting where (22) holds.

EXAMPLE 4. Suppose d is given by 1-Wasserstein distance and the parametric class $\mathcal{P}_{\Theta,y} = \{N(By,\Sigma)|B \in \mathbb{R}^{D_{\xi} \times D_{y}}\}$ with known Σ . Then for a general conditional distribution $\mathbb{P}_{\xi|y}^{*}$ (not necessarily $\mathbb{E}[\xi|y] = By, \forall y$), if Assumption EC.2 in Appendix EC.6 holds, and $\hat{\mathbb{Q}}_{\xi|y} := N(\hat{B}y, \Sigma)$ for some fixed Σ and $\hat{B} \in \mathbb{R}^{D_{\xi} \times D_{y}}$ where $\hat{B} = \arg\min_{B} \sum_{i=1}^{n} \|\hat{\xi}_{i} - B\hat{y}_{i}\|_{2}^{2}$, then:

- Assumption 3 holds with $\mathcal{E}_{apx}(y) = W_1(\mathbb{P}^*_{\xi|y}, \mathcal{N}(B^*y, \Sigma)), \quad \alpha = \frac{1}{2}, \quad \operatorname{Comp}(\Theta, y) = O(D_{\xi}D_y||y||_{\Sigma_y^{-1}}), \text{ where } \Sigma_y = \mathbb{E}[yy^\top], \text{ and } B^* = \arg\min_B \mathbb{E}_{(\xi,y)}[||\xi By||^2].$
- Assumption 4 holds with $a_n = n$, $\alpha = \frac{1}{2}$, $\operatorname{Comp}(\Theta) = O\left(\frac{D_{\xi}D_y}{\lambda_{\min}(\Sigma_y)}\right)$;

To derive Example 4, we observe $W_1(\mathbb{P}^*_{\xi|y}, \hat{\mathbb{Q}}_{\xi|y}) \leq W_1(\mathbb{P}^*_{\xi|y}, \mathcal{N}(B^*y, \Sigma)) + \|\hat{B} - B^*\|_{\Sigma_y} \|y\|_{\Sigma_y^{-1}}$ and apply standard concentration results under misspecified linear models (note that here we do not assume $\mathbb{E}[\xi|y] = By$) from Hsu et al. (2012).

In Example 4, when the observed $\|y\|_{\Sigma_y^{-1}}$ is small, $\operatorname{Comp}(\Theta, y)$ and $\Delta(\delta, \Theta, y)$ in (20) would be small. For these instances of y, choosing a small $\varepsilon \geq \Delta(\delta, \Theta, y)$ would lead to a generalization error bound $\mathcal{E}_y(x^{p-\mathsf{DRO}}) \leq 2\mathcal{V}_d(x^*(y))\varepsilon$ with probability at least $1-\delta$. In contrast, Corollary 4 demonstrates that for any y, if $\varepsilon \geq \sup_{y \in \mathcal{Y}} \Delta(\delta, \Theta, y)$, then $\mathcal{E}_y(x^{p-\mathsf{DRO}}) \leq 2\mathcal{V}_d(x^*(y))\varepsilon$ with probability at least $1-\delta$. Comparing these deductions hints that the generalization error bound in Corollary 4 could be overly pessimistic in the choice of ε because we can attain that bound for some $y \in \mathcal{Y}$ with small $\|y\|_{\Sigma^{-1}}$ by using a possibly much smaller ε , e.g., when $\Delta(\delta, \Theta, y) \leq \varepsilon \ll \sup_{y \in \mathcal{Y}} \Delta(\delta, \Theta, y)$. The average generalization error and (22) are proposed to reduce this pessimism.

THEOREM 6 (Average generalization error bounds for contextual P-DRO and P-ERM).

Suppose Assumption 4 holds and d is an IPM. Letting the ambiguity size $\varepsilon \geq \hat{d}$, the average generalization error of the P-DRO solution $\hat{x}^{P-DRO}(y)$ and P-ERM solution $\hat{x}^{P-ERM}(y)$ satisfy

$$\mathcal{E}_{\mathcal{Y}}[\hat{x}^{P-DR0}(y))] \leq 2\varepsilon \mathbb{E}_{y}[\mathcal{V}_{d}(x^{*}(y))] + Mc_{1} \exp\left(-c_{2}a_{n}(\varepsilon - \hat{d})^{2}\right) \left(\varepsilon + \frac{1}{\sqrt{c_{2}a_{n}}}\right),$$

$$\mathcal{E}_{\mathcal{Y}}[\hat{x}^{P-ERM}(y)] \leq 2M\left(\hat{d} + \frac{c_{1}}{\sqrt{c_{2}a_{n}}}\right),$$
(23)

where $M := \sup_{x \in \mathcal{X}} \mathcal{V}_d(x)$.

Compared with Corollary 4, the choice of ε in Theorem 6 only needs to be larger than $\mathbb{E}_{y}[\operatorname{Comp}(\Theta, y)]$ instead of $\sup_{y}\operatorname{Comp}(\Theta, y)$ in terms of the dependence of $\operatorname{Comp}(\Theta, y)$, which reduces pessimism with a potentially much smaller ε . Theorem 6 reveals that the average generalization error of P-DRO and P-ERM both depend on the uniform term M. However, the second term of P-DRO in (23) involving M only occurs when $\mathbb{P}^*_{\xi|y}$ is not in the ambiguity set, thus bearing the exponentially decaying factor $\exp(-c_2a_n(\varepsilon - \hat{d})^2)$. If we plug in the expression of \hat{d} in Assumption 4 into (23), $M \cdot \mathcal{E}_{apx}$ appears in the generalization bound of P-ERM, while a lighter dependence of \mathcal{E}_{apx} occurs in P-DRO where $\mathbb{E}[\mathcal{V}_d(x^*(y))] \cdot \mathcal{E}_{apx}$ appears in the first term of P-DRO in (23) and $M \cdot \mathcal{E}_{apx}$ appears in the second term of P-DRO in (23) and $M \cdot \mathcal{E}_{apx}$ appears in the second term of P-DRO in (23) and $M \cdot \mathcal{E}_{apx}$ appears in the second term of P-DRO in (23) and $M \cdot \mathcal{E}_{apx}$ appears in the second term of P-DRO in (23) and $M \cdot \mathcal{E}_{apx}$ appears in the second term of P-DRO in (23) but multiplying with a term decaying to zero exponentially with a_n . Therefore, P-DRO advantageously alleviates the effects of model misspecification error, an insight in line with the non-context case shown in Table 1.

Theorem 6 is established in the following steps. In P-ERM, we first show $\mathcal{E}_{\mathcal{Y}}(\hat{x}) \leq 2M\mathbb{E}_{\mathcal{D}_n}\mathbb{E}_y[d(\mathbb{P}^*_{\xi|y}, \hat{\mathbb{Q}}_{\xi|y})]$ following the same way as in Theorem 2 and then apply Assumption 4. In P-DRO, we consider the event set $\mathcal{A}_1 = \{(\mathcal{D}_n, y) : d(\mathbb{P}^*_{\xi|y}, \hat{\mathbb{Q}}_{\xi|y}) \leq \varepsilon\}$ and its complement. In $\mathcal{A}_1, \mathbb{P}^*_{\xi|y}$ is contained in the ambiguity set, and we can apply the same analysis as in Theorem 1 to obtain the first term in the generalization error bound in (23). In the complement event \mathcal{A}_1^c , we bound the generalization error term by

$$\mathbb{E}_{\mathbb{P}^*_{\xi|y}}[h(\hat{x}(y);\xi)] - \mathbb{E}_{\mathbb{P}^*_{\xi|y}}[h(x^*(y);\xi)] \le Md(\mathbb{P}^*_{\xi|y}, \hat{\mathbb{Q}}_{\xi|y}) + 2\varepsilon \mathcal{V}_d(x^*(y)).$$

Then we can apply Assumption 4 to obtain the corresponding error bound.

5.2.3. **Comparison with Existing Literature.** We compare the generalization error bounds in Corollary 4 and Theorem 6 with the existing contextual optimization literature. The model (18) estimates $\hat{\mathbb{Q}}_{\xi|y}$ and then solves the optimization problem. To our best knowledge, $\hat{\mathbb{Q}}_{\xi|y}$ in the existing contextual DRO literature is obtained from the empirical joint distribution between the covariate y and the response variable ξ through so-called probability trimming (Esteban-Pérez and Morales 2022, Nguyen et al. 2021) or estimated using other non-parametric approaches that model the conditional distribution or the noise (Bertsimas and Van Parys 2022, Wang et al. 2021, Kannan et al. 2020). The generalization error of a non-parametric estimator is at least $O(n^{-1/D_{\xi}})$ or $O(n^{-1/(D_{\xi}+D_y)})$, and therefore, these approaches are not statistically tractable when the distributional dimension is large. In this case, P-DRO mitigates the exponential dependence on the dimension of the random variable and pays a controllable price of model misspecification in (23). On the other hand, in end-to-end learning approaches without estimating $\mathbb{Q}_{\xi|y}$ (El Balghiti et al. 2019, Hu et al. 2022), their generalization errors still involve the term $\text{Comp}(\mathcal{H})$. The bounds for P-DRO in Corollary 4 and Theorem 6 mitigate this complexity through parametrizing the distribution and robustification without requiring uniform bounds over the function class.

6. Discussion of Results

We close our theoretical study with several lines of discussion to highlight our strengths, trade-offs, and positioning relative to existing works.

Comparison with Other Related Works. Despite the popularity of parametric models in statistics and machine learning, such models have not been employed in the DRO literature until recently. Shapiro et al. (2021) formulate and derive asymptotic results similar to variability regularization for the so-called Bayesian risk optimization under parametric uncertainty. Michel et al. (2021, 2022) propose ambiguity sets that only contain parametric distributions, but do not provide generalization guarantee when the parametric distribution class is misspecified. Besides, they evaluate model performances via some robust loss instead of the generalization error that we investigate. Relative to these works, we focus on the generalization error defined as the excess risk over the oracle solution. We also provide finite-sample theoretical guarantees and demonstrate their potential benefits under problem instances with small $\text{Comp}(\Theta)$ and large $\text{Comp}(\mathcal{H})$. Moreover, our framework accommodates most of the commonly used distance metrics including the Wasserstein distance and f-divergence. Finally, Lam and Li (2020) study the required Monte Carlo size to approximate DRO centered at a parametric distribution, but they consider chance-constrained problems that are very different from our current focus.

Model Selection on Parametric Models. Note that the success of the P-DRO framework hinges on the availability of a parametric model with low \mathcal{E}_{apx} . There is a rich literature on choosing good parametric models including information-based model selection (Anderson and Burnham 2004) and decision-driven parameter calibration (Ban et al. 2018). We do not propose new methods for parametric model selection; rather, we leverage this existing literature. More precisely, one of our major contributions is to propose P-DRO to transform the P-ERM solution obtained from directly using these parametric models into consistently better solutions by adding robustness.

Generalization Error Trade-Off Compared to Existing Methods. We discuss several implications of P-DRO regarding generalization. In Figure 1 we plot the generalization errors of ERM and DRO centered at the empirical distribution (which we call NP-ERM and NP-DRO respectively), and P-ERM and P-DRO, as functions of the sample size n, with and without distribution shifts when $\text{Comp}(\mathcal{H}) \gg$ $\text{Comp}(\Theta)$. We see that when the sample size is not too large, i.e. $n \leq n^*$, the generalization error of P-DRO is lower than the other competing methods. In addition, under distribution shifts, both NP-ERM and P-ERM are further negatively impacted by the amplification of the effect of function class complexity. In general, the threshold sample size n^* increases with $\text{Comp}(\mathcal{H})$ while decreases with $\text{Comp}(\Theta)$ and \mathcal{E}_{apx} , in which case P-DRO is more effective than existing approaches under a relatively larger sample size. That being said, in the limit $n \to \infty$, the error of non-parametric approaches converges to 0, while the error of P-DRO is lower bounded by \mathcal{E}_{apx} . Besides, P-DRO is not likely to be very competitive when $\operatorname{Comp}(\mathcal{H}) \approx \operatorname{Comp}(\Theta)$, and when the parametric class \mathcal{P}_{Θ} provides a poor approximation for \mathbb{P}^* , i.e. \mathcal{E}_{apx} is large.

Overall, when the true distribution is "simple" in that we have a good parametric class to represent the uncertainty, but the objective function is complex, then P-DRO yields better performance than existing approaches. Otherwise, it would be better to deploy other non-parametric approaches. In practice, this trade-off to decide whether to employ P-DRO can be made through cross-validation.

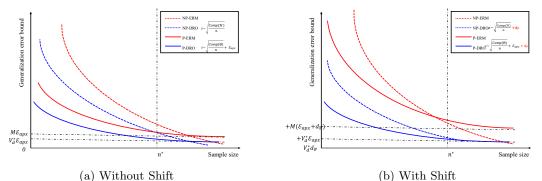


Figure 1 Generalization error as a function of sample size n for the setting where $\text{Comp}(\mathcal{H}) \gg \text{Comp}(\Theta)$ and $d_{\mathbb{P}} = d(\mathbb{P}^{tr}, \mathbb{P}^{te}), V_d^* = \mathcal{V}_d(x^*)$. The threshold sample size n^* increases with $\text{Comp}(\mathcal{H})$ and decreases with $\text{Comp}(\Theta)$ and \mathcal{E}_{apx} .

Generalization via Regularized ERM. Besides DRO, regularized ERM approaches with better generalization error bounds than standard ERM have been investigated, ranging from ℓ_1 regularization (Koltchinskii 2011, Bartlett et al. 2012) to generalized moment penalization (Foster and Syrgkanis 2019) including variance regularization (Maurer and Pontil 2009, Xu and Zeevi 2020). Some of these regularization approaches are equivalent to DRO (Shafieezadeh-Abadeh et al. 2019, Duchi and Namkoong 2019, Gao et al. 2022). Note that we may attain a faster generalization error rate with $\alpha = 1$ in (5) under suitable curvature or margin conditions between \mathcal{H} and \mathbb{P}^* for the obtained solution (Liang et al. 2015, Zhivotovskiy and Hanneke 2018). However, in general, we cannot remove the dependence of Comp(\mathcal{H}) on B with $\alpha = \frac{1}{2}$ in (5). To see this, nearly all of the existing regularized ERM approaches build on the argument of uniform convergence in the hypothesis class. That is, with probability $1 - \delta$,

$$\mathbb{E}_{\mathbb{P}^*}[h(x;\xi)] \le \mathbb{E}_{\hat{\mathbb{P}}_n}[h(x;\xi)] + \sqrt{\frac{\operatorname{Comp}(\mathcal{H}_r)\log n + \log(1/\delta)}{n}} \hat{V}(x), \forall x \in \mathcal{X}_r.$$
(24)

for some problem-dependent measure $\hat{V}(x)$, e.g., $\hat{V}(x) = \sqrt{\operatorname{Var}_{\hat{\mathbb{P}}_n}[h(x;\xi)]}$. Here \mathcal{X}_r is a subset of \mathcal{X} built on some localized arguments, for example localized Rademacher Complexity with the form $\mathcal{X}_r = \{x \in \mathcal{X} : \hat{V}(x) \leq r\}$ (Bartlett et al. 2005) and $\mathcal{H}_r = \{h(x;\cdot) | x \in \mathcal{X}_r\}$. Then a regularized ERM formulation with $\hat{Z}(x) := \mathbb{E}_{\hat{\mathbb{P}}_n}[h(x;\xi)] + \lambda \hat{V}(x)$ (for some $\lambda > 0$) can achieve a generalization

error bound with $O\left(\hat{V}(x^*)\sqrt{\frac{\operatorname{Comp}(\mathcal{H}_r)}{n}}\right)$ following (24). Although this bound is better than the standard ERM bound since it replaces the uniform term M by $\hat{V}(x^*)$ from the problem-dependent regularization, the complexity term involving \mathcal{H} or a refined \mathcal{H}_r cannot be removed. This is because the key to the generalization error in these methods still involves a uniform convergence argument to bound $\sup_{x \in \mathcal{X}_r} |\mathbb{E}_{\mathbb{P}^*}[h(x;\xi)] - \mathbb{E}_{\hat{\mathbb{P}}_n}[h(x;\xi)]|$, as demonstrated in, e.g., Xu and Zeevi (2020). Thus in practice, similar to DRO using the regularization perspective, regularized ERM approaches may not yield good performance when the hypothesis class complexity is high.

In contrast, the crux of our argument relies on the distribution coverage perspective that with probability $1 - \delta$,

$$\mathbb{E}_{\mathbb{P}^*}[h(x;\xi)] \le \sup_{d(\mathbb{P},\hat{\mathbb{Q}}) \le \varepsilon} \mathbb{E}_{\mathbb{P}}[h(x;\xi)], \forall x \in \mathcal{X}.$$
(25)

Here, (25) holds regardless of the complexity of \mathcal{H} as long as $d(\mathbb{P}^*, \hat{\mathbb{Q}}) \leq \varepsilon$. The choice of ε is also independent of $\operatorname{Comp}(\mathcal{H})$, leveraging Assumption 1. This avoids the uniform concentration argument applied to all $x \in \mathcal{X}_r$ in (24) and leads to better performance bounds of P-DRO when $\operatorname{Comp}(\mathcal{H})$ is large.

Minimax versus Instance-Dependent Rate. The hypothesis class complexity $\text{Comp}(\mathcal{H})$ cannot be improved in the minimax sense. More formally, it is known from the machine learning literature (e.g., Chapter 19 in Wainwright (2019) and Section 5.5 in Boucheron et al. (2005)) that for any solution \hat{x} which is a function of the data \mathcal{D}_n and a *large* class of distributions \mathcal{P} , we have

$$\lim \inf_{n \to \infty} \inf_{\hat{x}} \sup_{\mathbb{P} \in \mathcal{P}} \sqrt{n} \mathbb{E}_{\mathcal{D}_n} \left(\mathbb{E}_{\mathbb{P}}[h(\hat{x};\xi)] - \mathbb{E}_{\mathbb{P}}[h(x^*;\xi)] \right) = \sqrt{\operatorname{Comp}(\mathcal{H})}.$$
(26)

This means that $\operatorname{Comp}(\Theta)$ controls the minimax error decay when the data-driven solution \hat{x} is only a function of the data \mathcal{D}_n and $h(x; \cdot)$. However, this rate is based on a large class of \mathcal{P} , which can be too conservative and does not take into account the information of \mathbb{P}^* in real-world instances. Therefore, this minimax rate does not contradict our results that $\operatorname{Comp}(\mathcal{H})$ can be improved to a smaller term $\operatorname{Comp}(\Theta)$ in some cases (e.g., when $\mathcal{E}_{apx} \approx 0$), and in fact, improving $\operatorname{Comp}(\mathcal{H})$ is exactly the motivation for our proposed P-DRO.

On one hand, our results can be seen as an instance-dependent generalization error with a smaller distribution class \mathcal{P} . For example, with $\mathcal{P} = \mathcal{P}_{\Theta}$ in Assumption 1, we attain the rate $O(\sqrt{\text{Comp}(\Theta)/n})$ for $\hat{x}^{\text{P-DRO}}$ in Theorem 1, which can be much smaller than the minimax lower bound $O(\sqrt{\text{Comp}(\mathcal{H})/n})$ in (26). On the other hand, the oracle estimator and associated parametric class in Assumptions 1, 3 and 4 reflect the decision makers' belief regarding the distribution, and our data-driven solution \hat{x} is a function of the data \mathcal{D}_n , $h(x; \cdot)$ and \mathcal{P}_{Θ} which could lead to better results under good \mathcal{P}_{Θ} .

Asymptotic Comparisons. While we have demonstrated the strengths of P-DRO against classical ERM and DRO under finite sample, in the large-sample regime it is known that ERM is optimal (Lam 2021), and the generalization error of non-parametric DRO for a proper choice of ε_n is $O_p(1/\sqrt{n})$ (Blanchet et al. 2019, Duchi et al. 2021). Our P-DRO does not beat these latter methods asymptotically as the sample size grows large, which is also indicated from Figure 1. This is because under large sample, the true distribution \mathbb{P}^* can be learned well from data, and there is no need to parametrize distributions. Nonetheless, the situation can be very different when the sample size is small as we have shown.

7. Numerical Studies

We compare the performances of both the non-contextual and contextual versions of P-DRO with non-parametric ERM (NP-ERM) and non-parametric DRO (NP-DRO), on synthetic and real-world datasets. We set the ambiguity size ε through cross-validation in DRO methods, and the Monte Carlo size m = 50n (unless noted otherwise).

7.1. Synthetic Example

We consider the problem of minimizing the following objective:

$$h_{\gamma}(x;\xi) = \left(\mu - \xi^{\top} x\right)_{+}^{\gamma} := \left|\min\{0,\xi^{\top} x - \mu\}\right|^{\gamma},\tag{27}$$

where $\gamma > 0$, ξ denotes the random asset return, μ is a specified deterministic target return and the vector x denotes the allocation weights. The feasible set $\mathcal{X} = \{\sum_i x_i = 1, x_i \ge -\tau\}$ with $\tau > 0$. The objective $h_{\gamma}(x;\xi)$ is called the downside risk when $\gamma = 2$ (Sortino et al. 2001). Here Comp(\mathcal{H}) grows with τ and γ , and is provably large. We vary $\tau \in \{2, 10\}$ and $\gamma \in \{1, 2, 4\}$, and define the parametric family of distributions

$$\mathcal{P}_{\Theta} = \left\{ \mathbb{P} : \xi = (\xi_1, \dots, \xi_{D_{\xi}}), \xi_i \sim 2r \times \text{Beta}(\eta_i, 2) - r, \eta_i \in [1.5, 3], \forall i \right\},$$
(28)

for a given fixed constants r with unknown η . We use χ^2 -divergence as the DRO metric here.

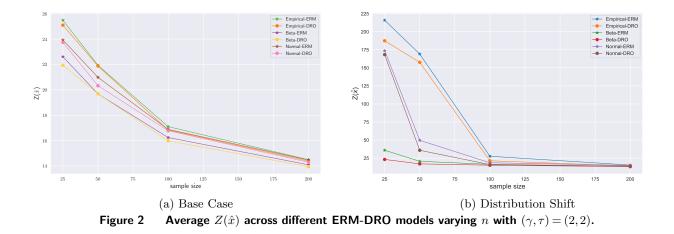
Assumption 1 holds for $\hat{\mathbb{Q}}$ when $\mathbb{P}^* \in \mathcal{P}_{\Theta}$ and η in (28) is estimated using the moment method with $\operatorname{Comp}(\Theta) = O(D_{\xi})$ and $\operatorname{Comp}(\mathcal{H}) = O(D_{\xi}^{\gamma})$ when n is large, and $\alpha = 1, \mathcal{E}_{apx} = 0$ in (11) (we provide more details in Appendix EC.7.1.1). In addition, $M = \sup_{x \in \mathcal{X}} \|h(x; \cdot)\|_{\infty} \leq (D_{\xi}\tau r + \mu)^{\gamma}$ and $M^* = \sqrt{\operatorname{Var}_{\mathbb{P}^*}[h(x^*; \cdot)]} \leq \|h(x^*; \cdot)\|_{\infty} \leq (r\|x^*\|_1 + \tau)^{\gamma}$. Generalization error bounds for the competing methods are presented in Table 2.

In Figure 2 (a), the plots marked "Empirical-*" correspond to using $\hat{\mathbb{Q}} = \hat{\mathbb{P}}_n$, the ones marked "Beta-*" correspond to $\hat{\mathbb{Q}}$ fit using the Beta family defined in (28), and the plots marked "Normal-*" correspond to fitting a multivariate Gaussian model to ξ . Since $\text{Comp}(\mathcal{H}) \gg \text{Comp}(\Theta)$ when

Table 2Generalization error bounds for portfolio selection on synthetic data where P-ERM and P-DRO are fitted
using the Beta-family in (28).

	-		•	
Method	NP-ERM	P-ERM	NP-DRO	P-DRO
$\mathcal{E}(\hat{x})$	$M\sqrt{\frac{(D_{\xi}+\gamma)^{\gamma}\log M}{n}}$	$M\sqrt{\frac{D_{\xi}}{n}}$	$M^*\sqrt{\frac{(D_{\xi}+\gamma)^{\gamma}\log M}{n}}$	$M^*\sqrt{\frac{D_{\xi}}{n}}$

 γ is large for this example from the comparison in Table 2 and Appendix EC.7.1.1, we expect and do see that parametric models outperform their non-parametric counterparts. Although P-DRO statistically outperforms P-ERM for all sample sizes, the absolute margins between P-DRO and P-ERM are not obvious under large sample sizes. In Figure 2 (b), we plot the results when distribution shifts occur. Here we find that P-DRO significantly outperforms all other models. We present results for other values of (γ, τ) in Appendix EC.7.1, which show that the performance gain of P-DRO grows with (γ, τ) .



7.2. Synthetic Example Extension: Contextual Optimization

We report the results of our numerical experiments with contextual DRO on synthetic data. We consider objective (27) with $\gamma = 2$ and $\tau = 10$. However, the return distribution is now given by an exogenous variable y:

$$\xi|y := By + g(y) + u,$$

where $B \in \mathbb{R}^{D_{\xi} \times D_{y}}$, and each element b_{ij} of the matrix B is drawn i.i.d. U(-0.5, 0.5) in the high signal-to-noise-ratio (SNR) case, and i.i.d. U(-0.1, 0.1) in the low SNR case, u is a noise term independent of the covariate y, and $g(y) = 2\sin(||y||_{2})$. We parametrize the distribution by $\xi|y = By + u$ with normal noise u, and the term g(y) represents a deterministic misspecification of the distribution depending on the covariate y. We use the Fama-French 3-factor model (Fama and French 2023) for the covariate y and set the DRO metric $d = \chi^{2}$ -divergence.

the best in the considered setting.										
-	-	-	ERM				DRO			
n	snr	$_{\rm mis}$	kernel	noncontext-p	residual	$\operatorname{context-p}$	kernel	noncontext-p	residual	$\operatorname{context-p}$
50	high	No	2490.6	34037.5	116.3	611.2	456.3	22060.1	36.2	27.4
			365.1	7027.0	50.8	309.1	63.2	3948.0	14.7	12.8
50	high	Yes	2502.6	21907.4	122.1	450.4	936.7	12961.8	41.8	20.4
			373.1	2308.7	52.4	264.5	108.2	1980.9	19.1	7.7
50	low	No	1194.1	8552.4	1544.1	1309.5	394.1	2726.7	318.5	152.7
			165.4	2358.7	254.5	257.9	66.7	863.2	101.2	28.4
50	low	Yes	1671.2	13437.1	2313.5	6656.4	614.2	4513.7	1067.6	543.4
			212.7	1531.5	312.3	1235.5	79.4	600.9	186.1	101.9
100	high	No	1597.5	17012.8	62.4	108.4	462.9	5813.7	1.6	2.0
			221.8	5311.1	52.1	93.8	59.0	1314.0	1.2	1.3
100	high	Yes	1605.1	10231.8	63.6	68.7	493.8	4375.0	37.0	0.5
			228.2	1889.2	52.7	51.7	78.1	788.0	33.0	0.5
100	low	No	1194.1	8552.4	1544.1	1309.5	394.1	2726.7	318.5	152.7
			165.4	2358.7	254.5	257.9	66.7	863.2	101.2	28.4
100	low	Yes	1196.8	4105.6	1547.3	1750.7	527.1	1385.8	773.6	147.5
			164.8	640.5	252.1	359.1	50.0	172.4	156.3	32.6

Table 3 Comparison of avg *h* under different models in each subcase, the first line representing average performance, and the second line standard deviation. Boldfaced values mean that the corresponding approach is the best in the considered setting

Results of our numerical experiments are summarized in Table 3. In this table, "noncontextp" denotes results for the Normal-* models used in Section 7.1 that ignore the covariates, the columns labeled "kernel-*" correspond to $\hat{\mathbb{Q}}_{\xi|y}$ by the Nadaraya-Watson non-parametric estimator (see Bertsimas and Van Parys 2022), the columns labeled "residual-p" correspond to $\mathbb{Q}_{\xi|y}$ by the empirical residual estimator (see Kannan et al. 2020), and the columns labeled "context-p" correspond to $\hat{\mathbb{Q}}_{\xi|y} = N(\hat{B}y, \hat{\Sigma})$, where $\hat{B} \in \arg\min_{B \in \mathbb{R}^{Dy \times D_{\xi}}} \sum_{i=1}^{n} \|\hat{\xi}_{i} - B\hat{y}_{i}\|_{2}^{2}$ and $\hat{\Sigma} = \frac{1}{n} \sum_{i=1}^{n} (\hat{\xi} - B\hat{y}_{i})\|_{2}^{2}$ $\hat{B}\hat{y}_i)(\hat{\xi}-\hat{B}\hat{y}_i)^{\top}$. For each DRO model, we consider the same tuning procedure for the ambiguity size as in Section 7.1. We show the result for the average cost function value for each model across 50 independent runs (each with a different random seed) and varying the sample size n, high/low SNR, and including/excluding the misspecified term g(y). We find that for all scenarios, except one, context-p DRO model has the best performance. Notably, the robustness in the context-p DRO model helps mitigate the effects of model misspecification error in the regression and this leads to a significantly improved performance over the context-p ERM model. When the number of samples is limited, the context-p DRO model outperforms the residual-DRO and kernel-DRO models which are non-parametric, in line with our theoretical implications. The results of this set of numerical experiments clearly illustrate the power of contextual P-DRO.

7.3. Real Data I: Portfolio Optimization

We report the results of our numerical experiment with portfolio allocation on real data. We continue to use objective (27) with $\gamma = 2$ and $\tau \in \{2, 10\}$. We use the Fama-French data (Fama and French 2023) with $D_{\xi} \in \{6, 10, 25, 30\}$. Note that the asset returns are neither stationary nor

Table 4 Performances of different models for the portfolio allocation problem with $\tau = 2$. The quantity in the bracket is the the empirical cost \hat{h} for $\tau = 10$ as a multiple of the cost for $\tau = 2$. Here ⁺ means the DRO model outperforms the ERM counterpart, and ^{*} means P-DRO outperforms NP-DRO up to statistical significance of *p*-value < 0.001. Boldfaced values mean that the corresponding approach is the best in the considered setting.

	emp	empirical		Beta	Normal	
dataset / method	ERM	DRO	ERM	DRO	ERM	DRO
10-Industry	36.26(1.00)	$33.35 (1.00)^+$	31.27(1.00)	30.64(1.00)	35.4 (1.00)	$31.88 (1.00)^+$
6-FF	28.91(1.02)	27.98(1.01)	35.93(1.00)	35.81(1.00)	28.75(1.01)	27.93 (1.00)
30-Industry	210.07 (9.97)			$34.33 (1.00)^*$		
25-FF	60.86 (2.90)	$53.39(2.94)^+$	37.62 (1.00)	36.94 (1.00)*	48.58 (1.11)	$37.41 \ (1.04)^{+*}$

generated from some simple parametric families. Therefore, any approach would face the problem of distribution shift and model misspecification. We compare P-DRO against benchmarks using the "rolling-sample" approach to estimate the cost $\hat{h} = \frac{1}{N} \sum_{i=1}^{N} (\mu - \hat{r}_i)_+^2$ with N out-of-sample returns $\{\hat{r}_i\}_{i=1}^n$. We still fit parametric models with Beta and Normal distributions. We provide more details on our setup in Appendix EC.7.2.

The results summarized in Table 4 show that the parametric models (Beta, Normal) outperform the non-parametric methods, especially when D_{ξ} is large. The performances of NP-DRO / NP-ERM are very sensitive to the choice of τ , and are significantly dominated by parametric approaches in this regime. P-DRO can reduce the problem of misspecification from P-ERM. We find that the Beta parametric models generate generally better decisions compared to the Normal parametric models.

7.4. Real Data II: Regression on LDW Data

We report the result of using P-DRO on a regression problem. We work with the PSID data set (Dehejia and Wahba 1999) that contains 8 features and n = 2490 samples, and the goal is to predict the household earning using these features. The DRO problem in this setting is given by

$$\min_{h \in \mathcal{H}} \max_{d(\mathbb{P}, \hat{\mathbb{Q}}) \le \varepsilon} \mathbb{E}_{(x, y) \sim \mathbb{P}}[\ell_2(y; h(x))],$$
(29)

where \mathcal{H} is the set of all quadratic polynomials in x and ℓ_2 is the squared loss. For DRO models, we choose the distance metric d to be 2-Wasserstein distance with the definition deferred to Definition EC.3 in Appendix EC.4.3. We set \mathcal{P}_{Θ} as the mixture of jointly Gaussian distributions (x, y), where each component of the Gaussian mixture model represents individuals with one possible choice from a list of binary categories (black, Hispanic, married and nondegree) in x and there are 16 components in all. For example, married white Hispanic individuals with degrees and unmarried white Hispanic individuals without degrees are two components. Further details on our setup can be found in Appendix EC.7.3. In this case, $\text{Comp}(\Theta) = O(D_{\xi}^2)$ and $\text{Comp}(\mathcal{H}) = O(D_{\xi}^4)$. We report out-of-sample R^2 (note that under the squared loss, $Z(\hat{x}) = K(1 - R^2)$ for some K > 0) for different methods averaged over 50 independent runs, each run with a random train-test-split using a different random seed, for each training sample size. Figure 3 (a) shows that ERM models are dominated by DRO models, especially when the sample size is not too large. Moreover, the performance of P-DRO is superior to NP-DRO when the number of samples is small. In the case of distribution shift, we consider one type of marginal distribution shifts on the feature vector in Figure 3 (b). We model distribution shifts by training on individuals who are above 25, but testing the model on individuals below 25. We also tune the ambiguity size ε in P-DRO and NP-DRO from a small separate validation dataset sampled from the test distribution to approximate the extent of distribution shifts. Under such case, the performance of P-DRO is slightly better than NP-DRO but the difference is not statistically significant. Nonetheless, both of these models have significantly superior results than ERM models. We also present further results showing the persistence of the outperformance of P-DRO over P-ERM under different parametric models at the end of Appendix EC.7.3.

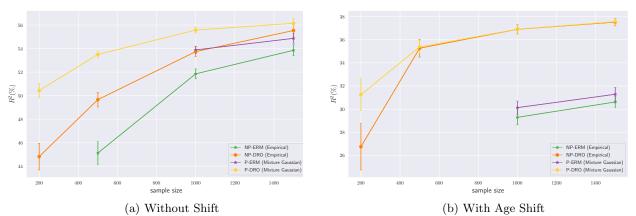


Figure 3 Comparison of average R^2 (%) under different models in PSID Datasets. P-DRO is statistically more significant than NP-DRO (*p*-value < 0.001) in all sample sizes without shifts and n = 200 under age shifts.

Finally, we present an additional synthetic numerical example in Appendix EC.7.4 to further illustrate the benefits of P-DRO over P-ERM in replacing the term $\sup_{x \in \mathcal{X}} \mathcal{V}_d(x)$ with $\mathcal{V}_d(x^*)$ in the corresponding generalization error bounds.

8. Conclusion and Future Directions

In this paper, we studied a data-driven stochastic optimization framework named P-DRO, by setting the ambiguity set center of a DRO with a suitably fit parametric model. Our investigation is motivated by the challenges faced by existing ERM and DRO methods that have generalization performance degradation either when the problem dimension is high or when the cost function is complex. We showed how P-DRO exhibits better generalization performance under high-dimensional complex-cost problems, at the expense of a model misspecification error that is alleviated via the worst-case nature of DRO. Our P-DRO hinges on and leverages the abundant literature on parametric model selection and fitting, and we showed how P-DRO can be generally solved with Monte Carlo sampling of the fit parametric distribution to reduce to conventional nonparametric DRO with similar generalization guarantees. Furthermore, we showed how P-DRO can be extended to distribution shifts and contextual optimization. In particular, we demonstrated the additional benefit of P-DRO in reducing the amplification of the model misspecification error from a factor that depends on the decision space size in nonparametric counterparts to one that only involves the cost function evaluated at the ground-truth solution. Future directions include further investigations on the interplay between nonparametric and parametric formulations in DRO and other data-driven optimization approaches, and the design of ambiguity sets incorporating other prior knowledge that has similar effects as parametric information.

Acknowledgments

We gratefully acknowledge support from the InnoHK initiative, the Government of the HKSAR, and Laboratory for AI-Powered Financial Technologies.

References

- Anderson D, Burnham K (2004) Model selection and multi-model inference. Second Edition. NY: Springer-Verlag 63(2020):10.
- Balakrishnan S, Wainwright MJ, Yu B (2017) Statistical guarantees for the EM algorithm: From population to sample-based analysis. *The Annals of Statistics* 45(1):77–120.
- Ban GY, El Karoui N, Lim AE (2018) Machine learning and portfolio optimization. *Management Science* 64(3):1136–1154.
- Ban GY, Rudin C (2019) The big data newsvendor: Practical insights from machine learning. *Operations Research* 67(1):90–108.
- Bartlett PL, Bousquet O, Mendelson S (2005) Local Rademacher complexities. *The Annals of Statistics* 33(4):1497–1537.
- Bartlett PL, Mendelson S (2002) Rademacher and Gaussian complexities: Risk bounds and structural results. Journal of Machine Learning Research 3(Nov):463–482.
- Bartlett PL, Mendelson S, Neeman J (2012) L1-regularized linear regression: Persistence and oracle inequalities. *Probability Theory and Related Fields* 154(1-2):193–224.
- Bayraksan G, Love DK (2015) Data-driven stochastic programming using phi-divergences. Tutorials in Operations Research, 1–19 (INFORMS).
- Ben-David S, Blitzer J, Crammer K, Kulesza A, Pereira F, Vaughan JW (2010) A theory of learning from different domains. *Machine Learning* 79(1):151–175.
- Ben-Tal A, Den Hertog D, De Waegenaere A, Melenberg B, Rennen G (2013) Robust solutions of optimization problems affected by uncertain probabilities. *Management Science* 59(2):341–357.

- Bennouna M, Van Parys BP (2021) Learning and decision-making with data: Optimal formulations and phase transitions. arXiv preprint arXiv:2109.06911.
- Bertsimas D, Gupta V, Kallus N (2018) Robust sample average approximation. *Mathematical Programming* 171(1):217–282.
- Bertsimas D, Kallus N (2020) From predictive to prescriptive analytics. *Management Science* 66(3):1025–1044.
- Bertsimas D, Van Parys B (2022) Bootstrap robust prescriptive analytics. *Mathematical Programming* 195(1-2):39–78.
- Birge JR, Louveaux F (2011) Introduction to Stochastic Programming (Springer Science & Business Media).
- Blanchet J, Chen L, Zhou XY (2022a) Distributionally robust mean-variance portfolio selection with Wasserstein distances. *Management Science* 68(9):6382–6410.
- Blanchet J, Kang Y, Murthy K (2019) Robust Wasserstein profile inference and applications to machine learning. Journal of Applied Probability 56(3):830–857.
- Blanchet J, Murthy K, Si N (2022b) Confidence regions in Wasserstein distributionally robust estimation. Biometrika 109(2):295–315.
- Boucheron S, Bousquet O, Lugosi G (2005) Theory of classification: A survey of some recent advances. ESAIM: Probability and Statistics 9:323–375.
- Boucheron S, Lugosi G, Massart P (2013) Concentration Inequalities: A Nonasymptotic Theory of Independence (Oxford University Press).
- Chen L, Ma W, Natarajan K, Simchi-Levi D, Yan Z (2018) Distributionally robust linear and discrete optimization with marginals. Available at SSRN 3159473.
- Chen X, Lin Q, Xu G (2022) Distributionally robust optimization with confidence bands for probability density functions. *INFORMS Journal on Optimization* 4(1):65–89.
- Dehejia RH, Wahba S (1999) Causal effects in nonexperimental studies: Reevaluating the evaluation of training programs. Journal of the American Statistical Association 94(448):1053–1062.
- Delage E, Ye Y (2010) Distributionally robust optimization under moment uncertainty with application to data-driven problems. *Operations Research* 58(3):595–612.
- DeMiguel V, Garlappi L, Uppal R (2009) Optimal versus naive diversification: How inefficient is the 1/N portfolio strategy? The Review of Financial Studies 22(5):1915–1953.
- Doan XV, Li X, Natarajan K (2015) Robustness to dependency in portfolio optimization using overlapping marginals. *Operations Research* 63(6):1468–1488.
- Dowson D, Landau B (1982) The Fréchet distance between multivariate normal distributions. Journal of Multivariate Analysis 12(3):450–455.

- Duchi J, Hashimoto T, Namkoong H (2020) Distributionally robust losses for latent covariate mixtures. arXiv preprint arXiv:2007.13982.
- Duchi J, Namkoong H (2019) Variance-based regularization with convex objectives. Journal of Machine Learning Research 20(1):2450–2504.
- Duchi JC, Glynn PW, Namkoong H (2021) Statistics of robust optimization: A generalized empirical likelihood approach. *Mathematics of Operations Research*.
- Duchi JC, Namkoong H (2021) Learning models with uniform performance via distributionally robust optimization. *The Annals of Statistics* 49(3):1378–1406.
- El Balghiti O, Elmachtoub AN, Grigas P, Tewari A (2019) Generalization bounds in the predict-then-optimize framework. Advances in Neural Information Processing Systems 32.
- Esfahani PM, Kuhn D (2018) Data-driven distributionally robust optimization using the Wasserstein metric: Performance guarantees and tractable reformulations. *Mathematical Programming* 171(1):115–166.
- Esteban-Pérez A, Morales JM (2022) Distributionally robust stochastic programs with side information based on trimmings. *Mathematical Programming* 195(1-2):1069–1105.
- Fama E, French KR (2023) Fama-French data sets. http://mba.tuck.dartmouth.edu/pages/faculty/ ken.french/data_library.html.
- Foster DJ, Syrgkanis V (2019) Orthogonal statistical learning. arXiv preprint arXiv:1901.09036.
- Fournier N, Guillin A (2015) On the rate of convergence in Wasserstein distance of the empirical measure. Probability Theory and Related Fields 162(3):707–738.
- Gao R (2022) Finite-sample guarantees for Wasserstein distributionally robust optimization: Breaking the curse of dimensionality. *Operations Research*.
- Gao R, Chen X, Kleywegt AJ (2022) Wasserstein distributionally robust optimization and variation regularization. *Operations Research*.
- Goh J, Sim M (2010) Distributionally robust optimization and its tractable approximations. *Operations* Research 58(4-part-1):902–917.
- Goodfellow I, Pouget-Abadie J, Mirza M, Xu B, Warde-Farley D, Ozair S, Courville A, Bengio Y (2020) Generative adversarial networks. *Communications of the ACM* 63(11):139–144.
- Gotoh Jy, Kim MJ, Lim AE (2018) Robust empirical optimization is almost the same as mean-variance optimization. *Operations Research Letters* 46(4):448–452.
- Gotoh Jy, Kim MJ, Lim AE (2021) Calibration of distributionally robust empirical optimization models. Operations Research 69(5):1630–1650.
- Gupta V (2019) Near-optimal Bayesian ambiguity sets for distributionally robust optimization. *Management Science* 65(9):4242–4260.

- Hanasusanto GA, Kuhn D, Wallace SW, Zymler S (2015) Distributionally robust multi-item newsvendor problems with multimodal demand distributions. *Mathematical Programming* 152(1-2):1–32.
- Hastie T, Tibshirani R, Friedman JH, Friedman JH (2009) The Elements of Statistical Learning: Data Mining, Inference, and Prediction, volume 2 (Springer).
- Hsu D, Kakade SM, Zhang T (2012) Random design analysis of ridge regression. *Conference on Learning Theory*, 9–1 (JMLR Workshop and Conference Proceedings).
- Hu Y, Kallus N, Mao X (2022) Fast rates for contextual linear optimization. Management Science .
- Jiang R, Guan Y (2018) Risk-averse two-stage stochastic program with distributional ambiguity. *Operations Research* 66(5):1390–1405.
- Jin J, Zhang B, Wang H, Wang L (2021) Non-convex distributionally robust optimization: Non-asymptotic analysis. Advances in Neural Information Processing Systems 34:2771–2782.
- Kannan R, Bayraksan G, Luedtke JR (2020) Residuals-based distributionally robust optimization with covariate information. arXiv preprint arXiv:2012.01088.
- Koltchinskii V (2011) Oracle Inequalities in Empirical Risk Minimization and Sparse Recovery Problems: École D'Été de Probabilités de Saint-Flour XXXVIII-2008, volume 2033 (Springer Science & Business Media).
- Lam H (2016) Robust sensitivity analysis for stochastic systems. *Mathematics of Operations Research* 41(4):1248–1275.
- Lam H (2018) Sensitivity to serial dependency of input processes: A robust approach. *Management Science* 64(3):1311–1327.
- Lam H (2019) Recovering best statistical guarantees via the empirical divergence-based distributionally robust optimization. *Operations Research* 67(4):1090–1105.
- Lam H (2021) On the impossibility of statistically improving empirical optimization: A second-order stochastic dominance perspective. arXiv preprint arXiv:2105.13419.
- Lam H, Li F (2020) Parametric scenario optimization under limited data: A distributionally robust optimization view. ACM Transactions on Modeling and Computer Simulation (TOMACS) 30(4):1–41.
- Lee J, Raginsky M (2018) Minimax statistical learning with Wasserstein distances. Advances in Neural Information Processing Systems 31.
- Levy D, Carmon Y, Duchi JC, Sidford A (2020) Large-scale methods for distributionally robust optimization. Advances in Neural Information Processing Systems 33:8847–8860.
- Liang T (2021) How well generative adversarial networks learn distributions. The Journal of Machine Learning Research 22(1):10366–10406.
- Liang T, Rakhlin A, Sridharan K (2015) Learning with square loss: Localization through offset Rademacher complexity. *Conference on Learning Theory*, 1260–1285 (PMLR).

- Liyanage LH, Shanthikumar JG (2005) A practical inventory control policy using operational statistics. Operations Research Letters 33(4):341–348.
- Mansour Y, Mohri M, Rostamizadeh A (2009) Domain adaptation: Learning bounds and algorithms. arXiv preprint arXiv:0902.3430.
- Matousek J (1999) Geometric Discrepancy: An Illustrated Guide, volume 18 (Springer Science & Business Media).
- Maurer A, Pontil M (2009) Empirical Bernstein bounds and sample variance penalization. arXiv preprint arXiv:0907.3740.
- Michel P, Hashimoto T, Neubig G (2021) Modeling the second player in distributionally robust optimization. International Conference on Learning Representations.
- Michel P, Hashimoto T, Neubig G (2022) Distributionally robust models with parametric likelihood ratios. International Conference on Learning Representations.
- Müller A (1997) Integral probability metrics and their generating classes of functions. Advances in Applied Probability 29(2):429–443.
- Natarajan K, Sim M, Uichanco J (2018) Asymmetry and ambiguity in newsvendor models. Management Science 64(7):3146–3167.
- Nemirovski A, Juditsky A, Lan G, Shapiro A (2009) Robust stochastic approximation approach to stochastic programming. SIAM Journal on Optimization 19(4):1574–1609.
- Nguyen VA, Zhang F, Blanchet J, Delage E, Ye Y (2021) Robustifying conditional portfolio decisions via optimal transport. arXiv preprint arXiv:2103.16451.
- Rahimian H, Mehrotra S (2019) Distributionally robust optimization: A review. arXiv preprint arXiv:1908.05659.
- Sagawa S, Koh PW, Hashimoto TB, Liang P (2020) Distributionally robust neural networks for group shifts: On the importance of regularization for worst-case generalization. International Conference on Learning Representations.
- Sahoo R, Lei L, Wager S (2022) Learning from a biased sample. arXiv preprint arXiv:2209.01754 .
- Shafieezadeh-Abadeh S, Kuhn D, Esfahani PM (2019) Regularization via mass transportation. Journal of Machine Learning Research 20(103):1–68.
- Shalev-Shwartz S, Ben-David S (2014) Understanding Machine Learning: From Theory to Algorithms (Cambridge University Press).
- Shapiro A, Dentcheva D, Ruszczyński A (2014) Lectures on Stochastic Programming: Modeling and Theory (SIAM).
- Shapiro A, Zhou E, Lin Y (2021) Bayesian distributionally robust optimization. $arXiv \ preprint$ arXiv:2112.08625.

- Sinha A, Namkoong H, Duchi JC (2018) Certifying some distributional robustness with principled adversarial training. *International Conference on Learning Representations*.
- Sortino FA, Satchell S, Sortino F (2001) Managing Downside Risk in Financial Markets (Butterworth-Heinemann).
- Spokoiny V (2012) Parametric estimation. Finite sample theory. The Annals of Statistics 40(6):2877–2909.
- Staib M, Jegelka S (2019) Distributionally robust optimization and generalization in kernel methods. Advances in Neural Information Processing Systems 32.
- van der Vaart A, Wellner J (1996) Weak Convergence and Empirical Processes: With Applications to Statistics. Springer Series in Statistics (Springer).
- Vapnik V (1999) The Nature of Statistical Learning Theory (Springer science & business media).
- Volpi R, Namkoong H, Sener O, Duchi JC, Murino V, Savarese S (2018) Generalizing to unseen domains via adversarial data augmentation. Advances in Neural Information Processing Systems 31.
- Wainwright MJ (2019) High-Dimensional Statistics: A Non-Asymptotic Viewpoint, volume 48 (Cambridge University Press).
- Wang C, Gao R, Wei W, Shafie-khah M, Bi T, Catalao JP (2018) Risk-based distributionally robust optimal gas-power flow with Wasserstein distance. *IEEE Transactions on Power Systems* 34(3):2190–2204.
- Wang T, Chen N, Wang C (2021) Distributionally robust prescriptive analytics with Wasserstein distance. $arXiv \ preprint \ arXiv:2106.05724$.
- Wiesemann W, Kuhn D, Sim M (2014) Distributionally robust convex optimization. Operations Research 62(6):1358–1376.
- Xu L, Skoularidou M, Cuesta-Infante A, Veeramachaneni K (2019) Modeling tabular data using conditional gan. Advances in Neural Information Processing Systems 32.
- Xu Y, Zeevi A (2020) Towards optimal problem dependent generalization error bounds in statistical learning theory. arXiv preprint arXiv:2011.06186.
- Zeng Y, Lam H (2022) Generalization bounds with minimal dependency on hypothesis class via distributionally robust optimization. Advances in Neural Information Processing Systems.
- Zhang P, Liu Q, Zhou D, Xu T, He X (2017) On the discrimination-generalization tradeoff in GANs. arXiv preprint arXiv:1711.02771.
- Zhang Y, Liu T, Long M, Jordan M (2019) Bridging theory and algorithm for domain adaptation. International Conference on Machine learning, 7404–7413 (PMLR).
- Zhao C, Guan Y (2015) Data-driven risk-averse two-stage stochastic program with ζ -structure probability metrics. Available on Optimization Online 2(5):1–40.
- Zhivotovskiy N, Hanneke S (2018) Localization of VC classes: Beyond local Rademacher complexities. Theoretical Computer Science 742:27–49.

Proofs of Statements and Additional Experiments

Basic Lemmas for the Considered Distances EC.1.

We require the following standard measure concentration results of 1-Wasserstein distance and *f*-divergence in our analysis.

LEMMA EC.1 (Measure concentration, from Theorem 2 in Fournier and Guillin (2015)). Suppose \mathbb{P}^* is a light-tailed distribution such that $A := \mathbb{E}_{\mathbb{P}^*}[\exp(\|\xi\|^a)] < \infty$ for some a > 1. Then there exist some constants c_1, c_2 only depending on a, A and D_{ξ} such that $\forall \delta \geq 0$, if $n \geq \frac{\log(c_1/\delta)}{c_2}$, then $W_1(\mathbb{P}^*, \hat{\mathbb{P}}_n) \leq \left(\frac{\log(c_1/\delta)}{c_2n}\right)^{1/\max\{D_{\xi}, 2\}}$

The following inequality shows that χ^2 -divergence, modified χ^2 -divergence $(f(t) = \frac{(t-1)^2}{2t}), KL$ divergence and H^2 -distance satisfy (10).

LEMMA EC.2 (Pinsker's inequality). For any two distributions \mathbb{P}, \mathbb{Q} , under our definitions of f-divergences in the main body, we have:

$$d_{TV}(\mathbb{P},\mathbb{Q}) \le \sqrt{H^2(\mathbb{P},\mathbb{Q})} \le \sqrt{\frac{1}{2}KL(\mathbb{P},\mathbb{Q})} \le \frac{\sqrt{\chi^2(\mathbb{P},\mathbb{Q})}}{2}, d_{TV}(\mathbb{P},\mathbb{Q}) \le \frac{\sqrt{\chi^2(\mathbb{Q},\mathbb{P})}}{2}$$

The following result shows that the standard and modified χ^2 -divergences can be represented in a similar form to IPMs in the main body with $\mathcal{V}_d(x) = \sqrt{\operatorname{Var}_{\mathbb{P}^*}[h(x;\xi)]}$ when d is taken as χ^2 divergence.

LEMMA EC.3 (Pseudo IPM property for χ^2 -divergence). For distributions \mathbb{P}, \mathbb{Q} , under our definitions of χ^2 -divergence $\chi^2(\mathbb{P},\mathbb{Q})$ and modified χ^2 -divergence $\chi^2(\mathbb{Q},\mathbb{P})$, we have:

$$\left| \mathbb{E}_{\xi \sim \mathbb{P}}[g(\xi)] - \mathbb{E}_{\xi \sim \mathbb{Q}}[g(\xi)] \right| \leq \sqrt{2 \min\{\chi^2(\mathbb{P}, \mathbb{Q}) \operatorname{Var}_{\xi \sim \mathbb{P}}[g(\xi)], \chi^2(\mathbb{Q}, \mathbb{P}) \operatorname{Var}_{\xi \sim \mathbb{Q}}[g(\xi)]\}}.$$

Proof of Lemma EC.3. This result follows directly from the definition of χ^2 -divergence and the Cauchy-Schwarz inequality. Denote $M^* = \mathbb{E}_{\mathbb{Q}}[g(\xi)]$. Then we have:

$$\begin{split} \mathbb{E}_{\mathbb{P}}[g(\xi)] - \mathbb{E}_{\mathbb{Q}}[g(\xi)] &= \mathbb{E}_{\mathbb{Q}}\left[\left(\frac{d\mathbb{P}}{d\mathbb{Q}} - 1\right)(g(\xi) - M^*)\right] \leq \sqrt{\mathbb{E}_{\mathbb{Q}}\left(\frac{d\mathbb{P}}{d\mathbb{Q}} - 1\right)^2 \sqrt{\operatorname{Var}_{\mathbb{Q}}[g(\xi)]}} \\ &= \sqrt{2\chi^2(\mathbb{P}, \mathbb{Q})\operatorname{Var}_{\mathbb{Q}}[g(\xi)]}. \\ \mathbb{E}_{\mathbb{P}}[g(\xi)] - \mathbb{E}_{\mathbb{Q}}[g(\xi)] = \mathbb{E}_{\mathbb{Q}}\left[\left(\frac{d\mathbb{P}}{d\mathbb{Q}} - 1\right)(g(\xi) - M^*)\right] \geq -\sqrt{2\chi^2(\mathbb{P}, \mathbb{Q})\operatorname{Var}_{\mathbb{Q}}[g(\xi)]}. \end{split}$$
er side follows from considering the term
$$\mathbb{E}_{\mathbb{Q}}[g(\xi)] - \mathbb{E}_{\mathbb{P}}[g(\xi)]. \qquad \Box$$

The other side follows from considering the term $\mathbb{E}_{\mathbb{Q}}[g(\xi)] - \mathbb{E}_{\mathbb{P}}[g(\xi)]$.

Following this result, all properties in our derived generalization error bounds exhibit the same behavior for χ^2 -divergence and modified χ^2 -divergence.

In the following, if not especially noted, all C with different superscripts and subscripts are denoted as some constants independent of problem-dependent complexity terms.

EC.2. Details of Existing ERM and DRO Approaches

In the following, we detail some key results and examples of how existing standard ERM and DRO approaches are derived in Table 1 in Section 2. We ignore numerical constants in the bounds.

Complexity of the Hypothesis Class. We specify the term $\text{Comp}(\mathcal{H})$ here. Specifically, we use the logarithm of the covering number (i.e. metric entropy) to represent $\text{Comp}(\mathcal{H})$ that appears throughout the main body (i.e. Table 1, Theorem 4), and we utilize some established covering number arguments from Section 2.2.2 in Maurer and Pontil (2009), Duchi and Namkoong (2019), and Section 5.3.2 in Shapiro et al. (2014). Nonetheless, the proof framework in this part can be generalized to other refined complexity measures such as localized Rademacher Complexity; see examples at the end of this subsection and Bartlett et al. (2005).

DEFINITION EC.1 (COMPLEXITY OF HYPOTHESIS CLASS $\text{COMP}_n(\mathcal{H})$). Recall the hypothesis class $\mathcal{H} = \{h(x; \cdot), x \in \mathcal{X}\}$, we define $\text{Comp}_n(\mathcal{H}) := \log N_{\infty}(\mathcal{H}, \frac{1}{n}, n)$, where the *empirical* ℓ_{∞} covering number $N_{\infty}(\mathcal{H}, \varepsilon, n)$ is defined to be:

$$N_{\infty}(\mathcal{H},\varepsilon,n) := \sup_{\boldsymbol{\xi}\in\Xi^n} N(\mathcal{H}_n(\boldsymbol{\xi}),\varepsilon,\|\cdot\|_{\infty}),$$
(EC.1)

where $\mathcal{H}_n(\boldsymbol{\xi}) = \{(h(\xi_1), \dots, h(\xi_n)) : h \in \mathcal{H}\} \subseteq \mathbb{R}^n$ and for $A \subseteq \mathbb{R}^n$, the number $\mathcal{N}(A, \varepsilon, \|\cdot\|_{\infty})$ is the covering number denoting the smallest cardinality |A'| of a set $A' \subseteq A$ such that $A \subset \bigcup_{x_0 \in A'} \{x : \|x - x_0\|_{\infty} \leq \varepsilon\}$. Furthermore, we denote $\operatorname{Comp}(\mathcal{H}) = \log N_{\infty}(\mathcal{H}, \tau, 1)$ for some constants $\tau > 0$.

For the function class \mathcal{H} in practice, $\operatorname{Comp}_n(\mathcal{H}) = O((\log n)^{c_1} \operatorname{Comp}(\mathcal{H}))$ in n for some constant c_1 ; see Maurer and Pontil (2009) and Chapter 5 of Wainwright (2019) for more details. It is wellknown that for the VC dimension, $\operatorname{Comp}(\mathcal{H}) \leq C\operatorname{VC}(\mathcal{H})\log n$ for some numerical constant C. And we will detail in Appendix EC.7.1 an example of estimating $\operatorname{Comp}(\mathcal{H})$ for the numerical study shown in Section 7.1.

ERM. Denote $x^{\text{NP-ERM}}$ as the solution obtained by solving (2). We have the following:

LEMMA EC.4 (Extracted from Vapnik (1999), Boucheron et al. (2005)). Consider x^{NP-ERM} as the minimizer of $\min_x \hat{Z}^{ERM}(x)$ in (2). Denote $M := \sup_{x \in \mathcal{X}} \|h(x; \cdot)\|_{\infty}$. Then we have the following generalization error of x^{NP-ERM} with probability at least $1 - \delta$:

$$Z(x^{NP-ERM}) - Z(x^*) \le \log(1/\delta) \left[\sqrt{\frac{MZ(x^*)Comp(\mathcal{H})\log n}{n}} + \frac{Comp(\mathcal{H})M}{n} \right].$$
(EC.2)

 $\operatorname{Comp}(\mathcal{H})$ appears due to the bounding of $\sup_{x \in \mathcal{X}} |Z(x) - \hat{Z}^{ERM}(x)|$ from (6). This result is minimax optimal in terms of the function complexity $\operatorname{Comp}(\mathcal{H})$, e.g., the case of $\operatorname{VC}(\mathcal{H})$ shown in Section 5 of Boucheron et al. (2005).

DRO. Denote the optimal solution to DRO (3) as $x^{\text{NP-DRO}}$. To bound the excess risk, we let $\hat{x} := x^{\text{NP-DRO}}$ and $\hat{Z}^{DRO}(\cdot) := \hat{Z}(\cdot)$ in (6), whose second term will lead to an error $O\left(\frac{\varepsilon \mathcal{V}_d(x^*)}{\sqrt{n}}\right)$. The key lies in the first term, i.e. $Z(x^{\text{NP-DRO}}) - \hat{Z}^{DRO}(x^{\text{NP-DRO}})$. We restate the two bounding perspectives in Section 2 here.

THEOREM EC.1. The following generalization error bound of $x^{\text{NP-DRO}}$ holds with probability at least $1 - \delta$ for some metrics d.

(Regularization Perspective) When the ambiguity size $\varepsilon = \Omega((\frac{Comp_n(\mathcal{H})}{n})^{\beta})$ with β being a constant depending on different metrics d, we have:

$$Z(x^{NP-DRO}) - Z(x^*) \leq \log(1/\delta) \left[\varepsilon^{\beta} \mathcal{V}_d(x^*) + \frac{Comp_n(\mathcal{H})(\sup_{x \in \mathcal{X}} \mathcal{V}_d(x))}{n} + \frac{\mathcal{E}_1(x^*)}{\sqrt{n}} + \mathcal{E}_2(x^*, \varepsilon) \right],$$
(EC.3)

where $\mathcal{E}_1(x^*)$ only depends on $h(x^*;\xi)$ and \mathbb{P}^* , $\mathcal{E}_2(x^*,\varepsilon) = O(\mathcal{V}_d(x^*)\varepsilon^{2\beta})$, which is of order $\frac{1}{n}$.

(Robustness Perspective) When the ambiguity size $\varepsilon = \Omega\left(n^{-1/g(D_{\xi})}\right)$, we have:

$$Z(x^{NP-DRO}) - Z(x^*) \le \frac{\mathcal{V}_d(x^*)\log(1/\delta)}{n^{1/g(D_{\xi})}},$$
(EC.4)

where $g(D_{\xi})$ is a function of D_{ξ} .

Theorem EC.1 unifies several streams of results in the DRO literature from the regularization and robustness perspectives. We present some examples below, where we denote $r_n^* \leq \frac{\operatorname{VC}(\mathcal{H})\log(n/\operatorname{VC}(\mathcal{H}))}{n}$ as the fixed point of some sub-root Rademacher Complexity in Bartlett et al. (2005):

EXAMPLE EC.1 (ESFAHANI AND KUHN (2018) AND GAO (2022)). When d is taken as 1-

- Wasserstein distance and $\mathcal{V}_{W_1}(x) = \|h(x; \cdot)\|_{Lip}$: (EC.3) holds with $\beta = \frac{1}{2}$ and $\varepsilon = \min\left\{\sqrt{\frac{\tau \log(N(\mathcal{H}, \frac{1}{n}, n)/\delta)}{n}}, \sqrt{\frac{\tau \log(1/\delta)}{n}} + \sqrt{r_n^*} + \frac{1}{n\sqrt{r_n^*}}\right\}$ where τ is a constant only depending on \mathbb{P}^* .
 - (EC.4) holds with $g(D_{\xi}) = D_{\xi}$.

EXAMPLE EC.2 (DUCHI AND NAMKOONG (2019)). When d is taken as χ^2 -divergence, (EC.3) holds with $\beta = 1$, $\varepsilon = \frac{\log(N(\mathcal{H}, \frac{1}{n}, n)/\delta)}{n}$ (or $\frac{M \log(1/\delta)}{n} + r_n^*$). And $\mathcal{V}_{\chi^2}(x) = \sqrt{\operatorname{Var}_{\mathbb{P}^*}[h(x; \cdot)]}$

In the above examples, the bound (EC.3) comes from a combination of the following results:

• Variability regularization in the form:

$$Z(x) \le \hat{Z}^{DRO}(x) + \frac{\operatorname{Comp}_n(\mathcal{H}) \sup_{x \in \mathcal{X}} \mathcal{V}_d(x)}{n}$$
(EC.5)

• DRO expansions in the form with $\hat{Z}_n(\cdot) := \frac{1}{n} \sum_{i=1}^n h(\cdot; \hat{\xi}_i)$:

$$\hat{Z}^{DRO}(x^*) \leq \hat{Z}_n(x^*) + \varepsilon^{\beta} \mathcal{V}_d(x^*) + \mathcal{E}_2(x^*, \varepsilon).$$

• Standard concentration bound for the empirical mean:

$$|\hat{Z}_n(x^*) - Z(x^*)| \le \frac{\mathcal{E}_1(x^*)}{\sqrt{n}}$$

The bound (EC.4) is achieved by using a ball size ε large enough to cover the true \mathbb{P}^* with probability at least $1 - \delta$. In this case, we have:

$$Z(x^{\text{NP-DRO}}) - \hat{Z}^{DRO}(x^{\text{NP-DRO}}) \le 0$$
(EC.6)

$$\hat{Z}^{DRO}(x^*) - Z(x^*) \le \mathcal{V}_d(x^*)\varepsilon.$$
(EC.7)

Typically, to ensure that the ball size is large enough to cover the true distribution with probability at least $1 - \delta$, the ambiguity size needs to depend on D_{ξ} .

EC.3. Further Details and Proofs for Section 3

EC.3.1. Further Examples of Parametric Estimators that Satisfy Assumption 1

In the main body, we present two examples where d is Wasserstein distance or KL-divergence. Here we give some additional estimators $\hat{\mathbb{Q}}$, and pairing distribution metrics d that satisfy Assumption 1.

EXAMPLE EC.3. d is H^2 -distance, \mathcal{P}_{Θ} is the class of all distributions governing $g_{\theta}(Z)$ for some random variable Z and function g_{θ} is given by a feed-forward neural network parametrized by $\theta \in \Theta$. Then Assumption 1 holds under the same estimation procedure as in Example 2. Following the same notation there, we have:

$$\begin{split} \mathcal{E}_{apx} &= \sup_{\theta} \inf_{\omega} \left\| \frac{\sqrt{p_*} - \sqrt{p_{\theta}}}{\sqrt{p_*} + \sqrt{p_{\theta}}} - f_{\omega} \right\|_{\infty} + B \inf_{\theta} \left\| \frac{\sqrt{p_*} - \sqrt{p_{\theta}}}{\sqrt{p_*} + \sqrt{p_{\theta}}} \right\|_{\infty},\\ \operatorname{Comp}(\Theta) &= \operatorname{Pdim}(\mathcal{F}), \alpha = \frac{1}{2}. \end{split}$$

EXAMPLE EC.4. d is χ^2 -divergence and $\mathbb{P}^* \in \mathcal{P}_{\Theta}$ is a location variant of the Beta distribution. See Proposition EC.1 for the specific result of $\text{Comp}(\Theta)$ and α . This distribution class is considered in the numerical experiments in Sections 7.1 and 7.2.

EXAMPLE EC.5. d is 1-Wasserstein distance. We consider the following two different mixture distribution classes:

• Case I: Suppose that the true distribution comes from the Gaussian mixture model $\mathbb{P}^* \in \mathcal{P}_{\Theta}$ (:=

 $\{\frac{1}{2}\mathcal{N}(\mu,\Sigma)+\frac{1}{2}\mathcal{N}(-\mu,\Sigma)|\mu\in\mathbb{R}^{D_{\xi}}\}\)$ with known $\Sigma:=\sigma^{2}I_{D_{\xi}\times D_{\xi}}$.

Then Assumption 1 holds for $\hat{\mathbb{Q}} := \frac{1}{2}\mathcal{N}(\hat{\mu}, \Sigma) + \frac{1}{2}\mathcal{N}(-\hat{\mu}, \Sigma)$, with $\hat{\mu}$ output by the EM algorithm. In addition, $\operatorname{Comp}(\Theta) = D_{\xi}\sigma^2, \alpha = \frac{1}{2}$ and $\mathcal{E}_{apx} = 0$, which is implied by $W_1(\mathbb{P}^*, \hat{\mathbb{Q}}) \leq \|\hat{\mu} - \mu^*\|_2 = O\left(\sigma\sqrt{\frac{D_{\xi}\log(1/\delta)}{n}}\right)$ following from $\|\hat{\mu} - \hat{\mu}\|_2^2 = O\left(\frac{\sigma^2 D_{\xi}\log(1/\delta)}{n}\right)$ in Theorem 6 of Xu and Zeevi (2020) and Corollary 2 of Balakrishnan et al. (2017) under some mild conditions.

• Case II: Suppose that the true distribution is represented by: $\mathbb{P}^* := \sum_{k=1}^{K} p_k^* \mathbb{P}_k^*$ for some unknown probability density p_k and the distribution \mathbb{P}_k^* for each group. Define $\mathcal{P}_{\Theta} = \{\sum_{k=1}^{K} p_k \mathcal{N}(\mu_k, \Sigma) | (p_1, \ldots, p_K)' \in \Delta_K, \mu_k \in \mathbb{R}^{D_{\xi}}, \forall k \in [K] \}$ for some known Σ where Δ_K represents the K-dimensional probability simplex. In addition, we are given the group labels $\{g_i\}_{i=1}^n$ associated with $\{\hat{\xi}_i\}_{i=1}^n$, where each $g_i \in [K]$.

Then Assumption 1 holds for $\hat{\mathbb{Q}} := \sum_{k \in [K]} \hat{p}_k \mathcal{N}(\hat{\mu}_k, \Sigma)$, where $\hat{p}_k := \frac{\sum_{i=1}^n \mathbb{I}_{\{g_i=k\}}}{n}, \hat{\mu}_k := \frac{\sum_{i=1}^n \hat{\xi}_i \mathbb{I}_{\{g_i=k\}}}{n}, \forall k \in [K]. \ \mathcal{E}_{apx} = W_1(\mathbb{P}^*, \mathbb{Q}^*)$ with $\mathbb{Q}^* := \sum_{k \in [K]} p_k^* \mathcal{N}(\mathbb{E}_{\xi \sim \mathbb{P}_k^*}[\xi], \Sigma), \ \alpha = \frac{1}{2},$ $\operatorname{Comp}(\Theta) = CD_{\xi}\sigma^2 K^2$ with some constant C depending on \mathbb{P}^* (e.g., scaling with $\frac{1}{\min_{k \in [K]} p_k^*}$ and $\max_{i,j \in [K]} \|\mathbb{E}_{\xi \sim \mathbb{P}_i^*}[\xi] - \mathbb{E}_{\xi \sim \mathbb{P}_j^*}[\xi]\|).$

The result in Case II of Example EC.5 follows:

$$W_1(\mathbb{P}^*, \hat{\mathbb{Q}}) \le W_1(\mathbb{P}^*, \mathbb{Q}^*) + W_1(\mathbb{Q}^*, \tilde{\mathbb{Q}}) + W_1(\tilde{\mathbb{Q}}, \hat{\mathbb{Q}}),$$

where $\tilde{\mathbb{Q}} := \sum_{k \in [K]} \hat{p}_k \mathcal{N}(\mathbb{E}_{\xi \sim \mathbb{P}_k^*}[\xi], \Sigma).$

EC.3.2. Proof of Theorem 1

To distinguish from their nonparametric counterparts, we denote $\hat{Z}^{P-DRO}(x) := \sup_{\mathbb{P}: d(\mathbb{P}, \hat{\mathbb{Q}}) < \varepsilon} \mathbb{E}_{\mathbb{P}}[h(x; \xi)].$

In case (a) where d is an IPM, we have:

$$Z(x^{\mathsf{P-DR0}}) - Z(x^*) \leq \sup_{\mathbb{P}: d(\mathbb{P}, \hat{\mathbb{Q}}) \leq \varepsilon} \mathbb{E}_{\mathbb{P}}[h(x^*; \xi)] - \mathbb{E}_{\mathbb{P}^*}[h(x^*; \xi)]$$

$$\leq \sup_{\mathbb{P}: d(\mathbb{P}, \mathbb{P}^*) \leq 2\varepsilon} \mathbb{E}_{\mathbb{P}}[h(x^*; \xi)] - \mathbb{E}_{\mathbb{P}^*}[h(x^*; \xi)]$$

$$\leq 2\mathcal{V}_d(x^*)\varepsilon, \qquad (EC.8)$$

where the first inequality follows from the fact that when $\varepsilon \geq \Delta(\delta, \Theta)$, by Assumption 1, we have $\mathbb{P}^* \in \mathcal{A}$ (i.e. $d(\mathbb{P}^*, \hat{\mathbb{Q}}) \leq \varepsilon$ with probability at least $1 - \delta$). Therefore, the term $Z(x) - \hat{Z}^{P-DRO}(x)$ in (6) is non-positive with probability at least $1 - \delta$. Furthermore, the second inequality follows from the triangle inequality property of distance, $\forall \mathbb{P} \in \mathcal{A}, d(\mathbb{P}, \mathbb{P}^*) \leq d(\mathbb{P}, \hat{\mathbb{Q}}) + d(\hat{\mathbb{Q}}, \mathbb{P}^*) \leq 2\varepsilon$. Finally, the last inequality follows from the fact that d is an IPM with $d(\mathbb{P}, \mathbb{Q}) = \sup_{f:V_d(f) \leq 1} \left| \mathbb{E}_{\mathbb{P}}[f] - \mathbb{E}_{\mathbb{Q}}[f] \right|$.

In case (b) where d satisfies the inequality (10), we have:

$$\begin{split} \mathcal{E}(x^{\mathsf{P}-\mathsf{DRO}}) &\leq \sup_{\mathbb{P}: d(\mathbb{P}, \hat{\mathbb{Q}}) \leq \varepsilon} \mathbb{E}_{\mathbb{P}}[h(x^*; \xi)] - \mathbb{E}_{\mathbb{P}^*}[h(x^*; \xi)] \\ &\leq \sup_{\mathbb{P}: d_{TV}(\mathbb{P}, \hat{\mathbb{Q}}) \leq C_d \sqrt{\varepsilon}} \mathbb{E}_{\mathbb{P}}[h(x^*; \xi)] - \mathbb{E}_{\mathbb{P}^*}[h(x^*; \xi)] \\ &\leq 4C_d \sqrt{\varepsilon} \|h(x^*; \cdot)\|_{\infty}, \end{split}$$

where the first inequality follows from $\mathbb{P}^* \in \mathcal{A}$ with probability at least $1 - \delta$. The second inequality follows from the fact that $d_{TV}(\mathbb{P}, \hat{\mathbb{Q}}) \leq C_d \sqrt{d(\mathbb{P}, \hat{\mathbb{Q}})}$ such that $\{\mathbb{P} : d(\mathbb{P}, \hat{\mathbb{Q}}) \leq \varepsilon\} \subseteq \{\mathbb{P} : d_{TV}(\mathbb{P}, \hat{\mathbb{Q}}) \leq C_d \sqrt{\varepsilon}\}$. The remaining part follows the same argument as (EC.8) above since TV distance is an IPM. In the special case (c) where d is χ^2 -divergence, we have:

$$\begin{split} \mathcal{E}(x^{\mathsf{p}-\mathsf{DR0}}) &\leq \sup_{\mathbb{P}:\chi^{2}(\mathbb{P},\hat{\mathbb{Q}}) \leq \varepsilon} \mathbb{E}_{\mathbb{P}}[h(x^{*};\xi)] - \mathbb{E}_{\mathbb{P}^{*}}[h(x^{*};\xi)] \\ &\leq \mathbb{E}_{\hat{\mathbb{Q}}}[h(x^{*};\xi)] + \sqrt{2\varepsilon} \operatorname{Var}_{\hat{\mathbb{Q}}}[h(x^{*};\xi)] - \mathbb{E}_{\mathbb{P}^{*}}[h(x^{*};\xi)] \\ &\leq 2\sqrt{\varepsilon} \operatorname{Var}_{\hat{\mathbb{Q}}}[h(x^{*};\xi)] \\ &\leq 2\sqrt{\varepsilon} \operatorname{Var}_{\mathbb{P}^{*}}[h(x^{*};\xi)] + 2^{\frac{5}{4}}\varepsilon^{\frac{3}{4}} \left[(\operatorname{Var}_{\mathbb{P}^{*}}[h^{2}(x^{*};\xi)])^{\frac{1}{4}} + 2^{\frac{1}{4}} \|h(x^{*};\cdot)\|_{\infty}^{\frac{1}{2}} (\operatorname{Var}_{\mathbb{P}^{*}}[h(x^{*};\xi)])^{\frac{1}{4}} \right] \\ &\leq 2\sqrt{\varepsilon} \operatorname{Var}_{\mathbb{P}^{*}}[h(x^{*};\xi)] + 4\varepsilon^{\frac{3}{4}} \|h(x^{*};\cdot)\|_{\infty}, \end{split}$$

where the first inequality follows from the fact that χ^2 -divergence satisfies Assumption 1 with probability at least $1 - \delta$. The second and third inequalities follow from Lemma EC.3 for two pairs $(\mathbb{P}, \hat{\mathbb{Q}})$ and $(\mathbb{P}^*, \hat{\mathbb{Q}})$. And the fourth inequality follows from:

$$\begin{aligned} \operatorname{Var}_{\hat{\mathbb{Q}}}[h] - \operatorname{Var}_{\mathbb{P}^{*}}[h] &\leq \left| \mathbb{E}_{\hat{\mathbb{Q}}}[h^{2}] - \mathbb{E}_{\mathbb{P}^{*}}[h^{2}] \right| + 2\|h\|_{\infty} \left| \mathbb{E}_{\hat{\mathbb{Q}}}[h] - \mathbb{E}_{\mathbb{P}^{*}}[h] \right| \\ &\leq \sqrt{2\chi^{2}(\mathbb{P}^{*},\hat{\mathbb{Q}})\operatorname{Var}_{\mathbb{P}^{*}}[h^{2}]} + 2\|h\|_{\infty}\sqrt{2\chi^{2}(\mathbb{P}^{*},\hat{\mathbb{Q}})\operatorname{Var}_{\mathbb{P}^{*}}[h]}. \end{aligned} \tag{EC.9}$$

EC.3.3. Improved Results from Theorem 1 for General *f*-divergence

The result in Theorem 1 can be improved for general f-divergence from $||h(x^*; \cdot)||_{\infty}$ to $\sqrt{\operatorname{Var}_{\mathbb{P}^*}[h(x^*; \cdot)]}$ in terms of the dependence of ε , without requiring (10) as long as some mild conditions hold for the cost function $h(x; \cdot)$ and sample size n. This is achieved by applying a general duality property of f-divergence DRO to bound $\hat{Z}^{P-DRO}(x^*) - Z(x^*)$. The result, which is presented in Theorem EC.2 below, holds for any f-divergence DRO regardless of the distribution center $\hat{\mathbb{Q}}$.

THEOREM EC.2. When the sample size n is large enough, for general metrics d_f in f-divergence and $||h(x^*; \cdot)||_{\infty} < \infty$, we have:

$$\sup_{\mathbb{P}:d_f(\mathbb{P},\hat{\mathbb{Q}})\leq\varepsilon} \mathbb{E}_{\mathbb{P}}[h(x;\xi)] \leq \mathbb{E}_{\hat{\mathbb{Q}}}[h(x;\xi)] + C(f,\varepsilon) \sqrt{\operatorname{Var}_{\hat{\mathbb{Q}}}[h(x;\xi)]\varepsilon},$$
(EC.10)

$$\inf_{\mathbb{P}:d_f(\mathbb{P},\hat{\mathbb{Q}})\leq\varepsilon} \mathbb{E}_{\mathbb{P}}[h(x;\xi)] \geq \mathbb{E}_{\hat{\mathbb{Q}}}[h(x;\xi)] - C(f,\varepsilon)\sqrt{\operatorname{Var}_{\hat{\mathbb{Q}}}[h(x;\xi)]\varepsilon},$$
(EC.11)

where $C(f,\varepsilon)$ only depends on the metric d_f and ε and is bounded by some numerical constant in classical f-divergences (See Examples EC.6 and EC.7 below).

With this, the result in case (b) in Theorem 1 can be improved to:

I

$$\begin{split} \mathcal{E}(x^{\mathsf{P}-\mathsf{DR0}}) &\leq \sup_{\mathbb{P}:d_f(\mathbb{P},\hat{\mathbb{Q}}) \leq \varepsilon} \mathbb{E}_{\mathbb{P}}[h(x^*;\xi)] - \mathbb{E}_{\mathbb{P}^*}[h(x^*;\xi)] \\ &\leq \mathbb{E}_{\hat{\mathbb{Q}}}[h(x^*;\xi)] - \mathbb{E}_{\mathbb{P}^*}[h(x^*;\xi)] + C(f,\varepsilon)\sqrt{\operatorname{Var}_{\hat{\mathbb{Q}}}[h(x^*;\xi)]\varepsilon} \\ &\leq \mathbb{E}_{\hat{\mathbb{Q}}}[h(x^*;\xi)] - \inf_{\mathbb{P}:d_f(\mathbb{P},\hat{\mathbb{Q}}) \leq \varepsilon} \mathbb{E}_{\mathbb{P}}[h(x^*;\xi)] + C(f,\varepsilon)\sqrt{\operatorname{Var}_{\hat{\mathbb{Q}}}[h(x^*;\xi)]\varepsilon} \\ &\leq 2C(f,\varepsilon)\sqrt{\operatorname{Var}_{\hat{\mathbb{Q}}}[h(x^*;\xi)]\varepsilon}, \end{split}$$

where the second and fourth inequalities follow from the result in Theorem EC.2. The first and third inequalities follow from $\mathbb{P}[d_f(\mathbb{P}^*, \hat{\mathbb{Q}}) \leq \varepsilon] \geq 1 - \delta$ such that $\inf_{d_f(\mathbb{P}, \hat{\mathbb{Q}}) \leq \varepsilon} \mathbb{E}_{\mathbb{P}}[h(x^*; \xi)] \leq \mathbb{E}_{\mathbb{P}^*}[h(x^*; \xi)] \leq \sup_{\mathbb{P}: d_f(\mathbb{P}, \hat{\mathbb{Q}}) \leq \varepsilon} \mathbb{E}_{\mathbb{P}}[h(x^*; \xi)]$ with probability at least $1 - \delta$. After that, we can use the same argument as before to bound $\sqrt{\operatorname{Var}_{\hat{\mathbb{Q}}}[h(x^*; \xi)]}$.

Proof of Theorem EC.2. We first show (EC.10). We have:

$$\sup_{d_{f}(\mathbb{P}^{*},\hat{\mathbb{Q}})\leq\varepsilon} \mathbb{E}_{\mathbb{P}}[h(x^{*};\xi)] \leq \min_{\lambda\geq0,\mu} \left\{ \lambda \mathbb{E}_{\hat{\mathbb{Q}}} \left[f^{*} \left(\frac{h(x^{*};\xi)-\mu}{\lambda} \right) \right] + \lambda\varepsilon + \mu \right\} \\
\leq \hat{\lambda} \mathbb{E}_{\hat{\mathbb{Q}}} \left[f^{*} \left(\frac{h(x;\xi)-\hat{\mu}}{\hat{\lambda}} \right) \right] + \sqrt{\frac{\operatorname{Var}_{\hat{\mathbb{Q}}}[h(x^{*};\xi)]\varepsilon}{f''(1)}} + \mathbb{E}_{\hat{\mathbb{Q}}}[h(x^{*};\xi)] \\
\leq \mathbb{E}_{\hat{\mathbb{Q}}}[h(x^{*};\xi)] + \left(\frac{1}{\sqrt{f''(1)}} + \frac{\sqrt{f''(1)}(f^{*})''(0)C_{0}(\varepsilon)}{2} \right) \sqrt{\operatorname{Var}_{\hat{\mathbb{Q}}}[h(x^{*};\xi)]\varepsilon},$$
(EC.12)

where the first inequality above is based on weak duality, i.e., Theorem 1 in Ben-Tal et al. (2013) (Note that although strong duality holds generally in this problem, we only need weak duality in our proof). The second inequality above is given by $\hat{\lambda} = \sqrt{\frac{\operatorname{Var}_{\hat{\mathbb{Q}}}[h(x^*;\xi)]}{f''(1)\varepsilon}}, \hat{\mu} = \mathbb{E}_{\hat{\mathbb{Q}}}[h(x^*;\xi)]$ as the feasible dual solution, and the third inequality follows from plugging in the values of $\hat{\lambda}$ and $\hat{\mu}$, and then taking the Taylor expansion up to the second order for f^* with a Maclaurin remainder $C_0(\varepsilon)$ upper bounded by some constant and $C_0(0) = 1$:

$$\begin{split} \hat{\lambda} \mathbb{E}_{\hat{\mathbb{Q}}} \left[f^* \left(\frac{h(x^*;\xi) - \hat{\mu}}{\hat{\lambda}} \right) \right] &\leq \hat{\lambda} \mathbb{E}_{\hat{\mathbb{Q}}} \left[f^*(0) + (f^*)'(0) \left(\frac{h(x^*;\xi) - \hat{\mu}}{\hat{\lambda}} \right) + \frac{(f^*)''(0)C_0(\varepsilon)}{2} \left(\frac{h(x^*;\xi) - \hat{\mu}}{\hat{\lambda}} \right)^2 \right], \\ &= \hat{\lambda} \mathbb{E}_{\hat{\mathbb{Q}}} \left[\frac{(f^*)''(0)C_0(\varepsilon)}{2} \left(\frac{h(x^*;\xi) - \hat{\mu}}{\hat{\lambda}} \right)^2 \right] = \frac{(f^*)''(0)C_0(\varepsilon)\operatorname{Var}_{\hat{\mathbb{Q}}}[h(x^*;\xi)]}{2\hat{\lambda}}, \end{split}$$

where the first equality follows from $f^*(0) = 0$ and $\hat{\mu} = \mathbb{E}_{\hat{\mathbb{Q}}}[h(x^*;\xi)]$. Then (EC.10) follows from (EC.12) if we denote $C(f,\varepsilon) = \frac{1}{\sqrt{f''(1)}} + \frac{\sqrt{f''(1)}(f^*)''(0)C_0(\varepsilon)}{2}$. For (EC.11), we only need to consider $-h(x;\cdot)$ and plug in the result of (EC.10).

We now show several common divergences satisfying (10) and give some concrete values for $C(f,\varepsilon)$ above. To avoid redundancy, we only consider (EC.10) and ignore (EC.11).

EXAMPLE EC.6 (KL DIVERGENCE). We take $f(t) = t \log t - (t - 1)$. Then $f^*(t) = e^t - 1$ with f''(1) = 1. We use the inequality $e^t - 1 \le t + t^2$ when $t \in (-1, 1)$, i.e., we need $\left|\frac{h(x^*;\xi) - \hat{\mu}}{\hat{\lambda}}\right| \le 1$, which implies when $\sqrt{\frac{\operatorname{Var}_{\hat{\mathbb{Q}}}[h(x^*;\xi)]}{\varepsilon}} = \hat{\lambda} \ge 2 \|h(x^*;\cdot)\|_{\infty}$, i.e., $\varepsilon \le \frac{\operatorname{Var}_{\hat{\mathbb{P}}}[h(x^*;\xi)]}{4\|h(x^*;\cdot)\|_{\infty}^2}$. Therefore, if $\varepsilon \le \frac{\operatorname{Var}_{\hat{\mathbb{P}}}[h(x^*;\xi)]}{4\|h(x^*;\cdot)\|_{\infty}^2}$, we have:

$$\sup_{\mathbb{P}:KL(\mathbb{P},\hat{\mathbb{Q}})\leq\varepsilon} \mathbb{E}_{\mathbb{P}}[h(x^*;\xi)] \leq \mathbb{E}_{\hat{\mathbb{Q}}}[h(x^*;\xi)] + 3\sqrt{\operatorname{Var}_{\hat{\mathbb{Q}}}[h(x^*;\xi)]\varepsilon}.$$

EXAMPLE EC.7 (*H*²-DISTANCE). We take $f(t) = (\sqrt{t} - 1)^2$ and $f''(1) = \frac{1}{2}$. Then for t < 1, $f^*(t) = \frac{t}{1-t} = \frac{1}{1-t} - 1 \le t + 2t^2$ when $t \in [-\frac{1}{2}, \frac{1}{2}]$. Therefore, if $\varepsilon \le \frac{\operatorname{Var}_{\hat{\mathbb{Q}}}[h(x^*; \varepsilon)]}{2\|h(x^*; \cdot)\|_{\infty}^2}$, we have:

$$\sup_{\mathbb{P}:H^2(\mathbb{P},\hat{\mathbb{Q}})\leq\varepsilon} \mathbb{E}_{\mathbb{P}}[h(x^*;\xi)] \leq \mathbb{E}_{\hat{\mathbb{Q}}}[h(x^*;\xi)] + (2+\sqrt{2})\sqrt{\operatorname{Var}_{\hat{\mathbb{Q}}}[h(x^*;\xi)]\varepsilon}$$

Therefore, following from the same argument as for case (c) of Theorem 1, if $\Delta(\delta, \Theta) \leq \varepsilon \leq \frac{\operatorname{Var}_{\mathbb{Q}}[h(x^*;\xi)]}{c_0 2 \|h(x^*;\cdot)\|_{\infty}^2}$, $\mathcal{E}(x^{\mathtt{P}-\mathtt{DRO}})$ can be improved by $c_1 \sqrt{\operatorname{Var}_{\mathbb{P}^*}[h(x^*;\xi)]} + c_2 \varepsilon^{\frac{3}{4}} \|h(x^*;\cdot)\|_{\infty}$ for KL divergence and Hellinger distance with probability at least $1 - \delta$.

EC.3.4. Proof of Theorem 2

In case (a) where d is an IPM, we have:

$$\begin{split} \mathcal{E}(x^{\mathtt{P}-\mathtt{ERM}}) &\leq |\mathbb{E}_{\hat{\mathbb{Q}}}[h(x^{\mathtt{P}-\mathtt{ERM}};\xi)] - \mathbb{E}_{\mathbb{P}^*}[h(x^{\mathtt{P}-\mathtt{ERM}};\xi)]| + |\mathbb{E}_{\hat{\mathbb{Q}}}[h(x^*;\xi)] - \mathbb{E}_{\mathbb{P}^*}[h(x^*;\xi)]| \\ &\leq 2 \sup_{x \in \mathcal{X}} \left| \mathbb{E}_{\mathbb{P}^*}[h(x;\xi)] - \mathbb{E}_{\hat{\mathbb{Q}}}[h(x;\xi)] \right| \\ &\leq 2 \sup_{x \in \mathcal{X}} \mathcal{V}_d(x) d(\mathbb{P}^*, \hat{\mathbb{Q}}). \end{split}$$

where the second inequality follows from the uniform bound $\forall x \in \mathcal{X}$, and the last inequality follows from the fact that d is an IPM such that $d(\mathbb{P}, \mathbb{Q}) = \sup_{\mathcal{V}_d(f) \leq 1} |\mathbb{E}_{\mathbb{P}}[f] - \mathbb{E}_{\mathbb{Q}}[f]|$. \Box

In case (b) where d satisfies the inequality (10), similarly, we have:

$$\begin{aligned} \mathcal{E}(x^{\mathsf{P}-\mathsf{ERM}}) &\leq |\mathbb{E}_{\hat{\mathbb{Q}}}[h(x^{\mathsf{P}-\mathsf{ERM}};\xi)] - \mathbb{E}_{\mathbb{P}^*}[h(x^{\mathsf{P}-\mathsf{ERM}};\xi)]| + |\mathbb{E}_{\hat{\mathbb{Q}}}[h(x^*;\xi)] - \mathbb{E}_{\mathbb{P}^*}[h(x^*;\xi)]| \\ &\leq 2\sup_{x\in\mathcal{X}} \left| \mathbb{E}_{\mathbb{P}^*}[h(x;\xi)] - \mathbb{E}_{\hat{\mathbb{Q}}}[h(x;\xi)] \right| \\ &\leq 4Md_{TV}(\mathbb{P}^*,\hat{\mathbb{Q}}) \leq 4C_dM\sqrt{d(\mathbb{P}^*,\hat{\mathbb{Q}})}. \end{aligned}$$

In the special case (c) where d is (modified) χ^2 -divergence, following from the previous decomposition and Lemma EC.3, we have:

$$\begin{split} \mathcal{E}(x^{\text{p-ERM}}) &\leq |\mathbb{E}_{\hat{\mathbb{Q}}}[h(x^{\text{p-ERM}};\xi)] - \mathbb{E}_{\mathbb{P}^{*}}[h(x^{\text{p-ERM}};\xi)]| + |\mathbb{E}_{\hat{\mathbb{Q}}}[h(x^{*};\xi)] - \mathbb{E}_{\mathbb{P}^{*}}[h(x^{*};\xi)]| \\ &\leq \sqrt{2\chi^{2}(\hat{\mathbb{Q}},\mathbb{P}^{*})} \left(\sqrt{\operatorname{Var}_{\mathbb{P}^{*}}[h(x^{\text{p-ERM}};\xi)]} + \sqrt{\operatorname{Var}_{\mathbb{P}^{*}}[h(x^{*};\xi)]}\right) \\ &\leq 2\sqrt{2\chi^{2}(\hat{\mathbb{Q}},\mathbb{P}^{*})} \sqrt{\operatorname{Var}_{\mathbb{P}^{*}}[h(x^{*};\xi)]} + \sqrt{2\chi^{2}(\hat{\mathbb{Q}},\mathbb{P}^{*})} \sqrt{|\mathbb{E}_{\mathbb{P}^{*}}[h^{2}(x^{\text{p-ERM}};\xi)]} - \mathbb{E}_{\mathbb{P}^{*}}[h^{2}(x^{*};\xi)]| \\ &\leq 2\sqrt{2\chi^{2}(\hat{\mathbb{Q}},\mathbb{P}^{*})} \sqrt{\operatorname{Var}_{\mathbb{P}^{*}}[h(x^{*};\xi)]} + \sqrt{2\chi^{2}(\hat{\mathbb{Q}},\mathbb{P}^{*})} \sqrt{4M^{2}d_{TV}(\hat{\mathbb{Q}},\mathbb{P}^{*})} \\ &\leq 2\sqrt{2\chi^{2}(\hat{\mathbb{Q}},\mathbb{P}^{*})} \sqrt{\operatorname{Var}_{\mathbb{P}^{*}}[h(x^{*};\xi)]} + 2M(\chi^{2}(\hat{\mathbb{Q}},\mathbb{P}^{*}))^{\frac{3}{4}}, \end{split}$$
(EC.13)

where the fourth inequality in (EC.13) follows from:

$$\begin{split} \mathbb{E}_{\mathbb{P}^*}[h^2(x^{\mathsf{P}-\mathsf{ERM}};\xi)] - \mathbb{E}_{\mathbb{P}^*}[h^2(x^*;\xi)] &\leq \mathbb{E}_{\mathbb{P}^*}\left[(h(x^{\mathsf{P}-\mathsf{ERM}};\xi) + h(x^*;\xi))((h(x^{\mathsf{P}-\mathsf{ERM}};\xi) - h(x^*;\xi))\right] \\ &\leq 2M\mathbb{E}_{\mathbb{P}^*}[h(x^{\mathsf{P}-\mathsf{ERM}};\xi) - h(x^*;\xi)] \leq 4M^2 d_{TV}(\hat{\mathbb{Q}},\mathbb{P}^*). \end{split}$$

And the fifth inequality in (EC.13) follows from Lemma EC.2.

For each case above, we then apply Assumption 1 to obtain the result.

EC.4. Further Details and Proofs for Section 4

We denote $x^{\mathsf{P}-\mathsf{DRO}_m} \in \arg\min_{x \in \mathcal{X}} \max_{d(\mathbb{P}, \hat{\mathbb{Q}}_m) \leq \varepsilon} \mathbb{E}_{\mathbb{P}}[h(x; \xi)]$. In general, we want to investigate the required sample size m such that $\mathcal{E}(x^{\mathsf{P}-\mathsf{DRO}_m}) \approx \mathcal{E}(x^{\mathsf{P}-\mathsf{DRO}})$ in Theorem 1. The idea is to understand when the Monte Carlo sampling error is dominated by the generalization error in each $\mathsf{P}-\mathsf{DRO}$ case.

Across statements in Section 4, we ignore the polynomial dependence on $\log(1/\delta)$ for the required Monte Carlo size when we express the required sample sizes for different generalization error bounds. That is to say, when we write "the required sample size $\cdots \geq \sqrt{\text{Comp}_m(\mathcal{H})}$ ", we mean "the required sample size $\cdots \geq \sqrt{\text{Comp}_m(\mathcal{H}) + c_1 \log(1/\delta)}$ " for some constant c_1 . In other words, we ignore the dependence of $\log(1/\delta)$ and the required sample sizes are at most polynomial in this ignored term.

EC.4.1. Proof of Theorem 3

Comparing the result with Theorem 1, we only need to show that $\mathbb{P}^* \in \hat{\mathcal{A}}$ with probability at least $1 - \delta$. Then the other parts follow directly from the case (a) in Theorem 1. Following the triangle inequality, we have:

$$W_1(\mathbb{P}^*, \hat{\mathbb{Q}}_m) \le W_1(\mathbb{P}^*, \hat{\mathbb{Q}}) + W_1(\hat{\mathbb{Q}}, \hat{\mathbb{Q}}_m)$$
$$\le \frac{\varepsilon}{2} + \left(\frac{C}{m}\right)^{\frac{1}{D_{\xi}}} \log(1/\delta) \le \varepsilon,$$

where the second inequality follows from Lemma EC.1 and third inequality follows from $\frac{\varepsilon}{2} \ge \Delta(\delta, \Theta)$ in Assumption 1 and $\left(\frac{C}{m}\right)^{\frac{1}{D_{\xi}}} \log(1/\delta) \le \frac{\varepsilon}{2}$, i.e., $m \ge C(\frac{2\log(1/\delta)}{\varepsilon})^{D_{\xi}}$ for some constant C. Then the subsequent steps are analogous to the proof of case (a) in Theorem 1, only replacing $\hat{\mathbb{Q}}$ with $\hat{\mathbb{Q}}_m$. \Box

EC.4.2. Proofs of Theorem 4

We present results and proofs with respect to χ^2 -divergence and 1-Wasserstein distance separately, with $m \approx \text{Comp}(\mathcal{H})n^{\alpha}$ and α being independent of D_{ξ} . Theorem EC.3 and Theorem EC.4 are more general results from which Theorem 4 follows.

THEOREM EC.3 (Generalization bounds for χ^2 P-DRO with Monte Carlo errors).

Suppose Assumption 1 holds and the cost function $h(x;\xi) \in [0,M], \forall x, \xi$ with $Var_{\mathbb{P}^*}[h(x^*;\cdot)] > 0$. The size of the ambiguity set $\varepsilon \ge \Delta(\delta, \Theta)$. If the Monte Carlo size $m \ge C_0 \left(\frac{LM}{\sqrt{Var_{\mathbb{P}^*}[h(x^*;\cdot)]\varepsilon}}\right)^2 Comp_m(\mathcal{H})$ for some numerical constant C_0 , when d is χ^2 -divergence, with probability at least $1-\delta$, we have:

$$\mathcal{E}(x^{\text{P-DRO}_m}) \leq \begin{cases} 2\mathcal{E}_{\chi^2} + C_1 \sqrt{\frac{\varepsilon}{L}} M, & \text{if } Var_{\hat{\mathbb{Q}}}[h(x^{\text{P-DRO}_m};\xi)] \leq 2\varepsilon M^2 \\ 2\mathcal{E}_{\chi^2}, & \text{otherwise} \end{cases}$$

where $L \ge 1$ and \mathcal{E}_{χ^2} is the generalization error upper bound in the case (c) of Theorem 1.

Note that this result depends on another term L due to "incomplete" exact variance regularization of χ^2 -divergence. However, when $\operatorname{Var}_{\mathbb{P}^*}[h(x;\xi)]$ is sufficiently large, as long as the required Monte Carlo size $m \ge C_0 \left(\frac{M}{\sqrt{\operatorname{Var}_{\mathbb{P}^*}[h(x^*;\cdot)\varepsilon}}\right)^2 \operatorname{Comp}_m(\mathcal{H}), \mathcal{E}(x^{\mathbb{P}-\mathsf{DRO}_m}) \le 2\mathcal{E}_{\chi^2}$. On the other hand, even if the variance is not large enough, as long as $\sqrt{\frac{\varepsilon}{L}}M \le \mathcal{E}_{\chi^2} \le \sqrt{\operatorname{Var}_{\mathbb{P}^*}[h(x^*;\cdot)]\varepsilon}$, i.e., $L \ge \frac{M^2}{\operatorname{Var}_{\mathbb{P}^*}[h(x^*;\cdot)]}$ and $m \ge \left(\frac{M}{\sqrt{\operatorname{Var}_{\mathbb{P}^*}[h(x^*;\cdot)]\varepsilon}}\right)^6 \operatorname{Comp}_m(\mathcal{H})$ for some numerical constant C_0 , we still have $\mathcal{E}(x^{\mathbb{P}-\mathsf{DRO}_m}) \le 3\mathcal{E}_{\chi^2}$, which is the required sample size in Theorem 4.

We obtain a dimension-free required Monte Carlo sample size for the 1-Wasserstein case too.

THEOREM EC.4 (Generalization bounds for 1-Wasserstein P-DRD with Monte Carlo errors). Suppose Assumption 1 holds and the random quantity $h(x;\xi)$ is sub-Gaussian with parameter M when ξ follows any distribution $\mathbb{Q} \in \mathcal{P}_{\Theta}, \forall x \in \mathcal{X}$. Besides, Ξ is unbounded and $h(x;\xi)$ is Lipschitz continuous and convex w.r.t. ξ . Furthermore, there exists $\xi_0 \in \Xi$ such that $\limsup_{\|\tilde{\xi}-\xi_0\|\to\infty} \frac{h(x;\xi)-h(x;\xi_0)}{\|\tilde{\xi}-\xi_0\|} = \|h(x;\cdot)\|_{Lip}, \forall x \in \mathcal{X}$. The size of the ambiguity set $\varepsilon \ge \Delta(\delta,\Theta)$.

If the Monte Carlo size $m \ge C_0 \left(\frac{M}{\|h(x^*;\cdot)\|_{Lip}\varepsilon}\right)^2 Comp_m(\mathcal{H})$ for some numerical constant C_0 , when d is 1-Wasserstein distance, then with probability at least $1-\delta$, we have: $\mathcal{E}(x^{P-DRO_m}) \le 4\|h(x^*;\cdot)\|_{Lip}\varepsilon$.

Before presenting the proofs, we introduce two uniform concentration inequalities for the empirical mean and variance over \mathcal{H} .

DEFINITION EC.2 (SUB-GAUSSIAN RANDOM VARIABLE). A random variable $g(\xi)$ over \mathbb{R} is called sub-Gaussian with parameter σ when $\xi \sim \mathbb{Q}$ if $\mathbb{E}_{\mathbb{Q}}[g(\xi)] < \infty$ and $\mathbb{E}_{\mathbb{Q}}[\exp(t(g(\xi) - \mathbb{E}_{\mathbb{Q}}[g(\xi)]))] \leq \exp(\sigma^2 t^2/2), \forall t \in \mathbb{R}.$

LEMMA EC.5 (Uniform Hoeffding (Sub-Gaussian) Inequality). Suppose the random quantity $h(x;\xi)$ is sub-Gaussian with parameter M when $\xi \sim \hat{\mathbb{Q}}, \forall x \in \mathcal{X}$, then with probability at least $1 - \delta$, we have:

$$\mathbb{E}_{\hat{\mathbb{Q}}}[h(x;\xi)] - \mathbb{E}_{\hat{\mathbb{Q}}_m}[h(x;\xi)] \le C_1 M \sqrt{\frac{Comp_m(\mathcal{H})}{m}}, \qquad (\text{EC.14})$$

where C_1 is some numerical constant independent of the function complexity and sample size.

This result is extracted from Theorem 6 in Maurer and Pontil (2009). And a special case in Lemma EC.5 is when $0 \le h(x;\xi) \le M, \forall x, \xi$.

LEMMA EC.6 (Uniform Variance Concentration Inequality). When $0 \leq h(x;\xi) \leq M, \forall x, \xi$, with probability at least $1 - \delta$, we have:

$$\sqrt{Var_{\mathbb{Q}_m}[h(x;\xi)]} \ge \sqrt{1 - \frac{1}{m}} \sqrt{Var_{\mathbb{Q}}[h(x;\xi)]} - \frac{2M^2}{m} - C_2M\sqrt{\frac{Comp_m(\mathcal{H})}{m}}, \quad (EC.15)$$

where C_2 is some numerical constant independent of the function complexity and sample size.

Proof of Lemma EC.6. Consider the variance concentration inequality (extracted from Lemma A.1 in Duchi and Namkoong (2019)), $\forall x \in \mathcal{X}$, when $m \geq 3$, with probability at least $1 - \delta$:

$$\sqrt{\operatorname{Var}_{\hat{\mathbb{Q}}_m}[h(x;\xi)]} \ge \sqrt{1 - \frac{1}{m}} \sqrt{\operatorname{Var}_{\hat{\mathbb{Q}}}[h(x;\xi)]} - \frac{2M^2}{m} - M\sqrt{\frac{2\log(1/\delta)}{m}}.$$
 (EC.16)

$$\sqrt{\operatorname{Var}_{\hat{\mathbb{Q}}_m}[h(x;\xi)]} \le \sqrt{1 + \frac{1}{m}} \sqrt{\operatorname{Var}_{\hat{\mathbb{Q}}}[h(x;\xi)]} + M\sqrt{\frac{2\log(1/\delta)}{m}}.$$
 (EC.17)

From Definition EC.1 with $\ell := N_{\infty}(\mathcal{H}, \frac{1}{m}, m)$, we consider functions $h(x_1; \cdot), \ldots, h(x_\ell; \cdot)$ such that $\mathcal{H}_m(\boldsymbol{\xi})$ is contained in the union of balls $D_k := \{(h(x; \xi_1), \ldots, h(x; \xi_m)) | x \in \mathcal{X}, \sup_{\boldsymbol{\xi} \in \Xi^m} \sup_{i \in [m]} |h(x; \xi_i) - h(x_k; \xi_i)| \le 1/m\}, k \in [\ell]$. Then we apply the union bound to (EC.16) such that with probability at least $1 - \delta$:

$$\sqrt{\operatorname{Var}_{\hat{\mathbb{Q}}_m}[h(x_i;\xi)]} \ge \sqrt{1 - \frac{1}{m}} \sqrt{\operatorname{Var}_{\hat{\mathbb{Q}}}[h(x_i;\xi)]} - \frac{2M^2}{m} - M \sqrt{\frac{2\log(N_{\infty}(\mathcal{H}, \frac{1}{m}, m)/\delta)}{m}}, \forall i \in [\ell].$$

Besides, for any other $h(x; \cdot)$ with $x \notin \{x_1, \ldots, x_\ell\}$, we can always find one $h(x_k; \cdot)$ with $k \in [\ell]$ such that $\sup_{\boldsymbol{\xi} \in \Xi^m} \sup_{i \in [m]} |h(x; \xi_i) - h(x_k; \xi_i)| \leq \frac{1}{m}$ by the definition of the covering number ℓ .

Therefore, we have:

$$\begin{split} \sqrt{\mathrm{Var}_{\hat{\mathbb{Q}}_{m}}[h(x;\cdot)]} &= \sqrt{\mathbb{E}_{\hat{\mathbb{Q}}_{m}}[h^{2}(x;\cdot)] - (\mathbb{E}_{\hat{\mathbb{Q}}_{m}}[h(x;\cdot)])^{2}} \\ &\geq \sqrt{\mathbb{E}_{\hat{\mathbb{Q}}_{m}}[h^{2}(x_{k};\cdot)] - (\mathbb{E}_{\hat{\mathbb{Q}}_{m}}[h(x_{k};\cdot)])^{2} - 4M|\mathbb{E}_{\hat{\mathbb{Q}}_{m}}[h(x_{k};\cdot) - h(x;\cdot)]|} \\ &\geq \sqrt{\mathrm{Var}_{\hat{\mathbb{Q}}_{m}}[h(x_{k};\cdot)]} - 2\sqrt{M\frac{1}{m}} \\ &\geq \sqrt{1 - \frac{1}{m}}\sqrt{\mathrm{Var}_{\hat{\mathbb{Q}}}[h(x_{k};\cdot)]} - \frac{2M^{2}}{m} - M\sqrt{\frac{2\log(N_{\infty}(\mathcal{H},\frac{1}{m},m)/\delta)}{m}} - 2\sqrt{\frac{M}{m}} \\ &\geq \sqrt{1 - \frac{1}{m}}\sqrt{\mathrm{Var}_{\hat{\mathbb{Q}}}[h(x;\cdot)]} - \frac{2M^{2}}{m} - M\sqrt{\frac{2\log(N_{\infty}(\mathcal{H},\frac{1}{m},m)/\delta)}{m}} - 4\sqrt{\frac{M}{m}}, \end{split}$$

where the first inequality follows from $h(x; \cdot)$ being "close" to some $h(x_k; \cdot)$ from the covering number argument. And the second inequality follows from the ball size being $\frac{1}{m}$ and $\sqrt{a-b} \ge \sqrt{a} - \sqrt{b}$ when $\sqrt{a-b} \ge 0$. And the third inequality follows from the union bound above. The fourth inequality follows from $|\mathbb{E}_{\hat{\mathbb{Q}}}[h(x_k; \cdot) - h(x; \cdot)]| \le \mathbb{E}_{\hat{\mathbb{Q}}}[h(x_k; \xi) - h(x; \xi)] \le \frac{1}{m}$, i.e.:

$$\begin{split} \sqrt{\mathrm{Var}_{\hat{\mathbb{Q}}}[h(x_k;\cdot)]} &\geq \sqrt{\mathrm{Var}_{\hat{\mathbb{Q}}}[h(x;\cdot)] - 2M|\mathbb{E}_{\hat{\mathbb{Q}}}[h(x_k;\cdot) - h(x;\cdot)]|} \\ &\geq \sqrt{\mathrm{Var}_{\hat{\mathbb{Q}}}[h(x;\cdot)] - \sqrt{\frac{2M}{m}}}, \end{split}$$

Then denote $\operatorname{Comp}_m(\mathcal{H}) = 2\log(N_{\infty}(\mathcal{H}, \frac{1}{m}, m)/\delta)$, we obtain (EC.15).

EC.4.2.1. Proof of Theorem EC.3 We denote $\hat{Z}^{P-DRO}(x) := \sup_{\mathbb{P}:\chi^2(\mathbb{P},\hat{\mathbb{Q}}) \leq \varepsilon} \mathbb{E}_{\mathbb{P}}[h(x;\xi)]$ and the discrete approximation $\hat{Z}_m^{P-DRO}(x) := \sup_{\mathbb{P}:\chi^2(\mathbb{P},\hat{\mathbb{Q}}_m) \leq \varepsilon} \mathbb{E}_{\mathbb{P}}[h(x;\xi)]$ here. The key is to show that $\sup_{x \in \mathcal{X}} |\hat{Z}^{P-DRO}(x) - \hat{Z}_m^{P-DRO}(x)|$ is small so that we can borrow results from Theorem 1. In the beginning, we present the error decomposition between the empirical variance and the true variance under \mathbb{P}^* . That is, with probability at least $1 - \delta$:

$$\begin{aligned} \operatorname{Var}_{\hat{\mathbb{Q}}_{m}}[h(x;\xi)] - \operatorname{Var}_{\mathbb{P}^{*}}[h(x;\xi)] &= \left| \operatorname{Var}_{\hat{\mathbb{Q}}_{m}}[h(x;\xi)] - \operatorname{Var}_{\hat{\mathbb{Q}}}[h(x;\xi)] \right| + \left| \operatorname{Var}_{\hat{\mathbb{Q}}}[h(x;\xi)] - \operatorname{Var}_{\mathbb{P}^{*}}[h(x;\xi)] \right| \\ &\leq M^{2} \left(C_{1} \sqrt{\frac{\operatorname{Comp}_{m}(\mathcal{H})}{m}} + 3\sqrt{2\varepsilon} \right), \forall x \in \mathcal{X}, \end{aligned}$$

$$(EC.18)$$

where the first term in the inequality follows from the uniform Hoeffding inequality. And the second term in the inequality follows from the choice of ε such that $\chi^2(\mathbb{P}^*, \hat{\mathbb{Q}}) \leq \varepsilon$ and $\|h\|_{\infty} \leq M$ in (EC.9).

The main proof is divided into the following three steps.

Step 1: Variance Regularization. Following from Lemma EC.3, we have:

$$\sup_{\mathbb{P}:\chi^2(\mathbb{P},\hat{\mathbb{Q}})\leq\varepsilon} \mathbb{E}_{\mathbb{P}}[h(x;\xi)] \leq \mathbb{E}_{\hat{\mathbb{Q}}}[h(x;\xi)] + \sqrt{2\varepsilon} \operatorname{Var}_{\hat{\mathbb{Q}}}[h(x;\xi)], \quad (\text{EC.19})$$

$$\mathbb{E}_{\hat{\mathbb{Q}}_m}[h(x;\xi)] \le \sup_{\mathbb{P}:\chi^2(\mathbb{P},\hat{\mathbb{Q}}_m) \le \varepsilon} \mathbb{E}_{\mathbb{P}}[h(x;\xi)] \le \mathbb{E}_{\hat{\mathbb{Q}}_m}[h(x;\xi)] + \sqrt{2\varepsilon} \operatorname{Var}_{\hat{\mathbb{Q}}_m}[h(x;\xi)], \quad (\text{EC.20})$$

We now choose the required size m so that the equality condition of RHS holds in (EC.20).

Note that for any ε , the objective value $\sup_{\mathbb{P}:\chi^2(\mathbb{P},\hat{\mathbb{Q}}_m)\leq\varepsilon} \mathbb{E}_{\mathbb{P}}[h(x;\xi)]$ is equivalent to the optimal objective value of the following optimization problem:

$$\max_{p \in \mathbb{R}^m_+} \sum_{i=1}^m p_i h(x; \xi_i), \text{ s.t.}: \ \sum_{i=1}^m \left(p_i - \frac{1}{m} \right)^2 \le \frac{2\varepsilon}{m}, \sum_{i=1}^m p_i = 1.$$

The optimal objective value above is the same as RHS of (EC.20) if $\sqrt{2\varepsilon} \frac{h(x;\xi) - \mathbb{E}_{\hat{\mathbb{Q}}_m}[h(x;\xi)]}{\sqrt{\operatorname{Var}_{\hat{\mathbb{Q}}_m}[h(x;\xi)]}} \ge -1$. Since $h(x;\xi) \in [0, M], \forall x, \xi$, this condition holds if:

$$\operatorname{Var}_{\hat{\mathbb{Q}}_m}[h(x;\xi)] \ge 2\varepsilon M^2, \forall x \in \mathcal{X}.$$
(EC.21)

In general, we obtain the following variance-dependent lower bound of $\sup_{\mathbb{P}:\chi^2(\mathbb{P},\hat{\mathbb{Q}}_m)\leq\varepsilon}\mathbb{E}_{\mathbb{P}}[h(x;\xi)]$:

$$\sup_{\mathbb{P}:\chi^2(\mathbb{P},\hat{\mathbb{Q}}_m)\leq\varepsilon} \mathbb{E}_{\mathbb{P}}[h(x;\xi)] \geq \mathbb{E}_{\hat{\mathbb{Q}}_m}[h(x;\xi)] + \sqrt{\Delta \operatorname{Var}_{\hat{\mathbb{Q}}_m}[h(x;\xi)]}, \quad (\text{EC.22})$$

as long as $\operatorname{Var}_{\hat{\mathbb{O}}_m}[h(x;\xi)] \geq \Delta M^2$.

For any integer $L \ge 1$ and the output $\hat{\mathbb{Q}}$, we partition the decision space \mathcal{X} into the following regions $\mathcal{X}_1 \cup \ldots \mathcal{X}_{L+1} \cup \mathcal{X}_{L+2}$, where $\mathcal{X}_{L+2} = \{x \in \mathcal{X} : \operatorname{Var}_{\hat{\mathbb{Q}}}[h(x;\xi)] \ge 2\varepsilon M^2\}$, and:

$$\mathcal{X}_{\ell} = \left\{ x \in \mathcal{X} : \operatorname{Var}_{\hat{\mathbb{Q}}}[h(x;\xi)] \in \left[\frac{\ell-1}{L} 2\varepsilon M^2, \frac{\ell}{L} 2\varepsilon M^2\right) \right\}, \ell \in \{1, \dots, L+1\}.$$

We first choose the Monte Carlo size such that:

$$MC_1 \sqrt{\frac{\operatorname{Comp}_m(\mathcal{H})}{m}} =: \Delta_{\mathbb{E}} \le \frac{2\varepsilon M}{L},$$
 (EC.23)

so that with probability at least $1 - \delta$, following from (EC.18):

$$\left|\operatorname{Var}_{\hat{\mathbb{Q}}}[h(x;\xi)] - \operatorname{Var}_{\hat{\mathbb{Q}}_m}[h(x;\xi)]\right| \leq \frac{2\varepsilon M^2}{L}, \forall x \in \mathcal{X}.$$
(EC.24)

Step 2: Monte Carlo Error Decomposition. We partition the problem of bounding $\hat{Z}(x) - \hat{Z}_m(x)$ into the following different regimes of the decision space.

(2.1) $\forall x \in \mathcal{X}_{L+2}$, due to (EC.24), (EC.21) holds. Therefore by (EC.19) and (EC.22), we obtain:

$$\begin{split} \hat{Z}^{P-DRO}(x) - \hat{Z}_m^{P-DRO}(x) &\leq \mathbb{E}_{\hat{\mathbb{Q}}}[h(x;\xi)] + \sqrt{2\varepsilon \operatorname{Var}_{\hat{\mathbb{Q}}}[h(x;\xi)]} - \mathbb{E}_{\hat{\mathbb{Q}}_m}[h(x;\xi)] - \sqrt{2\varepsilon \operatorname{Var}_{\hat{\mathbb{Q}}_m}[h(x;\xi)]} \\ &= (\mathbb{E}_{\hat{\mathbb{Q}}}[h(x;\xi)] - \mathbb{E}_{\hat{\mathbb{Q}}_m}[h(x;\xi)]) + \sqrt{2\varepsilon}(\sqrt{\operatorname{Var}_{\hat{\mathbb{Q}}}[h(x;\xi)]} - \sqrt{\operatorname{Var}_{\hat{\mathbb{Q}}_m}[h(x;\xi)]}). \end{split}$$
(EC.25)

For the first term of RHS in (EC.25), we choose the Monte Carlo size m such that $C_1 M \sqrt{\frac{\text{Comp}_m(\mathcal{H})}{m}} := \Delta_{\mathbb{E}} \leq \frac{2\varepsilon M}{L}$ in (EC.14) in Lemma EC.5. Then, plugging (EC.14) and (EC.15) into (EC.25), with probability at least $1 - \delta$, $\forall x \in \mathcal{X}_{L+2}$, we have:

$$\begin{split} \hat{Z}^{P-DRO}(x) - \hat{Z}_m^{P-DRO}(x) &\leq \Delta_{\mathbb{E}} + \sqrt{2\varepsilon} \left(C_2 M \sqrt{\frac{\operatorname{Comp}_m(\mathcal{H})}{m}} + \left(1 - \sqrt{1 - \frac{1}{m}} \right) \sqrt{\operatorname{Var}_{\hat{\mathbb{Q}}}[h(x;\xi)]} + \frac{2M^2}{m} \right) \\ &\leq \Delta_{\mathbb{E}} + C_2 M \sqrt{\frac{2\varepsilon \operatorname{Comp}_m(\mathcal{H})}{m}} + \frac{\sqrt{2\varepsilon}(2M^2 + \operatorname{Var}_{\hat{\mathbb{Q}}}[h(x;\xi)])}{m} \\ &\leq C_3 \Delta_{\mathbb{E}} + \frac{3\sqrt{2\varepsilon}M^2}{m} \leq C'_3 \Delta_E, \end{split}$$

where C_3, C'_3 are numerical constants independent of the function complexity and sample size. The second inequality follows from the fact that TV distance is an IPM.

- (2.2) $\forall x \in \mathcal{X}_i, i \in \{1, \dots, L+1\}$, we have $\operatorname{Var}_{\widehat{\mathbb{Q}}_m}[h(x;\xi)] \ge \max\left\{\frac{i-2}{L}2\varepsilon M^2, 0\right\}$.
- (2.2.1) If $i \ge 2$, following (EC.19) and (EC.22) as well as the definition of \mathcal{X}_i , we have:

$$\begin{split} \hat{Z}^{P-DRO}(x) - \hat{Z}_{m}^{P-DRO}(x) &\leq \left(\mathbb{E}_{\hat{\mathbb{Q}}}[h(x;\xi)] - \mathbb{E}_{\hat{\mathbb{Q}}_{m}}[h(x;\xi)]\right) + \sqrt{\frac{i}{L}} 2\varepsilon \operatorname{Var}_{\hat{\mathbb{Q}}}[h(x;\xi)] - \sqrt{\frac{i-2}{L}} 2\varepsilon \operatorname{Var}_{\hat{\mathbb{Q}}_{m}}[h(x;\xi)] \\ &\leq \Delta_{\mathbb{E}} + \sqrt{\frac{2(i-2)\varepsilon}{L}} \left(\sqrt{\operatorname{Var}_{\hat{\mathbb{Q}}}[h(x;\xi)]} - \sqrt{\operatorname{Var}_{\hat{\mathbb{Q}}_{m}}[h(x;\xi)]}\right) + \sqrt{\frac{4\varepsilon}{L}} \operatorname{Var}_{\hat{\mathbb{Q}}}[h(x;\xi)] \\ &\leq \Delta_{\mathbb{E}} + \sqrt{\frac{2(i-2)\varepsilon}{L}} \frac{\operatorname{Var}_{\hat{\mathbb{Q}}}[h(x;\xi)] - \operatorname{Var}_{\hat{\mathbb{Q}}_{m}}[h(x;\xi)]}{\sqrt{\operatorname{Var}_{\hat{\mathbb{Q}}}[h(x;\xi)]} + \sqrt{\operatorname{Var}_{\hat{\mathbb{Q}}_{m}}[h(x;\xi)]}} + \sqrt{\frac{4\varepsilon}{L}} \frac{2i}{L} M^{2} \\ &\leq \Delta_{\mathbb{E}} + \sqrt{\frac{2(i-2)\varepsilon}{L}} \frac{2\varepsilon M^{2}/L}{2\sqrt{2(i-2)\varepsilon}M^{2}/L} + C_{4}' \sqrt{\frac{\varepsilon}{L}} M \leq \Delta_{\mathbb{E}} + C_{4} \frac{\varepsilon}{L} M + C_{4}' \sqrt{\frac{\varepsilon}{L}} M \\ &\qquad (\text{EC.26}) \end{split}$$

(2.2.2) If i = 1, following from the definition of \mathcal{X}_1 and (EC.19), we have:

$$\hat{Z}^{P-DRO}(x) - \hat{Z}_{m}^{P-DRO}(x) \leq \left(\mathbb{E}_{\hat{\mathbb{Q}}}[h(x;\xi)] - \mathbb{E}_{\hat{\mathbb{Q}}_{m}}[h(x;\xi)]\right) + \sqrt{\frac{2\varepsilon}{L}} \operatorname{Var}_{\hat{\mathbb{Q}}}[h(x;\xi)] \leq \Delta_{\mathbb{E}} + \frac{2\varepsilon M}{L}.$$
(EC.27)

In general, combining cases in (2.2), with probability at least $1 - \delta$, if $\frac{\varepsilon}{L} \leq \sqrt{\frac{\varepsilon}{L}} \leq 1$, then:

$$\hat{Z}^{P-DRO}(x) - \hat{Z}_m^{P-DRO}(x) \le C_0 \sqrt{\frac{\varepsilon}{L}} M, \forall x \in \mathcal{X} \setminus \mathcal{X}_{L+2}.$$
(EC.28)

Step 3: Generalization Error Decomposition. Plugging the solution x^{P-DRO_m} into (EC.28), we have:

$$Z(x^{\mathsf{P}-\mathsf{DRO}_m}) - \hat{Z}_m^{\mathcal{P}-\mathcal{DRO}}(x^{\mathsf{P}-\mathsf{DRO}_m})$$

$$\leq \hat{Z}^{\mathcal{P}-\mathcal{DRO}}(x^{\mathsf{P}-\mathsf{DRO}_m}) - \hat{Z}_m^{\mathcal{P}-\mathcal{DRO}}(x^{\mathsf{P}-\mathsf{DRO}_m}) \leq \begin{cases} \Delta_{\mathbb{E}} + C_0 \sqrt{\frac{\varepsilon}{L}} M, & \text{if } x^{\mathsf{P}-\mathsf{DRO}_m} \notin \mathcal{X}_{L+2} \\ C'_0 \Delta_{\mathbb{E}}, & \text{otherwise} \end{cases}.$$
(EC.29)

for some constant C_0 when L is large. The first inequality follows from Assumption 1 and Theorem 1, with probability at least $1 - \delta$, $\mathbb{P}^* \in \hat{\mathcal{A}}$ when $\varepsilon \ge \Delta(\delta, \Theta)$. Besides,

$$\hat{Z}_{m}^{P-DRO}(x^{*}) - Z(x^{*}) \leq (\mathbb{E}_{\hat{\mathbb{Q}}_{m}}[h(x^{*};\xi)] - \mathbb{E}_{\mathbb{P}^{*}}[h(x^{*};\xi)]) + \sqrt{2\varepsilon \operatorname{Var}_{\hat{\mathbb{Q}}_{m}}[h(x^{*};\xi)]}.$$
(EC.30)

The first term of RHS in (EC.30) can be further bounded by Bernstein inequality. That is, with probability at least $1 - \delta$:

$$\begin{split} \mathbb{E}_{\hat{\mathbb{Q}}_{m}}[h(x^{*};\xi)] - \mathbb{E}_{\mathbb{P}^{*}}[h(x^{*};\xi)] &\leq (\mathbb{E}_{\hat{\mathbb{Q}}_{m}}[h(x^{*};\xi)] - \mathbb{E}_{\hat{\mathbb{Q}}}[h(x^{*};\xi)]) + (\mathbb{E}_{\hat{\mathbb{Q}}}[h(x^{*};\xi)] - \mathbb{E}_{\mathbb{P}^{*}}[h(x^{*};\xi)]) \\ &\leq \sqrt{\frac{2\mathrm{Var}_{\hat{\mathbb{Q}}}[h(x^{*};\xi)]\log(1/\delta)}{m}} + \frac{\|h(x^{*};\cdot)\|_{\infty}\log(1/\delta)}{3m} + \sqrt{2\varepsilon}\mathrm{Var}_{\mathbb{P}^{*}}[h(x^{*};\xi)] \\ &\leq \|h(x^{*};\cdot)\|_{\infty} \left(\sqrt{\frac{2\log(1/\delta)}{m}} + \frac{\log(1/\delta)}{3m}\right) + \sqrt{2\varepsilon}\mathrm{Var}_{\mathbb{P}^{*}}[h(x^{*};\xi)]. \end{split}$$
(EC.31)

Following (EC.17), with probability at least $1 - \delta$, the second term of RHS in (EC.30) can be bounded by:

$$\sqrt{2\varepsilon \operatorname{Var}_{\hat{\mathbb{Q}}_m}[h(x^*;\xi)]} \le \sqrt{2\varepsilon \operatorname{Var}_{\hat{\mathbb{Q}}}[h(x^*;\xi)]} + 2\|h(x^*;\cdot)\|_{\infty} \sqrt{\frac{\varepsilon \log(1/\delta)}{m}}.$$
(EC.32)

Then following the same decomposition procedure,

$$\begin{split} Z(x^{\mathsf{P}-\mathsf{DRO}_m}) - Z(x^*) &\leq (Z(x^{\mathsf{P}-\mathsf{DRO}_m}) - \hat{Z}_m^{P-DRO}(x^{\mathsf{P}-\mathsf{DRO}_m})) + (\hat{Z}_m^{P-DRO}(x^*) - Z(x^*)) \\ &\leq 2\mathcal{E}_{\chi}^2 + C_1 \sqrt{\frac{\varepsilon}{L}} M \mathbb{I}_{\{x^{\mathsf{P}-\mathsf{DRO}_m} \in \mathcal{X}_{L+2}\}}, \end{split}$$

where the second inequality follows from the observation that the error $Z(x^{p-DRO_m}) - \hat{Z}_m(x^{p-DRO_m})$ in (EC.29) is bounded by $\hat{Z}_m(x^*) - Z(x^*)$ in (EC.30) when the required sample size m is chosen as the way in Theorem EC.3. Therefore, we can attain the given generalization bound. **EC.4.2.2. Proof of Theorem EC.4** Before presenting the proof, we introduce the following lemma demonstrating the regularization effects of the 1-Wasserstein DRO model:

LEMMA EC.7 (Extracted from Theorem 6.3 of Esfahani and Kuhn (2018)). Suppose $h(x;\xi)$ is Lipschitz continuous and convex w.r.t. ξ and Ξ is unbounded. There exists $\xi_0 \in \Xi$ such that $\limsup_{\|\tilde{\xi}-\xi_0\|\to\infty} \frac{h(x;\xi)-h(x;\xi_0)}{\|\tilde{\xi}-\xi_0\|} = \|h(x;\cdot)\|_{Lip}$, Then for any $\hat{\mathbb{P}}$ we have:

$$\sup_{V_1(\mathbb{P},\hat{\mathbb{P}})\leq\varepsilon} \mathbb{E}_{\mathbb{P}}[h(x;\xi)] = \mathbb{E}_{\hat{\mathbb{P}}}[h(x;\xi)] + \varepsilon \|h(x;\cdot)\|_{Lip}.$$

Proof of Theorem EC.4. On one hand, with probability at least $1 - \delta$, we have:

ı

$$\begin{split} \mathbb{E}_{\mathbb{P}^*}[h(x^{\mathsf{P}-\mathsf{DRO}_m};\xi)] &\leq \sup_{\mathbb{P}:W_1(\mathbb{P},\hat{\mathbb{Q}}) \leq \varepsilon} \mathbb{E}_{\mathbb{P}}[h(x^{\mathsf{P}-\mathsf{DRO}_m};\xi)] \\ &= \mathbb{E}_{\hat{\mathbb{Q}}}[h(x^{\mathsf{P}-\mathsf{DRO}_m};\xi)] + \varepsilon \|h(x^{\mathsf{P}-\mathsf{DRO}_m};\cdot)\|_{\mathrm{Lip}} \\ &= \mathbb{E}_{\hat{\mathbb{Q}}}[h(x^{\mathsf{P}-\mathsf{DRO}_m};\xi)] + \left(\sup_{\mathbb{P}:W_1(\mathbb{P},\hat{\mathbb{Q}}_m) \leq \varepsilon} \mathbb{E}_{\mathbb{P}}[h(x^{\mathsf{P}-\mathsf{DRO}_m};\xi)] - \mathbb{E}_{\hat{\mathbb{Q}}_m}[h(x^{\mathsf{P}-\mathsf{DRO}_m};\xi)]\right), \\ &\qquad (\mathrm{EC.33}) \end{split}$$

where the first inequality follows from $W_1(\mathbb{P}^*, \hat{\mathbb{Q}}) \leq \varepsilon$ under the ambiguity size $\varepsilon \geq \Delta(\delta, \Theta)$. The first and second equalities follow from Lemma EC.7 when taking the distribution center $\hat{\mathbb{P}}$ to be $\hat{\mathbb{Q}}$ and $\hat{\mathbb{Q}}_m$ respectively.

On the other hand, we have:

$$\sup_{\mathbb{P}:W_1(\mathbb{P},\hat{\mathbb{Q}}_m)\leq\varepsilon} \mathbb{E}_{\mathbb{P}}[h(x^*;\xi)] \leq \mathbb{E}_{\hat{\mathbb{Q}}_m}[h(x^*;\xi)] + \varepsilon \|h(x^*;\cdot)\|_{\mathrm{Lip}}$$
$$\leq \mathbb{E}_{\hat{\mathbb{Q}}_m}[h(x^*;\xi)] + (\mathbb{E}_{\mathbb{P}^*}[h(x^*;\xi)] - \mathbb{E}_{\hat{\mathbb{Q}}}[h(x^*;\xi)]) + 2\varepsilon \|h(x^*;\cdot)\|_{\mathrm{Lip}}$$

Therefore, we have:

$$\begin{split} \mathcal{E}(x^{\mathsf{p}-\mathsf{DRO}_m}) &\leq \left(\mathbb{E}_{\mathbb{P}^*}[h(x^{\mathsf{p}-\mathsf{DRO}_m};\xi)] - \sup_{\mathbb{P}:W_1(\mathbb{P},\hat{\mathbb{Q}}_m) \leq \varepsilon} \mathbb{E}_{\mathbb{P}}[h(x^{\mathsf{p}-\mathsf{DRO}_m};\xi)] \right) + \left(\sup_{\mathbb{P}:W_1(\mathbb{P},\hat{\mathbb{Q}}_m) \leq \varepsilon} \mathbb{E}_{\mathbb{P}}[h(x^*;\xi)] - \mathbb{E}_{\mathbb{P}^*}[h(x^*;\xi)] \right) \\ &\leq 2 \|h(x^*;\cdot)\|_{\mathrm{Lip}} \varepsilon + 2 \sup_{x \in \mathcal{X}} \left| \mathbb{E}_{\hat{\mathbb{Q}}}[h(x;\xi)] - \mathbb{E}_{\hat{\mathbb{Q}}_m}[h(x;\xi)] \right| \\ &\leq 2 \|h(x^*;\cdot)\|_{\mathrm{Lip}} \varepsilon + 2C_1 M \sqrt{\frac{\mathrm{Comp}_m(\mathcal{H})}{m}}. \end{split}$$

Then the required sample size m is chosen such that the second term $C_1 M \sqrt{\frac{\operatorname{Comp}_m(\mathcal{H})}{m}}$ above is smaller than $\|h(x^*;\cdot)\|_{\operatorname{Lip}}\varepsilon$.

EC.4.3. Generalization Results for *p*-Wasserstein Distance

In this part, we extend the result of bounding the Monte Carlo sampling error to the case when d is taken as p-Wasserstein distance with $p \in (1, 2]$.

DEFINITION EC.3 (*p*-WASSERSTEIN DISTANCE). *p*-Wasserstein distance $(1 \le p < \infty)$ between two distributions \mathbb{P} and \mathbb{Q} supported on Ξ is defined as:

$$W_p(\mathbb{P},\mathbb{Q}) = \inf_{\Pi \in \mathcal{M}(\Xi \times \Xi)} \left\{ \left(\int_{\Xi \times \Xi} \|x - y\|^p \Pi(dx, dy) \right)^{\frac{1}{p}} : \Pi_x = \mathbb{P}, \Pi_y = \mathbb{Q} \right\},$$

where Π_x and Π_y are the marginal distributions of Π .

We present the following lemma establishing the regularization effect of *p*-Wasserstein distance.

LEMMA EC.8 (Extracted from Lemma 1 in Gao et al. (2022)). Suppose some mild conditions hold for \mathcal{H} (i.e. the same conditions of Assumption 1 and 2 from Gao et al. (2022), only replacing \mathcal{F} there with \mathcal{H}). Consider p-Wasserstein distance with $p \in (1,2]$, for any distribution $\hat{\mathbb{Q}}$, there exists C > 0 such that:

$$\left|\sup_{\mathbb{P}:W_p(\mathbb{P},\hat{\mathbb{Q}})\leq\varepsilon}\mathbb{E}_{\mathbb{P}}[h(x;\xi)] - \mathbb{E}_{\hat{\mathbb{Q}}}[h(x;\xi)] - \varepsilon \mathcal{V}_{\hat{\mathbb{Q}},q}(h(x;\cdot))\right| \leq C\varepsilon^p.$$

where $\mathcal{V}_{\hat{\mathbb{Q}},q}(h(x;\cdot))$ is the L_q norm of the vectorized random variable $\nabla_{\xi}h(x;\xi)$ under the measure $\hat{\mathbb{Q}}$ with $\frac{1}{p} + \frac{1}{q} = 1$.

We abbreviate $h := h(x; \cdot), h^* := h(x^*; \cdot)$ in the following.

COROLLARY EC.1. Suppose Assumption 1 in the main body and Assumption 1 and 2 in Gao et al. (2022) hold. The size of the ambiguity set $\varepsilon \ge \Delta(\delta, \Theta)$, when d is p-Wasserstein distance with $p \in (1, 2]$, if the Monte Carlo size satisfies:

$$m \ge \max\left\{ \left(\frac{C_1 + C_2 \tilde{M} \sqrt{Comp_m(\partial(\mathcal{H}))}}{\mathcal{V}_{\mathbb{P}^*,q}(h^*)} \right)^q, C_0 \left(\frac{M}{\varepsilon \mathcal{V}_{\mathbb{P}^*,q}(h^*)} \right)^2 Comp_m(\mathcal{H}) \right\},$$

where $\tilde{M} := \sup_{x \in \mathcal{X}, \xi \in \Xi} \|\nabla_{\xi} h(x;\xi)\|_2$ and $\partial(\mathcal{H}) = \left\{ \|\nabla_{\xi} h(x;\xi)\|_2^q : x \in \mathcal{X} \right\}$ for some constants C_0, C_1, C_2 , Then with probability at least $1 - \delta$, we have $\mathcal{E}(x^{\text{P-DRO}_m}) \leq 4\varepsilon \mathcal{V}_{\mathbb{P}^*,q}(h(x^*;\cdot)) + C\varepsilon^p$.

Proof of Corollary EC.1. Following from the result in Lemma EC.8, we have:

$$\begin{split} \mathbb{E}_{\mathbb{P}^*}[h] - \sup_{\mathbb{P}: W_p(\mathbb{P}, \hat{\mathbb{Q}}_m) \le \varepsilon} \mathbb{E}_{\mathbb{P}}[h] \le \sup_{\mathbb{P}: W_p(\mathbb{P}, \hat{\mathbb{Q}}) \le \varepsilon} \mathbb{E}_{\mathbb{P}}[h] - \sup_{\mathbb{P}: W_p(\mathbb{P}, \hat{\mathbb{Q}}_m) \le \varepsilon} \mathbb{E}_{\mathbb{P}}[h] \\ \le (\mathbb{E}_{\hat{\mathbb{Q}}}[h] - \mathbb{E}_{\hat{\mathbb{Q}}_m}[h]) + \varepsilon(\mathcal{V}_{\hat{\mathbb{Q}}, q}(h) - \mathcal{V}_{\hat{\mathbb{Q}}_m, q}(h)) + 2C\varepsilon^p. \end{split}$$

Therefore, we obtain:

$$\begin{aligned} \mathcal{E}(x^{\mathsf{p-DRO}_m}) &\leq 2\varepsilon \mathcal{V}_{\mathbb{P}^*,q}(h^*) + C\varepsilon^p + \sup_{h \in \mathcal{H}} \left| \mathbb{E}_{\mathbb{P}}[h] - \mathbb{E}_{\hat{\mathbb{Q}}_m}[h] \right| + \varepsilon \sup_{h \in \mathcal{H}} \left| \mathcal{V}_{\hat{\mathbb{Q}},q}(h) - \mathcal{V}_{\hat{\mathbb{Q}}_m,q}(h) \right| \\ &\leq 2\varepsilon \mathcal{V}_{\mathbb{P}^*,q}(h^*) + C\varepsilon^p + C_0 M \sqrt{\frac{\operatorname{Comp}_m(\mathcal{H})}{m}} + \varepsilon \left[C_1 + C_2 \tilde{M} \sqrt{\operatorname{Comp}_m(\partial(\mathcal{H}))} \right] m^{\frac{1}{p}-1}, \end{aligned}$$

And the last term of the second inequality follows from the uniform concentration inequality of L_p -norm for $\sup_{h \in \mathcal{H}} |\mathcal{V}_{\hat{\mathbb{Q}},q}(h) - \mathcal{V}_{\hat{\mathbb{Q}}_m,q}(h)|$. Specifically, following from Theorem 6.10 in Boucheron et al. (2013) and Lemma 7 in Duchi and Namkoong (2021), $\forall h \in \mathcal{H}$, with probability at least $1 - \delta$:

$$|\mathcal{V}_{\hat{\mathbb{Q}}_{m,q}}(h) - \mathbb{E}[\mathcal{V}_{\hat{\mathbb{Q}}_{m,q}}(h)]| \le \tilde{M}m^{-\frac{1}{q}}\sqrt{\log(1/\delta)}.$$

Then following the same covering number argument to $\partial(\mathcal{H})$ as Lemma EC.6, with probability at least $1 - \delta$, we have:

$$|\mathcal{V}_{\hat{\mathbb{Q}}_m,q}(h) - \mathbb{E}[\mathcal{V}_{\hat{\mathbb{Q}}_m,q}(h)]| \le C_2 \tilde{M} m^{-\frac{1}{q}} \sqrt{\operatorname{Comp}_m(\partial(\mathcal{H}))}, \forall h \in \mathcal{H}.$$
(EC.34)

Following from Lemma 9 in Duchi and Namkoong (2021) and the definition of $\mathcal{V}_{\mathbb{Q},q}(h)$, we have:

$$\mathcal{V}_{\hat{\mathbb{Q}},q}(h) - \frac{2}{p}\sqrt{C}n^{-\frac{1}{q}} \le \mathbb{E}[\mathcal{V}_{\hat{\mathbb{Q}}_{m,q}}(h)] \le \mathcal{V}_{\hat{\mathbb{Q}},q}(h).$$
(EC.35)

Combining (EC.34) and (EC.35), we would obtain the bound for $\sup_{h \in \mathcal{H}} |\mathcal{V}_{\hat{\mathbb{Q}},q}(h) - \mathcal{V}_{\hat{\mathbb{Q}}_{m,q}}(h)|$. Finally, the required Monte Carlo sample size m is chosen such that:

$$\max\left\{C_0 M \sqrt{\frac{\operatorname{Comp}_m(\mathcal{H})}{m}}, \varepsilon \left[C_1 + C_2 \tilde{M} \sqrt{\operatorname{Comp}_m(\partial(\mathcal{H}))}\right] m^{\frac{1}{p}-1}\right\} \le \varepsilon \mathcal{V}_{\mathbb{P}^*, q}(h^*).$$

EC.4.4. Proof of Theorem 5

Denote $x^{\text{P-ERM}_m} \in \arg\min_{x \in \mathcal{X}} \mathbb{E}_{\hat{\mathbb{Q}}_m}[h(x;\xi)], \hat{Z}^{P-ERM}(x) := \mathbb{E}_{\hat{\mathbb{Q}}}[h(x;\xi)]$ and \mathcal{E}_P being the upper bound of $Z(x^{\text{P-ERM}}) - Z(x)$. The result is directly from Lemma EC.4 and Theorem 2. Specifically, we have:

$$Z(x^{\mathsf{P}-\mathsf{ERM}_m}) - Z(x^*) \leq \mathcal{E}_P + 2\sup_{x \in \mathcal{X}} \left| \mathbb{E}_{\hat{\mathbb{Q}}}[h(x;\xi)] - \mathbb{E}_{\hat{\mathbb{Q}}_m}[h(x;\xi)] \right|$$
$$\leq \mathcal{E}_P + 2\left(\sqrt{\frac{\hat{Z}^{P-ERM}(x^{\mathsf{P}-\mathsf{ERM}})\mathrm{Comp}_m(\mathcal{H})M}{m}} + \frac{\mathrm{Comp}_m(\mathcal{H})M}{m} \right) \qquad (\text{EC.36})$$
$$\leq \mathcal{E}_P + 3\left(\sqrt{\frac{(Z(x^*) + \mathcal{E}_P)\mathrm{Comp}_m(\mathcal{H})M}{m}} \right) \leq 2\mathcal{E}_P,$$

where the second inequality in (EC.36) follows from Lemma EC.4 since $x^{\text{p-ERM}} \in \arg\min_{x \in \mathcal{X}} \mathbb{E}_{\hat{\mathbb{Q}}}[h(x;\xi)]$. And the third inequality in (EC.36) follows from the Monte Carlo size $m \geq \frac{M\text{Comp}_m(\mathcal{H})}{Z(x^*) + \mathcal{E}_P}$ and a result of inequalities based on Theorem 2:

$$\hat{Z}^{P-ERM}(x^{\text{P-ERM}}) \le \hat{Z}^{P-ERM}(x^*) = Z(x^*) + (\hat{Z}^{P-ERM}(x^*) - Z(x^*)) \le Z(x^*) + \mathcal{E}_P.$$

The fourth inequality in (EC.36) follows from $m \ge \frac{(Z(x^*) + \mathcal{E}_P)M\operatorname{Comp}_m(\mathcal{H})}{\mathcal{E}_P^2}$.

EC.4.5. A Short Discussion of Stochastic Approximation Methods

Besides the SAA approach mentioned in the main body, stochastic approximation (SA) comprises another common approach to solve stochastic optimization problems with underlying continuous distribution $\hat{\mathbb{Q}}$. In SA, we apply stochastic gradient descent to obtain a batch of samples from $\hat{\mathbb{Q}}$ at each step of each iteration. For example, in the P-ERM case $(\min_{x \in \mathcal{X}} \mathbb{E}_{\hat{\mathbb{Q}}}[h(x;\xi)])$, we can obtain a solution \hat{x} with the expected generalization error after a polynomial number of iterations w.r.t. $\frac{1}{2}(\gamma > 0)$ (such as Nemirovski et al. (2009)):

$$\mathbb{E}_{\hat{x}}[Z(\hat{x}) - Z(x^*)] \le \mathcal{E}(x^{\mathsf{P}-\mathsf{ERM}}) + \gamma.$$
(EC.37)

Additionally, we can express our optimization problem as $\min_{x,y \in \mathcal{X} \times \mathcal{Y}} \mathbb{E}_{\hat{\mathbb{Q}}}[G(x,y)]$ for some auxiliary variable y and apply SA for some DRO formulations such as f-divergence $(y = (\lambda, \mu)$ in the dual problem).

EC.5. Further Details and Proofs for Section 5.1

Besides the notations in Section 5.1, we denote $x^{tr} \in \arg\min_{x \in \mathcal{X}} \{Z^{tr}(x) := \mathbb{E}_{\mathbb{P}^{tr}}[h(x;\xi)]\}$ and $\hat{\mathbb{P}}_n^{tr}$ as the empirical distribution of the training set. We show how each bound under distribution shifts is derived to explain the rationale of the curve shape in Figure 1(b). We use χ^2 -divergence between \mathbb{P}^{te} and \mathbb{P}^{tr} to evaluate the extent of distribution shifts. We also assume $\operatorname{Var}_{\mathbb{P}^{tr}}[h(x^{tr};\xi)] \approx$ $\operatorname{Var}_{\mathbb{P}_{te}}[h(x^*;\xi)]$, i.e. "variability" does not change across shifts. For each data-driven solution \hat{x} being a minimizer of $\hat{Z}(\cdot)$ where $\hat{Z}(\cdot)$ is some objective estimated from the training data, we have:

$$Z^{te}(\hat{x}) - Z^{te}(x^*) = [Z^{te}(\hat{x}) - \hat{Z}(\hat{x})] + [\hat{Z}(\hat{x}) - \hat{Z}(x^*)] + [\hat{Z}(x^*) - Z^{te}(x^*)],$$

where the middle term $[\hat{Z}(\hat{x}) - \hat{Z}(x^*)]$ is at most 0. Then we only need to bound:

$$[Z^{te}(\hat{x}) - \hat{Z}(\hat{x})] + [\hat{Z}(x^*) - Z^{te}(x^*)], \qquad (\text{EC.38})$$

where the second term in (EC.38) can be further decomposed in the form of $\mathcal{V}_d(x^*)d(\mathbb{P}^{tr},\mathbb{P}^{te})$:

$$(\hat{Z}(x^*) - Z^{tr}(x^*)) + (Z^{tr}(x^*) - Z^{te}(x^*)) \le \hat{Z}(x^*) - Z^{tr}(x^*) + \mathcal{V}_d(x^*)d(\mathbb{P}^{tr}, \mathbb{P}^{te}).$$

For example, using Lemma EC.3, we have: $Z^{tr}(x^*) - Z^{te}(x^*) \le \sqrt{2\chi^2(\mathbb{P}^{tr}, \mathbb{P}^{te})\operatorname{Var}_{\mathbb{P}^{te}}[h(x^*;\xi)]}$.

The term $\Delta^* := Z^{tr}(x^*) - Z^{te}(x^*) \leq \mathcal{V}_d(x^*) d(\mathbb{P}^{tr}, \mathbb{P}^{te})$ cannot be avoided in generalization error bounds across all methods. That is why we set the minimum value in the y-axis as $\mathcal{V}_d(x^*) d(\mathbb{P}^{tr}, \mathbb{P}^{te})$ in Figure 1(b). When comparing the generalization error bound in each method, we focus on the additional error term, in addition to Δ^* and the error without distribution shifts.

EC.5.1. Generalization Errors of Existing ERM and DRO Approaches under Distribution Shifts

$$\begin{split} & ERM. \text{ Consider } x^{\text{NP-ERM}} \in \arg\min_{x \in \mathcal{X}} \left(\hat{Z}^{ERM}(x) := \mathbb{E}_{\hat{\mathbb{P}}_n^{tr}}[h(x;\xi)] \right). \text{ Denote } \mathcal{E}^{ERM}(\mathbb{P}^{tr},\mathcal{H}) \text{ as the generalization error of NP-ERM in Lemma EC.4 while replacing } Z, x^* \text{ there with } Z^{tr}, x^{tr}, \text{ and } \mathcal{E}^{ERM}(\mathbb{P}^{tr}, \mathbb{P}^{te}, \mathcal{H}) := d(\mathbb{P}^{te}, \mathbb{P}^{tr}) M^{\frac{3}{4}} \left(\frac{\operatorname{Comp}_n(\mathcal{H})}{n} \right)^{\frac{1}{4}}. \text{ Then:} \end{split}$$

$$\begin{split} Z^{te}(x^{\text{NP-ERM}}) - \hat{Z}^{tr}(x^{\text{NP-ERM}}) &= [Z^{te}(x^{\text{NP-ERM}}) - Z^{tr}(x^{\text{NP-ERM}})] + [Z^{tr}(x^{\text{NP-ERM}}) - \hat{Z}^{ERM}(x^{\text{NP-ERM}})] \\ &\leq [Z^{te}(x^{\text{NP-ERM}}) - Z^{tr}(x^{\text{NP-ERM}})] + \mathcal{E}^{ERM}(\mathbb{P}^{tr}, \mathcal{H}), \end{split}$$

where the first term above can be further bounded by:

$$\begin{split} Z^{te}(x^{\mathtt{NP-ERM}}) - Z^{tr}(x^{\mathtt{NP-ERM}}) &= \mathbb{E}_{\mathbb{P}^{tr}} \left[\left(\frac{d\mathbb{P}^{te}}{d\mathbb{P}^{tr}} - 1 \right) h(x^{\mathtt{NP-ERM}}; \xi) \right] \leq \sqrt{2\chi^2(\mathbb{P}^{te}, \mathbb{P}^{tr}) \operatorname{Var}_{\mathbb{P}^{tr}}[h(x^{\mathtt{NP-ERM}}; \xi)]} \\ &\leq \sqrt{2\chi^2(\mathbb{P}^{te}, \mathbb{P}^{tr}) \left(\mathbb{E}_{\mathbb{P}^{tr}}[h^2(x^{tr}; \xi)] + M\sqrt{\frac{\operatorname{Comp}_n(\mathcal{H})M}{n}} \right)} \\ &\leq \chi^2(\mathbb{P}^{te}, \mathbb{P}^{tr}) \mathcal{V}_d(x^*) + d(\mathbb{P}^{te}, \mathbb{P}^{tr}) M^{\frac{3}{4}} \left(\frac{\operatorname{Comp}_n(\mathcal{H})}{n} \right)^{\frac{1}{4}} \\ &= \Delta^* + \mathcal{E}^{ERM}(\mathbb{P}^{tr}, \mathbb{P}^{te}, \mathcal{H}), \end{split}$$

where the first inequality follows from $\mathbb{E}_{\mathbb{P}^{tr}}[h^2(x^{\mathbb{NP}-\mathbb{ERM}};\xi)] - \mathbb{E}_{\mathbb{P}^{tr}}[h^2(x^{tr};\xi)] \leq 2M(Z^{tr}(x^{\mathbb{NP}-\mathbb{ERM}}) - Z^{tr}(x^{tr}))$. Then we use Lemma EC.4 to bound it further. Thus the generalization error is bounded by:

$$Z^{te}(x^{\text{NP-ERM}}) - Z^{te}(x^*) \leq \mathcal{E}^{ERM}(\mathbb{P}^{tr}, \mathbb{P}^{te}, \mathcal{H}) + \mathcal{E}^{ERM}(\mathbb{P}^{tr}, \mathcal{H}) + \Delta^*.$$

Therefore, we incur an additional term $\mathcal{E}^{ERM}(\mathbb{P}^{tr},\mathbb{P}^{te},\mathcal{H})$ in the error bound compared with the case without distribution shifts. See similar results in Ben-David et al. (2010), Lee and Raginsky (2018).

Then, we consider the standard (nonparametric) DRO problem, i.e.:

$$x^{\texttt{NP-DRO}} \in \operatorname*{arg\,min}_{x \in \mathcal{X}} \left\{ \hat{Z}^{DRO}(x) := \max_{\mathbb{Q}: d(\mathbb{Q}, \hat{\mathbb{P}}_n^{tr}) \leq \varepsilon} \mathbb{E}_{\mathbb{Q}}[h(x; \xi)] \right\}.$$

DRO from the regularization perspective. If we choose the ambiguity size $\varepsilon = O\left(\left(\frac{\operatorname{Comp}_n(\mathcal{H})}{n}\right)^{\beta}\right)$, (EC.3) holds when replacing Z, x^* there with Z^{tr}, x^{tr} . After the replacement, we denote $\mathcal{E}^{DRO_1}(\mathbb{P}^{tr}, \mathcal{H}; \mathcal{A})$ as that generalization error bound. And denote $\mathcal{E}^{DRO}(\mathbb{P}^{tr}, \mathbb{P}^{te}, \mathcal{H}) := d(\mathbb{P}^{te}, \mathbb{P}^{tr}) \mathcal{V}_d^{\frac{1}{2}}(x^*) M^{\frac{1}{2}}(\frac{\operatorname{Comp}_n(\mathcal{H})}{n})^{\frac{1}{4}}$. Following the same error decomposition above, we obtain the following bound:

$$\begin{split} Z^{te}(x^{\texttt{NP-DR0}}) - Z^{te}(x^*) &\leq \sqrt{d(\mathbb{P}^{te}, \mathbb{P}^{tr}) \left(\mathcal{V}_d^2(x^*) + M\mathcal{V}_d(x^*) \sqrt{\frac{\text{Comp}_n(\mathcal{H})}{n}}\right)} + \mathcal{E}^{DRO}(\mathbb{P}^{tr}, \mathcal{H}; \mathcal{A}) \\ &\leq \mathcal{E}^{DRO}(\mathbb{P}^{tr}, \mathbb{P}^{te}, \mathcal{H}) + \Delta^* + \mathcal{E}^{DRO_1}(\mathbb{P}^{tr}, \mathcal{H}; \mathcal{A}). \end{split}$$

Therefore, we incur an additional term $\mathcal{E}^{DRO}(\mathbb{P}^{tr},\mathbb{P}^{te},\mathcal{H})$ in the error bound compared with the case without distribution shifts. This term is smaller than $\mathcal{E}^{ERM}(\mathbb{P}^{tr},\mathbb{P}^{te},\mathcal{H})$ but still depends on $\operatorname{Comp}(\mathcal{H})$.

We see that the generalization error in each method above incurs an additional term $\mathcal{E}^{\cdot}(\mathbb{P}^{tr},\mathbb{P}^{te},\mathcal{H})$, i.e., $\frac{C}{n^{1/4}}$ for a large C depending on $\operatorname{Comp}_n(\mathcal{H})$. When the sample size is small, generalization error bounds under distribution shifts for these methods are larger than that of P-DRO (see Corollary 2). That is why we draw the curve shape for these two methods in Figure 1(b) when n is small. We do not draw the curve of the generalization error bound for the nonparametric DRO method from the robustness perspective but mention it here for completeness.

DRO from the robustness perspective. When d is an IPM, if we choose the size $\varepsilon \geq d(\mathbb{P}^{te}, \mathbb{P}^{tr}) + O\left(n^{-1/g(D_{\varepsilon})}\right)$, then (EC.4) holds when replacing Z, x^* there with Z^{tr}, x^{tr} . After the replacement, we denote $\mathcal{E}^{DRO_2}(\mathbb{P}^{tr}, \mathcal{H}; \mathcal{A})$ as that generalization error bound. We have:

$$Z^{te}(x^{\mathbb{N}\mathsf{P}-\mathsf{D}\mathsf{R}\mathsf{O}}) - Z^{te}(x^*) \leq \mathcal{V}_d(x^*)(n^{-1/g(D_{\xi})} + d(\mathbb{P}^{te}, \mathbb{P}^{tr}))$$

$$\leq \mathcal{E}^{DRO_2}(\mathbb{P}^{tr}, \mathcal{H}; \mathcal{A}) + \Delta^*.$$
 (EC.39)

In the case of the 1-Wasserstein DRO model under distribution shifts, the bound would be typical of the order $\|h(x^*; \cdot)\|_{Lip} \left(n^{-1/D_{\xi}} + d(\mathbb{P}^{tr}, \mathbb{P}^{te})\right)$ (see Theorem E.3 in Zeng and Lam (2022)).

EC.5.2. Proofs of Corollaries 2 and 3

Before presenting the results, we introduce the following lemma, which indicates (17) in Assumption 2 holds for some c_1, c_2 .

LEMMA EC.9 (Pseudo triangle inequality for some *f*-divergence). Suppose the three distributions $\mathbb{P}^{te}, \mathbb{P}^{tr}, \hat{\mathbb{Q}}$ have the same support, we have:

$$\chi^{2}(\mathbb{P}^{te},\hat{\mathbb{Q}}) \leq 2 \left\| \frac{d\mathbb{P}^{tr}}{d\hat{\mathbb{Q}}} \right\|_{\infty} \chi^{2}(\mathbb{P}^{te},\mathbb{P}^{tr}) + 2\chi^{2}(\mathbb{P}^{tr},\hat{\mathbb{Q}}).$$
$$KL(\mathbb{P}^{te},\hat{\mathbb{Q}}) \leq KL(\mathbb{P}^{te},\mathbb{P}^{tr}) + \left\| \frac{d\mathbb{P}^{te}}{d\mathbb{P}^{tr}} \right\|_{\infty} KL(\mathbb{P}^{tr},\hat{\mathbb{Q}}).$$

Proof of Lemma EC.9. Since we only consider the distribution class \mathcal{P}_{Θ} with continuous distributions, we denote the density of $\mathbb{P}^{te}, \mathbb{P}^{tr}, \hat{\mathbb{Q}}$ as f, g, h under Lebesgue measure μ respectively.

For χ^2 -divergence, we have:

$$\int \frac{(f-h)^2}{h} d\mu \le \int \frac{2(f-g)^2 + 2(g-h)^2}{h} d\mu \le 2 \left\| \frac{g}{h} \right\|_{\infty} \int \frac{(f-g)^2}{g} d\mu + 2 \int \frac{(g-h)^2}{h} d\mu.$$

For KL-divergence, we have:

$$\int f \ln \frac{f}{h} d\mu = \int f \left(\ln \frac{f}{g} + \ln \frac{g}{h} \right) d\mu \leq \int f \ln \frac{f}{g} d\mu + \left\| \frac{f}{g} \right\|_{\infty} \int g \ln \frac{g}{h} d\mu.$$

For the P-DRO problem (i.e. Corollary 2), denote $\hat{Z}^{P-DRO}(x) := \sup_{d(\mathbb{P},\hat{\mathbb{Q}}) \leq \varepsilon} \mathbb{E}_{\mathbb{P}}[h(x;\xi)]$. If $\varepsilon \geq c_1 d(\mathbb{P}^{te}, \mathbb{P}^{tr}) + c_2 \Delta(\delta, \Theta)$, when d is an IPM, by (EC.38), with probability at least $1 - \delta$, we have:

$$\begin{split} \mathcal{E}(x^{\text{p-DR0}}) &\leq Z^{te}(x^{\text{p-DR0}}) - \hat{Z}^{P-DRO}(x^{\text{p-DR0}}) + \hat{Z}^{P-DRO}(x^*) - Z^{te}(x^*) \\ &\leq 0 + \max_{\mathbb{P}: d(\mathbb{P}, \hat{\mathbb{Q}}) \leq \varepsilon} \mathbb{E}_{\mathbb{P}}[h(x^*; \xi)] - \mathbb{E}_{\mathbb{P}^{te}}[h(x^*; \xi)] \\ &\leq 2\mathcal{V}_d(x^*)\varepsilon, \end{split}$$

where the second inequality follows from $\mathbb{P}[d(\mathbb{P}^{te}, \hat{\mathbb{Q}}) \leq \varepsilon] \geq 1 - \delta$ such that $Z^{te}(\cdot) \leq \hat{Z}(\cdot)$ due to Assumption 2 with probability at least $1 - \delta$. And the third inequality is the same as in case (a) in the proof of Theorem 1. Other cases of metrics d follow from the same proof argument as cases (b) and (c) in Theorem 1.

For the P-ERM problem (i.e. Corollary 3), denote $\hat{Z}^{P-ERM}(x) := \mathbb{E}_{\hat{\mathbb{Q}}}[h(x;\xi)]$. When d is an IPM, we have:

$$\begin{split} \mathcal{E}(x^{\mathtt{P-ERM}}) &\leq 2 \sup_{x \in \mathcal{X}} |Z^{te}(x) - \hat{Z}^{P-ERM}(x)| \\ &\leq 2 (\sup_{x \in \mathcal{X}} \mathcal{V}_d(x)) d(\mathbb{P}^{te}, \hat{\mathbb{Q}}) \leq 2 (\sup_{x \in \mathcal{X}} \mathcal{V}_d(x)) (d(\mathbb{P}^{te}, \mathbb{P}^{tr}) + d(\mathbb{P}^{tr}, \hat{\mathbb{Q}})). \end{split}$$

Other cases of metrics d in Corollary 3 follow from the same argument by replacing $\Delta(\delta, \Theta)$ in the proof of Theorem 2 with $c_1 d(\mathbb{P}^{te}, \mathbb{P}^{tr}) + c_2 \Delta(\delta, \Theta)$ following Assumption 2.

EC.6. Further Details and Proofs for Section 5.2 EC.6.1. Proof of Example 3

We abbreviate \hat{f} to be $f_{\hat{\theta}}$ and f^* to be f_{θ^*} . Before we prove the result, we introduce some technical assumptions for the model $\xi = f(y) + \eta$ and least square estimator \hat{f} :

Assumption EC.1. We assume:

- Pointwise convergence, $\mathbb{P}(|f^*(y) \hat{f}(y)| \ge \eta) \le C \exp(-a_n \eta^2)$, $\forall y$, which is also the assumption in Theorem 8 in Hu et al. (2022);
- \mathcal{F} is star-shaped;
- η is bounded, $\|\eta\|_2^2 \leq C_{\eta}$.

Here, the star-shaped condition of Assumption EC.1 implies that the term $\|\hat{f}_i - f_i^*\|_n^2 := \sqrt{\frac{1}{n}} \|\hat{f}_i(\hat{y}_i) - f_i^*(\hat{y}_i)\|_2^2 \le C_0 \sqrt{\frac{\log(1/\delta)}{n}}, \forall i \in [D_{\xi}]$ following from Lemma 9 in Hu et al. (2022).

By the triangle inequality, we have:

$$W_{1}(\mathbb{P}_{\xi|y}^{*}, \hat{\mathbb{Q}}_{\xi|y}) \leq W_{1}(\mathbb{P}_{\xi|y}^{*}, \mathbb{Q}_{\xi|y}^{*}) + W_{1}(\mathbb{Q}_{\xi|y}^{*}, \tilde{\mathbb{Q}}_{\xi|y}) + W_{1}(\tilde{\mathbb{Q}}_{\xi|y}, \hat{\mathbb{Q}}_{\xi|y}),$$

where $\mathbb{Q}_{\xi|y}^* = \mathcal{N}(f^*(y), \Sigma)$ and $\tilde{\mathbb{Q}}_{\xi|y} = \mathcal{N}(\hat{f}(y), \Sigma)$.

The first term $W_1(\mathbb{P}^*_{\xi|y}, \mathbb{Q}^*_{\xi|y})$ is the term $\mathcal{E}_{apx}(y)$.

The second term $W_1(\mathbb{Q}_{\xi|y}^*, \tilde{\mathbb{Q}}_{\xi|y})$ is the mean difference of two Gaussian distributions: $W_1(\mathbb{Q}_{\xi|y}^*, \tilde{\mathbb{Q}}_{\xi|y}) = \|f^*(y) - \hat{f}(y)\|_2$, then we obtain $W_1(\mathbb{Q}_{\xi|y}^*, \tilde{\mathbb{Q}}_{\xi|y}) \leq C_0 \sqrt{\frac{\log(1/\delta)}{n}}$ following from Assumption EC.1 and Theorem 8 of Hu et al. (2022).

The third term $W_1(\tilde{\mathbb{Q}}_{\xi|y}, \hat{\mathbb{Q}}_{\xi|y})$ is bounded by:

$$W_1(\tilde{\mathbb{Q}}_{\xi|y}, \hat{\mathbb{Q}}_{\xi|y}) \le \operatorname{Tr}[(\sqrt{\Sigma} - \sqrt{\hat{\Sigma}})]^2 \le \operatorname{Tr}[(\sqrt{\Sigma} - \sqrt{\hat{\Sigma}^*})]^2 + \operatorname{Tr}[(\sqrt{\hat{\Sigma}} - \sqrt{\hat{\Sigma}^*})]^2$$
(EC.40)

where $\hat{\Sigma}^* = \frac{1}{n} \sum_{i=1}^n (\hat{\xi}_i - f^*(\hat{y}_i)) (\hat{\xi}_i - f^*(\hat{y}_i))^\top =: \frac{1}{n} \sum_{i=1}^n \hat{\eta}_i \hat{\eta}_i^\top$ is the sample covariance matrix of true noise. And the first term of RHS in (EC.40) can be bounded by the standard matrix concentration inequality. Specifically, following from Corollary 2 in Delage and Ye (2010), with probability at least $1 - \delta$, $(1 - \alpha(n))\hat{\Sigma}^* \preceq \Sigma \preceq (1 + \alpha(n))\hat{\Sigma}^*$ holds with $\alpha(n) = \frac{C_{\eta}^2(1 + \sqrt{\log(1/\delta)})}{\sqrt{n}}$. When *n* is large enough such that $(\sqrt{1 + \alpha(n)} - 1)^2 \le \alpha(n)$, we have:

$$\operatorname{Tr}[(\sqrt{\Sigma} - \sqrt{\hat{\Sigma}^*})]^2 \le (\sqrt{1 + \alpha(n)} - 1)^2 \operatorname{Tr}(\Sigma) \le \alpha(n) \operatorname{Tr}(\Sigma).$$

The second term above in (EC.40) can be bounded by the matrix Frobenius norm (for a matrix $A = \{a_{ij}\}_{i \in [d_1], j \in [d_2]}, \|A\|_F = \sqrt{\sum_{i=1}^{d_1} \sum_{j=1}^{d_2} \|a_{ij}\|^2}$). Denote the sample noise to be $\hat{\eta}_i = (\hat{\eta}_{i,1}, \dots, \hat{\eta}_{i,D_\xi})^\top, \forall i \in [n]$. Then with probability at least $1 - \delta$, we have:

$$\begin{split} \|\hat{\Sigma} - \hat{\Sigma}^*\|_F &= \left\| \frac{1}{n} \sum_{i=1}^n (\hat{\xi}_i - \hat{f}(\hat{y}_i)) (\hat{\xi}_i - \hat{f}(\hat{y}_i))^\top - \frac{1}{n} \sum_{i=1}^n (\hat{\xi}_i - f^*(\hat{y}_i)) (\hat{\xi}_i - f^*(\hat{y}_i))^\top \right\|_F \\ &\leq \|\frac{1}{n} \sum_{i=1}^n (\hat{f}(\hat{y}_i) - f^*(\hat{y}_i)) \hat{\eta}_i^\top\|_F + \|\frac{1}{n} \sum_{i=1}^n \hat{\eta}_i (\hat{f}(\hat{y}_i) - f^*(\hat{y}_i))^\top\|_F \\ &+ \left\| \frac{1}{n} \sum_{i=1}^n (\hat{f}(\hat{y}_i) - f^*(\hat{y}_i)) (\hat{f}(\hat{y}_i) - f^*(\hat{y}_i))^\top \right\|_F \\ &\leq 2C_\eta D_\xi \sum_{j \in [D_\xi]} \|\hat{f}_j^* - f_j^*\|_n + \sum_{j \in [D_\xi]} \sum_{k \in [D_\xi]} \|\hat{f}_j - f_j^*\|_n \|\hat{f}_k - f_k^*\|_n \\ &\leq C_1 \sqrt{\frac{\log(D_\xi/\delta)}{n}} := \Delta(n), \end{split}$$

where the first inequality follows from the triangle inequality. And the second inequality follows from the decomposition:

$$\begin{split} \left\| \frac{1}{n} \sum_{i=1}^{n} (\hat{f}(\hat{y}_{i}) - f^{*}(\hat{y}_{i})) \hat{\eta}_{i}^{\top} \right\|_{F} &= \sqrt{\frac{\sum_{i=1}^{n} \sum_{j \in [D_{\xi}]} \sum_{k \in [D_{\xi}]} \sum_{k \in [D_{\xi}]} (\hat{f}_{j}(\hat{y}_{i}) - f^{*}_{j}(\hat{y}_{i})]^{2} \hat{\eta}_{i,k}^{2}}{n} \\ &\leq \sum_{j \in [D_{\xi}]} \sum_{k \in [D_{\xi}]} \sqrt{\frac{\sum_{i=1}^{n} [\hat{f}_{j}(\hat{y}_{i}) - f^{*}_{j}(\hat{y}_{i})]^{2} \hat{\eta}_{i,k}^{2}}{n}} \\ &\leq \sum_{j \in [D_{\xi}]} \sum_{k \in [D_{\xi}]} \|\hat{f}_{j} - f^{*}_{j}\|_{n} C_{\eta}. \end{split}$$

Next we present another technical lemma to establish the inequality $(1 - \beta(n))\hat{\Sigma}^* \leq \hat{\Sigma} \leq (1 + \beta(n))\hat{\Sigma}^*$ for some $\beta(n) \to 0$ when $\|\hat{\Sigma} - \hat{\Sigma}^*\|_F \to 0$.

LEMMA EC.10. For two positive definite matrices $\Sigma_1, \Sigma_2 \in \mathbb{R}^{d \times d}$, $\|\Sigma_1 - \Sigma_2\|_F \leq \Delta(n)$ and $\beta(n) = \frac{\Delta(n)}{\lambda_{\min}(\Sigma_2)}$, then $(1 - \beta(n))\Sigma_2 \preceq \Sigma_1 \preceq (1 + \beta(n))\Sigma_2$.

Proof of Lemma EC.10. It is known that $\sqrt{\sum_{j=1}^{d} |\lambda_j(\Sigma)|^2} \leq \|\Sigma\|_F$, where $\lambda_j(\Sigma)$ is the *j*-th largest eigenvalue of the matrix Σ . Then $\sqrt{\sum_{j=1}^{d} |\lambda_j(\Sigma_1 - \Sigma_2)|^2} \leq \Delta(n)$.

Consider any normalized vector $x \in \mathbb{R}^d$, $||x||_2 = 1$, we have: $x^{\top}(\Sigma_1 - \Sigma_2)x \leq \Delta(n) = \beta(n)\lambda_{\min}(\Sigma) \leq \beta(n)x^{\top}\Sigma_2 x$, which leads to $x^{\top}\Sigma_1 x \leq (1+\beta)x^{\top}\Sigma_2 x$, $\forall x$. The other side follows the same argument if we consider $x^{\top}(\Sigma_2 - \Sigma_1)x$ in the beginning.

Finally since Σ_1, Σ_2 are symmetric, $\beta(n) \leq \frac{\Delta(n)}{\lambda_{\min}(\Sigma_2)}$. In terms of the second term in (EC.40), we have the inequality $(1 - \beta(n))\hat{\Sigma}^* \leq \hat{\Sigma} \leq (1 + \beta(n))\hat{\Sigma}^*$ with $\beta(n) \leq \frac{\Delta(n)}{\lambda_{\min}(\Sigma_2)}$, which implies that:

$$\operatorname{Tr}\left[\left(\sqrt{\hat{\Sigma}} - \sqrt{\hat{\Sigma}^*}\right)\right]^2 \le (\sqrt{1+\beta(n)} - 1)^2 \operatorname{Tr}(\hat{\Sigma}^*) \le \alpha(n)(1+\beta(n)) \operatorname{Tr}(\Sigma).$$

Therefore, when *n* is large enough, RHS of (EC.40) is bounded by $(\alpha(n) + \beta(n) + \alpha(n)\beta(n))\operatorname{Tr}(\Sigma) \leq C\operatorname{Tr}(\Sigma)\max\{C_{\eta}^{2}, D_{\xi}\}\sqrt{\frac{\log(D_{\xi}/\delta)}{n}}$ for some numerical constant *C*.

Combining the results together, we have:

$$W_1(\tilde{\mathbb{Q}}_{\xi|y}, \hat{\mathbb{Q}}_{\xi|y}) \le \mathcal{E}_{apx}(y) + \frac{C_0\sqrt{\log(1/\delta)}}{\sqrt{n}} + C\mathrm{Tr}(\Sigma)\max\{C_\eta^2, D_\xi\}\sqrt{\frac{\log(D_\xi/\delta)}{n}},$$

which implies that Example 3 holds.

EC.6.2. Proof of Corollary 4

This result follows from the same argument as the proof of Theorem 1 and Theorem 2. \Box

EC.6.3. Proof of Example 4

Before presenting the proofs, we introduce the following technical assumptions and lemmas:

Assumption EC.2. We assume:

- The true generating process of the *i*-th marginal distribution of ξ is $(\xi)_i = (\theta_i^*)^\top y + g_i(y) + \eta_i(y)$, where the random $\eta_i(y)$ is sub-Gaussian with parameter σ_η . Conditions 1-4 in Hsu et al. (2012) hold for the deterministic approximation error $g_i(y)$ and random noise $\eta_i(y)$.
- The covariate y is bounded, i.e. $||y||^2 \leq C, \forall y$.

LEMMA EC.11. For some covariate Y = y, if $\hat{\mathbb{Q}}_{\xi|y} := \mathcal{N}(\hat{\theta}^{\top}y, \Sigma)$ with $\hat{\theta} = (\hat{\theta}_1, \dots, \hat{\theta}_{D_{\xi}})^{\top}$, we have:

$$W_{2}(\mathbb{P}_{\xi|y}^{*}, \hat{\mathbb{Q}}_{\xi|y}) \leq \mathcal{E}_{apx}(y) + \sum_{i=1}^{D_{\xi}} \|\hat{\theta}_{i} - \theta_{i}^{*}\|_{\Sigma_{y}} \|y\|_{\Sigma_{y}^{-1}}$$

where $\mathcal{E}_{apx}(y) := W_2(\mathbb{P}^*_{\xi|y}, \mathbb{Q}^*_{\xi|y}), \ \mathbb{Q}^*_{\xi|y} := \mathcal{N}((\theta^*)^\top y, \Sigma), \ \theta^* = (\theta^*_1, \dots, \theta^*_{D_\xi})^\top \ and \ \Sigma_y = \mathbb{E}[yy^\top].$

LEMMA EC.12 (Extracted from Theorem 11 in Hsu et al. (2012)). Suppose Assumption EC.2 holds. Then with probability at least $1 - 3e^{-t}$, OLS estimator $\hat{\theta}$ satisfies:

$$\|\hat{\theta}_{i} - \theta_{i}^{*}\|_{\Sigma_{y}}^{2} \leq \frac{2\mathbb{E}[\|\Sigma_{y}^{-\frac{1}{2}}yg_{i}(y)\|^{2}]}{n}(1 + \sqrt{8t})^{2} + \frac{\sigma_{\eta}^{2}(D_{y} + 2\sqrt{D_{y}t} + 2t)}{n} + \frac{C}{n^{2}}, \quad (\text{EC.41})$$

where C is some constant independent with n.

By some algebraic manipulation, when n is large we simplify (EC.41) to be: with probability at least $1 - \delta$:

$$\|\hat{\theta}_i - \theta_i^*\|_{\Sigma_y} \le \sqrt{\frac{C_{M,i} + \sigma_\eta^2 D_y}{n}} + \sqrt{\frac{\log(1/\delta)}{C_0 n}}.$$
(EC.42)

where $C_{M,i} = 2\mathbb{E}[||M^{-\frac{1}{2}}yg_i(y)||^2]$ and C_0 is independent with n.

LEMMA EC.13 (Extracted from Lemma 30 in Hsu et al. (2012)). Let ξ be a random vector taking values in \mathbb{R}^d such that for some $c \ge 0$, $\mathbb{E}[\exp(u^{\top}\xi)] \le \exp(c||u||^2/2), \forall u \in \mathbb{R}^d$. Then for any symmetric positive semidefinite matrix $K \succeq 0$ and all t > 0,

$$\mathbb{P}\left(\xi^{\top}K\xi > c(tr(K) + 2\sqrt{tr(K^2)t} + 2\|K\|t)\right) \le \exp(-t).$$

Proof of Lemma EC.11. Following from the triangle inequality, we have:

$$W_{2}(\mathbb{P}_{\xi|y}^{*}, \hat{\mathbb{Q}}_{\xi|y}) \leq W_{2}(\mathbb{P}_{\xi|y}^{*}, \mathbb{Q}_{\xi|y}^{*}) + W_{2}(\mathbb{Q}_{\xi|y}^{*}, \hat{\mathbb{Q}}_{\xi|y}^{*})$$

$$= \mathcal{E}_{apx}(y) + \|(\hat{\theta} - \theta^{*})^{\top}y\|_{2}$$

$$= \mathcal{E}_{apx}(y) + \sqrt{\sum_{i=1}^{D_{\xi}} \|(\hat{\theta}_{i} - \theta_{i}^{*})^{\top}y\|_{2}}$$

$$\leq \mathcal{E}_{apx}(y) + \sqrt{\sum_{i=1}^{D_{\xi}} \|\hat{\theta}_{i} - \theta_{i}^{*}\|_{\Sigma_{y}}^{2}} \|y\|_{\Sigma_{y}^{-1}},$$

$$\leq \mathcal{E}_{apx}(y) + \sum_{i=1}^{D_{\xi}} \|\hat{\theta}_{i} - \theta_{i}^{*}\|_{\Sigma_{y}} \|y\|_{\Sigma_{y}^{-1}}$$

where the second inequality follows from the Cauchy-Schwarz inequality and the third inequality follows from the fact that $\sqrt{\sum_{i \in [n]} x_i} \leq \sum_{i \in [n]} \sqrt{x_i}$.

Proof of Example 4. We denote $\hat{\mathbb{E}}[\|\hat{\theta}_i - \theta_i^*\|_{\Sigma_y}] = \sqrt{\frac{C_{M,i} + \sigma_\eta^2 D_y}{n}}, \forall I \in [D_{\xi}]$, then from (EC.42), we have:

$$\mathbb{P}(\|\hat{\theta}_i - \theta_i^*\|_{\Sigma_y} - \hat{\mathbb{E}}[\|\hat{\theta}_i - \theta_i^*\|_{\Sigma_y}] > t) \le \exp(-C_0 n t^2), \forall i \in [D_{\xi}].$$

This implies that:

$$\mathbb{P}\left(\sum_{i=1}^{D_{\xi}} \|\hat{\theta}_{i} - \theta_{i}^{*}\|_{\Sigma_{y}} - \sum_{i=1}^{D_{\xi}} \hat{\mathbb{E}}[\|\hat{\theta}_{i} - \theta_{i}^{*}\|_{\Sigma_{y}}] > t\right) \le D_{\xi} \exp(-C_{0}nt^{2}), \forall i \in [D_{\xi}].$$
(EC.43)

Denoting $\hat{d} := \sum_{i=1}^{D_{\xi}} \hat{\mathbb{E}}[\|\hat{\theta}_{i} - \theta_{i}^{*}\|_{\Sigma_{y}}]\mathbb{E}[\|y\|_{\Sigma_{y}^{-1}}] + \sup_{y \in \mathcal{Y}} \mathcal{E}_{apx}(y)$, we need to show (22) holds here, with $\operatorname{Comp}(\Theta, y) = \hat{\mathbb{E}}[\|\hat{\theta}_{i} - \theta_{i}^{*}\|_{\Sigma_{y}}]\|y\|_{\Sigma_{y}^{-1}} = O(D_{\xi}D_{y}\|y\|_{\Sigma_{y}^{-1}})$ and $\operatorname{Comp}(\Theta) = \sum_{i=1}^{D_{\xi}} \hat{\mathbb{E}}[\|\hat{\theta}_{i} - \theta_{i}^{*}\|_{\Sigma_{y}}]\mathbb{E}[\|y\|_{\Sigma_{y}^{-1}}] = O\left(\frac{D_{\xi}D_{y}}{\lambda_{\min}(\Sigma_{y})}\right)$ corresponding to the term in Assumption 4.

Since $0 \leq ||y||_{\Sigma_y^{-1}} \leq \sqrt{C\lambda_{\min}(\Sigma_y)}$ by Assumption EC.2, applying Hoeffding inequality, then we obtain:

$$\mathbb{P}(\|y\|_{\Sigma_y^{-1}} - \mathbb{E}[\|y\|_{\Sigma_y^{-1}}] \ge t) \le \exp\left(-\frac{2t^2}{C\lambda_{\min}(\Sigma_y)}\right).$$
(EC.44)

Combining all the previous arguments, we have:

$$\begin{split} & \mathbb{P}(W_{2}(\mathbb{P}^{*}_{\xi|y},\hat{\mathbb{Q}}_{\xi|y}) - \hat{d} > 2t) \\ & \leq \mathbb{P}\left(\sum_{i=1}^{D_{\xi}} \|\hat{\theta}_{i} - \theta^{*}_{i}\|_{\Sigma_{y}} \|y\|_{\Sigma_{y}^{-1}} - \sum_{i=1}^{D_{\xi}} \hat{\mathbb{E}}[\|\hat{\theta}_{i} - \theta^{*}_{i}\|_{\Sigma_{y}}]\mathbb{E}[\|y\|_{\Sigma_{y}^{-1}}] > 2t\right) \\ & = \mathbb{P}\left(\sum_{i=1}^{D_{\xi}} \|\hat{\theta}_{i} - \theta^{*}_{i}\|_{\Sigma_{y}} \|y\|_{\Sigma_{y}^{-1}} - \sum_{i=1}^{D_{\xi}} \hat{\mathbb{E}}[\|\hat{\theta}_{i} - \theta^{*}_{i}\|_{\Sigma_{y}}]\|y\|_{\Sigma_{y}^{-1}} \\ & + \sum_{i=1}^{D_{\xi}} \hat{\mathbb{E}}[\|\hat{\theta}_{i} - \theta^{*}_{i}\|_{\Sigma_{y}}]\|y\|_{\Sigma_{y}^{-1}} - \sum_{i=1}^{D_{\xi}} \hat{\mathbb{E}}[\|\hat{\theta}_{i} - \theta^{*}_{i}\|_{\Sigma_{y}}]\mathbb{E}[\|y\|_{\Sigma_{y}^{-1}}] \geq 2t\right). \\ & \leq \mathbb{P}\left(\sum_{i=1}^{D_{\xi}} \|\hat{\theta}_{i} - \theta^{*}_{i}\|_{\Sigma_{y}} - \sum_{i=1}^{D_{\xi}} \hat{\mathbb{E}}[\|\hat{\theta}_{i} - \theta^{*}_{i}\|_{\Sigma_{y}}] > \frac{t}{\max_{y \in \mathcal{Y}} \|y\|_{\Sigma_{y}^{-1}}}\right) + \mathbb{P}\left(\|y\|_{\Sigma_{y}^{-1}} - \mathbb{E}_{y}[\|y\|_{\Sigma_{y}^{-1}}] \geq \frac{t}{\sum_{i=1}^{D_{\xi}} \hat{\mathbb{E}}[\|\hat{\theta}_{i} - \theta^{*}_{i}\|_{\Sigma_{y}}]}\right) \\ & \leq D_{\xi} \exp\left(-C_{0}n\frac{t^{2}}{C\lambda_{\min}(\Sigma_{y})}\right) + \exp\left(-\frac{2nt^{2}}{C\lambda_{\min}(\Sigma_{y})D_{\xi}^{2}(\max_{i \in [D_{\xi}]}C_{M,i} + \sigma^{2}_{\eta}D_{y})}\right) \leq c_{1}\exp(-c_{2}nt^{2}), \end{split}$$

where the first inequality follows from the definition of \hat{d} and Lemma EC.12. The second inequality follows from partitioning the inequality into two parts. And the third inequality follows from the two previous concentration inequalities (EC.43) and (EC.44). Then we obtain the final inequality with c_1, c_2 independent with n. Since $W_1(\mathbb{P}, \mathbb{Q}) \leq W_2(\mathbb{P}, \mathbb{Q})$, we can replace the results obtained here for W_2 with W_1 .

EC.6.4. Proof of Theorem 6

Denote $Z(\hat{x}(y)) = \mathbb{E}_{\mathbb{P}^*_{\xi|y}}[h(\hat{x}(y);\xi)], Z(x^*(y)) = \mathbb{E}_{\mathbb{P}^*_{\xi|y}}[h(x^*(y);\xi)]$. Then we decompose the error as follows:

$$Z(\hat{x}(y)) - Z(x^{*}(y)) = [Z(\hat{x}(y)) - \hat{Z}(\hat{x}(y))] + [\hat{Z}(\hat{x}(y)) - \hat{Z}(x^{*}(y))] + [\hat{Z}(x^{*}(y)) - Z(x^{*}(y))]$$

$$\leq [Z(\hat{x}(y)) - \hat{Z}(\hat{x}(y))] + [\hat{Z}(x^{*}(y)) - Z(x^{*}(y))].$$
(EC.45)

 $P\text{-}DRO. \text{ In (EC.45), we set } \hat{Z}(\cdot) = \sup_{d(\mathbb{P}_{\xi|y}, \hat{\mathbb{Q}}_{\xi|y}) \leq \varepsilon} \mathbb{E}_{\mathbb{P}_{\xi|y}^*}[h(\cdot;\xi)]. \text{ We partition the probability space} \\ \mathcal{P} = \mathbb{P}_{\mathcal{D}^n} \otimes \mathbb{P}_y \text{ into the sets } \mathcal{A}_1 = \{\{\mathcal{D}_n, y\} : d(\mathbb{P}_{\xi|y}^*, \hat{\mathbb{Q}}_{\xi|y}) \leq \varepsilon\} \subseteq \mathbb{P}_{\mathcal{D}^n} \otimes \mathbb{P}_y \text{ and } \mathcal{A}_2 = ((\prod_{i=1}^n \mathbb{P}_{(y,\xi)}) \otimes \mathbb{P}_y)$

 \mathbb{P}_{y} A_{1} . Then we decompose the generalization error into two regions:

$$\begin{aligned} \mathcal{E}_{\mathcal{Y}}(\hat{x}) &= \mathbb{E}_{\mathcal{D}_{n}} \mathbb{E}_{y} \left(Z(\hat{x}(y)) - Z(x^{*}(y)) \right) \\ &= \mathbb{E}_{\mathcal{D}_{n}} \mathbb{E}_{y} \left([Z(\hat{x}(y)) - Z(x^{*}(y))] \mathbb{I}_{\{\mathcal{A}_{1}\}} + [Z(\hat{x}(y)) - Z(x^{*}(y))] \mathbb{I}_{\{\mathcal{A}_{2}\}} \right) \\ &\leq \mathbb{E}_{\mathcal{D}_{n}} \mathbb{E}_{y} [2\varepsilon \mathcal{V}_{d}(x^{*}(y)) \mathbb{I}_{\{\mathcal{A}_{1}\}}] + M \cdot \mathbb{E}[d(\mathbb{P}^{*}, \hat{\mathbb{Q}}) \mathbb{I}_{\{\mathcal{A}_{2}\}}] + \mathbb{E}_{\{(\hat{y}_{i}, \hat{\xi}_{i})\}_{i=1}^{n}} \mathbb{E}_{y} [2\varepsilon \mathcal{V}_{d}(x^{*}(y)) \mathbb{I}_{\{\mathcal{A}_{2}\}}] \\ &= 2\varepsilon \mathbb{E}_{y} [\mathcal{V}_{d}(x^{*}(y))] + M \cdot \mathbb{E}[d(\mathbb{P}^{*}, \hat{\mathbb{Q}}) \mathbb{I}_{\{\mathcal{A}_{2}\}}]. \end{aligned}$$
(EC.46)

where the first inequality follows from the error decomposition in (EC.45). The second term of (EC.45) is non-positive since $\hat{x}(y)$ is the minimizer of $\hat{Z}(\cdot)$. We consider the error decomposition in the following two scenarios:

(1) Event \mathcal{A}_1 holds. The first term of RHS of (EC.45) is non-positive from the definition of \mathcal{A}_1 . The third term follows from the same argument as in Theorem 1, i.e.: $\mathcal{V}_d(x^*(y)) \max_{d(\mathbb{P}_{\xi|y},\hat{\mathbb{Q}}_{\xi|y}) \leq \varepsilon} d(\mathbb{P}_{\xi|y}, \mathbb{P}^*_{\xi|y}) \leq 2\mathcal{V}_d(x^*(y))\varepsilon.$

(2) Event \mathcal{A}_2 holds. The first term of RHS of (EC.45) is bounded by $\mathbb{E}_{\mathbb{P}^*_{\xi|y}}[h(\hat{x}(y);\xi)] - \mathbb{E}_{\hat{\mathbb{Q}}_{\xi|y}}[h(\hat{x}(y);\xi)] \leq Md(\mathbb{P}^*_{\xi|y},\hat{\mathbb{Q}}_{\xi|y})$. And the second term of RHS of (EC.45) is bounded by $\mathbb{E}_{\hat{\mathbb{Q}}_{\xi|y}}[h(x^*(y);\xi)] + \varepsilon \mathcal{V}_d(x^*(y)) - \mathbb{E}_{\mathbb{P}^*_{\xi|y}}[h(x^*(y);\xi)] \leq 2\varepsilon \mathcal{V}_d(x^*(y))$ following from the definition of IPM and \hat{Z} .

Combining the two scenarios, we have (EC.46). Denote $t := \varepsilon - \hat{d}$ such that $\mathbb{P}(\mathcal{A}_2) \leq c_1 \exp(-c_2 a_n t^2)$. and $\Delta := d(\mathbb{P}^*_{\xi|y}, \hat{\mathbb{Q}}_{\xi|y}) - \hat{d}$ to be the random quantity deviating from \hat{d} . Therefore $\mathcal{A}_2 = \{\Delta \geq t\}$. Expanding the second term in (EC.46), we have:

$$\begin{split} \mathbb{E}_{\mathcal{D}_n} \mathbb{E}_y[d(\mathbb{P}^*, \hat{\mathbb{Q}}) \mathbb{I}_{\{\mathcal{A}_2\}}] &= \mathbb{E}[(\Delta - t) \mathbb{I}_{\{\Delta \ge t\}}] + (t + \hat{d}) \mathbb{P}(\Delta \ge t) \\ &= \int_0^\infty \mathbb{P}(\Delta \ge u + t) du + (t + \hat{d}) \mathbb{P}(\Delta \ge t) \\ &= \int_0^\infty c_1 \exp(-c_2 a_n (u + t)^2) du + (t + \hat{d}) c_1 \exp(-c_2 a_n t^2) \\ &\leq c_1 \exp(-c_2 a_n t^2) \left(t + \hat{d} + \frac{1}{\sqrt{c_2 a_n}}\right), \end{split}$$

where the inequality above follows from $\exp(-(a+b)^2) \leq \exp(-a^2) \cdot \exp(-b^2)$ for $a, b \geq 0$ and $\int_0^\infty \exp(-ct^2) dt = \frac{1}{\sqrt{c}}$ for c > 0.

Plugging this t into the generalization bound (EC.46), we have:

$$\mathcal{E}_{\mathcal{Y}}(\hat{x}) \le 2[\hat{d}+t]\mathbb{E}_{y}[\mathcal{V}_{d}(x^{*}(y))] + Mc_{1}\exp(-c_{2}a_{n}t^{2})\left(t+\hat{d}+\frac{1}{\sqrt{c_{2}a_{n}}}\right).$$

P-ERM. In (EC.45), we set $\hat{Z}(\cdot) = \mathbb{E}_{\hat{\mathbb{Q}}_{\xi|y}}[h(\cdot;\xi)]$. Then $Z(\hat{x}(y)) - Z(x^*(y)) \leq 2Md(\mathbb{P}^*_{\xi|y}, \hat{\mathbb{Q}}_{\xi|y})$ following from the same analysis as in (2). Then the generalization error of P-ERM is upper bounded by:

$$\mathcal{E}_{\mathcal{Y}}(\hat{x}) \leq 2M\mathbb{E}_{\mathcal{D}^n}\mathbb{E}_y[d(\mathbb{P},\hat{\mathbb{Q}})]$$

$$\leq 2M \int_0^\infty \mathbb{P}(d(\mathbb{P}, \hat{\mathbb{Q}}) \geq t) dt$$

$$\leq 2M \left[\hat{d} + \int_0^\infty c_1 \exp(-c_2 a_n t^2) dt \right] \leq 2M \left(\hat{d} + \frac{c_1}{\sqrt{c_2 a_n}} \right).$$

EC.7. Additional Experimental Details and Results

The optimization problems throughout this paper are solved in CVXPY and Gurobi implemented by Python 3.8.5. The computational environment is an Intel(R) Core(TM) i7-8650U CPU @1.90GHz personal computer. Specifically in this part, we denote ξ_i, x_i (or $(\xi)_i$) as the *i*-th marginal component of the random variable and $\hat{\xi}^j, \hat{x}^j$ as the *j*-th sample in the dataset.

EC.7.1. Detailed Setups and Analysis in Section 7.1

In the base case, the unknown distribution \mathbb{P}^* is fully parametrized such that $(\xi)_i := 2r \times Beta(\eta_i, 2) - r$ with $\{\eta_i\}_{i \in [D_{\xi}]\}}$ i.i.d. drawn from [1.5, 3] for the *i*-th marginal distribution. First, we estimate Comp (\mathcal{H}) and Comp (Θ) here.

EC.7.1.1. Comparison between $\text{Comp}(\mathcal{H})$ and $\text{Comp}(\Theta)$. First, we present an upper bound for the covering number of \mathcal{H} .

LEMMA EC.14 (Extracted from Theorem 5.4 in Matousek (1999)). If \mathcal{H} consists of polynomials up to degree D with d variables, i.e., each $h(\xi) \in \mathcal{H}, \xi = (\xi_1, \ldots, \xi_d)^\top \in \mathbb{R}^d$ can be represented as $h(\xi) = \sum_{i_1+\ldots+i_d \leq D} a_i \xi_1^{i_1} \ldots \xi_d^{i_d}$, then we have:

$$VC(\mathcal{H}) \le {d+D \choose d} \sim (d+D)^{\min\{d,D\}}.$$

And following from Theorem 2.6.7 in van der Vaart and Wellner (1996), we have:

$$N(\mathcal{H}_{n}(\boldsymbol{\xi}),\varepsilon,\|\cdot\|_{\infty}) \leq \sup_{\mathbb{Q}} N\left(\mathcal{H},\frac{\varepsilon}{2n},\|\cdot\|_{L^{1}(\mathbb{Q})}\right) \leq c \operatorname{VC}(\mathcal{H})\left(\frac{16Mne}{\varepsilon}\right)^{\operatorname{VC}(\mathcal{H})-1}$$

for some numerical constant c.

Then combining it with Lemma EC.14, we have the following upper bound for the covering number of \mathcal{H} in (27):

$$N_{\infty}(\mathcal{H},\varepsilon,n) \leq C(D_{\xi}+\gamma)^{\min\{D_{\xi},\gamma\}} \left(\frac{nM}{\varepsilon}\right)^{(D_{\xi}+\gamma)^{\min\{D_{\xi},\gamma\}}} = C(D_{\xi}+\gamma)^{\gamma} \left(\frac{nM}{\varepsilon}\right)^{(D_{\xi}+\gamma)^{\gamma}},$$
(EC.47)

where $M := \sup_{x \in \mathcal{X}} \|h(x; \cdot)\|_{\infty} \leq (D_{\xi}\tau r + \mu)^{\gamma}$. In these generalization error bounds, we approximate the variance term in χ^2 -divergence by $\operatorname{Var}_{\mathbb{P}^*}[h(x^*; \cdot)] \leq \|h(x^*; \cdot)\|_{\infty}^2$. Setting $\varepsilon = \frac{1}{n}$ in (EC.47), and ignoring the term $\log(1/\delta)$ and $\log n$, $\operatorname{Comp}(\mathcal{H}) = O(D_{\varepsilon}^{\gamma} \log M)$ in this setup.

In the base case, \mathbb{P}^* is set to be a variant of the Beta distribution. We obtain the following results for $\text{Comp}(\Theta)$ as follows:

PROPOSITION EC.1. When d is χ^2 -divergence, if $\mathbb{P}^* \in \mathcal{P}_{\Theta} (:= \{\mathbb{P} : \xi = (\xi_1, \dots, \xi_{D_{\xi}})^\top \sim \mathbb{P}, (\xi)_i := 2r \times Beta(\eta_i, 2) - r, \eta_i \in [k, 2k], \forall i \in [D_{\xi}]\})$ for some constant k, then Assumption 1 holds for $\hat{\mathbb{Q}}$ with the *i*-th marginal distribution being $2r \times Beta(\hat{\eta}_i, 2) - r$, where $\hat{\eta}_i$ is computed from the moment method below and $\mathcal{E}_{apx} = 0$, $Comp(\Theta) = CD_{\xi}, \alpha = 1$ with some constant C when n is large.

Finally, combining the results of $\text{Comp}(\mathcal{H})$ and $\text{Comp}(\Theta)$ above, we show the main terms of generalization errors in the four methods in Table 2.

Proof of Proposition EC.1. The formula of χ^2 -divergence under Beta distribution is given as follows:

EXAMPLE EC.8. For $\mathbb{P}_1 \sim Beta(\eta_1, \beta_1), \mathbb{P}_2 \sim Beta(\eta_2, \beta_2)$, and $\eta_1, \eta_2, \beta_1, \beta_2 > 0$, we have:

$$\chi^{2}(\mathbb{P}_{1},\mathbb{P}_{2}) = \frac{B(\eta_{1},\beta_{1})B(2\eta_{2}-\eta_{1},2\beta_{2}-\beta_{1})}{B(\eta_{2},\beta_{2})} - 1,$$

where $B(\eta,\beta) = \int_0^1 x^{\eta-1} (1-x)^{\beta-1} dx$. If the true distribution $\xi \sim \prod_{i=1}^{D_{\xi}} \mathbb{P}_i^* (:= Beta(\eta_i,\beta_i))$ and the estimated distribution $\hat{\xi} \sim \prod_{i=1}^{D_{\xi}} \mathbb{Q}_i^* (:= Beta(\hat{\eta}_i, \hat{\beta}_i))$, then by the product rule:

$$\chi^{2}(\prod_{i=1}^{D_{\xi}} \mathbb{P}_{i}^{*}, \prod_{i=1}^{D_{\xi}} \hat{\mathbb{Q}}_{i}) = \prod_{i=1}^{D_{\xi}} \frac{B(\eta_{i}, \beta_{i})B(2\hat{\eta}_{i} - \eta_{i}, 2\hat{\beta}_{i} - \beta_{i})}{(B(\hat{\eta}_{i}, \hat{\beta}_{i}))^{2}} - 1.$$

Changing the support of Beta distributions to \mathcal{P}_{Θ} does not change the value of the χ^2 -divergence. Since $\beta_i = \hat{\beta}_i = 2$ in our problem setup, the divergence is:

$$\chi^{2}(\prod_{i=1}^{D_{\xi}} \mathbb{P}_{i}^{*}, \prod_{i=1}^{D_{\xi}} \hat{\mathbb{Q}}_{i}) = \prod_{i=1}^{D_{\xi}} \frac{\hat{\eta}_{i}}{\eta_{i}} \cdot \frac{\hat{\eta}_{i}+1}{\eta_{i}+1} \cdot \frac{\hat{\eta}_{i}}{2\hat{\eta}_{i}-\eta_{i}} \cdot \frac{\hat{\eta}_{i}+1}{2\hat{\eta}_{i}-\eta_{i}+1} - 1.$$
(EC.48)

If we can control the estimation error such that $\forall i \in [D_{\xi}]$, with probability at least $1 - \delta$, we have:

$$1 - u\sqrt{\Delta} \le \frac{\hat{\eta}_i}{\eta_i} \le 1 + u\sqrt{\Delta},\tag{EC.49}$$

$$1 - v\sqrt{\Delta} \le \frac{\hat{\eta}_i + 1}{\eta_i + 1} \le 1 + v\sqrt{\Delta},\tag{EC.50}$$

where $\Delta := \frac{\log(1/\delta)}{n}$ in (EC.49) and (EC.50) and u, v are independent with the sample size n. Then based on the formula in (EC.48), following from (EC.49) and (EC.50), we have:

$$\begin{split} \chi^2 \left(\prod_{i=1}^{D_{\xi}} \mathbb{P}^*_i, \prod_{i=1}^{D_{\xi}} \hat{\mathbb{Q}}_i \right) &\leq \left((1+u^2 \Delta)(1+v^2 \Delta) \right)^{D_{\xi}} - 1 \\ &= \left[1+2(u^2+v^2)\Delta + o(\Delta) \right]^{D_{\xi}} - 1 \\ &\leq 4D_{\xi}(u^2+v^2)\Delta + o(\Delta), \end{split}$$

where the first inequality follows from $\frac{\hat{\eta}_i}{\eta_i} \cdot \frac{\hat{\eta}_i}{2\hat{\eta}_i - \eta_i} = \frac{(\hat{\eta}_i/\eta_i)^2}{2(\hat{\eta}_i/\eta_i) - 1} \leq 1 + \frac{(u\sqrt{\Delta})^2}{1 + 2u\sqrt{\Delta}} \leq 1 + (u\sqrt{\Delta})^2$ (as long as $u\sqrt{\Delta} \leq \frac{1}{2}$). And the second inequality holds when n is large. Thus we have that

 $\chi^2(\prod_{i=1}^{D_{\xi}} \mathbb{P}_i^*, \prod_{i=1}^{D_{\xi}} \hat{\mathbb{Q}}_i) = O\left(\frac{D_{\xi}}{n}\right)$. In the following, we argue that the moment method leads to a controllable estimation error in (EC.49) and (EC.50).

In the moment method, we estimate each $\hat{\eta}_i = \frac{2}{\frac{1}{2} - \sum_{j=1}^n \hat{\xi}_i^j} - 2 =: \frac{2\hat{\mathbb{E}}[\gamma_i]}{1 - \hat{\mathbb{E}}[\gamma_i]}$ through the first-order moment equation $\mathbb{E}[\frac{\xi_i}{2r} + \frac{1}{2}] = \frac{\eta_i}{\eta_i + 2}$, where $\hat{\mathbb{E}}[\xi_i] := \frac{1}{n} \sum_{j=1}^n \hat{\xi}_i^j$ is the empirical average of the *i*-th marginal distribution of $\{\hat{\xi}^j\}_{j \in [n]}, \hat{\mathbb{E}}[\gamma_i] := \frac{\hat{\mathbb{E}}[\xi_i] + r}{2r}$ and $\gamma_i := \frac{\xi_i + r}{2r}$. Then we have:

$$\frac{\hat{\eta}_i}{\eta_i} = \frac{\dot{\mathbb{E}}[\gamma_i]}{\mathbb{E}[\gamma_i]} \cdot \frac{1 - \mathbb{E}[\gamma_i]}{1 - \hat{\mathbb{E}}[\gamma_i]}$$

Then we apply the Hoeffding-type concentration argument to bound $|\mathbb{E}[\gamma_i] - \mathbb{E}[\gamma_i]|$, which is the same case as for $\frac{\hat{\eta}_i+1}{n_i+1}$.

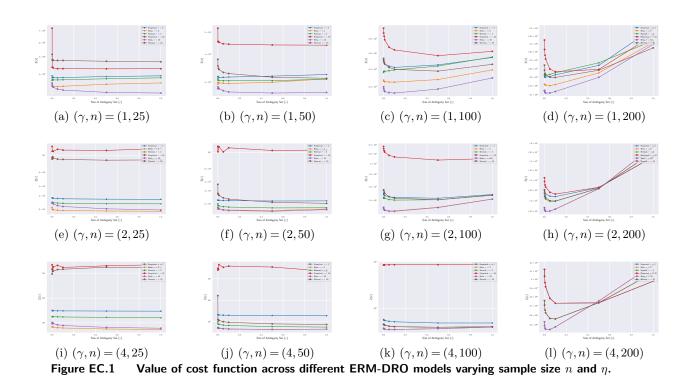
EC.7.1.2. Detailed Experimental Results Besides the Beta model class, we fit the model with a normal class \mathcal{P}_{Θ} , i.e. the parametric model in Section EC.7.4. Intuitively, for χ^2 -divergence, $\operatorname{Comp}(\Theta) = CD_{\xi}^2$ with $\mathcal{E}_{apx} > 0$ when \mathcal{P}_{Θ} is taken as the normal class. Even with distribution misspecification, the Normal-DRO model still outperforms the nonparametric counterpart.

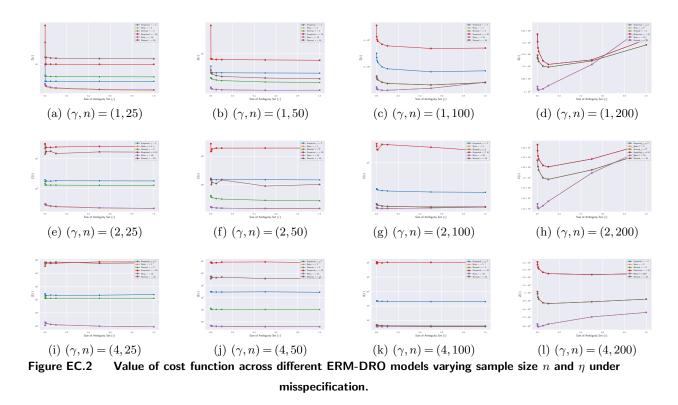
We demonstrate results in three different cases depending on the generating process of ξ to illustrate the effects of the ambiguity size and complexity term under a fixed ambiguity size ε as follows:

(1) Fully Parametrized Case (Base Case). The results are shown in Figure EC.1. When (γ, τ) is large, Comp (\mathcal{H}) is much larger than Comp (Θ) . Since parametric approaches do not depend on the complexity term, P-DRO enjoys relatively better performance, especially under small samples. When (γ, τ) is small, the gaps would be small.

(2) Distribution Misspecification. We perturb the *i*-th marginal distribution of the random variable ξ_i to $\xi_i + \zeta_i$, where each $\zeta_i \sim U(-2,2)$ and is independent with ξ_i . The results are shown in Figure EC.2 with more noticeable performance advantages for P-DRO models.

(3) Distribution Shifts. We take the *i*-th marginal distribution of the train distribution $\xi_i^{tr} := 2r \times Beta(\eta_{i,1}, 2) - r$ and the test distribution $\xi_i^{te} := 2r \times Beta(\eta_{i,2}, 2) - r$, where $\eta_{i,2} = \eta_{i,1} + C \min\{3 - \eta_{i,1}, \eta_{i,1} - 1.5\}$ with a shift parameter $C \in [-1, 1]$ which is randomly generated. We also perturb the *i*-th marginal distribution with uniform noise $\zeta_i \sim U(-2, 2)$ to the test distribution as before. Figure EC.3 shows that P-DRO models have better performance than their P-ERM counterparts. We summarize the results in Figure EC.4. For each DRO method, we tune the best hyperparameter $\varepsilon \in \{0.001, 0.005, 0.01, 0.05, 0.1, 0.5, 1\}$ and average results over 50 independent runs. In the base case (a) without distribution misspecification, the Beta-DRO model performs significantly better, especially under a small sample size. Although the performance gap between P-ERM and P-DRO is small under large sample size, the difference in the values of the cost function is still statistically significant with p < 0.001. Similar results can be found in (b)(c) of Figure EC.4 under the cases of distribution misspecification and distribution shifts.





EC.7.2. Detailed Setups in Section 7.3

To obtain the out-of-sample performance from the empirical data, we apply the *rolling-sample* approach from DeMiguel et al. (2009) on the monthly data from July 1963 to December 2018

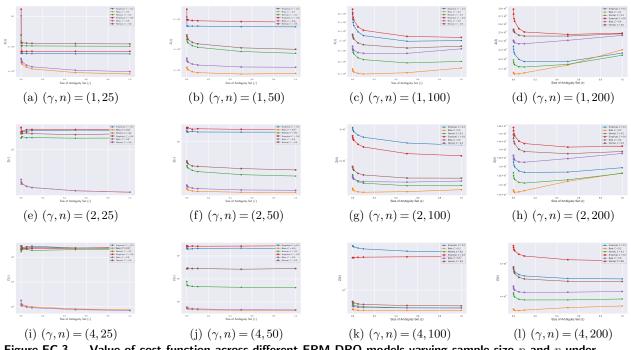


Figure EC.3 Value of cost function across different ERM-DRO models varying sample size n and η under distribution shiftS.




Figure EC.4 Value of Cost function across different ERM-DRO models varying sample size n with $(\tau, \eta) = (2, 2)$.

(T = 666) with an estimated window size of M = 60 months. The procedure of the rolling-sample approach is as follows: to construct portfolios in month t + M (from t = 1), we use the data from months t to t + M - 1 as observed samples and solve the corresponding problem $\min_{x \in \mathcal{X}} \hat{Z}(x)$ to obtain \hat{x} . Then we obtain the returns $\hat{r}_t = \xi_{t+M}^{\top} \hat{x}$ in month t + M. We repeat this procedure to construct portfolios in the following months by adding the next and dropping the earliest month until t = T - M. This gives us T - M monthly out-of-sample returns $\{\hat{r}_i\}_{i=1}^{T-M}$. Finally, we report the experimental results of different models by the empirical performance $\hat{h} := \frac{1}{T-M} \sum_{i=1}^{T-M} (\mu - \hat{r}_i)_+^2$.

We use χ^2 -divergence in our DRO models with cross-validation of the hyperparameter $\varepsilon \in \{0.2, 0.4, \dots, 1.6, 1.8\}$ in each period. And we fit the observed samples with (1) Normal families (the same in Section EC.7.4 and EC.7.1); (2) variants of Beta distributions, where we still fix $\eta_j = 2$, α_j

using the formula in Section EC.7.1, and choose the boundary parameter $r_j = \max |(\xi)_j|$ for each asset j.

EC.7.3. Detailed Setups in Section 7.4

We vary the ambiguity size $\varepsilon \in \{0.01, 0.05, 0.1, 0.5, 1, 5, 10, 50, 100\}$ as the hyperparameter candidate set and tune ε through cross-validation for DRO models. We set the Monte Carlo size M = 10nand $\hat{\mathbb{Q}}$ is constructed as follows:

Construction of the Gaussian Mixture Distribution Class. Denote the feature vector $[x_1, \ldots, x_D] \in \mathbb{R}^D$ and among them, x_1, \ldots, x_K are K binary features with $x_i \in \{0, 1\}, \forall i \in [K]$. Then we consider the following Gaussian Mixture Distribution Class with 2^K groups, where $\overline{x_1 x_2 \ldots x_k}$ represents the decimal number of these binary digits x_i , e.g. $\overline{101} = 5$; Δ_n represents the *n*-dimension probability simplex:

$$\mathcal{P}_{\Theta} = \left\{ \mathbb{P} : (x_1, \dots, x_D, y)^{\top} \sim \mathbb{P} : \mathbb{P}(\overline{x_1 x_2 \dots x_K} = k - 1) = p_s, \forall k \in [2^K] \\ (x_{K+1}, \dots, x_D, y) | (x_1, \dots, x_K) \sim \mathcal{N}(\mu_k, \Sigma_k) \\ | (p_1, \dots, p_{2^K}) \in \Delta_{2^K}, \mu_k \in \mathbb{R}^{D-K+1}, \Sigma \in \mathbb{S}_{++}^{D-K+1}, \forall k \in [2^K] \right\}.$$

For a dataset with $\{(\hat{x}^i, \hat{y}^i)\}_{i \in [n]}$ with \hat{x}^i_j denoting the *j*-th feature of the *i*-th sample, we output $\hat{\mathbb{Q}}$ parametrized by $\{(\hat{p}_k, \hat{\mu}_k, \hat{\Sigma}_k)\}_{k=1}^{2^K}$:

$$\begin{aligned} \hat{p}_{k} &= \frac{1}{n} \sum_{i=1}^{n} \mathbb{I}_{\{\hat{x}_{1}^{i} \dots \hat{x}_{K}^{i} = k-1\}} \\ \hat{\mu}_{k} &= \frac{1}{n \hat{p}_{k}} \sum_{i=1}^{n} (\hat{x}_{K+1}^{i}, \dots, \hat{x}_{D}^{i}, \hat{y}^{i}) \mathbb{I}_{\{\hat{x}_{1}^{i}, \dots \hat{x}_{K}^{i} = k-1\}} \\ \hat{\Sigma}_{k} &= \frac{1}{n \hat{p}_{k}} \sum_{i=1}^{n} [(\hat{x}_{K+1}^{i}, \dots, \hat{x}_{D}^{i}, \hat{y}^{i}) - \hat{\mu}_{k}] [(\hat{x}_{K+1}^{i}, \dots, \hat{x}_{D}^{i}, \hat{y}^{i}) - \hat{\mu}_{k}]^{\top} \mathbb{I}_{\{\overline{x_{1}^{i}, \dots x_{K}^{i} = k-1\}}} \end{aligned}$$

Since we have K = 4 binary features black, Hispanic, married, non-degree, we obtain a Gaussian mixture model with 16 subgroups with \hat{p}_k being the empirical frequency. Then we estimate $\hat{\mu}_k$, $\hat{\Sigma}_k$ from each group for the other continuous variables age, education, RE74, RE75, RE78 above. After that, in our Monte Carlo sampling, if there are few raw samples (i10) in this group, we directly use the original raw data within that group and copy each sample 10 times as the Monte Carlo sampling output for that group. Besides, we project the values of some features of the Monte Carlo data from $\hat{\mathbb{Q}}$ onto their value boundary if these values violate some rules: 1) If the value of the earnings (RE74, RE75, RE78) for one year in one sample is negative, we project that value to 0; 2) If the value of the age in one sample is too low or too high, we project that value onto the interval [18,60].

Model Selection. To illustrate that P-DRO can eliminate the model misspecification error and show consistently good performance over P-ERM and the nonparametric models, we replace (A) Gaussian Mixture in \mathcal{P}_{Θ} (i.e. the model in Section 7.4) to (B) joint Gaussian of all variables; (C) joint Gaussian fixing categorical variables zero correlation following the same setup. All models still have $\mathcal{E}_{apx} > 0$. However, Table EC.1 shows that P-DRO with different parametric models still enjoys superior performance, which indicates the robustness of our method.

Table EC.1 Average model performance with different \mathcal{P}_{Θ} without distribution shifts

n = 200	NP-ERM	NP-DRO	P-ERM-(A)	P-DRO-(A)	P-ERM-(B)	P-DRO-(B)	P-ERM-(C)	P-DRO-(C)
$Avg-R^2$	0.1589	0.4433	< 0	0.5050	< 0	0.5266	0.4926	0.5033

EC.7.4. Another Numerical Example

We use a quadratic cost function with linear perturbations following from Section 5.2 in Duchi and Namkoong (2019): $h(x;\xi) = \frac{1}{2} ||x - v||^2 + \xi^{\top}(x - v)$. We set $D_{\xi} = 50$, the decision space $\mathcal{X} = \{x \in \mathbb{R}^{D_{\xi}} : ||x||_2 \leq B\}$ and $v = \frac{B}{2\sqrt{D_{\xi}}} \mathbf{1}$.

We construct the *i*-th marginal distribution of the random variable $(\xi)_i = (\xi_{\theta})_i + (\tilde{\xi})_i, \forall i$, where $\xi_{\theta} \sim \mathcal{N}(0, \Sigma), \ (\tilde{\xi})_i \stackrel{d}{\sim} \operatorname{Exp}(\lambda) - \frac{1}{\lambda}, \forall i \in [D_{\xi}]$. Intuitively, the smaller λ is, the larger difference the distribution $(\xi)_i$ is compared to the normal $(\xi_{\theta})_i$. $\mathbb{E}_{\mathbb{P}^*}[(\xi)_i] = 0, \forall i \in [D_{\xi}]$ and $\mathcal{V}_d(x^*) = 0$.

We vary the decision boundary B from $\{2, 10\}$, noise ratio λ from $\{\frac{1}{5}, \frac{1}{2}\}$. We consider DRO models with d taken as χ^2 -divergence and 1-Wasserstein distance. We choose the parametric class as $\mathcal{P}_{\Theta} = \left\{ \mathcal{N}(\mu, \Sigma) : \mu \in \mathbb{R}^{D_{\xi}}, \Sigma \in \mathbb{S}_{++}^{D_{\xi}} \right\}$ with unknown μ and Σ . Then, we have $\mathcal{E}_{apx}(\mathbb{P}^*, \Theta) > 0$. We fit the distribution with $\hat{\mathbb{Q}} \sim \mathcal{N}(\hat{\mu}, \hat{\Sigma})$, where $\hat{\mu} = \frac{1}{n} \sum_{i=1}^{n} \hat{\xi}_i, \hat{\Sigma} = \frac{1}{n} \sum_{i=1}^{n} (\hat{\xi}_i - \hat{\mu})(\hat{\xi}_i - \hat{\mu})^{\top}$. We set each DRO model with ambiguity set sizes ranging from $\{0.1, 0.2, 0.5, 1, 2.5, 5, 10\}$ to show the trend.

Figure EC.5 shows different subcases varying (n, B, λ) across 50 independent runs. Across all these setups, since the optimal solution (i.e. $x^* = v$) does not depend on the decision boundary chosen here, increasing *B* does not greatly affect the decision quality. P-DRO performs competitively against NP-DRO in all setups under the same ambiguity size ε . Both 1-Wasserstein and χ^2 -DRO outperform ERM models to a great extent with a large ambiguity size. This can be explained by the error bound that replaces the term $\sup_{x \in \mathcal{X}} \mathcal{V}_d(x)$ with $\mathcal{V}_d(x^*)$. In this case, P-DRO still keeps the property of NP-DRO in eliminating the dependence of the complexity term only to $\mathcal{V}_d(x^*)$. P-DRO outperforms P-ERM significantly and achieves almost zero generalization errors under a large ambiguity size ε across 1-Wasserstein distance and χ^2 -divergence, which demonstrates the correctness of Theorem 1.

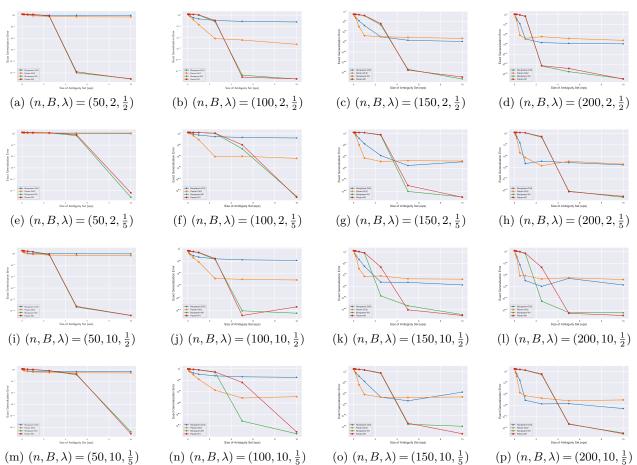


Figure EC.5 Exact generalization errors of DRO models varying sample size n, decision boundary B and noise ratio λ