Dynamics of the semigroup of contractive automorphisms of Banach spaces

Félix Cabello Sánchez and Javier Cabello Sánchez

ABSTRACT. Motivated by some recent twaddles on Mazur rotations problem, we study the "dynamics" of the semigroup of contractive automorphisms of Banach spaces, mostly in finite-dimensional spaces. We focus on the metric aspects of the "action" of such semigroups, the size of the orbits and semitransitivity properties, and their impact on the geometry of the unit ball of the underlying space.

1. Introduction

This paper studies the "dynamics" of the semigroup of contractive automorphisms of finite dimensional normed spaces. Our interest in this subject, and even the topic itself, stems from Mazur rotations problem: *Is every separable Banach space whose group of linear isometries acts transitively on the unit sphere isometric (or isomorphic) to a Hilbert space?* (Cf. [1, remarque à la section 5 du chapitre XI].)

We are not going to go into this issue, firstly because there is a very recent survey paper on the subject and secondly because we believe that our study is (moderately) interesting in its own right. In any case, we recommend the reader to have a look at the papers [3, 8, 4, 7].

We consider only real spaces; most of the time we work in finite dimensions, often in the plane. In particular ℓ_p^n denotes \mathbb{R}^n with the norm $||x||_p = \left(\sum_{i=1}^n |x_i|^p\right)^{1/p}$ for $1 \le p < \infty$, while $||x||_{\infty} = \max_{i \le n} |x_i|$, and e_i denotes the corresponding unit vector of \mathbb{R}^n .

Given a (real) normed space *X*, its (closed unit) ball is the set $B = \{x \in X : ||x|| \le 1\}$ and $S = \{x \in X : ||x|| = 1\}$ is the unit sphere. We write L(X) for the space of all (bounded, linear) endomorphisms of *X* with the operator norm $||T|| = \sup_{||x|| \le 1} ||T(x)||$. An operator *T* on *X* is an *automorphism* if there is $L \in L(X)$ such that $TL = LT = I_X$. An operator *T* is *contractive*, or a contraction, if $||T|| \le 1$. This means that $TB \subset B$.

Clearly, the contractive automorphisms of X form a semigroup of L(X) that we will denote by Aut₁(X). We are interested in the "action" of Aut₁(X) on the unit sphere of X, especially in the size of the "orbits" $O(x) = \{y \in S : y = Tx \text{ for some } T \in Aut_1(X)\}$ for $x \in S$. Note that if ||y|| < ||x|| then there is always $T \in Aut_1(X)$ such that y = Tx, so

Key words and phrases. Mazur rotations problem; contractive automorphism; semitransitivity; Banach space; Hilbert space.

²⁰²⁰ Mathematics Subject Classification. 46B03, 46B04, 46C15.

Supported in part by PID2019-103961GB-C21 and Junta de Extremadura, Project IB20038.

considering only points of *S* is fine. Life without local convexity can be much harder, see **[12]** for examples of *rigid* quasi Banach spaces.

The space ℓ_1^2 already provides a quite interesting example (see Figure 1 and the comments following Theorem 2.3):

- $O(x) = S \iff x = \pm e_i$ for some i = 1, 2.
- $O(x) = S \setminus \{\pm e_1, \pm e_2\}$ for any other $x \in S$.
- For each $x \in S$ the set O(x) is a neighbourhood of x relative to S.

2. Semitransitivity

A Banach space *X* is said to be semitransitive (ST) if for every $x, y \in S$ there is $T \in Aut_1(X)$ such that y = Tx. Hilbert spaces are ST: actually they are even *transitive*, that is, *T* can be taken to be isometric, that is, $||T|| = ||T^{-1}|| = 1$. This quickly follows from the 2D case and the existence of orthogonal complements. Any other example in sight? Not yet. To understand what the issue is really about we need to introduce a couple of definitions.

Let *X* be a finite dimensional (FD) space (or even a Banach space isomorphic to a Hilbert space) with unit ball *B* and unit sphere *S*. An ellipsoid in *X* is the closed unit ball (centered at the origin) of an Euclidean norm equivalent to the original norm of *X*. Ellipsoids are invariably assumed to be centered at the origin. If $X = \mathbb{R}^n$ with some norm, then a disc (centered at *x*) is a set of the form $D = \{y \in \mathbb{R}^n :$ $||y - x||_2 \leq r\}$, where r > 0 and $|| \cdot ||_2$ is the *usual* Euclidean norm.

We say that an ellipsoid *E* is inner at $x \in S$ if $E \subset B$ and $x \in E$. We say that *E* is outer at *x* if $B \subset E$ and $x \in \partial E$. The following duality argument will be used over and over without further mention: if $x \in X$ and $x^* \in X^*$ are such that $||x|| = ||x^*|| = \langle x^*, x \rangle = 1$, then *E* is inner (respectively, outer) at *x* if and only if the dual ellipsoid $E^* = \{y^* \in X^* : |\langle y^*, y \rangle| \leq 1 \forall y \in E\}$ is outer (respectively, inner) at x^* .

Those (nonzero) points where the norm is (Gâteaux) differentiable are called smooth. This happens to *x* if and only if there is exactly one functional x^* such that $||x|| = ||x^*||$ and

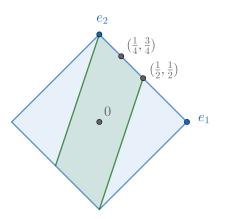


FIGURE 1. The matrix $\frac{1}{2} \begin{pmatrix} 1 & 0 \\ 1 & 2 \end{pmatrix}$ implements a contractive automorphism of ℓ_1^2 that sends $(\frac{1}{2}, \frac{1}{2})$ to $(\frac{1}{4}, \frac{3}{4})$. If we fix e_1 and let e_2 slip towards e_1 we can send $(\frac{1}{4}, \frac{3}{4})$ back to $(\frac{1}{2}, \frac{1}{2})$, using $\frac{1}{3} \begin{pmatrix} 3 & 1 \\ 0 & 2 \end{pmatrix}$.

 $\langle x^*, x \rangle = \|x\| \|x^*\|$. Such an x^* is called a support functional, necessarily agrees with $\frac{1}{2}d_x \|\cdot\|^2$, and is often denoted by J(x). If the norm is differentiable off the origin the

space X itself is called smooth and the mapping $J : X \longrightarrow X^*$ sending each point into its unique support functional (and 0 to 0) is called the duality map.

It is clear that points that admit inner ellipsoids are smooth, while those that have outer ellipsoids are extreme. The following remark is obvious, yet very useful:

LEMMA 2.1. Let X be a finite dimensional space and assume $y \in O(x)$.

- *If x is a smooth point of S then so is y.*
- *If y is an extreme point of B then so is x.*
- If x admits an inner ellipsoid, then so y does.
- *If y admits an outer ellipsoid, then so x does.*

The following result is almost obvious, just using compactness:

LEMMA 2.2. In a finite dimensional space, the set of points admitting inner ellipsoids is dense in the unit sphere and the set of points admitting outer ellipsoids is nonempty.

See [6, Lemma 3.4] for an extension to infinite dimensional spaces. The following characterization is in turn a particularization of [6, Proposition 3.5].

THEOREM 2.3. For a finite dimensional space X the following are equivalent:

- (a) *X* is semitransitive.
- (b) Every point of the unit sphere admits inner and outer ellipsoids.
- (c) X^* is semitransitive.

PROOF. The implication (a) \implies (b) is clear after Lemma 2.1 and 2.2. The converse (b) \implies (a) follows from the fact that if $y \in S$ admits an inner ellipsoid and $x \in S$ admits an outer ellipsoid, then $y \in O(x)$. Indeed, let *E* be inner at *y* and *F* outer at *x*. Since all Hilbert spaces of the same dimension are isometric there is $L \in L(X)$ which maps *F* onto *E*. Clearly $Lx \in \partial E$ and by transitivity there is an isometry *R* of the norm associated to *E* such that R(Lx) = y. The composition T = RL is a contraction since $TB \subset B$.

On the other hand, by the remark preceding Lemma 2.1, *X* satisfies (b) if and only if X^* does, hence (b) is equivalent to (c) too.

The above criterion shows that for $n \ge 2$ and $p \ne 2$ the spaces ℓ_p^n are not ST (if p < 2 the unit vectors do not have inner ellipsoids; if p > 2 they do not have outer ellipsoids). The paper [6] contains examples of ST norms on the plane which were constructed with slightly different purposes, using sledgehammers to crack nuts. Example 2.7 below is much simpler; Example 2.8 exhibits a rather unexpected behaviour.

Let us call $y \in S$ flat if there exists some homogeneous hyperplane $H \subset X$ such that $(y + H) \cap S$ is a neighbourhood of y relative to S —note that $H = \ker J(y)$. If y is flat, then $y \in O(x)$ for all $x \in S$. Indeed, let x^* be a norm-one functional such that $\langle x^*, x \rangle = 1$, put $H_x = \ker x^*$, and let $L : H_x \longrightarrow H$ be any linear isomorphism. If $\varepsilon > 0$ is sufficiently small, the automorphism T given by $T(cx + u) = cy + \varepsilon L(u)$, where $c \in \mathbb{R}, u \in H_x$, is contractive —and sends x to y, of course.

Call $x \in S$ pilgrim if O(x) is dense in S. It is clear from Lemma 2.2 that every FD normed space has pilgrim points. As for the "size" of the set of pilgrim points it is nearly

obvious that *X* is strictly convex and smooth, then the set of pilgrim points is dense in the unit sphere of *X*. See why? On the other hand, we have just seen that the orbit of any flat point consists precisely of the set of flat points of *S* and this means that in any polyhedral space the set of pilgrim points is dense in the sphere. The same is true for spaces whose unit ball is the the intersection of two ellipsoids.

It is also clear that a FD space whose set of pilgrim points is dense in the unit sphere must must have some kind of regularity: if we mix a polyhedral norm with some strictly convex norm, we loose the density of the set of pilgrim points —think of the norm in \mathbb{R}^2 that agrees with $\|\cdot\|_2$ in the first quadrant and with $\|\cdot\|_1$ in the second one.

The following example shows that some natural conjectures that one might come up with are false:

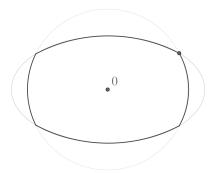


FIGURE 2. Intersection of two ellipsoids

EXAMPLE 2.4. A uniformly convex and smooth normed space whose sphere is not the orbit of any point. Pick $1 and define a norm on <math>\mathbb{R}^2$ letting

$$||x|| = \begin{cases} ||x||_p & \text{if } x_1 x_2 \ge 0, \\ ||x||_q & \text{if } x_1 x_2 \le 0. \end{cases}$$

All points on the sphere admit both inner and outer ellipsoids, except $\pm e_i$ which have neither inner ellipsoids (*p* is too small) nor outer (*q* is too large). The inexorable conclusion is that if $x \neq \pm e_i$, then neither *x* can be in the orbit of $\pm e_i$ nor $\pm e_i$ in the orbit of *x*.

The notion of curvature (of a plane curve) is very useful both for understanding the geometry of the norm and for checking the ST character of norms in the plane. As far as this paper is concerned, everything we need to know about curves can be found in the lovely book by the Bucks [5, §8.4]. Let *I* be an interval and $\Phi : I \subset \mathbb{R} \longrightarrow \mathbb{R}^n$ be a rectifiable curve parameterized by arc length. If $x = \Phi(t)$, and Φ is twice differentiable at *t*, then the curvature of Φ at *x* is defined as $\varkappa(\Phi, x) = ||\Phi''(t)||_2$. We are aware that there is a small problem here if *x* is a double (or multiple) point of Φ since $\varkappa(\Phi, x)$

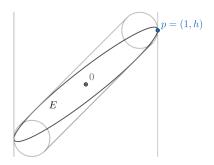


FIGURE 3. The construction of Lemma 2.6

depends not only on x, but also on t. We will not insist on this point. Note also that this notion of curvature refers to the usual Euclidean norm, although other approaches are possible (see [9, §4.3]).

If Φ is the graph of a function $f : I \longrightarrow \mathbb{R}$, in the sense that $\Phi(t) = (t, f(t))$ for $t \in I$, then

(1)
$$\varkappa(\Phi, x) = \frac{|f''(t)|}{\left(1 + f'(t)^2\right)^{3/2}},$$

where x = (t, f(t)), and we no longer assume Φ parameterized by its arc length (see Bucks' [5, Exercise 5 on p. 416]). As a consequence:

LEMMA 2.5. Let A, B be convex domains in \mathbb{R}^2 with (piecewise) smooth boundaries $\partial A, \partial B$. If ∂A and ∂B are tangent at p (with the same inward-pointing normal) and $\kappa(\partial A, p) < \kappa(\partial B, p)$ then there is a neighbourhood U of p such that $A \cap U \subset B \cap U$.

PROOF. In view of (1) this is a restatement of the fact that if *f* is a real-valued function of a single variable with f(t) = f'(t) = 0 and f''(t) > 0, then *f* is non-negative in some neighbourhood of *t*.

Since a circle of radius r has curvature r^{-1} at all points the Lemma implies that if S has finite curvature at x, then x belongs to a disc D which is contained in B. What is more interesting than it may seem:

LEMMA 2.6. Let B be the unit ball of a norm on \mathbb{R}^2 and let $x \in \partial B$. Then x admits an inner ellipsoid (ellipse) if and only if there is a disc D such that $x \in D$ and $D \subset B$.

Dually, x admits an outer ellipsoid if and only if there is a disc D such that $x \in \partial D$ and $B \subset D$.

SKETCH OF THE PROOF. We only prove the first part, being the "only if" part clear: if *E* is an ellipse of semi-axes $a \le b$ and $x \in \partial E$, then *E* contains the disc of radius a^2/b centered at the inner normal and passing through *x*.

To prove the converse it suffices to check the following: Let $h \ge 0$ and 0 < r < 1. Let D = D((1 - r, h); r) and p = (1, h). Then there is an ellipsoid that passes through p and is contained in the convex hull of $-D \cap D$.

Indeed, the equation of any ellipse with center the origin is

$$f(x,y) \stackrel{\text{def}}{=} Ax^2 + By^2 + Cxy = 1.$$

If besides the tangent line at p = (1, h) is "vertical" we have

$$\begin{cases} A + Bh^2 + Ch = 1\\ 2Bh + C = 0 \end{cases} \implies \begin{cases} B = -C/(2h)\\ A = 1 - \frac{1}{2}Ch \end{cases}$$

since $\nabla f(x, y) = (2Ax + Cy, 2By + Cx)$.

On the other hand (see Buck's [5, Exercise 6 on p. 416]), the curvature of a plane curve satisfying the equation f(x, y) = 1 is given by the formula

$$\varkappa = \frac{\left| f_{xx} f_y^2 - 2 f_{xy} f_x f_y + f_x^2 f_{yy} \right|}{\left(f_x^2 + f_y^2 \right)^{3/2}}.$$

Let us compute the curvature at *p*. Clearly, we have $f_y(p) = 0$, $f_{yy} = -C/(2h)$, $f_x(p) = 2$, so

$$\varkappa(p) = \frac{\left|f_x^2 f_{yy}\right|}{\left|f_x^3\right|} = \frac{|C|}{4h}.$$

Hence taking |C| large enough does the trick.

EXAMPLE 2.7. Semitransitive spaces splicing arcs of circles.

Here is a simple example of ST norm on \mathbb{R}^2 . Fix any R > 1 and let *C* be the circle of center a = (0, R - 1) and radius *R*. Let $b = (b_1, b_2)$ be any point of *C* such that $b_1 > 0$ and $b_2 < 0$. Let *c* be the intersection of the horizontal axis and the line joining *a* and *b*. Let *C'* be the circle of center *c* and radius $R' = ||c - b||_2$. Note that *C'* passes through *b* and that R' < R. Let *d* be the rightmost point in the insersection of *C'* and the horizontal axis. Let Γ be the curve (in the fourth quadrant) that agrees with *C* from (0, -1) to *b* and with *C'* from *b* to *d*.

It is clear that there is exactly one norm $\|\cdot\|$ on the plane such that $\|(x, y)\| = 1 \iff (|x|, -|y|) \in \Gamma$ and also that $\|\cdot\|$ is ST since every point in the unit sphere satisfies the criteria provided by Lemma 2.6.

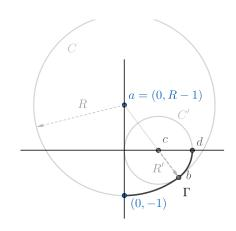


FIGURE 4. The construction of Example 2.7, which is also the basis of Example 2.8

Let X be a FD space and assume that the orbit of x is S. Put

$$O(x, K) = \{y \in S : y = Tx \text{ for some } T \in Aut_1(X) \text{ such that } ||T^{-1}|| \leq K\}$$

Then $S = \bigcup_{n=1}^{\infty} O(x, n)$. An obvious "category" argument and the fact that the sets $\{T \in Aut_1(X) : ||T^{-1}|| \leq K\}$ are compact in L(X) show that for every open set $U \subset S$ there is K such that $U \cap O(x, K)$ has nonempty interior in S.

This fosters the idea that ST spaces could be *boundedly semitransitive* (BST) in the following sense: there is a constant *K* such that, for every $x, y \in S$ there is $T \in Aut_1(X)$ such that y = Tx and $||T^{-1}|| \leq K$.

Unfortunately this is not the case in general:

EXAMPLE 2.8. A (2-dimensional) semitransitive space which is not boundedly semitransitive.

Recall that given a locally integrable function $k : I \longrightarrow [0, \infty)$, where *I* is an interval containing the origin, the formulæ

$$x(s) = x_0 + \int_0^s \cos\left(\int_0^t k(u) \, du\right) dt,$$

$$y(s) = y_0 + \int_0^s \sin\left(\int_0^t k(u) \, du\right) dt$$

define a C^1 plane curve $\Gamma(s) = (x(s), y(s))$ such that

- $\|\Gamma'(s)\|_2 = 1$ for all $s \in I$.
- If *s* is a Lebesgue point of *k*, then the curvature of Γ at *s* is k(s). See [10, Definition 7.1.19]

Let us first define $k : [-\frac{\pi}{2}, 1] \longrightarrow (0, 1]$ as follows (see Figure 5):

- For each $n \in \mathbb{N}$ the value of k on $[2^{-n}, 2^{-n} + 2^{-n-2}]$ is 2^{-n} .
- Otherwise k(s) = 1.

Then we consider the curve defined as above, with $x_0 = -1$, $y_0 = 0$, and call it Γ . Now look at the endpoint p = (x(1), y(1)) of Γ corresponding to s = 1: a moment's reflection suffices to realize that:

- The initial point of Γ is (-1, 0).
- 0 < x(1) < 1, -1 < y(1) < 0 since (x(0), y(0)) = (0, -1), both x'(s) and y'(s) are strictly positive for 0 < s < 1 and *s* parametrizes Γ naturally.
- The (semi) tangent line to Γ at *p* has strictly positive slope and, moreover, if (*a*, 0) is the only point of that line that lies on the "horizontal" axis, then *a* > 1.

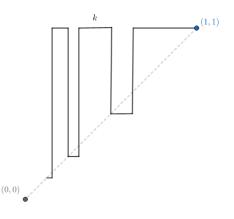


FIGURE 5. A portion of the "graph" of the curvature function k of Example 2.8

It follows (see Figure 4) that there exist a pair of circles C, C' such that C is tangent to L at p, C' is tangent to the line x = 1 at (1,0) and C and C' are mutually tangent at some other intermediate point, say q.

Let S^- be the curve that "agrees" with Γ between (-1, 0) and p, with C between p and q and with C' between q and (1, 0). It is clear that there is exactly a norm, say $\|\cdot\|$, on \mathbb{R}^2 whose unit sphere S contains S^- .

We want to see that the resulting space is ST. Observe that S^- is a ("smooth") countable union of arcs of circles: going from right to left we find first the arcs C' and C, then an arc of circle of radius 1 and lenght $\frac{1}{2} - \frac{1}{2^3} = \frac{3}{2^3}$, then an arc of circle of radius 2 and

F. & J. CABELLO SÁNCHEZ

lenght $\frac{1}{8}$, then another arc of circle of radius 1 and lenght $\frac{3}{2^4}$, then an arc of circle of radius 4 and lenght $\frac{1}{16}$ and so on. These arcs accumulate at the point (0, -1) in the obvious sense. Finally we have an arc of radius 1, centered at the origin, between (-1, 0) and (0, -1).

Now it should be clear that all points of S^- admit inner discs and also that all of them, except (0, -1), have outer discs. But actually (0, -1) admits an outer disc whose radius is not very large. Indeed for every *n* the (Lebesgue) measure of the set $\{t \in [0, 2^{-n}] : k(t) = 1\}$ is at least $\frac{3}{4}2^{-n}$. Therefore, if we put $K(s) = \int_0^s k(t)dt$, then $\frac{3}{5}s \leq K(s) \leq s$ for $0 \leq s \leq 1$. Since

$$x(s) = \int_0^s \cos K(t) dt$$
 and $y(s) = -1 + \int_0^s \sin K(t) dt$

it is clear that $\Gamma(s)$ cannot leave the disc of radius $\frac{5}{3}$ centered at (0, -1) for any $0 \le s \le 1$, which is enough.

The resulting normed plane, whose sphere is *S*, cannot be BST because the inverse of a contractive automorphism sending a point with small curvature to a point of large curvature must have large norm, see why? If you still do not see it clearly, take a look at the upcoming Proposition 3.1.

3. Bounded semitransitivity

We now study BST spaces. It turns out that these admit a quite elegant geometric characterization. Before going any further, recall that the modulus of uniform convexity of a Banach space *X* is the function $\delta_X : (0,2] \longrightarrow [0,1]$ defined by

(2)
$$\delta_X(\varepsilon) = \inf\left\{1 - \left\|\frac{x+y}{2}\right\| : \|x-y\| \ge \varepsilon, \|x\|, \|y\| \le 1\right\}.$$

Note that $1 - \frac{1}{2} ||x + y||$ represents the distance between the midpoint of x and y and its closest multiple in the unit sphere (the larger the MUC the more convex the ball is) and that one can replace all inequalities by equalities in (2) without altering the value of $\delta_X(\varepsilon)$. We say that δ_X is of power type 2 if $\delta_X(\varepsilon) \ge c\varepsilon^2$ for some c > 0 and all $0 < \varepsilon \le 2$.

Hilbert spaces have "optimal" MUC given by

$$\delta_2(\varepsilon) = 1 - \sqrt{1 - \left(\frac{\varepsilon}{2}\right)^2} \ge \frac{\varepsilon^2}{8}$$

Condition (d) below is stated also in terms of the modulus of uniform smoothness (MUS, a measure of the "flatness" of the unit ball which we do not even define here). It will suffice to recall here that X has MUS of power type 2 if and only if X^* has MUC of power type 2, so that (d) is equivalent to: *Both X and X* have MUC of power type* 2. We refer the reader to [**11**, § 1.e] for the basics on uniform convexity and smoothness.

PROPOSITION 3.1. For a finite dimensional space X the following are equivalent:

- (a) *X* is boundedly semitransitive.
- (b) *X*^{*} *is boundedly semitransitive.*

- (c) There is a constant λ such that every $x \in S$ admits an inner ellipsoid E and an outer ellipsoid F such that $F \subset \lambda E$.
- (d) *X* has moduli of uniform convexity and smoothness of power type 2.

The remainder of the section is devoted to proving this result. Let's get the boring parts out of the way now. The equivalence (a) \iff (b) can be proved as in Theorem 4.2 since taking Banach space adjoints preserves automorphisms, inverses, and the operator norm.

(a) \implies (c). Assume *X* is BST with constant β . Fix $y \in S$ and let *E* and *F* be inner and outer ellipsoids at *y*, respectively, which exists by ST and Theorem 4.2. Clearly $F \subset \mu E$ for sufficiently large μ . Pick $x \in S$ and then $T, L \in \text{Aut}_1(X)$ such that x = Ty, y = Lx, with $||T^{-1}||, ||L^{-1}|| \leq \beta$. Then E' = TE is inner at $x, F' = L^{-1}F$ is outer at x, and $F' \subset \beta^2 \mu E'$.

The implication (c) \implies (a) can be proved as the implication (b) \implies (a) of Theorem 4.2, just following the track of the norms.

We now adress (c) \implies (d). The proof uses the so-called *modulus of strong extremality*, defined for $x \in S$ and $\varepsilon \in (0, 1]$ as:

 $\Delta_X(x,\varepsilon) = \inf\{1 - \rho : \text{there is } y \in X \text{ such that } \|y\| \ge \varepsilon \text{ and } \|\rho x \pm y\| \le 1\}.$

It is not hard to see that $\delta_X(2\varepsilon) = \inf_{\|x\|=1} \Delta_X(x,\varepsilon)$ —only the easiest part " \geq " will be used here.

Assume $x \in S$ admits an outer ellipsoid F with $F \subset \alpha B$. This implies that if $|\cdot|$ denotes the Euclidean norm corresponding to F, then $|\cdot| \leq ||\cdot|| \leq \alpha |\cdot|$. An easy computation based on the fact that S and ∂F are tangent at x shows that

$$\Delta_X(x,\varepsilon) \ge \Delta_2(x,\varepsilon/\alpha) = 1 - \sqrt{1 - \left(\frac{\varepsilon}{\alpha}\right)^2} \ge \frac{\varepsilon^2}{2\alpha^2},$$

where, as the reader may guess, Δ_2 stands for the modulus of strong extremality of the Euclidean norms. Thus, (c) implies that $\delta_X(\varepsilon) \ge c\varepsilon^2$ where *c* depends only on λ . The fact that *X* has MUS of power type 2 follows from the fact that a finite dimensional space satisfies (c) if and only if its dual does since a Banach space has MUS of power type 2 if and only if its dual has MUC of power type 2.

It only remains to check that (d) \implies (c), which amounts to see that if *X* has MUC of power type 2, then there is a constant $\alpha > 0$ such that every $x \in S$ admits an outer ellipsoid *F* such that $F \subset \alpha B$.

The proof is based on the following, surely well-known, observation:

LEMMA 3.2. Let X be a normed space with modulus of uniform convexity δ . Let $x \in S$ and assume that H is a supporting hyperplane at x. Assume $z \in B$ and write z = tx + u, with $t \in \mathbb{R}$ and $u \in H$. Then $1 - t \ge \delta(||u||)$ and so $t^2 + \delta(||u||) \le 1$.

PROOF. One can assume that *X* has dimension 2 and also that ||z|| = 1. Since $||tx + u|| \ge ||tx|| = |t|$ we have $|t| \le 1$ and so $||u|| \le 2$. In particular $\delta(||u||)$ is correctly defined and since $\delta(\varepsilon) \le 1$ for all $\varepsilon \le 2$ we may assume 0 < t < 1.

We encourage the reader to draw their own monikers. Let u^- be the only negative multiple of u such that $||tx + u^-|| = 1$. We claim that even $1 - t \ge \delta(||u|| + ||u^-||)$, which

F. & J. CABELLO SÁNCHEZ

is clear just applying the definition of MUC to $\varepsilon = ||u|| + ||u^-||$ which equals the distance between x' = tx + u and $y' = tx + u^-$, taking into account that the midpoint of x' and y' lies in the line $\{tx + su : s \in \mathbb{R}\}$ and that $||tx + su|| \ge |t|$ for all s. In particular $1 - \frac{1}{2}||x' + y'|| \le 1 - t$. Nice, isn't it?

To complete the proof, let $|\cdot|$ be an Euclidean norm on X such that $|\cdot| \leq ||\cdot|| \leq C|\cdot|$ for some constant C, for instance one could take the norm associated to the ellipsoid of minimal volume containing B. We define a two-parameter family of Euclidean norms as follows: Given $x \in S$, let x^* be the (or a fixed) support functional of B at x and set $H_x = \ker x^*$, so that each $z \in X$ can be written as z = tx + u, with $t \in \mathbb{R}$ and $u \in H_x$ — of course $t = \langle x^*, z \rangle$ and u = z - tx. Then, for each b > 0 we set

(3)
$$|z|_b^x = \sqrt{t^2 + b^2 |u|^2}$$
 and $E_b^x = \{z \in X : |z|_b^x \leq 1\}.$

Note that $a < b \implies E_b^x \subset E_a^x$ for fixed $x \in S$ and that for each fixed b > 0, the norms $|\cdot|_b^x$ are all uniformly equivalent and uniformly equivalent to $||\cdot||$. Hence it suffices to see that there exists b > 0 such that $B \subset E_b^x$ for all $x \in S$. But if we assume $\delta_X(\varepsilon) \ge (c\varepsilon)^2$ for some c > 0 it is clear from the Lemma that if $x \in S$ and $u \in H_x$ are such that z = tx + u belongs to B, then

$$t^{2} + c^{2}|u|^{2} \leq t^{2} + c^{2}||u||^{2} \leq t^{2} + \delta(||u||) \leq 1.$$

It follows that $|\cdot|_c^x \leq ||\cdot||$ for all x and since $|x|_c^x = 1$ we have that the ellipsoid E_c^x is outer at x, which is enough.

REMARK 3.3. The proof actually shows that a Banach space isomorphic to a Hilbert space has MUC of power type 2 if and only if the points of its unit sphere admit uniformly bounded outer ellipsoids and that it has MUS of power type 2 if and only if the points of the unit sphere admit inner ellipsoids whose intersection contains a neighbourhood of the origin.

4. Uniform micro-semitransitivity

DEFINITION 4.1. A Banach space *X* (or its norm) is said to be uniformly micro-semitransitive (UMST) if for every $\varepsilon > 0$ there exists $\delta > 0$ such that whenever $x, y \in S$ satisfy $||x - y|| < \delta$ there is $T \in \text{Aut}_1(X)$ such that y = Tx with $||T - \mathbf{I}_X|| < \varepsilon$.

It is clear that UMST \implies BST \implies ST, see [7, Remark 2.4] or [4, Lemma 2.3].

The interest in UMST stems from the facts that all 1-complemented FD subspaces of a separable and transitive Banach space are UMST ([6, Theorem 3.2]) and that the only previously known UMST norms were the Euclidean norms, which made it conceivable that UMST would be a characteristic property of Hilbert spaces.

Unfortunately this is not the case: in this Section we prove that every C^2 norm on the plane whose dual is also C^2 turns out to be UMST.

The remainder of this section is devoted to proving the following.

THEOREM 4.2. Every C^2 norm on the plane whose unit sphere has strictly positive curvature at every point is uniformly micro-semitransitive.

The following "uniform" version of Lemma 2.5 is the key ingredient of the proof of Theorem 4.2. It will be applied in due course to compare the unit sphere of the given norm with its image under a *slightly-changing* automorphism.

LEMMA 4.3. Let $\Phi, \Gamma : \mathbb{R} \longrightarrow \mathbb{R}^2$ be twice differentiable curves parameterized by arc length, K > 0 and $\delta \leq \sqrt{2}/K$. Assume that:

- (a) Φ and Γ are tangent at s = 0: $\Phi(0) = \Gamma(0) = p$ and $\Phi'(0) = \Gamma'(0)$.
- (b) If $q = \Phi(s)$, $r = \Gamma(t)$ for $|s|, |t| \leq \delta$, then $0 < \varkappa(\Gamma, r) < \varkappa(\Phi, q) \leq K$.

Then
$$\Phi[-\delta, \delta]$$
 and $\Gamma[-\delta, \delta]$ *meet only at* $p : \{\Phi(s) : |s| \leq \delta\} \cap \{\Gamma(t) : |t| \leq \delta\} = \{p\}.$

PROOF. We may assume that p is the origin and $\Phi'(0) = \Gamma'(0) = e_1$. Since $\varkappa(\Phi, q) = \|\Phi''(s)\|_2$ for $q = \Phi(s)$. Applying the Mean Value Theorem to Φ' (and then the Implicit Function Theorem) we see that if $\sup_{|s| \leq \delta} \|\Phi''(s)\|_2 \leq K$ then there exist $-\delta \leq \alpha < 0 < \beta \leq \delta$ and a function $f : [\alpha, \beta] \longrightarrow \mathbb{R}$ such that the set $\Phi[-\delta, \delta]$ agrees with the graph of f. For the same reason, taking (b) into account, we have that $\Gamma[-\delta, \delta]$ agrees with the graph of certain function $g : [\tilde{\alpha}, \tilde{\beta}] \longrightarrow \mathbb{R}$. We have f(0) = g(0) = f'(0) = g'(0) = 0. We may and do assume that f'' and g'' are strictly positive in their respective domains. Let us check that $\Phi(0, \delta] \cap \Gamma(0, \delta] = \emptyset$. Otherwise there is x > 0 in the common domain of f and g such that f(x) = g(x). Put $z = \inf\{x > 0 : f(x) = g(x)\}$: note that f(z) = g(z) and that z > 0 since f(x) > g(x) for x > 0 sufficiently small. Clearly $g'(z) \ge f'(z)$ and this implies that there is 0 < v < z such that $f''(v) \ge g''(v)$. Put $u = \inf\{v > 0 : f''(v) = g''(v)\}$. Then u > 0 and f''(u) = g''(u) and $f'(v) \ge g'(v) \ge 0$ for $0 \le v \le u$. Hence letting q = (u, f(u)), r = (u, g(u)), and applying (1), we obtain

$$\varkappa(\Phi,q) = \frac{|f''(u)|}{\left(1 + f'(u)^2\right)^{3/2}} \leqslant \frac{|g''(u)|}{\left(1 + g'(u)^2\right)^{3/2}} = \varkappa(\Gamma,r),$$

a contradiction.

Let $\|\cdot\|$ be a (smooth) norm on the plane and let *S* be its unit sphere with the standard (counterclockwise) orientation. If $\Sigma : \mathbb{R} \longrightarrow \mathbb{R}^2$ is a regular parametrization of *S* preserving the orientation and $a = \Sigma(t)$, put $a^{\perp} = \Sigma'(t)/||\Sigma'(t)||$, that is, a^{\perp} the only point in $S \cap$ H_a such that $a, a^{\perp}, -a$ is positively oriented.

It is almost obvious that if *a*, *b* are close in *S* and $T \in Aut_1(X)$ is close to the identity and maps *a* to *b*, then $Ta^{\perp} = \lambda b^{\perp}$, with $\lambda \in (0, 1]$. From now on we denote by L_{ε}^{ab} the only linear endomorphism of *X* that maps *a* to *b* and a^{\perp} to

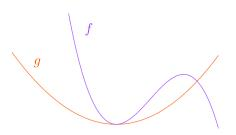


FIGURE 6. Functions of the proof of Lemma 4.3

 $(1-\varepsilon)b^{\perp}$, with the subscript omitted if $\varepsilon = 0$. This is actually an automorphism unless $\varepsilon = 1$ and, quite clearly,

$$L^{ab}_{\varepsilon} = L^{bb}_{\varepsilon} L^{ab} = L^{ab} L^{aa}_{\varepsilon}.$$

LEMMA 4.4. Let X be a 2-dimensional space with smooth norm.

- (a) $||L_{\varepsilon}^{aa}|| = 1$ for all $a \in S$ and all $0 \leq \varepsilon \leq 1$.
- (b) If X is strictly convex and $||L_{\varepsilon}^{aa}(x)|| = ||x||$ for some $0 < \varepsilon < 1$, then x is proportional to a.
- (c) ||L_ε^{aa} − I_X|| ≤ 2ε for all a ∈ S and all ε > 0.
 (d) If the norm of X is C², then there exists a constant C (depending on X) such that ||L_ε^{ab} − $\mathbf{I}_X \| \leq C(\|a-b\|+\varepsilon)$ for all $a, b \in S$ and all $\varepsilon > 0$.

PROOF. (a) and (b) are clear. To prove (c) note that if $x = sa + ta^{\perp}$, then $s = \langle Ja, x \rangle$ since the coordinate $s(\cdot)$ is completely determined by $s(a) = 1, s(a^{\perp}) = 0$. In particular $|s| \leq ||x||$. However $t(\cdot)$ does not agree with $J(a^{\perp})$ unless X is a Radon plane (one in which Birkhoff orthogonality is symmetric, do not worry if you have forgotten or never knew what this means; let us just add that while the spheres of Figure 8 are Radon, that of Figure 7 is not). Nevertheless, $|t| \leq 2||x||$. In particular,

$$\|x - L_{\varepsilon}^{aa}(x)\| = \|sa + ta^{\perp} - sa - t(1 - \varepsilon))a^{\perp}\| = \|t\varepsilon a^{\perp}\| \leq 2\varepsilon \|x\|.$$

(d) Clearly, the map $a \in S \longrightarrow a^{\perp} \in S$ is Lipschitz. For $x = sa + ta^{\perp}$ we have

$$L^{ab}_{\varepsilon}(x) - x \| = \|sb + (1 - \varepsilon)tb^{\perp} - sa + ta^{\perp}\| \leq |s|\|b - a\| + |t|\varepsilon + |t|\|b^{\perp} - a^{\perp}\|,$$

which is enough: $|s| \leq ||x||$ and $|t| \leq 2||x||$.

Note that if *X* is assumed to be merely smooth, the proof yields $||L_{\varepsilon}^{ab} - \mathbf{I}_X|| \longrightarrow 0$ as $\max(||a-b||,\varepsilon) \longrightarrow 0.$

We now analyze the variation of the curvature under certain linear transformations. The following result applies in particular when the curve is a sphere and $T = L_{\varepsilon}^{aa}$.

LEMMA 4.5. Let a, v be linearly independent in \mathbb{R}^2 and $0 < \varepsilon < 1$ and let T be the only linear endomorphism such that T(a) = a, $T(v) = (1 - \varepsilon)v$. Assume Γ is a regular curve such that $\Gamma(0) = a, \Gamma'(0) = v/||v||_2$ and let $\tilde{\Gamma} = T \Gamma$. Then $\tilde{\Gamma}(0) = a$ and $\varkappa(\tilde{\Gamma}, a) = (1-\varepsilon)^{-2} \varkappa(\Gamma, a)$.

PROOF. After applying a suitable linear transformation (a rotation followed by scaling or viceversa) we may assume $a = e_2 = (0, 1)$ and v = (1, m) in which case T is implemented by the matrix

$$\left(\begin{array}{cc} 1-\varepsilon & 0\\ -\varepsilon m & 1 \end{array}\right)$$

By the Implicit Function Theorem we can describe Γ near (0,1) as the graph of a certain function *f* defined near 0 and we then have

$$\varkappa(\Gamma, a) = \frac{|f''(0)|}{(1+m^2)^{3/2}}$$

see (1). Now, using the argument of *f* as a parameter we have

$$\tilde{\Gamma}(x) = ((1-\varepsilon)x, -\varepsilon mx + f(x)), \quad \tilde{\Gamma}'(x) = (1-\varepsilon, -\varepsilon m + f'(x)), \quad \tilde{\Gamma}''(x) = (0, f''(x)).$$

One the other hand (see [5, Equation 8-34 on p. 410]), since f'(0) = m we have

(4)
$$\varkappa(\tilde{\Gamma}, a) = \frac{\sqrt{\|\tilde{\Gamma}'\|_2^2} \|\tilde{\Gamma}''\|_2^2 - \langle \tilde{\Gamma}', \tilde{\Gamma}'' \rangle^2}{\|\tilde{\Gamma}'\|_2^3} \bigg|_{x=0}$$
$$= \frac{\sqrt{(1-\varepsilon)^2 (1+m^2) f''(0)^2 - (1-\varepsilon)^2 m^2 f''(0)^2}}{(1-\varepsilon)^3 (1+m^2)^{3/2}}$$
$$= \frac{\sqrt{(1-\varepsilon)^2 f''(0)^2}}{(1-\varepsilon)^3 (1+m^2)^{3/2}}.$$

The core of the proof of Theorem 4.2 is the following piece:

LEMMA 4.6. Under the hypotheses of Theorem 4.2 for every $\varepsilon > 0$ there exists $\delta > 0$ such that L_{ε}^{ab} is contractive for all $a, b \in S$ such that $||a - b|| < \delta$.

PROOF. If we assume the contrary then there exists $\varepsilon > 0$ such that for every $n \in \mathbb{N}$ there exist $a_n, b_n \in S$ with $||a_n - b_n|| < 1/n$ and $x_n \in S$ such that $||L_{\varepsilon}^{a_n b_n}(x_n)|| > 1$.

Passing to subsequences without mercy we may assume that (a_n) , (b_n) , (x_n) are convergent. Put $a = \lim_n a_n = \lim_n b_n$ and $x = \lim_n x_n$ and let us show that $x = \pm a$. One has $L_{\varepsilon}^{a_n b_n}(x_n) \longrightarrow L_{\varepsilon}^{aa}(x)$ and so $||x|| = ||L_{\varepsilon}^{aa}(x)|| = 1$ and Lemma 4.4(b) shows that $x = \pm a$. Now since L_{ε}^{ab} does not vary if we replace a by -a and b by -b we can even assume that a = b = x. Hence, it suffices to check the following:

(\natural) For each $\varepsilon \in (0, \frac{1}{2})$ there exists $\delta > 0$ (depending on ε and X) such that if $||a - b|| < \delta$ then the only common point of S and $L_{\varepsilon}^{ab}[S]$ in the ball of radius δ and centre b is b itself.

With an eye in Lemma 4.3 let *K* be the supremum of the set

(5)
$$\left\{\varkappa\left(L_{\varepsilon}^{ab}[S], x\right) : a, b \in S, \varepsilon \in [0, \frac{1}{2}], x \in L_{\varepsilon}^{ab}[S]\right\}\right\}$$

Since $L^{ab}_{\varepsilon}[S]$ and S are tangent at b the following statement implies (\natural) through Lemma 4.3:

(#) For each $\varepsilon \in (0, \frac{1}{2})$ there exists $\delta > 0$ such that if $||a - b|| < \delta$ then $\varkappa(L^{ab}_{\varepsilon}[S], x) > \varkappa(S, y)$, provided $x \in L^{ab}_{\varepsilon}[S], y \in S$ and $||x - b||, ||y - b|| < \delta$.

We first observe that there is a constant *M* such that $||x||/M \leq ||L_{\varepsilon}^{ab}(x)|| \leq M||x||$ for all $x \in X$ and this implies that for each $\varepsilon' > 0$ there is $\delta_1 = \delta_1(\varepsilon')$ such that if $a, b \in S, \varepsilon \in [0, \frac{1}{2}]$ and $x, y \in L_{\varepsilon}^{ab}[S]$, then

$$\|x-y\| \leq \delta_1 \implies |\varkappa(L^{ab}_{\varepsilon}[S],x)-\varkappa(L^{ab}_{\varepsilon}[S],y)| < \varepsilon'.$$

In particular, if $x \in L_{\varepsilon}^{ab}[S]$ and $||x - b|| < \delta_1$, then $|\varkappa(L_{\varepsilon}^{ab}[S], x) - \varkappa(L_{\varepsilon}^{ab}[S], b)| < \varepsilon'$. In a similar vein, Lemma 4.4(d) implies that for each $\varepsilon' > 0$ there is $\delta_2(\varepsilon')$ such that

$$||a-b|| < \delta_2 \implies |\varkappa(L^{ab}[S],b) - \varkappa(S,a)| < \varepsilon'.$$

In particular, if $||a - b|| \leq \min(\delta_1(\varepsilon'), \delta_2(\varepsilon'))$, then

$$\left|\varkappa(L^{ab}[S],b)-\varkappa(S,b)\right| \leqslant \left|\varkappa(L^{ab}[S],b)-\varkappa(S,a)\right| + \left|\varkappa(S,a)-\varkappa(S,b)\right| \leqslant 2\varepsilon',$$

hence,

(6)
$$\varkappa(L^{ab}[S],b) \ge \varkappa(S,b) - 2\varepsilon'$$

Now, we fix $\varepsilon \in [0, \frac{1}{2}]$ and take $\varepsilon' < \frac{1}{4}k\varepsilon$, where k > 0 is the infimum of the set in (5).

Assume $||a - b|| < \overline{\delta}$, with $\delta \leq \min(\delta_1(\varepsilon'), \delta_2(\varepsilon'))$ and let us compare first $\varkappa(S, b)$ and $\varkappa(L_{\varepsilon}^{ab}[S], b)$. According to Lemma 4.5

$$arkappa(L^{ab}_{arepsilon}[S],b)=rac{arkappa(L^{ab}[S],b)}{(1-arepsilon)^2}.$$

Dividing by $(1 - \varepsilon)^2$ in (6) and taking into account that $(1 - \varepsilon)^{-2} = 1 + 2\varepsilon + 3\varepsilon^2 + \cdots$ and that $2\varepsilon \leq 1$ we get

$$\frac{\varkappa(L^{ab}[S],b)}{(1-\varepsilon)^2} \ge \frac{\varkappa(S,b) - 2\varepsilon'}{(1-\varepsilon)^2} \ge (1+2\varepsilon)(\varkappa(S,b) - 2\varepsilon')$$
$$\ge \varkappa(S,b) - 2\varepsilon' + 2\varepsilon(k-2\varepsilon') \ge \varkappa(S,b) + k\varepsilon.$$

Hence $\varkappa(L^{ab}_{\varepsilon}[S], b) \ge \varkappa(S, b) + k\varepsilon$ provided $||a - b|| < \delta$. Therefore, if $x \in L^{ab}_{\varepsilon}[S]$ has $||x - b|| < \delta$ and $y \in S$ has $||y - b|| < \delta$ we obtain

$$\varkappa(L^{ab}_{\varepsilon}[S], x) \geqslant \varkappa(S, y) + \frac{1}{2}k\varepsilon. \quad \Box$$

Let us present some UMST norms on the plane in the light of Theorem 4.2. The first set of examples uses polar coordinates.

EXAMPLE 4.7. Let $g : \mathbb{R} \longrightarrow (0, \infty)$ be a C^2 and π -periodic function satisfying the condition

(7)
$$2g'(\theta)^2 + g(\theta)^2 - g(\theta)g''(\theta) > 0$$

for all θ (equivalently, for $0 \le \theta \le \pi$). Then the formula $||v||_g = r/g(\theta)$, where (r, θ) are the polar coordinates of v, defines a norm on the plane that satisfies the hypotheses of Theorem 4.2 and is therefore uniformly-micro-semitransitive.

All norms on the plane satisfying the hypotheses of Theorem 4.2 arise in this way.

Indeed if Γ is a curve with polar representation $r = g(\theta)$, with $g : I \longrightarrow (0, \infty)$ twice differentiable, then the curvature of Γ at the point of polar coordinates $(g(\theta), \theta)$ is given by

$$\frac{|2g'(\theta)^2 + g(\theta)^2 - g(\theta)g''(\theta)|}{(g(\theta)^2 + g'(\theta)^2)^{3/2}}$$

If in addition *g* is π -periodic and satisfies (7) then the bounded domain enclosed by Γ is automatically convex (Γ has no point of inflection) and thus Γ is the unit sphere of a norm on \mathbb{R}^2 which is actually given by $||v||_g = r/g(\theta)$. Of course $|| \cdot ||_g$ is C^2 off the origin if and only if *g* is C^2 . The converse is obviously true.

Note that if g > g'' (pointwise), then (7) holds. The first functions that satisfy this condition that come to mind are $g(\theta) = 1 + \varepsilon \sin(n\theta)$ with *n* even and $\varepsilon < n^{-2}$; see Figure 7. A different kind of example is the following: assume $\|\cdot\|$ is C^2 off the origin on \mathbb{R}^n . Given $\varepsilon > 0$ put $\|\cdot\|_{(\varepsilon)} = \sqrt{\|\cdot\|^2 + \varepsilon\|\cdot\|_2^2}$ This

new norm is again C^2 and the "new" duality map, which is given by $J_{\text{new}} = \frac{1}{2}d^2 \|\cdot\|_{(\varepsilon)}^2 = J_{\text{old}} + \varepsilon \mathbf{I}$ is positive definite since J_{old} , being the Hessian of a convex function, is positive semidefinite. When n = 2 this implies that all points of the sphere have strictly positive curvature and so $\|\cdot\|_{(\varepsilon)}$ is UMST.

We do not know if the converse of Theorem 4.2 is true, although many of the implications of the proof are clearly reversible. Assume *X* is a UMST plane and let $\Sigma : I \longrightarrow S$ be a parametrization of the unit sphere by the arc-length relative to the usual Euclidean norm. It is relatively easy to see that there is $I_0 \subset I$, whose complement has measure zero, where Σ

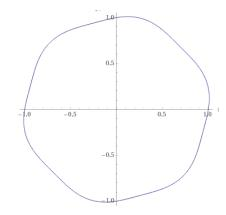


FIGURE 7. The "polar" curve $r = 1 + \frac{1}{17}\sin(4\theta)$ is the sphere of a UMST norm. The resemblance to Grandpa Pig is apparent.

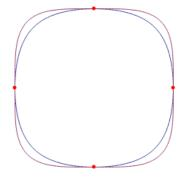


FIGURE 8. The spheres of the norm $\|\cdot\|_4$ in red and $\sqrt{\frac{1}{2}} \|\cdot\|_4^2 + \frac{1}{2} \|\cdot\|_2^2$ in blue. The later is UMST, the former is not.

is twice differentiable and $\Sigma'' : I_0 \longrightarrow X$ is uniformly continuous. In particular the curvature, which is defined on $\Sigma(I_0)$, has a continuous extension to *S*. Thus, the question seems to be whether UMST planes are *absolutely smooth* in the sense of [2].

F. & J. CABELLO SÁNCHEZ

On the other hand, the theorem is crying out for a generalisation for arbitrary (finite) dimension. Of course we need a different hypothesis in "the general case". But for a Banach space X (necessarily isomorphic to a Hilbert space) the following statements are equivalent:

- Both X and X^{*} are C²-smooth off the origin.
- The function $\varphi : X \longrightarrow \mathbb{R}$ given by $\varphi(x) = \frac{1}{2} ||x||^2$ is C^2 -smooth and $d_x^2 \varphi$ is positive definite for all $x \in X$.

(See [6, Proof of Proposition 3.7].) These in turn are equivalent to the hypothesis of Theorem 4.2 when *X* has dimension 2 and we conjecture that they are equivalent to UMST in finite dimensions.

References

- [1] S. Banach, *Théorie des Operations linéaires* (French) [Theory of linear operators], Monografie Matematyczne 1, Inst. Mat. Polskiej Akad. Nauk, Warszawa 1932; freely available at the Polish Digital Mathematical Library on http://pldml.icm.edu.pl. Reprinted by Chelsea Publishing Co., New York, 1955 and Éditions Jacques Gabay, Sceaux, 1993.
- [2] T. Banakh, Any isometry between the spheres of absolutely smooth 2-dimensional Banach spaces is linear, J. Math. Anal. Appl. 500 (2021) paper 125104.
- [3] J. Becerra Guerrero, Á. Rodríguez-Palacios, *Transitivity of the norm on Banach spaces*, Extracta Math. 17 (2002) 1–58.
- [4] J. Becerra Guerrero, Á. Rodríguez-Palacios, Banach spaces with a large semigroup of contractive automorphisms, J. Math. Anal. Appl. 475 (2019) 642–667.
- [5] R.C. Buck, E.F. Buck, Advanced Calculus. Third Edition. McGraw-Hill, 1978.
- [6] F. Cabello Sánchez, Wheeling around Mazur rotations problem. Preprint 2021, arXiv:2109.01906.
- [7] F. Cabello Sánchez, S. Dantas, V. Kadets, S.K. Kim, H.J. Lee, M. Martín, On Banach spaces whose group of isometries acts micro-transitively on the unit sphere, J. Math. Anal. Appl. 488 (2020) 124046, 14 pp.
- [8] F. Cabello Sánchez, V. Ferenczi, B. Randrianantoanina, *On Mazur rotations problem and its multidimensional versions*, São Paulo Journal of Mathematical Sciences **16** (2022) 406–458.
- [9] J. Cabello Sánchez, A reflection on Tingley's problem and some applications, J. Math. Anal. Appl. **476** (2019) 319–336.
- [10] R. Kannan, C.K. Krueger, Advanced Analysis on the Real Line, Universitext, Springer-Verlag, New York, 1996, x+259 pp.
- [11] J. Lindenstrauss, L. Tzafriri, Classical Banach Spaces II. Function Spaces, Ergebnisse der Mathematik und ihrer Grenzgebiete bd. 97, Springer-Verlag, New York, 1979.
- [12] J.W. Roberts, Every locally bounded space with trivial dual is the quotient of a rigid space, Illinois J. Math. 45 (2001) 1119–1144.

DEPARTAMENTO DE MATEMÁTICAS AND IMUEX, UNIVERSIDAD DE EXTREMADURA, AVENIDA DE ELVAS, 06071-BADAJOZ, ESPAÑA.

Orcid Id: 0000-0003-0924-5189, 0000-0003-2687-6193

Email address: fcabello@unex.es, coco@unex.es