Approximate Nash Region of the Gaussian Interference Channel with Noisy Output Feedback

Victor Quintero, Samir M. Perlaza, Jean-Marie Gorce, and H. Vincent Poor

Abstract—In this paper, an achievable η -Nash equilibrium (η -NE) region for the two-user Gaussian interference channel with noisy channel-output feedback is presented for all $\eta \ge 1$. This result is obtained in the scenario in which each transmitter-receiver pair chooses its own transmit-receive configuration in order to maximize its own individual information transmission rate. At an η -NE, any unilateral deviation by either of the pairs does not increase the corresponding individual rate by more than η bits per channel use.

Index Terms—Gaussian Interference Channel, Noisy channeloutput feedback, η -Nash equilibrium region.

I. INTRODUCTION

The interference channel (IC) is one of the simplest yet insightful multi-user channels in network information theory. An important class of ICs is the two-user Gaussian interference channel (GIC) in which there exist two point-to-point links subject to mutual interference and independent Gaussian noise sources. In this model, each output signal is a noisy version of the sum of the two transmitted signals affected by the corresponding channel gains. The analysis of this channel can be made considering two general scenarios: (1) a centralized scenario in which the entire network is controlled by a central entity that configures both transmitter-receiver pairs; and (2) a decentralized scenario in which each transmitter-receiver pair autonomously configures its transmission-reception parameters. In the former, the fundamental limits are characterized by the capacity region, which is approximated to within a fixed number of bits in [1] for the case without feedback; in [2] for the case with perfect channel-output feedback; and in [3] and [4] for the case with noisy channel-output feedback. In the latter, the fundamental limits are characterized by the η -Nash equilibrium (η -NE) region. The η -NE of the GIC is approximated in the cases without feedback and with perfect channel-output feedback in [5] and [6], respectively.

Victor Quintero is with the Department of Telecommunications, Universidad del Cauca, 19003, Popayán, Cauca, Colombia. (vflorez@unicauca.edu.co).

Samir M. Perlaza and Jean-Marie Gorce are with the laboratoire CITI (a joint laboratory between the Université de Lyon, INRIA, and INSA de Lyon). 6 Avenue des Arts, F-69621, Villeurbanne, France. ({samir.perlaza, jean-marie.gorce}@inria.fr).

H. Vincent Poor and Samir M. Perlaza are with the Department of Electrical Engineering at Princeton University, Princeton, NJ 08544 USA. (poor@princeton.edu).

This research was supported in part by the European Commission under Marie Skłodowska-Curie Individual Fellowship No. 659316; in part by the INSA Lyon - SPIE ICS chair on the Internet of Things; in part by the Administrative Department of Science, Technology, and Innovation of Colombia (Colciencias), fellowship No. 617-2013; and in part by the U. S. National Science Foundation under Grants CNS-1702808 and ECCS-1647198.

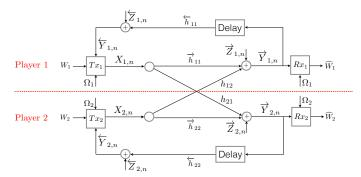


Fig. 1. Two-User Decentralized Gaussian interference channel with noisy channel-output feedback at channel use n.

In this paper the η -NE region of the GIC is studied assuming that there exists a noisy feedback link from each receiver to its corresponding transmitter. The η -NE region is approximated by two regions for all $\eta \ge 1$: a region for which an equilibrium transmit-receive configuration is presented for each of the information rate pairs (an achievable region); and a region for which any information rate pair that is outside of this region cannot be an η -NE (impossibility region). The focus of this paper is on the achievable region.

The results presented in this paper are a generalization of the results presented in [5] and [6], and they are obtained thanks to the analysis of linear deterministic approximations in [7] and [8].

II. DECENTRALIZED GAUSSIAN INTERFERENCE CHANNELS WITH NOISY CHANNEL-OUTPUT FEEDBACK

Consider the two-user decentralized Gaussian interference channel with noisy channel-output feedback (D-GIC-NOF) depicted in Figure 1. Transmitter i, with $i \in \{1, 2\}$, communicates with receiver *i* subject to the interference produced by transmitter j, with $j \in \{1, 2\} \setminus \{i\}$. There are two independent and uniformly distributed messages, $W_i \in \mathcal{W}_i$, with $\mathcal{W}_i =$ $\{1, 2, \ldots, |2^{N_i R_i}|\}$, where N_i denotes the fixed block-length in channel uses and R_i the information transmission rate in bits per channel use. At each block, transmitter i sends the codeword $\boldsymbol{X}_i = (X_{i,1}, X_{i,2}, \dots, X_{i,N_i})^{\mathsf{T}} \in \mathcal{C}_i \subseteq \mathbb{R}^{N_i}$, where C_i is the codebook of transmitter *i*. The channel coefficient from transmitter j to receiver i is denoted by h_{ij} ; the channel coefficient from transmitter i to receiver i is denoted by \dot{h}_{ii} ; and the channel coefficient from channel-output i to transmitter i is denoted by h_{ii} . All channel coefficients are assumed to be non-negative real numbers. At a given channel

use $n \in \{1, 2, ..., N\}$, with

$$N = \max(N_1, N_2),\tag{1}$$

the channel output at receiver *i* is denoted by $\overrightarrow{Y}_{i,n}$. During channel use *n*, the input-output relation of the channel model is given by

$$\overrightarrow{Y}_{i,n} = \overrightarrow{h}_{ii} X_{i,n} + h_{ij} X_{j,n} + \overrightarrow{Z}_{i,n}, \qquad (2)$$

where $X_{i,n} = 0$ for all n such that $N \ge n > N_i$ and $\overline{Z}_{i,n}$ is a real Gaussian random variable with zero mean and unit variance that represents the noise at the input of receiver i. Let d > 0 be the finite feedback delay measured in channel uses. At the end of channel use n, transmitter i observes $\overline{Y}_{i,n}$, which consists of a scaled and noisy version of $\overline{Y}_{i,n-d}$. More specifically,

$$\overleftarrow{Y}_{i,n} = \begin{cases} \overleftarrow{Z}_{i,n} & \text{for } n \in \{1, 2, \dots, d\} \\ \overleftarrow{h}_{ii} \overrightarrow{Y}_{i,n-d} + \overleftarrow{Z}_{i,n}, & \text{for } n \in \{d+1, d+2, \dots, N\}, \end{cases}$$
(3)

where $\overline{Z}_{i,n}$ is a real Gaussian random variable with zero mean and unit variance that represents the noise in the feedback link of transmitter-receiver pair *i*. The random variables $\overline{Z}_{i,n}$ and $\overline{Z}_{i,n}$ are assumed to be independent. In the following, without loss of generality, the feedback delay is assumed to be one channel use, i.e., d = 1. The encoder of transmitter *i* is defined by a set of deterministic functions $f_{i,1}^{(N)}, f_{i,2}^{(N)}, \ldots, f_{i,N_i}^{(N)}$, with $f_{i,1}^{(N)} : \mathcal{W}_i \times \mathbb{N} \to \mathcal{X}_i$ and for all $n \in \{2, 3, \ldots, N_i\}, f_{i,n}^{(N)} :$ $\mathcal{W}_i \times \mathbb{N} \times \mathbb{R}^{n-1} \to \mathcal{X}_i$, such that

$$X_{i,1} = f_{i,1}^{(N)}(W_i, \Omega_i)$$
, and (4a)

$$X_{i,n} = f_{i,n}^{(N)} \left(W_i, \Omega_i, \overleftarrow{Y}_{i,1}, \overleftarrow{Y}_{i,2}, \dots, \overleftarrow{Y}_{i,n-1} \right), \quad (4b)$$

where Ω_i is an additional index randomly generated. The index Ω_i is assumed to be known by both transmitter *i* and receiver *i*, while unknown by transmitter *j* and receiver *j*.

The components of the input vector X_i are real numbers subject to an average power constraint

$$\frac{1}{N_i} \sum_{n=1}^{N_i} \mathbb{E}_{X_{i,n}} \left[X_{i,n}^2 \right] \le 1.$$
(5)

The decoder of receiver *i* is defined by a deterministic function $\psi_i^{(N)} : \mathbb{N} \times \mathbb{R}^N \to \mathcal{W}_i$. At the end of the communication, receiver *i* uses the vector $(\overrightarrow{Y}_{i,1}, \overrightarrow{Y}_{i,2}, \ldots, \overrightarrow{Y}_{i,N})$ and the index Ω_i to obtain an estimate

$$\widehat{W}_{i} = \psi_{i}^{(N)} \Big(\Omega_{i}, \overrightarrow{Y}_{i,1}, \overrightarrow{Y}_{i,2}, \dots, \overrightarrow{Y}_{i,N} \Big), \tag{6}$$

A transmit-receive configuration for transmitter-receiver pair i, denoted by s_i , can be described in terms of the blocklength N_i , the rate R_i , the codebook C_i , the encoding functions $f_{i,1}^{(N)}, f_{i,2}^{(N)}, \ldots, f_{i,N_i}^{(N)}$, and the decoding function $\psi_i^{(N)}$, etc. The average error probability at decoder i given the configurations s_1 and s_2 , denoted by $p_i(s_1, s_2)$, is given by

$$p_i(s_1, s_2) = \Pr\left[W_i \neq \widehat{W}_i\right].$$
 (7)

Within this context, a rate pair $(R_1, R_2) \in \mathbb{R}^2_+$ is said to be achievable if it complies with the following definition.

Definition 1 (Achievable Rate Pairs): A rate pair $(R_1, R_2) \in \mathbb{R}^2_+$ is achievable if there exists at least one pair of configurations (s_1, s_2) such that the decoding bit error probabilities $p_1(s_1, s_2)$ and $p_2(s_1, s_2)$ can be made arbitrarily small by letting the block-lengths N_1 and N_2 grow to infinity.

The aim of transmitter i is to autonomously choose its transmit-receive configuration s_i in order to maximize its achievable rate R_i . Note that the rate achieved by transmitter-receiver i depends on both configurations s_1 and s_2 due to mutual interference. This reveals the competitive interaction between both links in the decentralized interference channel. The fundamental limits of the two-user D-GIC-NOF in Figure 1 can be described by six parameters: \overline{SNR}_i , \overline{SNR}_i , and INR_{ij} , with $i \in \{1, 2\}$ and $j \in \{1, 2\} \setminus \{i\}$, which are defined as follows:

$$\overrightarrow{\text{SNR}}_{i} \triangleq \overrightarrow{h}_{ii}^{2}, \tag{8}$$

$$\text{INR}_{ij} \triangleq h_{ij}^2 \text{ and }$$
(9)

$$\overleftarrow{\mathrm{SNR}}_{i} \triangleq \overleftarrow{h}_{ii}^{2} \left(\overrightarrow{h}_{ii}^{2} + 2 \overrightarrow{h}_{ii} h_{ij} + h_{ij}^{2} + 1 \right).$$
(10)

The analysis presented in this paper focuses exclusively on the case in which $\text{INR}_{ij} > 1$ for all $i \in \{1,2\}$ and $j \in \{1,2\} \setminus \{i\}$. The reason for exclusively considering this case follows from the fact that when $\text{INR}_{ij} \leq 1$, the transmitter-receiver pair *i* is impaired mainly by noise instead of interference. In this case, feedback does not bring a significant rate improvement. Denote by C the capacity region of the two-user GIC-NOF with fixed parameters $\overline{\text{SNR}}_1$, $\overline{\text{SNR}}_2$, INR_{12} , INR_{21} , $\overline{\text{SNR}}_1$, and $\overline{\text{SNR}}_2$. The achievable region \underline{C} in [4, Theorem 2] and the converse region \overline{C} in [4, Theorem3] approximate the capacity region C to within 4.4 bits [4].

III. GAME FORMULATION

The competitive interaction between the two transmitterreceiver pairs in the interference channel can be modeled by the following game in normal-form:

$$\mathcal{G} = \left(\mathcal{K}, \{\mathcal{A}_k\}_{k \in \mathcal{K}}, \{u_k\}_{k \in \mathcal{K}}\right).$$
(11)

The set $\mathcal{K} = \{1, 2\}$ is the set of players, that is, the set of transmitter-receiver pairs. The sets \mathcal{A}_1 and \mathcal{A}_2 are the sets of actions of players 1 and 2, respectively. An action of a player $i \in \mathcal{K}$, which is denoted by $s_i \in \mathcal{A}_i$, is basically its transmit-receive configuration as described above. The utility function of player i is $u_i : \mathcal{A}_1 \times \mathcal{A}_2 \to \mathbb{R}_+$ and it is defined as the information rate of transmitter i,

$$u_i(s_1, s_2) = \begin{cases} R_i, & \text{if } p_i(s_1, s_2) < \epsilon \\ 0, & \text{otherwise,} \end{cases}$$
(12)

where $\epsilon > 0$ is an arbitrarily small number. This game formulation for the case without feedback was first proposed in [9] and [10].

A class of transmit-receive configurations that are particularly important in the analysis of this game is referred to as the set of η -Nash equilibria (η -NE), with $\eta > 0$. This type of configurations satisfy the following definition.

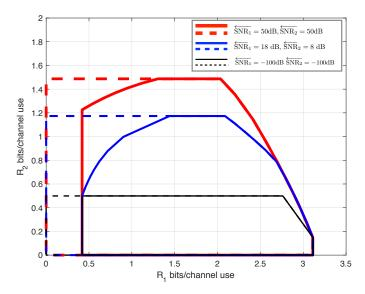


Fig. 2. Achievable capacity regions \underline{C} (dashed-lines) in [4, Theorem 2] and achievable η -NE regions $\underline{\mathcal{N}}_{\eta}$ (solid lines) in Theorem 1 of the twouser GIC-NOF and two-user D-GIC-NOF with parameters $\overline{\mathrm{SNR}}_1 = 24 \text{ dB}$, $\overline{\mathrm{SNR}}_2 = 3 \text{ dB}$, $\mathrm{INR}_{12} = 16 \text{ dB}$, $\mathrm{INR}_{21} = 9 \text{ dB}$, $\overline{\mathrm{SNR}}_1 \in \{-100, 18, 50\}$ dB, $\overline{\mathrm{SNR}}_2 \in \{-100, 8, 50\}$ dB and $\eta = 1$.

Definition 2 (η -Nash equilibrium): Given a positive real η , an action profile (s_1^*, s_2^*) is an η -Nash equilibrium (NE) in the game $\mathcal{G} = (\mathcal{K}, \{\mathcal{A}_k\}_{k \in \mathcal{K}}, \{u_k\}_{k \in \mathcal{K}})$, if for all $i \in \mathcal{K}$ and for all $s_i \in \mathcal{A}_i$, it follows that

$$u_i(s_i, s_i^*) \leqslant u_i(s_i^*, s_j^*) + \eta.$$
 (13)

Let (s_1^*, s_2^*) be an η -Nash equilibrium action profile. Then, none of the transmitters can increase its own transmission rate more than η bits per channel use by changing its own transmit-receive configuration and keeping the average bit error probability arbitrarily close to zero. Note that for η sufficiently large, from Definition 2, any pair of configurations can be an η -NE. Alternatively, for $\eta = 0$, the definition of Nash equilibrium is obtained [11]. In this case, if a pair of configurations is a Nash equilibrium ($\eta = 0$), then each individual configuration is optimal with respect to each other. Hence, the interest is to describe the set of all possible η -NE rate pairs (R_1, R_2) of the game in (11) with the smallest η for which there exists at least one equilibrium configuration pair.

The set of rate pairs that can be achieved at an η -NE is known as the η -Nash equilibrium (η -NE) region.

Definition 3 (η -NE Region): Let $\eta > 0$ be fixed. An achievable rate pair (R_1, R_2) is said to be in the η -NE region of the game $\mathcal{G} = (\mathcal{K}, \{\mathcal{A}_k\}_{k \in \mathcal{K}}, \{u_k\}_{k \in \mathcal{K}})$ if there exists a pair $(s_1^*, s_2^*) \in \mathcal{A}_1 \times \mathcal{A}_2$ that is an η -NE and the following holds:

$$u_1(s_1^*, s_2^*) = R_1$$
 and $u_2(s_1^*, s_2^*) = R_2.$ (14)

The η -NE regions of the two-user GIC with and without perfect channel-output feedback have been approximated to within a constant number of bits in [5] and [6], respectively. The next section introduces a generalization of these results.

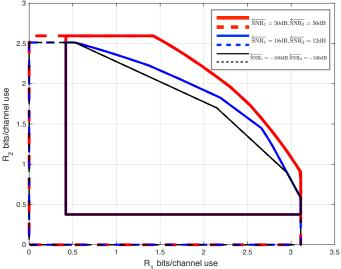


Fig. 3. Achievable capacity regions \underline{C} (dashed-lines) in [4, Theorem 2] and achievable η -NE regions $\underline{\mathcal{N}}_{\eta}$ (solid lines) in Theorem 1 of the twouser <u>GIC</u>-NOF and two-user D-GIC-NOF with parameters $\overline{\mathrm{SNR}}_1 = 24$ dB, $\overline{\mathrm{SNR}}_2 = 18$ dB, $\overline{\mathrm{INR}}_{12} = 16$ dB, $\overline{\mathrm{INR}}_{21} = 10$ dB, $\overline{\mathrm{SNR}}_1 \in \{-100, 18, 50\}$ dB, $\overline{\mathrm{SNR}}_2 \in \{-100, 12, 50\}$ dB and $\eta = 1$.

IV. MAIN RESULTS

A. Achievable η -Nash Equilibrium Region

Let the η -NE region (Definition 3) of the D-GIC-NOF be denoted by \mathcal{N}_{η} . This section introduces a region $\underline{\mathcal{N}}_{\eta} \subseteq \mathcal{N}_{\eta}$ that is achievable using a coding scheme that combines rate splitting [12], common randomness [5], [6], block Markov superposition coding [13] and backward decoding [14]. In the following, this coding scheme is referred to as randomized Han-Kobayashi scheme with noisy channel-output feedback (RHK-NOF). This coding scheme is presented in [8] and uses the same techniques of the schemes in [5] and [6]. Therefore, the focus of this section is on the results rather than the description of the scheme. A motivated reader is referred to [15]. The RHK-NOF is proved to be an η -NE action profile with $\eta \ge 1$. That is, any unilateral deviation from the RHK-NOF by any of the transmitter-receiver pairs might lead to an individual rate improvement which is at most one bit per channel use. The description of the achievable η -Nash region $\underline{\mathcal{N}}_n$ is presented using the constants $a_{1,i}$; the functions $a_{2,i}: [0,1] \to \mathbb{R}_+, a_{l,i}: [0,1]^2 \to \mathbb{R}_+, \text{ with } l \in \{3,\ldots,6\};$ and $a_{7,i}: [0,1]^3 \to \mathbb{R}_+$, which are defined as follows, for all $i \in \{1, 2\}$, with $j \in \{1, 2\} \setminus \{i\}$:

$$a_{1,i} = \frac{1}{2} \log \left(2 + \frac{\overrightarrow{\text{SNR}}_i}{\text{INR}_{ji}} \right) - \frac{1}{2}, \tag{15a}$$

$$a_{2,i}(\rho) = \frac{1}{2} \log \left(b_{1,i}(\rho) + 1 \right) - \frac{1}{2},$$
(15b)

$$a_{3,i}(\rho,\mu) = \frac{1}{2} \log \left(\frac{\overleftarrow{\mathrm{SNR}}_i (b_{2,i}(\rho) + 2) + b_{1,i}(1) + 1}{\overleftarrow{\mathrm{SNR}}_i ((1-\mu)b_{2,i}(\rho) + 2) + b_{1,i}(1) + 1} \right),$$
(15c)

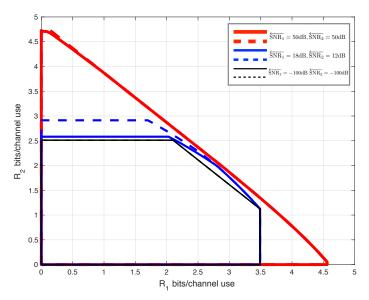


Fig. 4. Achievable capacity regions $\underline{\mathcal{C}}$ (dashed-lines) in [4, Theorem 2] and achievable η -NE regions $\underline{\mathcal{N}}_{\eta}$ (solid lines) in Theorem 1 of the two-user GIC-NOF and two-user D-GIC-NOF with parameters $\overline{\mathrm{SNR}}_1 = 24$ dB, $\overline{\mathrm{SNR}}_2 = 18$ dB, $\mathrm{INR}_{12} = 48$ dB, $\mathrm{INR}_{21} = 30$ dB, $\overline{\mathrm{SNR}}_1 \in \{-100, 18, 50\}$ dB, $\overline{\mathrm{SNR}}_2 \in \{-100, 12, 50\}$ dB and $\eta = 1$.

$$a_{4,i}(\rho,\mu) = \frac{1}{2} \log\left(\left(1-\mu\right)b_{2,i}(\rho)+2\right) - \frac{1}{2}, \quad (15d)$$

$$a_{5,i}(\rho,\mu) = \frac{1}{2} \log \left(2 + \frac{\text{SNR}_i}{\text{INR}_{ji}} + \left(1 - \mu\right) b_{2,i}(\rho) \right) - \frac{1}{2},$$
(15e)

$$a_{6,i}(\rho,\mu) = \frac{1}{2} \log \left(\frac{\overline{\text{SNR}}_i}{\overline{\text{INR}}_{ji}} \left(\left(1 - \mu \right) b_{2,j}(\rho) + 1 \right) + 2 \right) - \frac{1}{2},$$

$$a_{7,i}(\rho,\mu_1,\mu_2) = \frac{1}{2} \log \left(\frac{\overline{\text{SNR}}_i}{\overline{\text{INR}}_{ji}} \left(\left(1 - \mu_i \right) b_{2,j}(\rho) + 1 \right) + \left(1 - \mu_j \right) b_{2,i}(\rho) + 2 \right) - \frac{1}{2},$$
(15f)

where the functions $b_{l,i} : [0,1] \to \mathbb{R}_+$, with $l \in \{1,2\}$ are defined as follows:

$$b_{1,i}(\rho) = \overrightarrow{\text{SNR}}_i + 2\rho \sqrt{\overrightarrow{\text{SNR}}_i \text{INR}_{ij}} + \text{INR}_{ij} \text{ and } (16a)$$

$$b_{2,i}(\rho) = \left(1 - \rho\right) \text{INR}_{ij} - 1.$$
(16b)

Note that the functions in (15) and (16) depend on SNR₁, SNR₂, INR₁₂, INR₂₁, SNR₁, and SNR₂, however as these parameters are fixed in this analysis, this dependence is not emphasized in the definition of these functions. Finally, using this notation, the achievable η -NE region is presented by Theorem 1 on the next page. The proof of Theorem 1 is presented in [8]. The inequalities in (17) are additional conditions to those defining the region \underline{C} in [4, Theorem 2]. More specifically, the η -NE region is described by the intersection of the achievable region \underline{C} and the set of rate pairs (R_1, R_2) satisfying (17).

Figure 2 shows the achievable region \underline{C} in [4, Theorem 2] of a two-user centralized GIC-NOF and the achievable η -NE region \underline{N}_{η} in Theorem 1 of a two-user D-GIC-NOF with

parameters $\overrightarrow{\text{SNR}}_1 = 24$ dB, $\overrightarrow{\text{SNR}}_2 = 3$ dB, $\operatorname{INR}_{12} = 16$ dB, $\operatorname{INR}_{21} = 9$ dB, $\overrightarrow{\text{SNR}}_1 \in \{-100, 18, 50\}$ dB, $\overrightarrow{\text{SNR}}_2 \in \{-100, 8, 50\}$ dB and $\eta = 1$. Note that in this case, the feedback parameter $\overrightarrow{\text{SNR}}_2$ does not have an effect on the achievable η -NE region \mathcal{N}_{η} and the achievable capacity region \mathcal{C} ([4, Theorem 2]). This is due to the fact that when one transmitter-receiver pair is in low interference regime (LIR) and the other transmitter-receiver pair is useless on the transmitter-receiver pair in HIR [15], [16].

Figure 3 shows the achievable region C in [4, Theorem 2] of a two-user centralized GIC-NOF and the achievable η -NE region $\underline{\mathcal{N}}_n$ in Theorem 1 of a two-user D-GIC-NOF with parameters $\overrightarrow{SNR}_1 = 24$ dB, $\overrightarrow{SNR}_2 = 18$ dB, $INR_{12} = 16$ dB, INR₂₁ = 10 dB, $\overline{SNR}_1 \in \{-100, 18, 50\}$ dB, $\overline{SNR}_2 \in$ $\{-100, 12, 50\}$ dB and $\eta = 1$. Figure 4 shows the achievable region \underline{C} in [4, Theorem 2] of a two-user centralized GIC-NOF and the achievable η -NE region $\underline{\mathcal{N}}_n$ in Theorem 1 of a two-user D-GIC-NOF with parameters $SNR_1 = 24$ dB, SNR₂ = 18 dB, INR₁₂ = 48 dB, INR₂₁ = 30 dB, $\overline{SNR}_1 \in \{-100, 18, 50\} \text{ dB}, \overline{SNR}_2 \in \{-100, 12, 50\} \text{ dB}$ and $\eta = 1$. In this case, the achievable η -NE region $\underline{\mathcal{N}}_{\eta}$ in Theorem 1 and achievable region \underline{C} on the capacity region [4, Theorem 2] are almost identical, which implies that in the cases in which $SNR'_i < INR_{ij}$, for both $i \in \{1, 2\}$, with $j \in \{1, 2\} \setminus \{i\}$, the achievable η -NE region is almost the same as the achievable capacity region in the centralized case studied in [4]. At low values of \overline{SNR}_1 and \overline{SNR}_2 , the achievable η -NE region approaches the rectangular region reported in [5] for the case of the two-user decentralized GIC (D-GIC). Alternatively, for high values of $\hat{S}NR_1$ and $\hat{S}NR_2$, the achievable η -NE region approaches the region reported in [6] for the case of the two-user decentralized GIC with perfect channel-output feedback (D-GIC-POF). These observations are formalized by the following corollaries.

Denote by $\underline{\mathcal{N}}_{\eta \mathrm{PF}}$ the achievable η -NE region of the twouser D-GIC-POF presented in [6]. The region $\underline{\mathcal{N}}_{\eta \mathrm{PF}}$ can be obtained as a special case of Theorem 1 as shown by the following corollary.

Corollary 1 (η -NE Region with Perfect Output Feedback): Let $\underline{\mathcal{N}}_{\eta_{\text{PF}}}$ denote the achievable η -NE region of the two-user D-GIC-POF with fixed parameters $\overline{\text{SNR}}_i$ and INR_{ij} , with $i \in \{1, 2\}$ and $j \in \{1, 2\} \setminus \{i\}$. Then, the following holds:

$$\underline{\mathcal{N}}_{\eta_{\mathrm{PF}}} = \lim_{\substack{\underline{\S{NR}}_1 \to \infty \\ \underline{\S{NR}}_2 \to \infty}} \underline{\mathcal{N}}_{\eta}.$$
(18)

Denote by $\underline{\mathcal{N}}_{\eta_{\mathrm{WF}}}$ the achievable η -NE region of the two-user D-GIC presented in [5]. The region $\underline{\mathcal{N}}_{\eta_{\mathrm{WF}}}$ can be obtained as a special case of Theorem 1 as shown by the following corollary.

Corollary 2 (η -NE Region without Output Feedback): Let $\mathcal{N}_{\eta_{WF}}$ denote the achievable η -NE region of the two-user D-GIC, with fixed parameters $\overline{\text{SNR}}_i$ and INR_{ij} , with $i \in \{1, 2\}$

Theorem 1: Let $\eta \ge 1$ be fixed. The achievable η -NE region $\underline{\mathcal{N}}_{\eta}$ is given by the closure of all possible achievable rate pairs $(R_1, R_2) \in \underline{\mathcal{C}}$ in [4, Theorem 2] that satisfy, for all $i \in \{1, 2\}$ and $j \in \{1, 2\} \setminus \{i\}$, the following conditions:

$$R_i \ge \left(a_{2,i}(\rho) - a_{3,i}(\rho,\mu_j) - a_{4,i}(\rho,\mu_j) - \eta\right)^+,\tag{17a}$$

$$R_{i} \leq \min\left(a_{2,i}(\rho) + a_{3,j}(\rho,\mu_{i}) + a_{5,j}(\rho,\mu_{i}) - a_{2,j}(\rho) + \eta,\right)$$
(17b)

$$a_{3,i}(\rho,\mu_j) + a_{7,i}(\rho,\mu_1,\mu_2) + 2a_{3,j}(\rho,\mu_i) + a_{5,j}(\rho,\mu_i) - a_{2,j}(\rho) + \eta,$$

$$a_{2,i}(\rho) + a_{3,i}(\rho,\mu_j) + 2a_{3,j}(\rho,\mu_i) + a_{5,j}(\rho,\mu_i) + a_{7,j}(\rho,\mu_1,\mu_2) - 2a_{2,j}(\rho) + 2\eta),$$

$$+ R_2 \leqslant a_{1,i} + a_{3,i}(\rho,\mu_j) + a_{7,i}(\rho,\mu_1,\mu_2) + a_{2,j}(\rho) + a_{3,j}(\rho,\mu_1) - a_{2,i}(\rho) + \eta,$$
(17c)

for all $(\rho, \mu_1, \mu_2) \in \left[0, \left(1 - \max\left(\frac{1}{\text{INR}_{12}}, \frac{1}{\text{INR}_{21}}\right)\right)^+\right] \times [0, 1] \times [0, 1].$

and $j \in \{1,2\} \setminus \{i\}$. Then, the following holds:

 R_1 -

$$\underline{\mathcal{N}}_{\eta_{\mathrm{WF}}} = \lim_{\substack{\underline{SNR}_1 \to 0\\\underline{SNR}_2 \to 0\\\underline{SNR}_2 \to 0\\\underline{\sigma} = 0}} \underline{\mathcal{N}}_{\eta}.$$
(19)

B. Imposibility Region

This section introduces an imposibility region, denoted by $\overline{\mathcal{N}}_{\eta}$. That is, $\overline{\mathcal{N}}_{\eta} \supseteq \mathcal{N}_{\eta}$. More specifically, any rate pair $(R_1, R_2) \in \overline{\mathcal{N}}_{\eta}^{\mathsf{c}}$ is not an η -NE. This region is described in terms of the convex region $\overline{\mathcal{B}}_{\mathrm{G-IC-NOF}}$. Here, for the case of the two-user D-GIC-NOF, the region $\overline{\mathcal{B}}_{\mathrm{G-IC-NOF}}$ is given by the closure of the rate pairs $(R_1, R_2) \in \mathbb{R}^2_+$ that satisfy for all $i \in \{1, 2\}$, with $j \in \{1, 2\} \setminus \{i\}$:

$$\overline{\mathcal{B}}_{\mathrm{G-IC-NOF}} = \Big\{ (R_1, R_2) \in \mathbb{R}^2_+ : R_i \ge L_i,$$

for all $i \in \mathcal{K} = \{1, 2\} \Big\},$ (20)

where,

$$L_i \triangleq \left(\frac{1}{2} \log \left(1 + \frac{\overline{\mathrm{SNR}}_i}{1 + \mathrm{INR}_{ij}}\right) - \eta\right)^+.$$
(21)

Note that L_i is the rate achieved by the transmitter-receiver pair *i* when it saturates the power constraint in (5) and treats interference as noise. Following this notation, the imposibility region of the two-user GIC-NOF, i.e., $\overline{\mathcal{N}}_{\eta}$, can be described as follows.

Theorem 2: Let $\eta \ge 1$ be fixed. The imposibility region $\overline{\mathcal{N}}_{\eta}$ of the two-user D-GIC-NOF is given by the closure of all possible non-negative rate pairs $(R_1, R_2) \in \overline{\mathcal{C}} \cap \overline{\mathcal{B}}_{G-IC-NOF}$ for all $\rho \in [0, 1]$.

The impossibility region in Theorem 2 has been first presented in [6] and it is very loose in this case. A better impossibility region is presented in [15].

V. CONCLUSIONS

In this paper, an achievable η -Nash equilibrium (η -NE) region for the two-user Gaussian interference channel with noisy channel-output feedback has been presented for all $\eta \ge 1$. This result generalizes the existing achievable regions of the η -NE for the the cases without feedback and with perfect channel-output feedback.

REFERENCES

- R. H. Etkin, D. N. C. Tse, and W. Hua, "Gaussian interference channel capacity to within one bit," *IEEE Trans. Inf. Theory*, vol. 54, no. 12, pp. 5534–5562, Dec. 2008.
- [2] C. Suh and D. N. C. Tse, "Feedback capacity of the Gaussian interference channel to within 2 bits," *IEEE Trans. Inf. Theory*, vol. 57, no. 5, pp. 2667–2685, May. 2011.
- [3] S.-Q. Le, R. Tandon, M. Motani, and H. V. Poor, "Approximate capacity region for the symmetric Gaussian interference channel with noisy feedback," *IEEE Trans. Inf. Theory*, vol. 61, no. 7, pp. 3737–3762, Jul. 2015.
- [4] V. Quintero, S. M. Perlaza, I. Esnaola, and J.-M. Gorce, "Approximate capacity region of the two-user Gaussian interference channel with noisy channel-output feedback," *IEEE Trans. Inf. Theory*, vol. 64, no. 7, pp. 5326–5358, Jul 2018.
- [5] R. A. Berry and D. N. C. Tse, "Shannon meets Nash on the interference channel," *IEEE Trans. Inf. Theory*, vol. 57, no. 5, pp. 2821–2836, May. 2011.
- [6] S. M. Perlaza, R. Tandon, H. V. Poor, and Z. Han, "Perfect output feedback in the two-user decentralized interference channel," *IEEE Trans. Inf. Theory*, vol. 61, no. 10, pp. 5441–5462, Oct. 2015.
- [7] V. Quintero, S. M. Perlaza, J.-M. Gorce, and H. V. Poor, "Nash region of the linear deterministic interference channel with noisy output feedback," in *Proc. IEEE Int. Symp. on Inform. Theory (ISIT)*, Aachen, Germany, Jun. 2017.
- [8] —, "Decentralized interference channels with noisy output feedback," INRIA, Lyon, France, Tech. Rep. 9011, Jan. 2017.
- [9] R. D. Yates, D. Tse, and Z. Li, "Secret communication on interference channels," in *Proc. IEEE International Symposium on Information Theory (ISIT)*, Toronto, Canada, Jul. 2008.
- [10] R. Berry and D. N. C. Tse, "Information theoretic games on interference channels," in *Proc. IEEE International Symposium on Information Theory (ISIT)*, Toronto, Canada, Jul. 2008.
- [11] J. F. Nash, "Equilibrium points in n-person games," Proc. National Academy of Sciences of the United States of America, vol. 36, no. 1, pp. 48–49, Jan. 1950.
- [12] T. S. Han and K. Kobayashi, "A new achievable rate region for the interference channel," *IEEE Trans. Inf. Theory*, vol. 27, no. 1, pp. 49– 60, Jan. 1981.
- [13] T. M. Cover and C. S. K. Leung, "An achievable rate region for the multiple-access channel with feedback," *IEEE Trans. Inf. Theory*, vol. 27, no. 3, pp. 292–298, May. 1981.
- [14] F. M. J. Willems, "Information theoretical results for multiple access channels," Ph.D. dissertation, Katholieke Universiteit, Leuven, Belgium, Oct. 1982.
- [15] V. Quintero, "Noisy channel-output feedback in the interference channel," Ph.D. dissertation, Université de Lyon, Lyon, France., Dec. 2017.
- [16] V. Quintero, S. M. Perlaza, I. Esnaola, and J.-M. Gorce, "When does output feedback enlarge the capacity of the interference channel?" *IEEE Trans. Commun.*, vol. 66, no. 2, pp. 615–628, Feb. 2018.