Identifying long-term precursors of financial market crashes using correlation patterns

Hirdesh K. Pharasi¹, Kiran Sharma², Rakesh Chatterjee^{1,3}, Anirban Chakraborti², Francois Leyvraz^{1,4}, and Thomas H. Seligman^{1,4}

 1 Instituto de Ciencias Físicas, Universidad Nacional Autónoma de México, Cuernavaca-62210, México

 2 School of Computational and Integrative Sciences, Jawaharlal Nehru University, New Delhi-110067, India

 ³ School of Mechanical Engineering and Sackler Center for Computational Molecular and Materials Science, Tel Aviv University, Tel Aviv-6997801, Israel
 ⁴ Centro Internacional de Ciencias, Cuernavaca-62210, México

E-mail: hirdeshpharasi@gmail.com; anirban@jnu.ac.in

10 September 2018

Abstract. The study of the critical dynamics in complex systems is always interesting yet challenging. Here, we choose financial market as an example of a complex system, and do a comparative analyses of two stock markets – the S&P 500 (USA) and Nikkei 225 (JPN). Our analyses are based on the evolution of crosscorrelation structure patterns of short time-epochs for a 32-year period (1985-2016). We identify "market states" as clusters of similar correlation structures, which occur more frequently than by pure chance (randomness). The dynamical transitions between the correlation structures reflect the evolution of the market states. Power mapping method from the random matrix theory is used to suppress the noise on correlation patterns, and an adaptation of the intra-cluster distance method is used to obtain the "optimum" number of market states. We find that the USA is characterized by four market states and JPN by five. We further analyze the co-occurrence of paired market states; the probability of remaining in the same state is much higher than the transition to a different state. The transitions to other states mainly occur among the immediately adjacent states, with a few rare intermittent transitions to the remote states. The state adjacent to the critical state (market crash) may serve as an indicator or a "precursor" for the critical state and this novel method of identifying the long-term precursors may be very helpful for constructing the early warning system in financial markets, as well as in other complex systems.

Keywords: market crash, return cross-correlations, market state, power mapping method, multidimensional scaling

1. Introduction

A financial market is a highly complex and continuously evolving system [1-3]. To understand the statistical behavior of the financial market and its constituent sectors [4–9], researchers focused their attention on the information of co-movements and correlations among the stocks of the market. It is well known that the mean correlation among the stocks assumes much higher values during market crashes than in normal business periods [10]. Similarly, certain correlation structures seem to occur more frequently than by pure chance (randomness), specially when markets approach a critical period or crash [11,12]. However, to identify such similar (clusters) correlation patterns, referred as "market states", as was previously attempted by Munnix et al. [13, 14], is rather challenging due to many factors. The first factor is that financial time series is non-stationary; second factor is that there is always noise present in the correlations computed over finite length time series data [15], and it is essential to suppress the corresponding noise in correlation matrices to reveal the actual correlations. To tackle the first factor of non-stationarity, we work with short time series so that the number of time steps over which we compute the correlations can be considered as reasonably stationary. However, with short time series the correlation matrices become highly singular [16–18]. To tackle the second factor of noise-reduction, various techniques [19, 20] are available. Here, we shall use a recent and efficient one, namely the power map method [19, 21, 22], for noise reduction as well as breaking the degeneracy in the eigenvalues so that the correlation matrices are no longer singular. Furthermore, the problem of finding similar clusters (groups) of the correlation patterns is a daunting task by itself. To go beyond the simple quantification of financial market states in terms of the average correlation, clustering techniques seem promising as does the study of eigenvalues of the correlation matrix of the corresponding time series [15]. In the research of clustering, the k-means method has had some success for top-todown clustering, but it suffers from one major drawback: the number of clusters and thus the number of states is largely arbitrary (or *ad hoc*). Earlier, Munnix et al. [13] had provided a scheme where all the correlation frames at different timeepochs were initially regarded as a single cluster and then divided into sub-clusters by a procedure based on the k-means algorithm. They stopped the division process when the average distance from each cluster center to its members became smaller than a certain threshold. Based on the top-to-down hierarchical clustering method and the threshold at 0.1465, which represented the best ratio of the distances between clusters and their intrinsic radii, Munnix et al. had determined the number of markets states for USA to be eight. In the present paper, for determining the "optimal" number of clusters, we use multidimensional scaling (MDS) technique [23] with two/three-dimensional representations, which are comparatively easier for visualization and studying timeevolution. So, using multidimensional scaling map, we apply k-means clustering to divide the clusters of similar correlation patterns into k groups. We propose a new way, based on the cluster radii, of estimating the number of clusters k, which is fairly robust and stable. We thus have a considerable degree of confidence in determining the "optimal" number of market states identified by the new prescription. For our research, we have used adjusted closure price data from Yahoo finance [24] for the S&P 500 (USA) and Nikkei 225 (JPN) stock exchanges, for the 32-year period (1985-2016). The stock list has been filtered such that we have stocks which were included in the market index for the entire period of 32 years. Among others, our main finding is that there exist four market states in USA and five in JPN. We then study the dynamical transitions between the market states, in a probabilistic manner; we also analyze the co-occurrence of paired market states and find that the probability of remaining in the same state is much higher than jumping to another state. The transitions mainly occur among adjacent to the critical state may indicate a "precursor" to the critical state (market crash) and this novel method of identifying the long-term precursors may be very helpful for constructing the early warning system in financial markets, and in other complex systems.

The paper is organized as follows: We present briefly the methodology and the data description. Then we present the main part of data analyses along with the above mentioned findings. Finally, we present summary and concluding remarks.

2. Data Description, Methodology and Results

2.1. Data description

We have used the database of Yahoo finance [24], for the time series of adjusted closure price for two countries: United States of America (USA) S&P 500 index and Japan (JPN) Nikkei 225 index, for the period 02-01-1985 to 30-12-2016, and for the corresponding stocks as follows:

- USA 02-Jan-1985 to 30-Dec-2016 (T = 8068 days); Number of stocks N = 194;
- JPN 04-Jan-1985 to 30-Dec-2016 (T = 7998 days); Number of stocks N = 165,

where we have included the stocks which are present in the indices for the entire duration. The sectoral abbreviations are given in Table 1.

The list of stocks (along with the sectors) for the two markets are given in the Tables S1 and S2 in Supplementary Information.

2.2. Cross-correlation matrix and power mapping method

We present a study of time evolution of the cross-correlation structures of return time series for N stocks, and determination of the optimal number of market states (correlation patterns that exist more frequently then by pure chance or randomness); also, the dynamical evolution of the market states over different time-epochs. The daily return time series is constructed as $r_k(t) = \ln P_k(t) - \ln P_k(t-1)$, where $P_k(t)$ is

Labels	Sectors	Labels	Sectors
CD	Consumer Discretionary	ID	Industrials
CS	Consumer Staples	IT	Information Technology
CP	Capital Goods	MT	Materials
CN	Consumer Goods	PR	Pharmacuticles
EG	Energy	TC	Technology
FN	Financials	UT	Utilities
HC	Health Care		

Table 1. Abbreviations of different sectors for S&P 500 and Nikkei 225 markets

the adjusted closing price of the k-th stock at time t (trading day). Then, the crosscorrelation matrix is constructed using equal-time Pearson cross-correlation coefficients, $C_{ij}(\tau) = (\langle r_i r_j \rangle - \langle r_i \rangle \langle r_j \rangle) / \sigma_i \sigma_j$, where $i, j = 1, \ldots, N$ and τ indicates the end date of the time-epoch of size M days. Here, we computed daily return cross-correlation matrix $C(\tau)$ computed over the short time-epoch of M = 20 days, for (a) USA with N = 194stocks of S&P 500 for a return series of T = 8060 days, and (b) JPN with N = 165stocks of Nikkei 225 for T = 7990 days, during the calendar period 1985-2016. We use time-epochs of 20 days, such that there is a balance between choosing short time-epochs for detecting changes and long ones for reducing fluctuations. In figure 1, we show the time evolution of the return of the market index, $r(\tau)$, along with the mean market correlation (average of all the elements of the cross-correlation matrix), $\mu(\tau)$, and the Gini coefficient that characterizes the inequality in the distribution of the correlation coefficients. Evidently, whenever there is a market crash (fall in the $r(\tau)$), the mean market correlation $\mu(\tau)$ rises a lot, and the Gini coefficient falls drastically, indicating that market is extremely correlated and all the stocks behave similarly (see Ref. [10]). Since the assumption of stationarity manifestly fails for longer return time series, it is often useful to break the long time series of length T, into shorter n time-epochs of size M (such that T/M = n). The assumption of stationarity then improves for the shorter time-epochs used. However, if there are N return time series such that N > M, then this implies that the correlation matrices are highly singular with N - M + 1 zero eigenvalues, leading to poor statistics. As mentioned in the introduction, we thus use the power map technique [19, 21, 22] to suppress the noise present in the correlation structure of short time series. In this method, a non-linear distortion is given to each cross-correlation coefficient within an epoch by: $C_{ij} \to (\text{sign } C_{ij})|C_{ij}|^{1+\epsilon}$, where ϵ is the noise-suppression parameter. This also gives rise to an "emerging spectrum" of eigenvalues, arising from the breaking of the degeneracy of the zero eigenvalues (see Ref. [15] for a recent review).

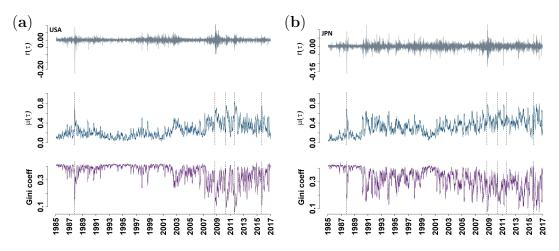


Figure 1. Results of market evolution for (a) USA and (b) JPN, respectively. The top row shows the returns of the respective market indices. The middle row shows the mean market correlation (averaged over all the cross-correlation coefficients) of the respective markets. The bottom row shows the inequality in the distribution of the cross-correlation coefficients, as characterized by the Gini coefficient. Evidently, whenever there is a market crash, the mean market correlation becomes very high and the Gini coefficient becomes very low, indicating that all the stocks behave very similarly.

2.3. Noise-suppression in a short time cross-correlation frame

First, we study the effect of noise-suppression parameter ϵ on the cross-correlation matrix and its eigenvalue spectrum within a time-epoch. The cross-correlation structure can be visualized easily through a two/three dimensional map of coordinates generated through a multidimensional scaling algorithm. The MDS is a tool of non-linear dimensional reduction to visualize the similarity of the data set in a *D*-dimensional space. Each object is assigned to a coordinate space in *D*-dimensional space keeping the betweenobject distance preserved, as close as possible. The choice of D = 2 or D = 3 is for optimizing the object location to two/three-dimensional scatter plot or map. As an input to the MDS algorithm, we provide the distance matrix [25], generated from the correlation matrix, using the non-linear transformation:

$$d_{ij} = \sqrt{2(1 - C_{ij})}.$$

The effect of the variation of the parameter ϵ on noise reduction and determining the optimal number of market states, can thus be better captured through the MDS. The question is what should be the ideal choice of the noise-suppression parameter ϵ ? A very small value of ϵ , say $\epsilon = 0.01$, surely breaks the degeneracy of eigenvalues (giving rise to an "emerging spectrum" with interesting properties [10]) but does not contribute much to noise-suppression. On the other hand, a large value, say $\epsilon = 0.5$, suppresses the noise in the correlation pattern and helps in clustering better way; however, the emerging spectrum approaches towards the main Marčenko-Pastur distribution [26]. In this paper, we are more interested in noise-suppression in the cross-correlation matrix

within a single time-epoch rather than properties of the emerging spectrum; hence, we use $\epsilon = 0.6$ and this choice of a high value is based on the robustness and finding distinct clusters of stocks using MDS. The effect can be clearly seen through the supplementary figures S2 and S3. Further, our main aim is to find the optimal number of market states, based on correlation structures which are similar and appear more frequently. Hence, we formulate a similarity measure between different cross-correlation matrices at different time-epochs τ , and then find similar groups of correlation frames across different time-epochs. We find that with $\epsilon = 0.6$, the noise suppressed cross-correlation structures can be grouped well into similar clusters, as we will describe below. However, we find that the number of market states is not very sensitive to the noise-suppression parameter. A higher value of ϵ lowers the mean of the cross-correlation coefficients, μ (see supplementary figure S1) and the maximum eigenvalue λ_{max} of the cross-correlation matrix.

Figure 2 shows the results of the noise-suppression on the short time crosscorrelation matrix using power mapping method [10, 16, 19, 27]. Figure 2(a) shows a correlation frame computed for the short time-epoch M = 20 days for USA with N = 194 stocks of S&P 500 ending on 30/11/2001 (arbitrarily chosen date). The eigenvalue spectrum and MDS map of the correlation frame is shown in figures 2(b)and (c), respectively. As mentioned earlier, for any short time series M < N, the highly singular correlation matrices will have N - M + 1 degenerate eigenvalues at zero. Hence, in our case the eigenvalue spectrum consists of 175 eigenvalues at zero, followed by 19 distinct positive eigenvalue. The non-linear power mapping method removes the degeneracy of eigenvalues at zero, leading to an emerging spectrum [10, 15]. Figure 2(d) shows the correlation pattern for $\epsilon = 0.01$. The effect of the small distortion on the corresponding eigenvalue spectrum and MDS map is shown in figures 2(e) and (f), respectively. The effect is less visible on MDS map; λ_{max} reduces its value by a small amount from 44.05 to 43.67. Next, we use a high value of noise-suppression parameter $\epsilon = 0.6$ to reduce considerably the noise of the correlation frame (shown in figure 2(g)). The effect of $\epsilon = 0.6$ is clearly visible on the corresponding eigenvalue spectrum and MDS map, as shown in figures 2(h) and (i), respectively. The shape of the eigenvalue spectrum changes completely. The emerging spectrum from 175 eigenvalues at zero is now non-degenerate in nature, and shows a spread around zero with some negative eigenvalues. Inset of the figures 2(e) and (h) show the emerging spectra in greater details, while for the inset of figure 2(b) the emerging spectrum is absent. Note that, for $\epsilon = 0.6$, the value of highest eigenvalue λ_{max} decreases by a large amount to 27.27; the clusters of stocks in the MDS maps are distinct and denser as compare to low noise-suppression $(\epsilon = 0.01)$ or without noise-suppression $(\epsilon = 0)$.

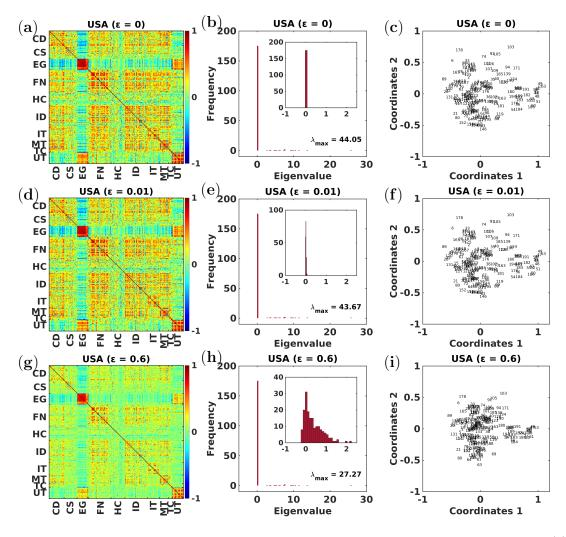


Figure 2. Noise-suppression in a short time cross-correlation frame. (a), (b) and (c) show the correlation pattern, eigenvalue spectra and MDS map, respectively, for a correlation matrix of short time-epoch of M = 20 days and N = 194 stocks of USA, ending on 30/11/2001. The power mapping method [19] is used to: (i) reduce the noise of the singular correlation matrix (M < N) formed by the short time series, or (ii) break the degeneracy of the zero eigenvalues. Two different noise-suppression parameter values, $\epsilon = 0.01$ and $\epsilon = 0.6$, are used for this purpose. A small value of $\epsilon = 0.01$ is used for (d), (e) and (f). The change in λ_{max} as well as the eigenvalue spectrum is clearly visible (the height and spread of the "emerging spectrum" shown in the inset); the clustering does not change much at this small value. In (g), (h) and (i), when a higher distortion of $\epsilon = 0.6$ is given to the correlation frame, the shape of emerging spectrum as well as the MDS map change drastically. The emerging spectrum for $\epsilon = 0.6$ is broader compared to $\epsilon = 0.01$. In the MDS plot, the stocks with high correlations come nearer to each other and form more compact and distinct clusters, as compared to $\epsilon = 0$ and $\epsilon = 0.01$.

2.4. Noise-suppression in a similarity matrix among correlation frames over different time-epochs

The noise-suppressed cross-correlation structures of return matrices $C(\tau)$ across different times $\tau = 1, ..., n$, can be compared based on their similarities. If there

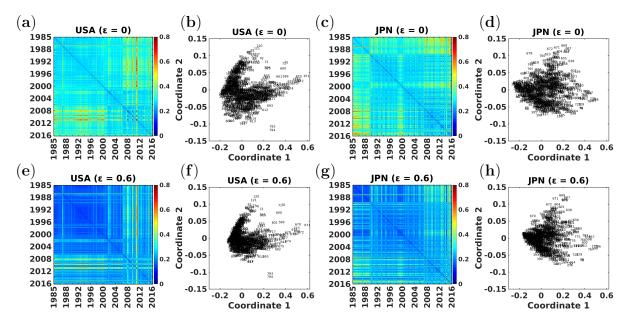


Figure 3. Noise-suppression in a similarity matrix among correlation frames over different time-epochs. (a) and (e) show the similarity matrices (without noisesuppression $\epsilon = 0$ and with noise-suppression $\epsilon = 0.6$) among 805 correlation frames; (b) and (f) show the corresponding MDS maps for USA. (c) and (g) show the similarity matrices (without noise-suppression $\epsilon = 0$ and with noise-suppression $\epsilon = 0.6$) among 798 correlation frames; (b) and (f) show the corresponding MDS maps for JPN. The similarity matrices give insight of the stock market evolution over 32 years (1985-2016). Red-yellow strips in the similarity matrices exhibit the crashes of the respective markets. The effect of noise-suppression is clearly visible on both similarity matrices as well as MDS maps.

are two correlation matrices $C(\tau_1)$ and $C(\tau_2)$ at different time-epochs τ_1 and τ_2 , each computed over a short time-epoch of M days, then to quantify the similarity between the correlation structures, the similarity measure is computed as: $\zeta(\tau_1, \tau_2) \equiv$ $\langle | C_{ij}(\tau_1) - C_{ij}(\tau_2) | \rangle$, where $| \dots |$ denotes the absolute value and $\langle \dots \rangle$ denotes the average over all matrix elements $\{ij\}$ [13]. We then use the MDS map to visualize the information contained in $n \times n$ similarity matrix, where each element is $\zeta(\tau_p, \tau_q)$, where $p, q = 1, \dots n$.

Interestingly, the noise-suppression applied to individual correlation frames in short time-epochs, has a dramatic effect in the similarity matrix too. Figure 3 shows the effect of noise-suppression on the similarity matrix [13] and the corresponding MDS map. Each correlation frame is computed with N = 194 stocks of USA; hence, for the time series of length T = 8060 days during the period 1985-2016, there are n = 805 correlation frames constructed from short time-epochs of M = 20 days and shifts of $\Delta \tau = 10$ days (50% overlapping time-epochs). Similarly, we have N = 165 stocks of JPN; the time series of length T = 7990 days in the same period yield n = 798 correlation frames. The sharp changes in the structural patterns of the similarity matrices become evident at higher $\epsilon = 0.6$. It is noteworthy that figure 3(e) shows the block structure for the USA market and reveals the fact that behavior of USA market was relatively calmer till 2002 and it became more volatile afterwards; the red-yellow stripes highlighting the crash periods. Similarly, figure 3(g) shows that the JPN market became more volatile from 1990 onward; also, it went through more critical periods as compared to USA market. Importantly, the MDS maps with the noise-suppression parameter $\epsilon = 0.6$ are more compact and denser, which lead to better clustering and determination of optimal number of markets states (see also supplementary figures S2 and S3).

2.5. Determining optimal number of market states

To determine the number of market states, we find the number of clusters that can group together the noise-suppressed cross-correlation return matrices $C(\tau)$ across different time-epochs $\tau = 1, ..., n$, based on their similarities [13]. We use the MDS map to visualize the information contained in $n \times n$ similarity matrix, and then use this MDS map with n objects for k-means clustering. The k-means clustering, which is a heuristic algorithm, aims to partition n numbers of correlation frames into k clusters or groups in which each object/frame belongs to the cluster with the centroid (nearest mean correlation), serving as a prototype of the cluster. In k-means clustering, the value of kcan be optimized by different techniques [28, 29]. Here, we propose a new approach for optimizing k. We measure the mean and the standard deviation of the intracluster distances using an ensemble of fairly large number (say 500) of different initial conditions (choices of random coordinates for the k-centroids or equivalently random initial clustering of n objects); each set of initial conditions may result in slightly different clustering of the n different correlation frames. If the clusters are distinct (or far apart in coordinate space) then even for different initial conditions, the k-means clustering yield same results, yielding a small variance of the intra-cluster distance. The problem of allocating the frames into the different clusters becomes acute when the clusters are very close or overlapping, as the initial conditions can influence the final clustering. So there is a larger variance of the intra-cluster distance. Therefore, the minimum variance or standard deviation for a particular number of clusters displays the robustness of the clustering. For optimizing the number of clusters, we propose that one should look for maximum k, which has the minimum variance or standard deviation in the intra-cluster distances with different initial conditions. We suppose this is easier than determining the "elbow point" from the intra-cluster distance versus number of clusters curve [29].

For each cluster, one computes the average/variance of the point-to-centroid distances for all the points belonging to the cluster; the mean/variance of the intracluster distances is the mean/variance of the k values obtained from each of the k clusters. Next, we use 500 different initial conditions for the k-means clustering, each yielding a slightly different clustering result. One then computes the average as well as the variance (or standard deviation) of the mean intra-cluster distances among the ensemble of 500 runs. Then, the plots of average intra-cluster distance as functions of the

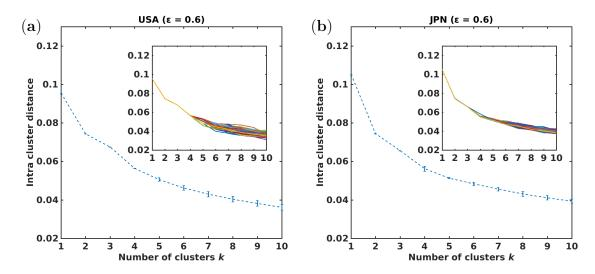


Figure 4. Plots of intra-cluster distance as a function of number of clusters. Results shown for (a) USA and (b) JPN, for the noise-suppression parameter $\epsilon = 0.6$. The *k*-means clustering is performed on the MDS map generated from 805 noisesuppressed correlation frames of USA and 798 noise-suppressed correlation frames of JPN, with 500 initial conditions in *k*-means clustering. The errorbars are the standard deviations of the intra-cluster distances arising from the ensemble of 500 random initial conditions to centroids for the initial clustering. The plots show the minima of standard deviations at k = 4 for USA and k = 5 for JPN, which indicate the "optimal" number of clusters. Inset: Plot of intra-cluster distance vs *k* for all 500 random initial conditions. Each colored line corresponds to one such initial condition.

number of clusters k for USA and JPN are shown in figures 4(a) and (b), respectively. The standard deviations of the intra-cluster distances measured for 500 initial conditions are shown as the error bars. The insets of figures 4(a) and (b), show the plots for 500 initial conditions. As mentioned earlier, the value of k is optimized by keeping the standard deviation lowest and the number of clusters highest; note that for k = 1, the standard deviations are always trivially zero. We find that for USA, the standard deviations are low till k = 4 and then grow for higher number of clusters; thus, k = 4 is the optimal number of clusters. For JPN, which is more complex than USA, the standard deviation is low for k = 1, 2, 3, increases for k = 4 and then decreases drastically for k = 5; beyond that again the standard deviation is higher. Thus, k = 5 is the optimum number of clusters for JPN.

The final k-means clustering of the correlation frames in the similarity matrix is therefore performed for k = 4 clusters (USA) and k = 5 clusters (JPN), as shown in figures 5(a) and (b), respectively. We identify the points in each cluster (different colors represent different clusters) with similar correlation patterns and nearby mean correlation as one market state. Based on k-means clustering, figure 5(c) shows four different market states S1, S2, S3 and S4 of USA, where S1 corresponds to the calm state (with low mean correlation) and S4 corresponds to the crash or critical state (with high mean correlation); figure 5(d) shows five market states S1, S2, S3, S4 and S5 of

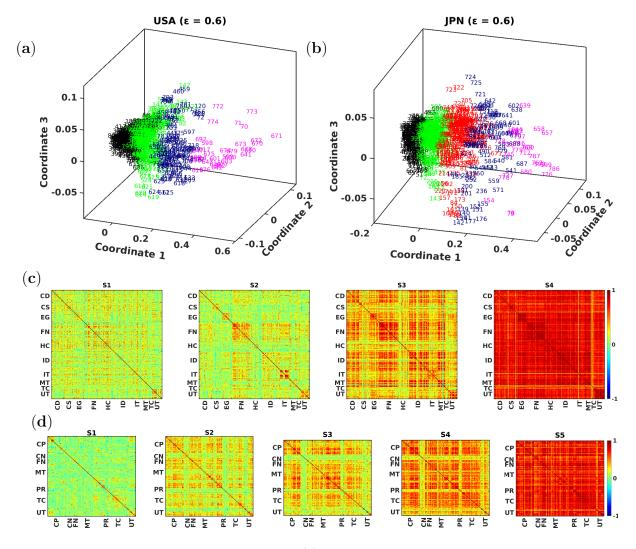


Figure 5. Market states. (a) Classification of the USA market into four market states. (b) Classification of the JPN market into five market states. k-means clustering is performed on MDS map constructed from noise suppressed ($\epsilon = 0.6$) similarity matrix. The coordinates assigned in the MDS map are the corresponding correlation frames. For USA, we have 805 correlation frames of time-epoch M = 20 days with a shift of $\Delta t = 10$ days; for JPN, we have 798 correlation frames for the same. (c) shows the four different states of USA market S1, S2, S3 and S4, where S1 corresponds to a calm state (with high mean correlation). (d) shows the fives different states of JPN market S1, S2, S3, S4 and S5, where S1 corresponds to the calm state and S5 corresponds to the critical state.

JPN, where S1 corresponds to the calm state and S5 corresponds to the critical state, respectively. The states are arranged in the increasing order of mean correlation. Here, we can also see clear differences structure-wise among the correlation matrices, e.g., there are strong intra-sectoral correlations within the energy, finance and utility sectors, in each of the market states of USA.

It may also be mentioned that the selection of noise-suppression parameter $\epsilon = 0.6$ is not totally arbitrary. We compared the plots of the average intra-cluster distance as function of the number of clusters for both USA and JPN, using ϵ ranging from 0.1 to 0.7 (shown in supplementary figures S2 and S3). The outcome of the comparison is that $\epsilon = 0.6$ yields the best results.

2.6. Co-occurrence probabilities and dynamical transitions of market states

Once the classification of the short-time cross-correlation frames into different market states are complete, one can follow the evolution of the market as dynamical transitions of the different markets states. Figures 6(a) and (c) show the evolution dynamics of market states of USA and JPN, during 1985-2016. In USA, the market oscillates among the four states S1, S2, S3 and S4. Often S1 or S2 states (with relatively low mean correlations) tend to remain in the same state for a long time; at other times, the market jumps to a higher mean correlation state S3 or S4. Similarly, for JPN the dynamical transitions among the five market states S1, S2, S3, S4 and S5. The probabilistic plots of the market states dynamics are shown in figures 6(b) and (d), for USA and JPN, respectively. The color length of any market state is the probability of that state computed during 110 days (10 overlapping epochs). Evident from the probability plots: (a) In USA, before 2002 the market was mostly in state S_1 ; the market became more volatile, with more frequent transitions to other states, 2002 onward, and (b) in JPN, market became more volatile from 1990 onward. The same kind of behavior is also observed from the temporal evolution of the mean correlation (see supplementary figure S1).

Figure 7(a) and (b) show the bar plots of the co-occurrences of the market states for USA and JPN, respectively; the networks representing the transition probabilities (co-occurrences of paired market states) for USA and JPN are respectively shown in figures 7(c) and (d), with corresponding values given in Tables 2 and 3. The probability of the co-occurrence of paired market states (S3, S4) of USA is about 6%. If we neglect the diagonal entries of the bar plot, which shows the high probabilities of staying in the same states, then we can safely infer that with the significant transition probability, the state S3 of USA acts like a "precursor" to the state S4 (market crash); similarly, for JPN the state S4 acts like a "precursor" to the critical state S5, with significant transition probability of about 8%. Entries just above and below the diagonals of the 3D bar plots are also quite high, which show that the transitions primarily happen between immediately adjacent states, and only exceptions of remote transitions being

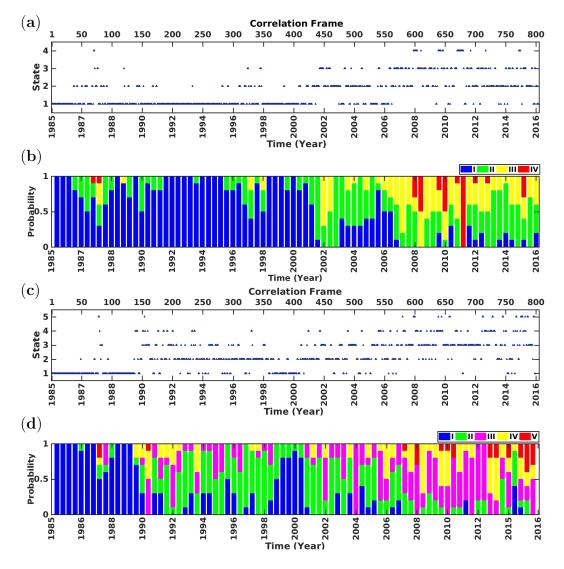


Figure 6. Dynamical evolution of market states for USA and JPN. (a) Temporal dynamics of the USA in four different states (S1, S2, S3 and S4) for the period of 1985-2016. (b) Probability plot of the four market states with each color length corresponds to the evolution probability of these four states during 110 days (10 overlapping epochs). (c) and (d) show similar results for JPN with five market states (S1, S2, S3, S4 and S5).

in the cases like the Black Monday crash of 1987, etc.

Finally, let us test the simple hypothesis whether the system jumps randomly from state S_i to S_j with probabilities W_{ij} or not. Note that, if we simply look at the curves in figures 7 (c) and (d), it is not obvious that this is indeed the case. However, if we make this hypothesis, we can obtain expressions for the probability that the system should be in one state over long times. This follows from the general theory of Markov chains [30], but for the sake of keeping the paper self-contained, we briefly explain the details below.

Let $P_i(n)$ be the probability that the system be in state *i* after *n* steps (timeepochs). Using the definition of W_{ij} , as well as the assumption that the transition to *j*

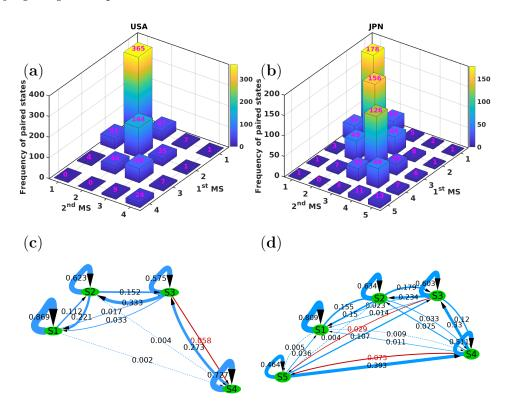


Figure 7. Transition probabilities of market states and determination of long-term precursors of critical states. (a) and (b) 3D bar plots of co-occurrence frequencies of paired market states (MS) for USA and JPN, respectively. (c) and (d) represent the networks of transition probabilities between different states for USA and JPN, respectively. See Tables 2) and 3 for the transition probabilities. The probability of the co-occurrence of paired market states (S3, S4) of USA is 6%, which indicates that state S3 of USA acts like a precursor to the market state S4 (crashes); similarly, for JPN, the probability of co-occurrence of paired critical market states (S4, S5) of JPN is about 8%, which indicates that the S4 state of JPN acts like a precursor to the critical state S5 (crashes).

depends only on the previous state via W_{ij} , and in no way on the previous history, we obtain

$$P_{i}(n+1) = \sum_{j} W_{ji} P_{j}(n),$$
(1)

where the sum is over all possible states j. After long times, it is plausible, and can in fact be proved rigorously, that the probability distribution becomes independent of n; in other words, the distribution reaches an equilibrium state $P_i^{(0)}$. The latter then satisfies the equations

$$P_i^{(0)} = \sum_j W_{ji} P_j^{(0)}.$$
 (2)

This can be solved explicitly, if W_{ij} is known. The solution can be proved to be always

$ \begin{array}{ c c } 2^{nd} & \mathrm{MS} \rightarrow \\ 1^{st} & \mathrm{MS} \\ \downarrow \end{array} $	S1	S2	S3	S4
S1	0.869	0.112	0.017	0.002
S2	0.221	0.623	0.152	0.004
S3	0.033	0.333	0.575	0.058
S4	0	0	0.273	0.727

Table 2. USA: Co-occurrence probability of four market states (MS) (first is followed by second).

$2^{nd} \text{ MS} \rightarrow$					
1^{st} MS	S1	S2	S3	S4	S5
\downarrow					
S1	0.809	0.155	0.023	0.009	0.005
S2	0.150	0.634	0.179	0.033	0.004
S3	0.014	0.234	0.603	0.120	0.029
S4	0.011	0.075	0.330	0.511	0.075
S5	0.036	0	0.107	0.393	0.464

Table 3. JPN: Co-occurrence probability of five market states (MS) (first is followed by second).

positive, and can always be normalized such that

$$\sum_{i} P_i^{(0)} = 1,$$
(3)

so that the numbers $P_i^{(0)}$ can indeed be interpreted as a set of probabilities.

In the cases where the W_{ij} 's are given by Table 2 (for the USA) or Table 3 (for JPN), it is straightforward to compute the equilibrium distributions: for the USA, one finds:

$$P_1^{(0)} = 0.523$$
 $P_2^{(0)} = 0.288$ $P_3^{(0)} = 0.149$ $P_4^{(0)} = 0.040.$ (4)

For JPN, on the other hand:

$$P_1^{(0)} = 0.274 \qquad P_2^{(0)} = 0.308 \qquad P_3^{(0)} = 0.263 P_4^{(0)} = 0.119 \qquad P_5^{(0)} = 0.036.$$
(5)

The actual frequencies for the four characteristic market states S1, S2, S3, and S4 of USA, obtained from figure 6(a), enable us to compute the probabilities: 0.523, 0.287, 0.149, and 0.041, respectively. Similarly, actual frequencies for the five characteristic market states S1, S2, S3, S4 and S5 of JPN, obtained from figure 6(c), enable us to compute the probabilities: 0.277, 0.308, 0.262, 0.118 and 0.035, respectively. These probabilities are indeed very close to those in Eqs. 4 and 5, and therefore our hypothesis is correct.

3. Summary and concluding remarks

In summary, we have studied the identification of market states and long-term precursors to critical states (crashes) in financial markets, based on the probabilistic occurrences of correlation patterns, determined using noise-suppressed short-time correlation matrices. We analyzed and compared the data of the S&P 500 (USA) and Nikkei 225 (JPN) stock markets over a 32-year period. We used the power mapping method to reduce the noise of the singular correlation matrices and obtained distinct and denser clusters in the two/three dimensional MDS maps. The effects are prominent also on the similarity matrices and the corresponding MDS maps. The evolution of the market can be followed by the dynamics transitions between the market states. Using multidimensional scaling maps, we applied k-means clustering to divide the clusters of similar correlation patterns of different time-epochs into k groups or market states. We showed that based on the cluster radii we could have a fairly robust determination of the optimal number of clusters. In each market, the value of optimal number of clusters was chosen by keeping the standard deviation of the intra-cluster distance 'minimum' and number of clusters 'highest'. Thus, based on the modified prescription of finding similar clusters of correlation patterns, we characterized USA by four market states and JPN by five. One must mention that this method yields the correlation frames that correspond to the critical states (or crashes). We have verified that these indeed correspond to the well-known financial market crashes; also, specifically studied the properties of the emerging spectrum and characterization of the critical states (catastrophic instabilities) in Refs. [10, 15]. We also analyzed the co-occurrence probabilities of the paired market states. We observed that the probability of remaining in the same state is much higher than the transition to a different state. It implies that market states also feel an "inertia" - stay in the same states for a long time. Also, probable transitions are the nearest neighbor transitions and from the co-occurrence table we showed that the probability reduces very fast if one moved away from the diagonal. Hence, the transitions to other states mainly occurred in immediately adjacent states with a few rare intermittent transitions to the remote states. The state adjacent to the critical state (crash) behaved like a long-term precursor for the critical state, and this prescription could be helpful in constructing an early warning system for financial market crashes.

Acknowledgments

A.C. and K.S. acknowledge the support by grant number BT/BI/03/004/2003(C) of Govt. of India, Ministry of Science and Technology, Department of Biotechnology, Bioinformatics division, University of Potential Excellence-II grant (Project ID-47) of JNU, New Delhi, and the DST-PURSE grant given to JNU by the Department of Science and Technology, Government of India. K.S. acknowledges the University Grants Commission (Ministry of Human Research Development, Govt. of India) for her senior research fellowship. H.K.P. and R.C. are grateful for postdoctoral fellowships provided by UNAM-DGAPA. F.L. acknowledges support from the project UNAM-DGAPA-PAPIIT IN103017 and CONACyT CB-254515. A.C., K.S. and T.H.S. acknowledge the support grant by CONACyT through Project FRONTERAS 201, and also support from the project UNAM-DGAPA-PAPIIT IG 100616.

References

- [1] Vemuri V 1978 Modeling of Complex Systems: An Introduction (Academic Press, New York)
- [2] Gell-Mann M 1995 Complexity 1 16–19
- Bar-Yam Y 2002 Encyclopedia of Life Support Systems (EOLSS), UNESCO, EOLSS Publishers, Oxford, UK
- [4] Mantegna R N and Stanley H E 2007 An introduction to econophysics: correlations and complexity in finance (Cambridge University Press, Cambridge)
- [5] Bouchaud J P and Potters M 2003 Theory of Financial Risk and Derivative Pricing: from Statistical Physics to Risk Management (Cambridge University Press)
- [6] Sinha S, Chatterjee A, Chakraborti A and Chakrabarti B K 2010 Econophysics: an introduction (John Wiley & Sons)
- [7] Chakraborti A, Muni Toke I, Patriarca M and Abergel F 2011 Quantitative Finance 11 991–1012
- [8] Chakraborti A, Muni Toke I, Patriarca M and Abergel F 2011 Quantitative Finance 11 1013–1041
- Chakraborti A, Challet D, Chatterjee A, Marsili M, Zhang Y C and Chakrabarti B K 2015 Physics Reports 552 1–25
- [10] Chakraborti A, Sharma K, Pharasi H K, Das S, Chatterjee R and Seligman T H 2018 arXiv preprint arXiv:1801.07213
- [11] Sornette D 2004 Why Stock Markets Crash: Critical Events in Complex Financial Systems (Princeton University Press)
- [12] Buchanan M 2000 Ubiquity: Why Catastrophes Happen (Three Rivers Press, New York)
- [13] Münnix M C, Shimada T, Schäfer R, Leyvraz F, Seligman T H, Guhr T and Stanley H E 2012 Scientific reports 2 644
- [14] Chetalova D, Schfer R and Guhr T 2015 Journal of Statistical Mechanics: Theory and Experiment 2015 P01029
- [15] Pharasi H K, Sharma K, Chakraborti A and Seligman T H 2018 Complex market dynamics in the light of random matrix theory New Perspectives and Challenges in Econophysics and Sociophysics ed Abergel F, Chakrabarti B, Chakraborti A, Deo N and Sharma K (Springer New Economic Windows)
- [16] Schäfer R, Seligman T H et al. 2013 Physical Review E 88 032115
- [17] Laloux L, Cizeau P, Bouchaud J P and Potters M 1999 Physical review letters 83 1467
- [18] Plerou V, Gopikrishnan P, Rosenow B, Amaral L A N and Stanley H E 1999 Physical review letters 83 1471
- [19] Guhr T and Kälber B 2003 Journal of Physics A: Mathematical and General 36 3009
- [20] Bouchaud J P and Potters M 2000 Theory of Financial Risks (Cambridge University Press, Cambridge)
- [21] Schmitt T A, Schäfer R, Wied D and Guhr T 2016 Empirical Economics 50 1091–1109
- [22] Vinayak and Seligman T H 2014 AIP Conference Proceedings 1575 196
- [23] Borg I and Groenen P 1997 Modern Multidimensional Scaling: Theory and Applications Springer series in statistics (Springer)
- [24] 2017 Yahoo finance database.accessed on 7th july, 2017, using the r open source programming language and software environment for statistical computing and graphics URL https:// finance.yahoo.co.jp/
- [25] Mantegna R N 1999 The European Physical Journal B Condensed Matter and Complex Systems 11 193–197

- [26] Marčenko V A and Pastur L A 1967 Mathematics of the USSR-Sbornik 1 457
- [27] Schäfer R, Nilsson N F and Guhr T 2010 Quantitative Finance 10 107–119
- [28] Gonzalez T F 1985 Theoretical Computer Science 38 293 306
- [29] Bholowalia P and Kumar A 2014 International Journal of Computer Applications 105 17–24
- [30] Ross S M 1996 Stochastic processes (Wiley, New York)

Supplementary information

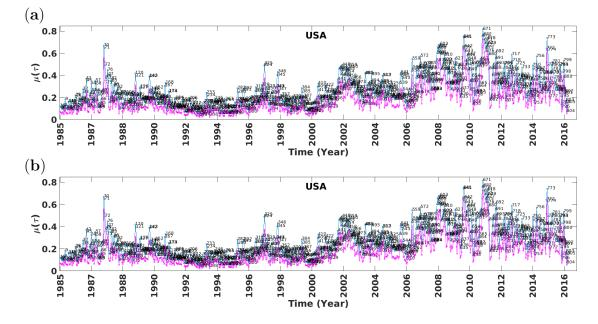


Figure S1. Plots of the mean correlation without noise-suppression (blue) and with high noise-suppression of $\epsilon = 0.6$ (magenta). For (a) USA, and (b) JPN. USA market was relatively calm upto 2002 and became turbulent with high mean correlation from 2002 onward; JPN market became turbulent 1990 onward.

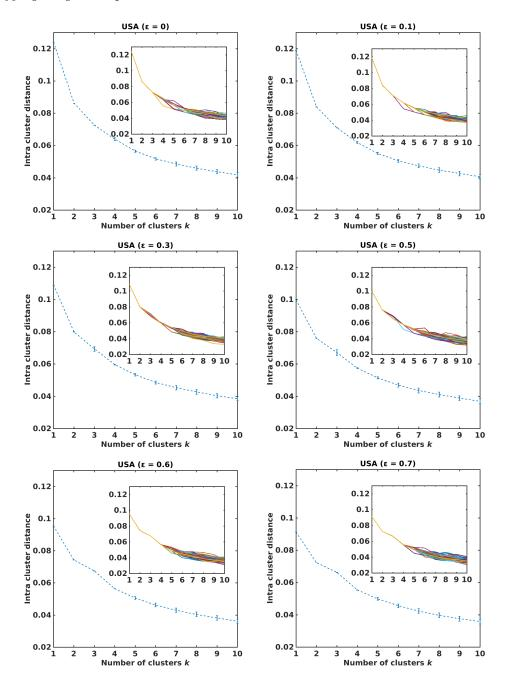


Figure S2. Plots of the intracluster distance as a function of number of clusters k of USA, for different value of noise-suppression parameter $0.1 \le \epsilon \le 0.7$ using k-means clustering. We used an ensemble of 500 random generated seeds for analyzing the robustness of different clusters in the k-means clustering. The errorbars are the deviation of the measure of intra-cluster distances arise due to different random seeds. The points lie on the boundary of different clusters are subjected to change the association with the cluster for different initial condition to the centroids in the k-mean clustering. It changes the measure of intra-cluster distance among clusters. Inset shows different color lines corresponds to different seed. The value is optimized by keeping the standard deviation 'lowest' and number of cluster 'highest', simultaneously, for the intra-cluster distance. The results are best for $\epsilon = 0.6$ and show minimum deviation for k = 4 (max) and it grows for k > 4.

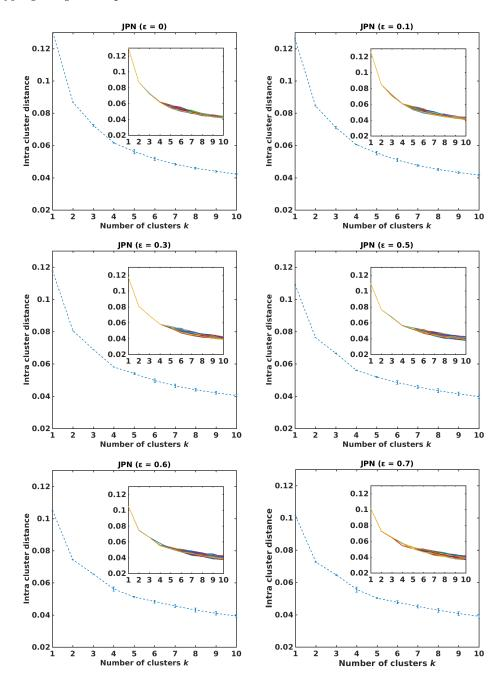


Figure S3. Plots of the intra-cluster distance as a function of number of clusters k of JPN, for different value of nonlinear suppression parameter $0.1 \leq \epsilon \leq 0.7$ using k-means clustering. We used an ensemble of 500 random generated seeds for analyzing the robustness of different clusters in the k-means clustering. The errorbars are the deviation of the measure of intra-cluster distances arise due to different random seeds. The points lie on the boundary of different clusters are subjected to change the association with the cluster for different initial condition to the centroids in the k-mean clustering. It changes the measure of intra-cluster distance among clusters. Inset shows different color lines corresponds to different seed. The value is optimized by keeping the standard deviation 'lowest' and number of cluster 'highest', simultaneously, for the intra-cluster distance. The results are best for $\epsilon = 0.6$ and show minimum deviation for k = 5 (max) and it grows for k > 5.

Table S1. List of all stocks of USA market (S&P 500) considered for the analysis. The first column has the serial number, the second column has the abbreviation, the third column has the full name of the stock, and the fourth column specifies the sector as given in the S&P 500.

S.No.	Code	Company Name	Sector
1	CMCSA	Comcast Corp.	Consumer Discretionary
2	DIS	Walt Disney Co.	Consumer Discretionary
3	F	Ford Motor	Consumer Discretionary
4	GPC	Genuine Parts	Consumer Discretionary
5	GPS	Gap (The)	Consumer Discretionary
6	GT	Goodyear Tire & Rubber	Consumer Discretionary
7	HAS	Hasbro Inc.	Consumer Discretionary
8	HD	Home Depot	Consumer Discretionary
9	HRB	Block H&R	Consumer Discretionary
10	IPG	Interpublic Group	Consumer Discretionary
11	JCP	Penney (J.C.)	Consumer Discretionary
12	JWN	Nordstrom	Consumer Discretionary
13	LEG	Leggett & Platt	Consumer Discretionary
14	LEN	Lennar Corp.	Consumer Discretionary
15	LOW	Lowe's Cos.	Consumer Discretionary
16	MAT	Mattel Inc.	Consumer Discretionary
17	MCD	McDonald's Corp.	Consumer Discretionary
18	NKE	NIKE Inc.	Consumer Discretionary
19	SHW	Sherwin-Williams	Consumer Discretionary
20	TGT	Target Corp.	Consumer Discretionary
21	VFC	V.F. Corp.	Consumer Discretionary
22	WHR	Whirlpool Corp.	Consumer Discretionary
23	ADM	Archer-Daniels-Midland Co	Consumer Staples
24	AVP	Avon Products	Consumer Staples
25	CAG	ConAgra Foods Inc.	Consumer Staples
26	CL	Colgate-Palmolive	Consumer Staples
27	CPB	Campbell Soup	Consumer Staples
28	CVS	CVS Caremark Corp.	Consumer Staples
29	GIS	General Mills	Consumer Staples
30	HRL	Hormel Foods Corp.	Consumer Staples
31	HSY	The Hershey Company	Consumer Staples
32	К	Kellogg Co.	Consumer Staples
33	KMB	Kimberly-Clark	Consumer Staples
34	КО	Coca Cola Co.	Consumer Staples
35	KR	Kroger Co.	Consumer Staples
36	MKC	McCormick & Co.	Consumer Staples

38SYYSysco Corp.Consumer Staples39TAPMolson Coors Brewing CompanyConsumer Staples40TSNTyson FoodsConsumer Staples41WMTWal-Mart StoresConsumer Staples42APAApache CorporationEnergy43COPConocoPhillipsEnergy44CVXChevron Corp.Energy45ESVEnsco pleEnergy46HALHalliburton Co.Energy47HESHess CorporationEnergy48HPHelmerich & PayneEnergy50MURMurphy OilEnergy51NBLNoble Energy IncEnergy52NBRNabors Industries Ltd.Energy53SLBSchlumberger Ltd.Energy54TSOTesoro Petroleum Co.Energy55VLOValero EnergyEnergy56WMBWilliams Cos.Energy57XOMExxon Mobil Corp.Energy58AFLAFLAC IncFinancials59AIGAmerican Express CoFinancials61AXPAmerican Express CoFinancials62BACBank of America CorpFinancials63BETBB&CT CorporationFinancials64BENFranklin ResourcesFinancials65BKThe Bank of New York Mellon Corp.Financials66CCitigroup Inc.Financials67 <th>37</th> <th>MO</th> <th>Altria Group Inc</th> <th>Consumer Staples</th>	37	MO	Altria Group Inc	Consumer Staples
39TAPMolson Coors Brewing CompanyConsumer Staples40TSNTyson FoodsConsumer Staples41WMTWal-Mart StoresConsumer Staples42APAApache CorporationEnergy43COPConocoPhillipsEnergy44CVXChevron Corp.Energy45ESVEnsco plcEnergy46HALHalliburton Co.Energy47HESHess CorporationEnergy48HPHelmerich & PayneEnergy49MROMarathon Oil Corp.Energy50MURMurphy OilEnergy51NBLNoble Energy IncEnergy52NBRNabors Industries Ltd.Energy53SLBSchlumberger Ltd.Energy54TSOTesoro Petroleum Co.Energy55VLOValero EnergyEnergy56WMBWilliams Cos.Energy57XOMExxon Mobil Corp.Energy58AFLAFLAC IncFinancials59AIGAmerican Intl Group IncFinancials61AXPAmerican Express CoFinancials62BACBank of America CorpFinancials63BBTBB&T CorporationFinancials64BENFranklin ResourcesFinancials65BKThe Bank of New York Mellon Corp.Financials66CCitigroup Inc.Financials67 <td></td> <td></td> <td>• •</td> <td></td>			• •	
40TSNTyson FoodsConsumer Staples41WMTWal-Mart StoresConsumer Staples42APAApache CorporationEnergy43COPConocoPhillipsEnergy44CVXChevron Corp.Energy45ESVEnsco plcEnergy46HALHalliburton Co.Energy47HESHess CorporationEnergy48HPHelmerich & PayneEnergy49MROMarathon Oil Corp.Energy50MURMurphy OilEnergy51NBLNoble Energy IncEnergy52NBRNabors Industries Ltd.Energy53SLBSchlumberger Ltd.Energy54TSOTesoro Petroleum Co.Energy55VLOValero EnergyEnergy56WMBWilliams Cos.Energy57XOMExxon Mobil Corp.Energy58AFLAFLAC IncFinancials60AONAon plcFinancials61AXPAmerican Express CoFinancials62BACBank of America CorpFinancials63BBTBB&T CorporationFinancials64BENFranklin ResourcesFinancials65BKThe Bank of New York Mellon Corp.Financials66CCitigroup Inc.Financials67CBChubb Corp.Financials68CINFCincinnati Financial </td <td></td> <td></td> <td>· ·</td> <td>-</td>			· ·	-
41WMTWal-Mart StoresConsumer Staples42APAApache CorporationEnergy43COPConocoPhillipsEnergy44CVXChevron Corp.Energy45ESVEnsco pleEnergy46HALHalliburton Co.Energy47HESHess CorporationEnergy48HPHelmerich & PayneEnergy49MROMarathon Oil Corp.Energy50MURMurphy OilEnergy51NBLNoble Energy IncEnergy52NBRNabors Industries Ltd.Energy53SLBSchlumberger Ltd.Energy54TSOTesoro Petroleum Co.Energy55VLOValero EnergyEnergy56WMBWilliams Cos.Energy57XOMExxon Mobil Corp.Energy58AFLAFLAC IncFinancials60AONAon pleFinancials61AXPAmerican Express CoFinancials62BACBank of America CorpFinancials63BBTBB&T CorporationFinancials64BENFranklin ResourcesFinancials65BKThe Bank of New York Mellon Corp.Financials66CCitigroup Inc.Financials67CBChubb Corp.Financials68CINFCincinnati FinancialFinancials69CMAComerica Inc.<				-
42APAApache CorporationEnergy43COPConocoPhillipsEnergy44CVXChevron Corp.Energy45ESVEnsco plcEnergy46HALHalliburton Co.Energy47HESHess CorporationEnergy48HPHelmerich & PayneEnergy49MROMarathon Oil Corp.Energy50MURMurphy OilEnergy51NBLNoble Energy IncEnergy52NBRNabors Industries Ltd.Energy53SLBSchlumberger Ltd.Energy54TSOTesoro Petroleum Co.Energy55VLOValero EnergyEnergy56WMBWilliams Cos.Energy57XOMExxon Mobil Corp.Energy58AFLAFLAC IncFinancials59AIGAmerican Intl Group IncFinancials60AONAon plcFinancials61AXPAmerican Express CoFinancials62BACBank of America CorpFinancials63BBTBB&T CorporationFinancials64BENFranklin ResourcesFinancials65BKThe Bank of New York Mellon Corp.Financials66CCitigroup Inc.Financials67CBChubb Corp.Financials68CINFCincinnati FinancialFinancials69CMAComerica Inc. <td></td> <td></td> <td>1</td> <td>-</td>			1	-
43COPConocoPhillipsEnergy44CVXChevron Corp.Energy45ESVEnsco plcEnergy46HALHalliburton Co.Energy47HESHess CorporationEnergy48HPHelmerich & PayneEnergy49MROMarathon Oil Corp.Energy50MURMurphy OilEnergy51NBLNoble Energy IncEnergy52NBRNabors Industries Ltd.Energy53SLBSchlumberger Ltd.Energy54TSOTesoro Petroleum Co.Energy55VLOValero EnergyEnergy56WMBWilliams Cos.Energy57XOMExxon Mobil Corp.Energy58AFLAFLAC IncFinancials59AIGAmerican Intl Group IncFinancials60AONAon plcFinancials61AXPAmerican Express CoFinancials62BACBank of America CorpFinancials63BBTBB&T CorporationFinancials64BENFranklin ResourcesFinancials65BKThe Bank of New York Mellon Corp.Financials66CCitigroup Inc.Financials67CBChubb Corp.Financials68CINFCincinnati FinancialFinancials69CMAComerica Inc.Financials70EFXEquifax Inc.<				
44CVXChevron Corp.Energy45ESVEnsco plcEnergy46HALHalliburton Co.Energy47HESHess CorporationEnergy48HPHelmerich & PayneEnergy49MROMarathon Oil Corp.Energy50MURMurphy OilEnergy51NBLNoble Energy IncEnergy52NBRNabors Industries Ltd.Energy53SLBSchlumberger Ltd.Energy54TSOTesoro Petroleum Co.Energy55VLOValero EnergyEnergy56WMBWilliams Cos.Energy57XOMExxon Mobil Corp.Energy58AFLAFLAC IncFinancials59AIGAmerican Intl Group IncFinancials60AONAon plcFinancials61AXPAmerican Express CoFinancials62BACBank of America CorpFinancials63BBTBB&T CorporationFinancials64BENFranklin ResourcesFinancials65BKThe Bank of New York Mellon Corp.Financials66CCitigroup Inc.Financials67CBChubb Corp.Financials68CINFCincinnati FinancialFinancials69CMAComerica Inc.Financials60CMAComerica Inc.Financials70EFXEquifax Inc. <td></td> <td></td> <td></td> <td></td>				
45ESVEnsco plcEnergy46HALHalliburton Co.Energy47HESHess CorporationEnergy48HPHelmerich & PayneEnergy49MROMarathon Oil Corp.Energy50MURMurphy OilEnergy51NBLNoble Energy IncEnergy52NBRNabors Industries Ltd.Energy53SLBSchlumberger Ltd.Energy54TSOTesoro Petroleum Co.Energy55VLOValero EnergyEnergy56WMBWilliams Cos.Energy57XOMExxon Mobil Corp.Energy58AFLAFLAC IncFinancials59AIGAmerican Intl Group IncFinancials60AONAon plcFinancials61AXPAmerican Express CoFinancials62BACBank of America CorpFinancials63BBTBB&/T CorporationFinancials64BENFranklin ResourcesFinancials65BKThe Bank of New York Mellon Corp.Financials66CCitigroup Inc.Financials67CBChubb Corp.Financials68CINFCincinnati FinancialFinancials69CMAComerica Inc.Financials69CMAComerica Inc.Financials71FHNFirst Horizon NationalFinancials72HBAN			-	
46HALHalliburton Co.Energy47HESHess CorporationEnergy48HPHelmerich & PayneEnergy49MROMarathon Oil Corp.Energy50MURMurphy OilEnergy51NBLNoble Energy IncEnergy52NBRNabors Industries Ltd.Energy53SLBSchlumberger Ltd.Energy54TSOTesoro Petroleum Co.Energy55VLOValero EnergyEnergy56WMBWilliams Cos.Energy57XOMExxon Mobil Corp.Energy58AFLAFLAC IncFinancials59AIGAmerican Intl Group IncFinancials60AONAon plcFinancials61AXPAmerican Express CoFinancials62BACBank of America CorpFinancials63BBTBB&T CorporationFinancials64BENFranklin ResourcesFinancials65BKThe Bank of New York Mellon Corp.Financials66CCitigroup Inc.Financials67CBChubb Corp.Financials68CINFCincinnati FinancialFinancials69CMAComerica Inc.Financials70EFXEquifax Inc.Financials71FHNFirst Horizon NationalFinancials72HBANHuntington BancsharesFinancials73 <t< td=""><td></td><td></td><td>• •</td><td>0.0</td></t<>			• •	0.0
47HESHess CorporationEnergy48HPHelmerich & PayneEnergy49MROMarathon Oil Corp.Energy50MURMurphy OilEnergy51NBLNoble Energy IncEnergy52NBRNabors Industries Ltd.Energy53SLBSchlumberger Ltd.Energy54TSOTesoro Petroleum Co.Energy55VLOValero EnergyEnergy56WMBWilliams Cos.Energy57XOMExxon Mobil Corp.Energy58AFLAFLAC IncFinancials59AIGAmerican Intl Group IncFinancials60AONAon plcFinancials61AXPAmerican Express CoFinancials62BACBank of America CorpFinancials63BBTBB&/T CorporationFinancials64BENFranklin ResourcesFinancials65BKThe Bank of New York Mellon Corp.Financials66CCitigroup Inc.Financials67CBChubb Corp.Financials68CINFCincinnati FinancialFinancials69CMAComerica Inc.Financials70EFXEquifax Inc.Financials71HNFirst Horizon NationalFinancials72HBANHuntington BancsharesFinancials73HCNHealth Care REITFinancials74 </td <td></td> <td></td> <td>-</td> <td></td>			-	
48HPHelmerich & PayneEnergy49MROMarathon Oil Corp.Energy50MURMurphy OilEnergy51NBLNoble Energy IncEnergy52NBRNabors Industries Ltd.Energy53SLBSchlumberger Ltd.Energy54TSOTesoro Petroleum Co.Energy55VLOValero EnergyEnergy56WMBWilliams Cos.Energy57XOMExxon Mobil Corp.Energy58AFLAFLAC IncFinancials59AIGAmerican Intl Group IncFinancials60AONAon plcFinancials61AXPAmerican Express CoFinancials62BACBank of America CorpFinancials63BBTBB&T CorporationFinancials64BENFranklin ResourcesFinancials65BKThe Bank of New York Mellon Corp.Financials66CCitigroup Inc.Financials67CBChubb Corp.Financials68CINFCincinnati FinancialFinancials69CMAComerica Inc.Financials70EFXEquifax Inc.Financials71FHNFirst Horizon NationalFinancials72HBANHuntington BancsharesFinancials73HCNHealth Care REITFinancials74HSTHost Hotels & ResortsFinancials <td></td> <td></td> <td></td> <td></td>				
49MROMarathon Oil Corp.Energy50MURMurphy OilEnergy51NBLNoble Energy IncEnergy52NBRNabors Industries Ltd.Energy53SLBSchlumberger Ltd.Energy54TSOTesoro Petroleum Co.Energy55VLOValero EnergyEnergy56WMBWilliams Cos.Energy57XOMExxon Mobil Corp.Energy58AFLAFLAC IncFinancials59AIGAmerican Intl Group IncFinancials60AONAon plcFinancials61AXPAmerican Express CoFinancials62BACBank of America CorpFinancials63BBTBB&T CorporationFinancials64BENFranklin ResourcesFinancials65BKThe Bank of New York Mellon Corp.Financials66CCitigroup Inc.Financials67CBChubb Corp.Financials68CINFCincinnati FinancialFinancials69CMAComerica Inc.Financials70EFXEquifax Inc.Financials71FHNFirst Horizon NationalFinancials72HBANHuntington BancsharesFinancials73HCNHealth Care REITFinancials74HSTHost Hotels & ResortsFinancials75JPMJPMorgan Chase & Co.Financials				0.0
50MURMurphy OilEnergy51NBLNoble Energy IncEnergy52NBRNabors Industries Ltd.Energy53SLBSchlumberger Ltd.Energy54TSOTesoro Petroleum Co.Energy55VLOValero EnergyEnergy56WMBWilliams Cos.Energy57XOMExxon Mobil Corp.Energy58AFLAFLAC IncFinancials59AIGAmerican Intl Group IncFinancials60AONAon plcFinancials61AXPAmerican Express CoFinancials62BACBank of America CorpFinancials63BBTBB&T CorporationFinancials64BENFranklin ResourcesFinancials65BKThe Bank of New York Mellon Corp.Financials66CCitigroup Inc.Financials67CBChubb Corp.Financials68CINFCincinnati FinancialFinancials69CMAComerica Inc.Financials70EFXEquifax Inc.Financials71FHNFirst Horizon NationalFinancials72HBANHuntington BanesharesFinancials73HCNHealth Care REITFinancials74HSTHost Hotels & ResortsFinancials75JPMJPMorgan Chase & Co.Financials				
51NBLNoble Energy IncEnergy52NBRNabors Industries Ltd.Energy53SLBSchlumberger Ltd.Energy54TSOTesoro Petroleum Co.Energy55VLOValero EnergyEnergy56WMBWilliams Cos.Energy57XOMExxon Mobil Corp.Energy58AFLAFLAC IncFinancials59AIGAmerican Intl Group IncFinancials60AONAon plcFinancials61AXPAmerican Express CoFinancials62BACBank of America CorpFinancials63BBTBB&T CorporationFinancials64BENFranklin ResourcesFinancials65BKThe Bank of New York Mellon Corp.Financials66CCitigroup Inc.Financials67CBChubb Corp.Financials68CINFCincinnati FinancialFinancials69CMAComerica Inc.Financials70EFXEquifax Inc.Financials71FHNFirst Horizon NationalFinancials72HBANHuntington BancsharesFinancials73HCNHealth Care REITFinancials74HSTHost Hotels & ResortsFinancials75JPMJPMorgan Chase & Co.Financials			-	
52NBRNabors Industries Ltd.Energy53SLBSchlumberger Ltd.Energy54TSOTesoro Petroleum Co.Energy55VLOValero EnergyEnergy56WMBWilliams Cos.Energy57XOMExxon Mobil Corp.Energy58AFLAFLAC IncFinancials59AIGAmerican Intl Group IncFinancials60AONAon plcFinancials61AXPAmerican Express CoFinancials62BACBank of America CorpFinancials63BBTBB&T CorporationFinancials64BENFranklin ResourcesFinancials65BKThe Bank of New York Mellon Corp.Financials66CCitigroup Inc.Financials67CBChubb Corp.Financials68CINFCincinnati FinancialFinancials69CMAComerica Inc.Financials70EFXEquifax Inc.Financials71FHNFirst Horizon NationalFinancials72HBANHuntington BancsharesFinancials73HCNHealth Care REITFinancials74HSTHost Hotels & ResortsFinancials75JPMJPMorgan Chase & Co.Financials				0.0
53SLBSchlumberger Ltd.Energy54TSOTesoro Petroleum Co.Energy55VLOValero EnergyEnergy56WMBWilliams Cos.Energy57XOMExxon Mobil Corp.Energy58AFLAFLAC IncFinancials59AIGAmerican Intl Group IncFinancials60AONAon plcFinancials61AXPAmerican Express CoFinancials62BACBank of America CorpFinancials63BBTBB&T CorporationFinancials64BENFranklin ResourcesFinancials65BKThe Bank of New York Mellon Corp.Financials66CCitigroup Inc.Financials67CBChubb Corp.Financials68CINFCincinnati FinancialFinancials69CMAComerica Inc.Financials70EFXEquifax Inc.Financials71FHNFirst Horizon NationalFinancials72HBANHuntington BancsharesFinancials73HCNHealth Care REITFinancials74HSTHost Hotels & ResortsFinancials75JPMJPMorgan Chase & Co.Financials				
54TSOTesoro Petroleum Co.Energy55VLOValero EnergyEnergy56WMBWilliams Cos.Energy57XOMExxon Mobil Corp.Energy58AFLAFLAC IncFinancials59AIGAmerican Intl Group IncFinancials60AONAon plcFinancials61AXPAmerican Express CoFinancials62BACBank of America CorpFinancials63BBTBB&T CorporationFinancials64BENFranklin ResourcesFinancials65BKThe Bank of New York Mellon Corp.Financials66CCitigroup Inc.Financials67CBChubb Corp.Financials68CINFCincinnati FinancialFinancials69CMAComerica Inc.Financials70EFXEquifax Inc.Financials71FHNFirst Horizon NationalFinancials72HBANHuntington BancsharesFinancials73HCNHealth Care REITFinancials74HSTHost Hotels & ResortsFinancials				0.
55VLOValero EnergyEnergy56WMBWilliams Cos.Energy57XOMExxon Mobil Corp.Energy58AFLAFLAC IncFinancials59AIGAmerican Intl Group IncFinancials60AONAon plcFinancials61AXPAmerican Express CoFinancials62BACBank of America CorpFinancials63BBTBB&T CorporationFinancials64BENFranklin ResourcesFinancials65BKThe Bank of New York Mellon Corp.Financials66CCitigroup Inc.Financials67CBChubb Corp.Financials68CINFCincinnati FinancialFinancials69CMAComerica Inc.Financials70EFXEquifax Inc.Financials71FHNFirst Horizon NationalFinancials72HBANHuntington BancsharesFinancials73HCNHealth Care REITFinancials74HSTHost Hotels & ResortsFinancials75JPMJPMorgan Chase & Co.Financials				
56WMBWilliams Cos.Energy57XOMExxon Mobil Corp.Energy58AFLAFLAC IncFinancials59AIGAmerican Intl Group IncFinancials60AONAon plcFinancials61AXPAmerican Express CoFinancials62BACBank of America CorpFinancials63BBTBB&T CorporationFinancials64BENFranklin ResourcesFinancials65BKThe Bank of New York Mellon Corp.Financials66CCitigroup Inc.Financials67CBChubb Corp.Financials68CINFCincinnati FinancialFinancials69CMAComerica Inc.Financials70EFXEquifax Inc.Financials71FHNFirst Horizon NationalFinancials72HBANHuntington BancsharesFinancials73HCNHealth Care REITFinancials74HSTHost Hotels & ResortsFinancials75JPMJPMorgan Chase & Co.Financials				
57XOMExxon Mobil Corp.Energy58AFLAFLAC IncFinancials59AIGAmerican Intl Group IncFinancials60AONAon plcFinancials61AXPAmerican Express CoFinancials62BACBank of America CorpFinancials63BBTBB&T CorporationFinancials64BENFranklin ResourcesFinancials65BKThe Bank of New York Mellon Corp.Financials66CCitigroup Inc.Financials67CBChubb Corp.Financials68CINFCincinnati FinancialFinancials69CMAComerica Inc.Financials70EFXEquifax Inc.Financials71FHNFirst Horizon NationalFinancials73HCNHealth Care REITFinancials74HSTHost Hotels & ResortsFinancials75JPMJPMorgan Chase & Co.Financials				0.
58AFLAFLAC IncFinancials59AIGAmerican Intl Group IncFinancials60AONAon plcFinancials61AXPAmerican Express CoFinancials62BACBank of America CorpFinancials63BBTBB&T CorporationFinancials64BENFranklin ResourcesFinancials65BKThe Bank of New York Mellon Corp.Financials66CCitigroup Inc.Financials67CBChubb Corp.Financials68CINFCincinnati FinancialFinancials69CMAComerica Inc.Financials70EFXEquifax Inc.Financials71FHNFirst Horizon NationalFinancials73HCNHealth Care REITFinancials74HSTHost Hotels & ResortsFinancials75JPMJPMorgan Chase & Co.Financials				
59AIGAmerican Intl Group IncFinancials60AONAon plcFinancials61AXPAmerican Express CoFinancials62BACBank of America CorpFinancials63BBTBB&T CorporationFinancials64BENFranklin ResourcesFinancials65BKThe Bank of New York Mellon Corp.Financials66CCitigroup Inc.Financials67CBChubb Corp.Financials68CINFCincinnati FinancialFinancials69CMAComerica Inc.Financials70EFXEquifax Inc.Financials71FHNFirst Horizon NationalFinancials72HBANHuntington BancsharesFinancials74HSTHost Hotels & ResortsFinancials75JPMJPMorgan Chase & Co.Financials			_	
60AONAon plcFinancials61AXPAmerican Express CoFinancials62BACBank of America CorpFinancials63BBTBB&T CorporationFinancials64BENFranklin ResourcesFinancials65BKThe Bank of New York Mellon Corp.Financials66CCitigroup Inc.Financials67CBChubb Corp.Financials68CINFCincinnati FinancialFinancials69CMAComerica Inc.Financials70EFXEquifax Inc.Financials71FHNFirst Horizon NationalFinancials72HBANHuntington BancsharesFinancials74HSTHost Hotels & ResortsFinancials75JPMJPMorgan Chase & Co.Financials	58			
61AXPAmerican Express CoFinancials62BACBank of America CorpFinancials63BBTBB&T CorporationFinancials64BENFranklin ResourcesFinancials65BKThe Bank of New York Mellon Corp.Financials66CCitigroup Inc.Financials67CBChubb Corp.Financials68CINFCincinnati FinancialFinancials69CMAComerica Inc.Financials70EFXEquifax Inc.Financials71FHNFirst Horizon NationalFinancials72HBANHuntington BancsharesFinancials73HCNHealth Care REITFinancials74HSTHost Hotels & ResortsFinancials75JPMJPMorgan Chase & Co.Financials	59	AIG	American Intl Group Inc	
62BACBank of America CorpFinancials63BBTBB&T CorporationFinancials64BENFranklin ResourcesFinancials65BKThe Bank of New York Mellon Corp.Financials66CCitigroup Inc.Financials67CBChubb Corp.Financials68CINFCincinnati FinancialFinancials69CMAComerica Inc.Financials70EFXEquifax Inc.Financials71FHNFirst Horizon NationalFinancials72HBANHuntington BancsharesFinancials73HCNHealth Care REITFinancials74HSTHost Hotels & ResortsFinancials75JPMJPMorgan Chase & Co.Financials	60	AON	-	
63BBTBB&T CorporationFinancials64BENFranklin ResourcesFinancials65BKThe Bank of New York Mellon Corp.Financials66CCitigroup Inc.Financials67CBChubb Corp.Financials68CINFCincinnati FinancialFinancials69CMAComerica Inc.Financials70EFXEquifax Inc.Financials71FHNFirst Horizon NationalFinancials72HBANHuntington BancsharesFinancials73HCNHealth Care REITFinancials74HSTHost Hotels & ResortsFinancials75JPMJPMorgan Chase & Co.Financials	61	AXP	American Express Co	Financials
64BENFranklin ResourcesFinancials65BKThe Bank of New York Mellon Corp.Financials66CCitigroup Inc.Financials67CBChubb Corp.Financials68CINFCincinnati FinancialFinancials69CMAComerica Inc.Financials70EFXEquifax Inc.Financials71FHNFirst Horizon NationalFinancials72HBANHuntington BancsharesFinancials73HCNHealth Care REITFinancials74HSTHost Hotels & ResortsFinancials75JPMJPMorgan Chase & Co.Financials	62	BAC	Bank of America Corp	
65BKThe Bank of New York Mellon Corp.Financials66CCitigroup Inc.Financials67CBChubb Corp.Financials68CINFCincinnati FinancialFinancials69CMAComerica Inc.Financials70EFXEquifax Inc.Financials71FHNFirst Horizon NationalFinancials72HBANHuntington BancsharesFinancials73HCNHealth Care REITFinancials74HSTHost Hotels & ResortsFinancials75JPMJPMorgan Chase & Co.Financials	63	BBT	BB&T Corporation	Financials
66CCitigroup Inc.Financials67CBChubb Corp.Financials68CINFCincinnati FinancialFinancials69CMAComerica Inc.Financials70EFXEquifax Inc.Financials71FHNFirst Horizon NationalFinancials72HBANHuntington BancsharesFinancials73HCNHealth Care REITFinancials74HSTHost Hotels & ResortsFinancials75JPMJPMorgan Chase & Co.Financials	64	BEN	Franklin Resources	Financials
67CBChubb Corp.Financials68CINFCincinnati FinancialFinancials69CMAComerica Inc.Financials70EFXEquifax Inc.Financials71FHNFirst Horizon NationalFinancials72HBANHuntington BancsharesFinancials73HCNHealth Care REITFinancials74HSTHost Hotels & ResortsFinancials75JPMJPMorgan Chase & Co.Financials	65	BK	The Bank of New York Mellon Corp.	Financials
68CINFCincinnati FinancialFinancials69CMAComerica Inc.Financials70EFXEquifax Inc.Financials71FHNFirst Horizon NationalFinancials72HBANHuntington BancsharesFinancials73HCNHealth Care REITFinancials74HSTHost Hotels & ResortsFinancials75JPMJPMorgan Chase & Co.Financials	66	С	Citigroup Inc.	Financials
69CMAComerica Inc.Financials70EFXEquifax Inc.Financials71FHNFirst Horizon NationalFinancials72HBANHuntington BancsharesFinancials73HCNHealth Care REITFinancials74HSTHost Hotels & ResortsFinancials75JPMJPMorgan Chase & Co.Financials	67	СВ	Chubb Corp.	Financials
70EFXEquifax Inc.Financials71FHNFirst Horizon NationalFinancials72HBANHuntington BancsharesFinancials73HCNHealth Care REITFinancials74HSTHost Hotels & ResortsFinancials75JPMJPMorgan Chase & Co.Financials	68	CINF	Cincinnati Financial	Financials
71FHNFirst Horizon NationalFinancials72HBANHuntington BancsharesFinancials73HCNHealth Care REITFinancials74HSTHost Hotels & ResortsFinancials75JPMJPMorgan Chase & Co.Financials	69	CMA	Comerica Inc.	Financials
72HBANHuntington BancsharesFinancials73HCNHealth Care REITFinancials74HSTHost Hotels & ResortsFinancials75JPMJPMorgan Chase & Co.Financials	70	EFX	Equifax Inc.	Financials
73HCNHealth Care REITFinancials74HSTHost Hotels & ResortsFinancials75JPMJPMorgan Chase & Co.Financials	71	FHN	First Horizon National	Financials
73HCNHealth Care REITFinancials74HSTHost Hotels & ResortsFinancials75JPMJPMorgan Chase & Co.Financials	72	HBAN	Huntington Bancshares	Financials
74HSTHost Hotels & ResortsFinancials75JPMJPMorgan Chase & Co.Financials	73	HCN		Financials
75 JPM JPMorgan Chase & Co. Financials	74	HST	Host Hotels & Resorts	Financials
	75		JPMorgan Chase & Co.	Financials
			Loews Corp.	

	тлл	T M.	D ¹
77	LM	Legg Mason	Financials
78	LNC	Lincoln National	Financials
79	LUK	Leucadia National Corp.	Financials
80	MMC	Marsh & McLennan	Financials
81	MTB	M&T Bank Corp.	Financials
82	PSA	Public Storage	Financials
83	SLM	SLM Corporation	Financials
84	TMK	Torchmark Corp.	Financials
85	TRV	The Travelers Companies Inc.	Financials
86	USB	U.S. Bancorp	Financials
87	VNO	Vornado Realty Trust	Financials
88	WFC	Wells Fargo	Financials
89	WY	Weyerhaeuser Corp.	Financials
90	ZION	Zions Bancorp	Financials
91	ABT	Abbott Laboratories	Health Care
92	AET	Aetna Inc	Health Care
93	AMGN	Amgen Inc	Health Care
94	BAX	Baxter International Inc.	Health Care
95	BCR	Bard (C.R.) Inc.	Health Care
96	BDX	Becton Dickinson	Health Care
97	BMY	Bristol-Myers Squibb	Health Care
98	CAH	Cardinal Health Inc.	Health Care
99	CI	CIGNA Corp.	Health Care
100	HUM	Humana Inc.	Health Care
101	JNJ	Johnson & Johnson	Health Care
102	LLY	Lilly (Eli) & Co.	Health Care
103	MDT	Medtronic Inc.	Health Care
104	MRK	Merck & Co.	Health Care
105	MYL	Mylan Inc.	Health Care
106	SYK	Stryker Corp.	Health Care
107	THC	Tenet Healthcare Corp.	Health Care
108	ТМО	Thermo Fisher Scientific	Health Care
109	UNH	United Health Group Inc.	Health Care
110	VAR	Varian Medical Systems	Health Care
111	AVY	Avery Dennison Corp	Industrials
112	BA	Boeing Company	Industrials
113	CAT	Caterpillar Inc.	Industrials
114	CMI	Cummins Inc.	Industrials
115	CSX	CSX Corp.	Industrials
116	CTAS	Cintas Corporation	Industrials
117	DE	Deere & Co.	Industrials
	I	1	ı

118DHRDanaher Corp.Industrials119DNBDun & BradstreetIndustrials120DOVDover Corp.Industrials121EMREmerson ElectricIndustrials122ETNEaton Corp.Industrials123EXPDExpeditors Int'lIndustrials124FDXFedEx CorporationIndustrials125FLSFlowserve CorporationIndustrials126GDGeneral DynamicsIndustrials127GEGeneral DynamicsIndustrials128GLWCorning Inc.Industrials129GWWGrainger (W.W.) Inc.Industrials130HONHoncywell Int'l Inc.Industrials131IRIngersoll-Rand PLCIndustrials133JECJacobs Engineering GroupIndustrials134LMTLockheed Martin Corp.Industrials135LUVSouthwest AirlinesIndustrials136MASMasco Corp.Industrials137MMM3M Co.Industrials138ROKRockwell Automation Inc.Industrials139RTNRaytheon Co.Industrials141UNPUnited TechnologiesIndustrials142UTXUnited TechnologiesIndustrials143AAPLApple Inc.Information Technology144ADIAnalog Devices IncInformation Technology145ADPAutomatic Data Processing				
120DOVDover Corp.Industrials121EMREmerson ElectricIndustrials122ETNEaton Corp.Industrials123EXPDExpeditors Int'lIndustrials124FDXFedEx CorporationIndustrials125FLSFlowserve CorporationIndustrials126GDGeneral DynamicsIndustrials127GEGeneral ElectricIndustrials128GLWCorning Inc.Industrials129GWWGrainger (W.W.) Inc.Industrials130HONHoneywell Int'l Inc.Industrials131IRIngersoll-Rand PLCIndustrials132ITWIllinois Tool WorksIndustrials133JECJacobs Engineering GroupIndustrials134LMTLockheed Martin Corp.Industrials135LUVSouthwest AirlinesIndustrials136MASMasco Corp.Industrials137MMM3M Co.Industrials138ROKRockwell Automation Inc.Industrials140TXTTextron Inc.Industrials141UNPUnion PacificIndustrials142UTXUnited TechnologiesInformation Technology144ADIAnalog Devices IncInformation Technology145ADPAutomatic Data ProcessingInformation Technology146AMATApplied Materials IncInformation Technology147	118	DHR	Danaher Corp.	Industrials
121EMREmerson ElectricIndustrials122ETNEaton Corp.Industrials123EXPDExpeditors Int'lIndustrials124FDXFedEx CorporationIndustrials125FLSFlowserve CorporationIndustrials126GDGeneral DynamicsIndustrials127GEGeneral ElectricIndustrials128GLWCorning Inc.Industrials129GWWGrainger (W.W.) Inc.Industrials130HONHoneywell Int'l Inc.Industrials131IRIngersoll-Rand PLCIndustrials133JECJacobs Engineering GroupIndustrials134LMTLockheed Martin Corp.Industrials135LUVSouthwest AirlinesIndustrials136MASMasco Corp.Industrials137MMM3M Co.Industrials138ROKRockwell Automation Inc.Industrials139RTNRaytheon Co.Industrials141UNPUnited TechnologiesIndustrials142UTXUnited TechnologiesIndustrials143AAPLApple Inc.Information Technology144ADIAnalog Devices IncInformation Technology145ADPAutomatic Data ProcessingInformation Technology144ADIAnalog Devices IncInformation Technology145ADPAutomatic Data ProcessingInformation Technology<	119	DNB	Dun & Bradstreet	Industrials
122ETNEaton Corp.Industrials123EXPDExpeditors Int'lIndustrials124FDXFedEx CorporationIndustrials125FLSFlowserve CorporationIndustrials126GDGeneral DynamicsIndustrials127GEGeneral ElectricIndustrials128GLWCorning Inc.Industrials129GWWGrainger (W.W.) Inc.Industrials130HONHoneywell Int'l Inc.Industrials131IRIngersoll-Rand PLCIndustrials132ITWIllinois Tool WorksIndustrials133JECJacobs Engineering GroupIndustrials134LMTLockheed Martin Corp.Industrials135LUVSouthwest AirlinesIndustrials136MASMasco Corp.Industrials137MMM3M Co.Industrials138ROKRockwell Automation Inc.Industrials139RTNRaytheon Co.Industrials140TXTTextron Inc.Industrials141UNPUnited TechnologiesIndustrials142UTXUnited TechnologiesIndustrials143AAPLApple Inc.Information Technology144ADIAnalog Devices IncInformation Technology145ADPAutomatic Data ProcessingInformation Technology146AMATAppleid Materials IncInformation Technology147 <t< td=""><td>120</td><td>DOV</td><td>Dover Corp.</td><td>Industrials</td></t<>	120	DOV	Dover Corp.	Industrials
123EXPDExpeditors Int'lIndustrials124FDXFedEx CorporationIndustrials125FLSFlowserve CorporationIndustrials126GDGeneral DynamicsIndustrials127GEGeneral ElectricIndustrials128GLWCorning Inc.Industrials129GWWGrainger (W.W.) Inc.Industrials130HONHoneywell Int'l Inc.Industrials131IRIngersoll-Rand PLCIndustrials133JECJacobs Engineering GroupIndustrials134LMTLockheed Martin Corp.Industrials135LUVSouthwest AirlinesIndustrials136MASMasco Corp.Industrials137MMM3M Co.Industrials138ROKRockwell Automation Inc.Industrials140TXTTextron Inc.Industrials141UNPUnion PacificIndustrials143AAPLApple Inc.Information Technology144ADIAnalog Devices IncInformation Technology145ADPAutomatic Data ProcessingInformation Technology146AMATApplied Materials IncInformation Technology147AMDAdvanced Micro DevicesInformation Technology148CACA, Inc.Information Technology149HPQHewlett-PackardInformation Technology146AMATApplied Materials IncInforma	121	EMR	Emerson Electric	Industrials
124FDXFedEx CorporationIndustrials125FLSFlowserve CorporationIndustrials126GDGeneral DynamicsIndustrials127GEGeneral ElectricIndustrials128GLWCorning Inc.Industrials129GWWGrainger (W.W.) Inc.Industrials130HONHoneywell Int'l Inc.Industrials131IRIngersoll-Rand PLCIndustrials132ITWIllinois Tool WorksIndustrials133JECJacobs Engineering GroupIndustrials134LMTLockheed Martin Corp.Industrials135LUVSouthwest AirlinesIndustrials136MASMasco Corp.Industrials137MM3M Co.Industrials138ROKRockwell Automation Inc.Industrials140TXTTextron Inc.Industrials141UNPUnion PacificIndustrials142UTXUnited TechnologiesIndustrials143AAPLApple Inc.Information Technology144ADIAnalog Devices IncInformation Technology145ADPAutomatic Data ProcessingInformation Technology146AMATAppleid Materials IncInformation Technology147AMDAdvanced Micro DevicesInformation Technology148CACA, Inc.Information Technology149HPQHewlett-PackardInformation Technolo	122	ETN	Eaton Corp.	Industrials
125FLSFlowserve CorporationIndustrials126GDGeneral DynamicsIndustrials127GEGeneral ElectricIndustrials128GLWCorning Inc.Industrials129GWWGrainger (W.W.) Inc.Industrials130HONHoneywell Int'l Inc.Industrials131IRIngersoll-Rand PLCIndustrials132ITWIllinois Tool WorksIndustrials133JECJacobs Engineering GroupIndustrials134LMTLockheed Martin Corp.Industrials135LUVSouthwest AirlinesIndustrials136MASMasco Corp.Industrials137MMM3M Co.Industrials138ROKRockwell Automation Inc.Industrials139RTNRaytheon Co.Industrials140TXTTextron Inc.Industrials141UNPUnited TechnologiesIndustrials142UTXUnited TechnologiesInformation Technology144ADIAnalog Devices IncInformation Technology145ADPAutomatic Data ProcessingInformation Technology144ADPAutomatic Data ProcessingInformation Technology145ADPAutomatic Data ProcessingInformation Technology146MATApplied Materials IncInformation Technology147AMDAdvanced Micro DevicesInformation Technology148CAC	123	EXPD	Expeditors Int'l	Industrials
126GDGeneral DynamicsIndustrials127GEGeneral ElectricIndustrials128GLWCorning Inc.Industrials129GWWGrainger (W.W.) Inc.Industrials130HONHoneywell Int'l Inc.Industrials131IRIngersoll-Rand PLCIndustrials132ITWIllinois Tool WorksIndustrials133JECJacobs Engineering GroupIndustrials134LMTLockheed Martin Corp.Industrials135LUVSouthwest AirlinesIndustrials136MASMasco Corp.Industrials137MMM3M Co.Industrials138ROKRockwell Automation Inc.Industrials139RTNRaytheon Co.Industrials140TXTTextron Inc.Industrials141UNPUnion PacificIndustrials142UTXUnited TechnologiesIndustrials143AAPLApple Inc.Information Technology144ADPAutomatic Data ProcessingInformation Technology145ADPAutomatic Data ProcessingInformation Technology146MATApplied Materials IncInformation Technology147AMDAdvanced Micro DevicesInformation Technology148CACA, Inc.Information Technology149HPQHewlett-PackardInformation Technology150HRSHarris CorporationInformatio	124	FDX	FedEx Corporation	Industrials
127GEGeneral ElectricIndustrials128GLWCorning Inc.Industrials129GWWGrainger (W.W.) Inc.Industrials130HONHoneywell Int'l Inc.Industrials131IRIngersoll-Rand PLCIndustrials132ITWIllinois Tool WorksIndustrials133JECJacobs Engineering GroupIndustrials134LMTLockheed Martin Corp.Industrials135LUVSouthwest AirlinesIndustrials136MASMasco Corp.Industrials137MMM3M Co.Industrials138ROKRockwell Automation Inc.Industrials139RTNRaytheon Co.Industrials140TXTTextron Inc.Industrials141UNPUnion PacificIndustrials142UTXUnited TechnologiesIndustrials143AAPLApple Inc.Information Technology144ADIAnalog Devices IncInformation Technology145ADPAutomatic Data ProcessingInformation Technology146AMATApplied Materials IncInformation Technology147AMDAdvanced Micro DevicesInformation Technology148CACA, Inc.Information Technology149HPQHewlett-PackardInformation Technology150HRSHarris CorporationInformation Technology151IBMInternational Bus. Machines </td <td>125</td> <td>FLS</td> <td>Flowserve Corporation</td> <td>Industrials</td>	125	FLS	Flowserve Corporation	Industrials
128GLWCorning Inc.Industrials129GWWGrainger (W.W.) Inc.Industrials130HONHoneywell Int'l Inc.Industrials131IRIngersoll-Rand PLCIndustrials132ITWIllinois Tool WorksIndustrials133JECJacobs Engineering GroupIndustrials134LMTLockheed Martin Corp.Industrials135LUVSouthwest AirlinesIndustrials136MASMasco Corp.Industrials137MMM3M Co.Industrials138ROKRockwell Automation Inc.Industrials139RTNRaytheon Co.Industrials140TXTTextron Inc.Industrials141UNPUnion PacificIndustrials142UTXUnited TechnologiesIndustrials143AAPLApple Inc.Information Technology144ADIAnalog Devices IncInformation Technology145ADPAutomatic Data ProcessingInformation Technology146AMATApplied Materials IncInformation Technology148CACA, Inc.Information Technology149HPQHewlett-PackardInformation Technology150HRSHarris CorporationInformation Technology151IBMInternational Bus. MachinesInformation Technology152INTCIntel Corp.Information Technology153KLACKLA-Tencor Corp	126	GD	General Dynamics	Industrials
129GWWGrainger (W.W.) Inc.Industrials130HONHoneywell Int'l Inc.Industrials131IRIngersoll-Rand PLCIndustrials132ITWIllinois Tool WorksIndustrials133JECJacobs Engineering GroupIndustrials134LMTLockheed Martin Corp.Industrials135LUVSouthwest AirlinesIndustrials136MASMasco Corp.Industrials137MMM3M Co.Industrials138ROKRockwell Automation Inc.Industrials139RTNRaytheon Co.Industrials140TXTTextron Inc.Industrials141UNPUnion PacificIndustrials142UTXUnited TechnologiesIndustrials143AAPLApple Inc.Information Technology144ADIAnalog Devices IncInformation Technology145ADPAutomatic Data ProcessingInformation Technology146AMATApplied Materials IncInformation Technology147AMDAdvanced Micro DevicesInformation Technology148CACA, Inc.Information Technology150HRSHarris CorporationInformation Technology151IBMInternational Bus. MachinesInformation Technology152INTCIntel Corp.Information Technology153KLACKLA-Tencor Corp.Information Technology154LRCX<	127	GE	General Electric	Industrials
130HONHoneywell Int'l Inc.Industrials131IRIngersoll-Rand PLCIndustrials132ITWIllinois Tool WorksIndustrials133JECJacobs Engineering GroupIndustrials134LMTLockheed Martin Corp.Industrials135LUVSouthwest AirlinesIndustrials136MASMasco Corp.Industrials137MMM3M Co.Industrials138ROKRockwell Automation Inc.Industrials139RTNRaytheon Co.Industrials140TXTTextron Inc.Industrials141UNPUnion PacificIndustrials142UTXUnited TechnologiesIndustrials143AAPLApple Inc.Information Technology144ADIAnalog Devices IncInformation Technology145ADPAutomatic Data ProcessingInformation Technology146AMATApplied Materials IncInformation Technology147AMDAdvanced Micro DevicesInformation Technology148CACA, Inc.Information Technology150HRSHarris CorporationInformation Technology151IBMInternational Bus. MachinesInformation Technology152INTCIntel Corp.Information Technology153KLACKLA-Tencor Corp.Information Technology154LRCXLam ResearchInformation Technology155M	128	GLW	Corning Inc.	Industrials
131IRIngersoll-Rand PLCIndustrials132ITWIllinois Tool WorksIndustrials133JECJacobs Engineering GroupIndustrials134LMTLockheed Martin Corp.Industrials135LUVSouthwest AirlinesIndustrials136MASMasco Corp.Industrials137MMM3M Co.Industrials138ROKRockwell Automation Inc.Industrials139RTNRaytheon Co.Industrials140TXTTextron Inc.Industrials141UNPUnion PacificIndustrials142UTXUnited TechnologiesIndustrials143AAPLApple Inc.Information Technology144ADIAnalog Devices IncInformation Technology145ADPAutomatic Data ProcessingInformation Technology146AMATApplied Materials IncInformation Technology147AMDAdvanced Micro DevicesInformation Technology148CACA, Inc.Information Technology149HPQHewlett-PackardInformation Technology150HRSHarris CorporationInformation Technology151IBMInternational Bus. MachinesInformation Technology152INTCIntel Corp.Information Technology153KLACKLA-Tencor Corp.Information Technology154LRCXLam ResearchInformation Technology155 <td>129</td> <td>GWW</td> <td>Grainger (W.W.) Inc.</td> <td>Industrials</td>	129	GWW	Grainger (W.W.) Inc.	Industrials
132ITWIllinois Tool WorksIndustrials133JECJacobs Engineering GroupIndustrials134LMTLockheed Martin Corp.Industrials135LUVSouthwest AirlinesIndustrials136MASMasco Corp.Industrials137MMM3M Co.Industrials138ROKRockwell Automation Inc.Industrials139RTNRaytheon Co.Industrials140TXTTextron Inc.Industrials141UNPUnion PacificIndustrials142UTXUnited TechnologiesIndustrials143AAPLApple Inc.Information Technology144ADIAnalog Devices IncInformation Technology145ADPAutomatic Data ProcessingInformation Technology146AMATApplied Materials IncInformation Technology147AMDAdvanced Micro DevicesInformation Technology148CACA, Inc.Information Technology149HPQHewlett-PackardInformation Technology150HRSHarris CorporationInformation Technology151IBMInternational Bus. MachinesInformation Technology152INTCIntel Corp.Information Technology153KLACKLA-Tencor Corp.Information Technology154LRCXLam ResearchInformation Technology155MSIMotorola Solutions Inc.Information Technology <td>130</td> <td>HON</td> <td>Honeywell Int'l Inc.</td> <td>Industrials</td>	130	HON	Honeywell Int'l Inc.	Industrials
133JECJacobs Engineering GroupIndustrials134LMTLockheed Martin Corp.Industrials135LUVSouthwest AirlinesIndustrials136MASMasco Corp.Industrials137MMM3M Co.Industrials138ROKRockwell Automation Inc.Industrials139RTNRaytheon Co.Industrials140TXTTextron Inc.Industrials141UNPUnion PacificIndustrials142UTXUnited TechnologiesIndustrials143AAPLApple Inc.Information Technology144ADIAnalog Devices IncInformation Technology145ADPAutomatic Data ProcessingInformation Technology146AMATApplied Materials IncInformation Technology147AMDAdvanced Micro DevicesInformation Technology148CACA, Inc.Information Technology149HPQHewlett-PackardInformation Technology150HRSHarris CorporationInformation Technology151IBMInternational Bus. MachinesInformation Technology152INTCIntel Corp.Information Technology153KLACKLA-Tencor Corp.Information Technology154LRCXLam ResearchInformation Technology155MSIMotorola Solutions Inc.Information Technology156MUMicron TechnologyInformation Technology	131	IR	Ingersoll-Rand PLC	Industrials
134LMTLockheed Martin Corp.Industrials135LUVSouthwest AirlinesIndustrials136MASMasco Corp.Industrials137MMM3M Co.Industrials138ROKRockwell Automation Inc.Industrials139RTNRaytheon Co.Industrials140TXTTextron Inc.Industrials141UNPUnion PacificIndustrials142UTXUnited TechnologiesIndustrials143AAPLApple Inc.Information Technology144ADIAnalog Devices IncInformation Technology145ADPAutomatic Data ProcessingInformation Technology146AMATApplied Materials IncInformation Technology147AMDAdvanced Micro DevicesInformation Technology148CACA, Inc.Information Technology149HPQHewlett-PackardInformation Technology150HRSHarris CorporationInformation Technology151IBMInternational Bus. MachinesInformation Technology152INTCIntel Corp.Information Technology153KLACKLA-Tencor Corp.Information Technology154LRCXLam ResearchInformation Technology155MSIMotorola Solutions Inc.Information Technology156MUMicron TechnologyInformation Technology157TSSTotal System ServicesInformation Te	132	ITW	Illinois Tool Works	Industrials
135LUVSouthwest AirlinesIndustrials136MASMasco Corp.Industrials137MMM3M Co.Industrials138ROKRockwell Automation Inc.Industrials139RTNRaytheon Co.Industrials140TXTTextron Inc.Industrials141UNPUnion PacificIndustrials142UTXUnited TechnologiesIndustrials143AAPLApple Inc.Information Technology144ADIAnalog Devices IncInformation Technology145ADPAutomatic Data ProcessingInformation Technology146AMATApplied Materials IncInformation Technology147AMDAdvanced Micro DevicesInformation Technology148CACA, Inc.Information Technology150HRSHarris CorporationInformation Technology151IBMInternational Bus. MachinesInformation Technology152INTCIntel Corp.Information Technology153KLACKLA-Tencor Corp.Information Technology154LRCXLam ResearchInformation Technology155MSIMotorola Solutions Inc.Information Technology156MUMicron TechnologyInformation Technology157TSSTotal System ServicesInformation Technology	133	JEC	Jacobs Engineering Group	Industrials
136MASMasco Corp.Industrials137MMM3M Co.Industrials138ROKRockwell Automation Inc.Industrials139RTNRaytheon Co.Industrials140TXTTextron Inc.Industrials141UNPUnion PacificIndustrials142UTXUnited TechnologiesIndustrials143AAPLApple Inc.Information Technology144ADIAnalog Devices IncInformation Technology145ADPAutomatic Data ProcessingInformation Technology146AMATApplied Materials IncInformation Technology147AMDAdvanced Micro DevicesInformation Technology148CACA, Inc.Information Technology150HRSHarris CorporationInformation Technology151IBMInternational Bus. MachinesInformation Technology152INTCIntel Corp.Information Technology153KLACKLA-Tencor Corp.Information Technology154LRCXLam ResearchInformation Technology155MSIMotorola Solutions Inc.Information Technology156MUMicron TechnologyInformation Technology157TSSTotal System ServicesInformation Technology	134	LMT	Lockheed Martin Corp.	Industrials
137MMM3M Co.Industrials138ROKRockwell Automation Inc.Industrials139RTNRaytheon Co.Industrials140TXTTextron Inc.Industrials141UNPUnion PacificIndustrials142UTXUnited TechnologiesIndustrials143AAPLApple Inc.Information Technology144ADIAnalog Devices IncInformation Technology145ADPAutomatic Data ProcessingInformation Technology146AMATApplied Materials IncInformation Technology147AMDAdvanced Micro DevicesInformation Technology148CACA, Inc.Information Technology149HPQHewlett-PackardInformation Technology150HRSHarris CorporationInformation Technology151IBMInternational Bus. MachinesInformation Technology152INTCIntel Corp.Information Technology153KLACKLA-Tencor Corp.Information Technology154LRCXLam ResearchInformation Technology155MSIMotorola Solutions Inc.Information Technology156MUMicron TechnologyInformation Technology157TSSTotal System ServicesInformation Technology	135	LUV	Southwest Airlines	Industrials
138ROKRockwell Automation Inc.Industrials139RTNRaytheon Co.Industrials140TXTTextron Inc.Industrials141UNPUnion PacificIndustrials142UTXUnited TechnologiesIndustrials143AAPLApple Inc.Information Technology144ADIAnalog Devices IncInformation Technology145ADPAutomatic Data ProcessingInformation Technology146AMATApplied Materials IncInformation Technology147AMDAdvanced Micro DevicesInformation Technology148CACA, Inc.Information Technology150HRSHarris CorporationInformation Technology151IBMInternational Bus. MachinesInformation Technology152INTCIntel Corp.Information Technology153KLACKLA-Tencor Corp.Information Technology154LRCXLam ResearchInformation Technology155MSIMotorola Solutions Inc.Information Technology156MUMicron TechnologyInformation Technology157TSSTotal System ServicesInformation Technology	136	MAS	Masco Corp.	Industrials
139RTNRaytheon Co.Industrials140TXTTextron Inc.Industrials141UNPUnion PacificIndustrials142UTXUnited TechnologiesIndustrials143AAPLApple Inc.Information Technology144ADIAnalog Devices IncInformation Technology145ADPAutomatic Data ProcessingInformation Technology146AMATApplied Materials IncInformation Technology147AMDAdvanced Micro DevicesInformation Technology148CACA, Inc.Information Technology149HPQHewlett-PackardInformation Technology150HRSHarris CorporationInformation Technology151IBMInternational Bus. MachinesInformation Technology152INTCIntel Corp.Information Technology153KLACKLA-Tencor Corp.Information Technology154LRCXLam ResearchInformation Technology155MSIMotorola Solutions Inc.Information Technology156MUMicron TechnologyInformation Technology157TSSTotal System ServicesInformation Technology	137	MMM	3M Co.	Industrials
140TXTTextron Inc.Industrials141UNPUnion PacificIndustrials142UTXUnited TechnologiesIndustrials143AAPLApple Inc.Information Technology144ADIAnalog Devices IncInformation Technology145ADPAutomatic Data ProcessingInformation Technology146AMATApplied Materials IncInformation Technology147AMDAdvanced Micro DevicesInformation Technology148CACA, Inc.Information Technology149HPQHewlett-PackardInformation Technology150HRSHarris CorporationInformation Technology151IBMInternational Bus. MachinesInformation Technology152INTCIntel Corp.Information Technology153KLACKLA-Tencor Corp.Information Technology154LRCXLam ResearchInformation Technology155MSIMotorola Solutions Inc.Information Technology156MUMicron TechnologyInformation Technology157TSSTotal System ServicesInformation Technology	138	ROK	Rockwell Automation Inc.	Industrials
141UNPUnion PacificIndustrials142UTXUnited TechnologiesIndustrials143AAPLApple Inc.Information Technology144ADIAnalog Devices IncInformation Technology145ADPAutomatic Data ProcessingInformation Technology146AMATApplied Materials IncInformation Technology147AMDAdvanced Micro DevicesInformation Technology148CACA, Inc.Information Technology149HPQHewlett-PackardInformation Technology150HRSHarris CorporationInformation Technology151IBMInternational Bus. MachinesInformation Technology152INTCIntel Corp.Information Technology153KLACKLA-Tencor Corp.Information Technology154LRCXLam ResearchInformation Technology155MSIMotorola Solutions Inc.Information Technology156MUMicron TechnologyInformation Technology157TSSTotal System ServicesInformation Technology	139	RTN	Raytheon Co.	Industrials
142UTXUnited TechnologiesIndustrials143AAPLApple Inc.Information Technology144ADIAnalog Devices IncInformation Technology145ADPAutomatic Data ProcessingInformation Technology146AMATApplied Materials IncInformation Technology147AMDAdvanced Micro DevicesInformation Technology148CACA, Inc.Information Technology149HPQHewlett-PackardInformation Technology150HRSHarris CorporationInformation Technology151IBMInternational Bus. MachinesInformation Technology152INTCIntel Corp.Information Technology153KLACKLA-Tencor Corp.Information Technology154LRCXLam ResearchInformation Technology155MSIMotorola Solutions Inc.Information Technology156MUMicron TechnologyInformation Technology157TSSTotal System ServicesInformation Technology	140	TXT	Textron Inc.	Industrials
143AAPLApple Inc.Information Technology144ADIAnalog Devices IncInformation Technology145ADPAutomatic Data ProcessingInformation Technology146AMATApplied Materials IncInformation Technology147AMDAdvanced Micro DevicesInformation Technology148CACA, Inc.Information Technology149HPQHewlett-PackardInformation Technology150HRSHarris CorporationInformation Technology151IBMInternational Bus. MachinesInformation Technology152INTCIntel Corp.Information Technology153KLACKLA-Tencor Corp.Information Technology154LRCXLam ResearchInformation Technology155MSIMotorola Solutions Inc.Information Technology156MUMicron TechnologyInformation Technology157TSSTotal System ServicesInformation Technology	141	UNP	Union Pacific	Industrials
144ADIAnalog Devices IncInformation Technology145ADPAutomatic Data ProcessingInformation Technology146AMATApplied Materials IncInformation Technology147AMDAdvanced Micro DevicesInformation Technology148CACA, Inc.Information Technology149HPQHewlett-PackardInformation Technology150HRSHarris CorporationInformation Technology151IBMInternational Bus. MachinesInformation Technology152INTCIntel Corp.Information Technology153KLACKLA-Tencor Corp.Information Technology154LRCXLam ResearchInformation Technology155MSIMotorola Solutions Inc.Information Technology156MUMicron TechnologyInformation Technology157TSSTotal System ServicesInformation Technology	142	UTX	United Technologies	Industrials
145ADPAutomatic Data ProcessingInformation Technology146AMATApplied Materials IncInformation Technology147AMDAdvanced Micro DevicesInformation Technology148CACA, Inc.Information Technology149HPQHewlett-PackardInformation Technology150HRSHarris CorporationInformation Technology151IBMInternational Bus. MachinesInformation Technology152INTCIntel Corp.Information Technology153KLACKLA-Tencor Corp.Information Technology154LRCXLam ResearchInformation Technology155MSIMotorola Solutions Inc.Information Technology156MUMicron TechnologyInformation Technology157TSSTotal System ServicesInformation Technology	143	AAPL	Apple Inc.	Information Technology
146AMATApplied Materials IncInformation Technology147AMDAdvanced Micro DevicesInformation Technology148CACA, Inc.Information Technology149HPQHewlett-PackardInformation Technology150HRSHarris CorporationInformation Technology151IBMInternational Bus. MachinesInformation Technology152INTCIntel Corp.Information Technology153KLACKLA-Tencor Corp.Information Technology154LRCXLam ResearchInformation Technology155MSIMotorola Solutions Inc.Information Technology156MUMicron TechnologyInformation Technology157TSSTotal System ServicesInformation Technology	144	ADI	Analog Devices Inc	Information Technology
147AMDAdvanced Micro DevicesInformation Technology148CACA, Inc.Information Technology149HPQHewlett-PackardInformation Technology150HRSHarris CorporationInformation Technology151IBMInternational Bus. MachinesInformation Technology152INTCIntel Corp.Information Technology153KLACKLA-Tencor Corp.Information Technology154LRCXLam ResearchInformation Technology155MSIMotorola Solutions Inc.Information Technology156MUMicron TechnologyInformation Technology157TSSTotal System ServicesInformation Technology	145	ADP	Automatic Data Processing	Information Technology
148CACA, Inc.Information Technology149HPQHewlett-PackardInformation Technology150HRSHarris CorporationInformation Technology151IBMInternational Bus. MachinesInformation Technology152INTCIntel Corp.Information Technology153KLACKLA-Tencor Corp.Information Technology154LRCXLam ResearchInformation Technology155MSIMotorola Solutions Inc.Information Technology156MUMicron TechnologyInformation Technology157TSSTotal System ServicesInformation Technology	146	AMAT	Applied Materials Inc	Information Technology
149HPQHewlett-PackardInformation Technology150HRSHarris CorporationInformation Technology151IBMInternational Bus. MachinesInformation Technology152INTCIntel Corp.Information Technology153KLACKLA-Tencor Corp.Information Technology154LRCXLam ResearchInformation Technology155MSIMotorola Solutions Inc.Information Technology156MUMicron TechnologyInformation Technology157TSSTotal System ServicesInformation Technology	147	AMD	Advanced Micro Devices	Information Technology
150HRSHarris CorporationInformation Technology151IBMInternational Bus. MachinesInformation Technology152INTCIntel Corp.Information Technology153KLACKLA-Tencor Corp.Information Technology154LRCXLam ResearchInformation Technology155MSIMotorola Solutions Inc.Information Technology156MUMicron TechnologyInformation Technology157TSSTotal System ServicesInformation Technology	148	CA	CA, Inc.	Information Technology
151IBMInternational Bus. MachinesInformation Technology152INTCIntel Corp.Information Technology153KLACKLA-Tencor Corp.Information Technology154LRCXLam ResearchInformation Technology155MSIMotorola Solutions Inc.Information Technology156MUMicron TechnologyInformation Technology157TSSTotal System ServicesInformation Technology	149	HPQ	Hewlett-Packard	Information Technology
152INTCIntel Corp.Information Technology153KLACKLA-Tencor Corp.Information Technology154LRCXLam ResearchInformation Technology155MSIMotorola Solutions Inc.Information Technology156MUMicron TechnologyInformation Technology157TSSTotal System ServicesInformation Technology	150	HRS	Harris Corporation	Information Technology
153KLACKLA-Tencor Corp.Information Technology154LRCXLam ResearchInformation Technology155MSIMotorola Solutions Inc.Information Technology156MUMicron TechnologyInformation Technology157TSSTotal System ServicesInformation Technology	151	IBM	International Bus. Machines	Information Technology
154LRCXLam ResearchInformation Technology155MSIMotorola Solutions Inc.Information Technology156MUMicron TechnologyInformation Technology157TSSTotal System ServicesInformation Technology	152	INTC	Intel Corp.	Information Technology
155MSIMotorola Solutions Inc.Information Technology156MUMicron TechnologyInformation Technology157TSSTotal System ServicesInformation Technology	153	KLAC	KLA-Tencor Corp.	Information Technology
156MUMicron TechnologyInformation Technology157TSSTotal System ServicesInformation Technology	154	LRCX	Lam Research	Information Technology
157TSSTotal System ServicesInformation Technology	155	MSI	Motorola Solutions Inc.	Information Technology
	156	MU	Micron Technology	Information Technology
158TXNTexas InstrumentsInformation Technology	157	TSS	Total System Services	Information Technology
	158	TXN	Texas Instruments	Information Technology

159	WDC	Western Digital	Information Technology
160	XRX	Xerox Corp.	Information Technology
161	AA	Alcoa Inc	Materials
162	APD	Air Products & Chemicals Inc	Materials
163	BLL	Ball Corp	Materials
164	BMS	Bemis Company	Materials
165	CLF	Cliffs Natural Resources	Materials
166	DD	Du Pont (E.I.)	Materials
167	ECL	Ecolab Inc.	Materials
168	FMC	FMC Corporation	Materials
169	IFF	International Flav/Frag	Materials
170	IP	International Paper	Materials
171	NEM	Newmont Mining Corp. (Hldg. Co.)	Materials
172	PPG	PPG Industries	Materials
173	VMC	Vulcan Materials	Materials
174	CTL	CenturyLink Inc	Telecommunications Services
175	FTR	Frontier Communications	Telecommunications Services
176	S	Sprint Nextel Corp.	Telecommunications Services
177	Т	AT&T Inc	Telecommunications Services
178	VZ	Verizon Communications	Telecommunications Services
179	AEP	American Electric Power	Utilities
180	CMS	CMS Energy	Utilities
181	CNP	CenterPoint Energy	Utilities
182	D	Dominion Resources	Utilities
183	DTE	DTE Energy Co.	Utilities
184	ED	Consolidated Edison	Utilities
185	EIX	Edison Int'l	Utilities
186	EQT	EQT Corporation	Utilities
187	ETR	Entergy Corp.	Utilities
188	EXC	Exelon Corp.	Utilities
189	NEE	NextEra Energy Resources	Utilities
190	NI	NiSource Inc.	Utilities
191	PNW	Pinnacle West Capital	Utilities
192	SO	Southern Co.	Utilities
193	WEC	Wisconsin Energy Corporation	Utilities
194	XEL	Xcel Energy Inc	Utilities

Table S2. List of all stocks of Japan market (Nikkei 225) considered for the analysis. The first column has the serial number, the second column has the abbreviation, the third column has the full name of the stock, and the fourth column specifies the sector as given in the Nikkei 225.

S. No.	Code	Company Name	Sector
1	S-8801	MITSUI FUDOSAN CO., LTD.	Capital Goods
2	S-8802	MITSUBISHI ESTATE CO., LTD.	Capital Goods
3	S-8804	TOKYO TATEMONO CO., LTD.	Capital Goods
4	S-8830	SUMITOMO REALTY & DEVELOPMENT CO., LTD.	Capital Goods
5	S-7003	MITSUI ENG. & SHIPBUILD. CO., LTD.	Capital Goods
6	S-7012	KAWASAKI HEAVY IND., LTD.	Capital Goods
7	S-9202	ANA HOLDINGS INC.	Capital Goods
8	S-1801	TAISEI CORP.	Capital Goods
9	S-1802	OBAYASHI CORP.	Capital Goods
10	S-1803	SHIMIZU CORP.	Capital Goods
11	S-1808	HASEKO CORP.	Capital Goods
12	S-1812	KAJIMA CORP.	Capital Goods
13	S-1925	DAIWA HOUSE IND. CO., LTD.	Capital Goods
14	S-1928	SEKISUI HOUSE, LTD.	Capital Goods
15	S-1963	JGC CORP.	Capital Goods
16	S-5631	THE JAPAN STEEL WORKS, LTD.	Capital Goods
17	S-6103	OKUMA CORP.	Capital Goods
18	S-6113	AMADA HOLDINGS CO., LTD.	Capital Goods
19	S-6301	KOMATSU LTD.	Capital Goods
20	S-6302	SUMITOMO HEAVY IND., LTD.	Capital Goods
21	S-6305	HITACHI CONST. MACH. CO., LTD.	Capital Goods
22	S-6326	KUBOTA CORP.	Capital Goods
23	S-6361	EBARA CORP.	Capital Goods
24	S-6366	CHIYODA CORP.	Capital Goods
25	S-6367	DAIKIN INDUSTRIES, LTD.	Capital Goods
26	S-6471	NSK LTD.	Capital Goods
27	S-6472	NTN CORP.	Capital Goods
28	S-6473	JTEKT CORP.	Capital Goods
29	S-7004	HITACHI ZOSEN CORP.	Capital Goods
30	S-7011	MITSUBISHI HEAVY IND., LTD.	Capital Goods
31	S-7013	IHI CORP.	Capital Goods
32	S-7911	TOPPAN PRINTING CO., LTD.	Capital Goods
33	S-7912	DAI NIPPON PRINTING CO., LTD.	Capital Goods
34	S-7951	YAMAHA CORP.	Capital Goods
35	S-1332	NIPPON SUISAN KAISHA, LTD.	Consumer Goods
36	S-2002	NISSHIN SEIFUN GROUP INC.	Consumer Goods

37	S-2282	NH FOODS LTD.	Consumer Goods
38	S-2501	SAPPORO HOLDINGS LTD.	Consumer Goods
39	S-2502	ASAHI GROUP HOLDINGS, LTD.	Consumer Goods
40	S-2503	KIRIN HOLDINGS CO., LTD.	Consumer Goods
41	S-2531	TAKARA HOLDINGS INC.	Consumer Goods
42	S-2801	KIKKOMAN CORP.	Consumer Goods
43	S-2802	AJINOMOTO CO., INC.	Consumer Goods
44	S-2871	NICHIREI CORP.	Consumer Goods
45	S-8233	TAKASHIMAYA CO., LTD.	Consumer Goods
46	S-8252	MARUI GROUP CO., LTD.	Consumer Goods
47	S-8267	AEON CO., LTD.	Consumer Goods
48	S-9602	TOHO CO., LTD	Consumer Goods
49	S-9681	TOKYO DOME CORP.	Consumer Goods
50	S-9735	SECOM CO., LTD.	Consumer Goods
51	S-8331	THE CHIBA BANK, LTD.	Finance
52	S-8355	THE SHIZUOKA BANK, LTD.	Finance
53	S-8253	CREDIT SAISON CO., LTD.	Finance
54	S-8601	DAIWA SECURITIES GROUP INC.	Finance
55	S-8604	NOMURA HOLDINGS, INC.	Finance
56	S-3405	KURARAY CO., LTD.	Materials
57	S-3407	ASAHI KASEI CORP.	Materials
58	S-4004	SHOWA DENKO K.K.	Materials
59	S-4005	SUMITOMO CHEMICAL CO., LTD.	Materials
60	S-4021	NISSAN CHEMICAL IND., LTD.	Materials
61	S-4042	TOSOH CORP.	Materials
62	S-4043	TOKUYAMA CORP.	Materials
63	S-4061	DENKA CO., LTD.	Materials
64	S-4063	SHIN-ETSU CHEMICAL CO., LTD.	Materials
65	S-4183	MITSUI CHEMICALS, INC.	Materials
66	S-4208	UBE INDUSTRIES, LTD.	Materials
67	S-4272	NIPPON KAYAKU CO., LTD.	Materials
68	S-4452	KAO CORP.	Materials
69	S-4901	FUJIFILM HOLDINGS CORP.	Materials
70	S-4911	SHISEIDO CO., LTD.	Materials
71	S-6988	NITTO DENKO CORP.	Materials
72	S-5002	SHOWA SHELL SEKIYU K.K.	Materials
73	S-5201	ASAHI GLASS CO., LTD.	Materials
74	S-5202	NIPPON SHEET GLASS CO., LTD.	Materials
75	S-5214	NIPPON ELECTRIC GLASS CO., LTD.	Materials
76	S-5232	SUMITOMO OSAKA CEMENT CO., LTD.	Materials

77	S-5233	TAIHEIYO CEMENT CORP.	Materials
78	S-5301	TOKAI CARBON CO., LTD.	Materials
79	S-5332	TOTO LTD.	Materials
80	S-5333	NGK INSULATORS, LTD.	Materials
81	S-5706	MITSUI MINING & SMELTING CO.	Materials
82	S-5707	TOHO ZINC CO., LTD.	Materials
83	S-5711	MITSUBISHI MATERIALS CORP.	Materials
84	S-5713	SUMITOMO METAL MINING CO., LTD.	Materials
85	S-5714	DOWA HOLDINGS CO., LTD.	Materials
86	S-5715	FURUKAWA CO., LTD.	Materials
87	S-5801	FURUKAWA ELECTRIC CO., LTD.	Materials
88	S-5802	SUMITOMO ELECTRIC IND., LTD.	Materials
89	S-5803	FUJIKURA LTD.	Materials
90	S-5901	TOYO SEIKAN GROUP HOLDINGS, LTD.	Materials
91	S-3865	HOKUETSU KISHU PAPER CO., LTD.	Materials
92	S-3861	OJI HOLDINGS CORP.	Materials
93	S-5101	THE YOKOHAMA RUBBER CO., LTD.	Materials
94	S-5108	BRIDGESTONE CORP.	Materials
95	S-5401	NIPPON STEEL & SUMITOMO METAL CORP.	Materials
96	S-5406	KOBE STEEL, LTD.	Materials
97	S-5541	PACIFIC METALS CO., LTD.	Materials
98	S-3101	TOYOBO CO., LTD.	Materials
99	S-3103	UNITIKA, LTD.	Materials
100	S-3401	TEIJIN LTD.	Materials
101	S-3402	TORAY INDUSTRIES, INC.	Materials
102	S-8001	ITOCHU CORP.	Materials
103	S-8002	MARUBENI CORP.	Materials
104	S-8015	TOYOTA TSUSHO CORP.	Materials
105	S-8031	MITSUI & CO., LTD.	Materials
106	S-8053	SUMITOMO CORP.	Materials
107	S-8058	MITSUBISHI CORP.	Materials
108	S-4151	KYOWA HAKKO KIRIN CO., LTD.	Pharmaceuticals
109	S-4503	ASTELLAS PHARMA INC.	Pharmaceuticals
110	S-4506	SUMITOMO DAINIPPON PHARMA CO., LTD.	Pharmaceuticals
111	S-4507	SHIONOGI & CO., LTD.	Pharmaceuticals
112	S-4519	CHUGAI PHARMACEUTICAL CO., LTD.	Pharmaceuticals
113	S-4523	EISAI CO., LTD.	Pharmaceuticals
114	S-7201	NISSAN MOTOR CO., LTD.	Technology
115	S-7202	ISUZU MOTORS LTD.	Technology
116	S-7205	HINO MOTORS, LTD.	Technology
			0,00,00,00,00,00,00,00,00,00,00,00,00,0

111 S 7267 HONDA MOTOR CO., LTD. Technology 112 S-727 SUBARU CORP. Technology 120 S-727 YAMAHA MOTOR CO., LTD. Technology 121 S-727 SUBARU CORP. Technology 122 S-479 MINEBEA MITSUMI INC. Technology 123 S-6501 HITACHI, LTD. Technology 124 S-6502 TOSHIBA CORP. Technology 125 S-6503 MITSUBISHI ELECTRIC CORP. Technology 126 S-6504 FUJI ELECTRIC CO., LTD. Technology 127 S-6506 MEIDENSHA CORP. Technology 128 S-6608 MEIDENSHA CORP. Technology 129 S-6701 NEC CORP. Technology 130 S-6752 PANASONIC CORP. Technology 131 S-6752 SONY CORP. Technology 132 S-6752 ANSONIC CORP. Technology 133 S-6752 ADKOGAWA ELECTRIC CO., LTD. Technology 134 S-6752 ADKOGAWA ELECTRIC CORP. Technology <	117	S-7261	MAZDA MOTOR CORP.	Technology
119 S-7270 SUBARU CORP. Technology 120 S-7272 YAMAHA MOTOR CO., LTD. Technology 121 S-3105 NISSHINBO HOLDINGS INC. Technology 122 S-6479 MINEBEA MITSUMI INC. Technology 123 S-6501 HITACHI, LTD. Technology 124 S-6502 TOSHIBA CORP. Technology 125 S-6503 MITSUBISHI ELECTRIC CORP. Technology 126 S-6504 FUJI ELECTRIC CORP. Technology 127 S-6506 YASKAWA ELECTRIC CORP. Technology 128 S-6508 MEIDENSHA CORP. Technology 128 S-6700 NEC CORP. Technology 130 S-6702 FUJITSU LTD. Technology 131 S-6762 TOK CORP. Technology 132 S-6758 SONY CORP. Technology 133 S-6762 TDK CORP. Technology 134 S-6702 ALPS ELECTRIC CORP. Technology 135 S-6770 ALPS ELECTRIC CORP. Technology 136				
120 S.7272 YAMAHA MOTOR CO., LTD. Technology 121 S.3105 NISSHINBO HOLDINGS INC. Technology 122 S.6479 MINEBEA MITSUMI INC. Technology 123 S.6501 HITACHI, LTD. Technology 124 S.6502 TOSHIBA CORP. Technology 125 S.6503 MITSUBISHI ELECTRIC CORP. Technology 126 S.6504 FUJI ELECTRIC CO., LTD. Technology 127 S.6506 YASKAWA ELECTRIC CORP. Technology 128 S.66708 MEIDENSHA CORP. Technology 129 S.6701 NEC CORP. Technology 130 S.6702 FUJITSU LTD. Technology 131 S.6703 OKI ELECTRIC IND. CO., LTD. Technology 132 S.6752 PANASONIC CORP. Technology 133 S.6763 SONY CORP. Technology 134 S.67672 TDK CORP. Technology 135 S.6770 ALPS ELECTRIC CO., LTD. Technology 136 S.6952 CASIO COMPUTER CO., LTD. Technology			· ·	
121S-3105NISSHINBO HOLDINGS INC.Technology122S-6479MINEBEA MITSUMI INC.Technology123S-6501HITACHI, LTD.Technology124S-6502TOSHIBA CORP.Technology125S-6503MITSUBISHI ELECTRIC CORP.Technology126S-6504FUJI ELECTRIC CO., LTD.Technology127S-6506YASKAWA ELECTRIC CORP.Technology128S-6507MEDENSHA CORP.Technology129S-6701NEC CORP.Technology130S-6702FUJITSU LTD.Technology131S-6752PANASONIC CORP.Technology132S-6752PANASONIC CORP.Technology133S-6752SONY CORP.Technology134S-6762TDK CORP.Technology135S-6770ALPS ELECTRIC CO., LTD.Technology136S-6773PIONEER CORP.Technology137S-6841YOKOGAWA ELECTRIC CORP.Technology138S-6902DENSO CORP.Technology140S-6974KYOCERA CORP.Technology141S-6975RAICO CORP.Technology142S-6976TAIVO YUDEN CO., LTD.Technology143S-7752RICOH CO., LTD.Technology144S-6976TAIVOY VUDEN CO., LTD.Technology145S-4543TERUNO CORP.Technology146S-4973OLYMPUS CORP.Technology147S-773NIKO				
122 S-6479 MINEBEA MITSUMI INC. Technology 123 S-6501 HITACHI, LTD. Technology 124 S-6502 TOSHIBA CORP. Technology 125 S-6503 MITSUBISHI ELECTRIC CORP. Technology 126 S-6504 FUJI ELECTRIC CO., LTD. Technology 127 S-6506 YASKAWA ELECTRIC CORP. Technology 128 S-6506 MEIDENSHA CORP. Technology 129 S-6701 NEC CORP. Technology 130 S-6702 FUJITSU LTD. Technology 131 S-6752 PANASONIC CORP. Technology 132 S-6752 PANASONIC CORP. Technology 133 S-6762 TDK CORP. Technology 134 S-6762 TDK CORP. Technology 135 S-6770 ALPS ELECTRIC CO., LTD. Technology 136 S-6772 PIONEER CORP. Technology 137 S-6841 YOKOGAWA ELECTRIC CORP. Technology 138 S-6902 DENSO CORP. Technology 149				
123S-6501HITACHI, LTD.Technology124S-6502TOSHIBA CORP.Technology125S-6503MITSUBISHI ELECTRIC CORP.Technology126S-6504FUJI ELECTRIC CO., LTD.Technology127S-6506YASKAWA ELECTRIC CORP.Technology128S-6508MEDENSHA CORP.Technology129S-6701NEC CORP.Technology130S-6702FUJITSU LTD.Technology131S-6703OKI ELECTRIC IND. CO., LTD.Technology132S-6752PANASONIC CORP.Technology133S-6758SONY CORP.Technology134S-6770ALPS ELECTRIC CO., LTD.Technology135S-6773PIONEER CORP.Technology136S-6773PIONEER CORP.Technology137S-6841YOKOGAWA ELECTRIC CORP.Technology138S-6902DENSO CORP.Technology139S-6976CASIO COMPUTER CO., LTD.Technology140S-6976TAIVO CORP.Technology141S-6976TAIYO YUDEN CO., LTD.Technology142S-976TAIYO YUDEN CO., LTD.Technology144S-8035TOKYO CORP.Technology145S-433TERUMO CORP.Technology146S-9731NIKON CORP.Technology147S-7731NIKON CORP.Technology148S-7733OLYMPUS CORP.Technology149S-7730TECN				
124S-6502TOSHIBA CORP.Technology125S-6503MITSUBISHI ELECTRIC CORP.Technology126S-6504FUJI ELECTRIC CO., LTD.Technology127S-6506YASKAWA ELECTRIC CORP.Technology128S-6707NEIC CORP.Technology129S-6701NEC CORP.Technology130S-6702FUJITSU LTD.Technology131S-6703OKI ELECTRIC IND. CO., LTD.Technology132S-6752PANASONIC CORP.Technology133S-6752PANASONIC CORP.Technology134S-6762TDK CORP.Technology135S-6770ALPS ELECTRIC CO., LTD.Technology136S-6773PIONEER CORP.Technology137S-6841YOKOGAWA ELECTRIC CORP.Technology138S-6902DENSO CORP.Technology139S-6952CASIO COMPUTER CO., LTD.Technology140S-6954FANUC CORP.Technology141S-6976TAIYO YUDEN CO., LTD.Technology142S-6976TAIYO YUDEN CO., LTD.Technology143S-7732RICOH CO., LTD.Technology144S-8035TOKYO ELECTRION LTD.Technology145S-4543TERUMO CORP.Technology146S-4902KONICA MINOLTA, INC.Technology147S-7731NIKON CORP.Technology148S-7733OLYMPUS CORP.Technology149				
125S-6503MITSUBISHI ELECTRIC CORP.Technology126S-6504FUJI ELECTRIC CO., LTD.Technology127S-6506YASKAWA ELECTRIC CORP.Technology128S-6508MEIDENSHA CORP.Technology129S-6701NEC CORP.Technology130S-6702FUJITSU LTD.Technology131S-6752PANASONIC CORP.Technology132S-6752PANASONIC CORP.Technology133S-6752PANASONIC CORP.Technology134S-6762TDK CORP.Technology135S-6770ALPS ELECTRIC CO., LTD.Technology136S-6703PIONEER CORP.Technology137S-6841YOKOGAWA ELECTRIC CORP.Technology138S-6092DENSO CORP.Technology139S-6952CASIO COMPUTER CO., LTD.Technology140S-6954FANUC CORP.Technology141S-6976TAIYO YUDEN CO., LTD.Technology142S-6976TAIYO YUDEN CO., LTD.Technology143S-7752RICOH CO., LTD.Technology144S-7752RICOH CORP.Technology145S-4543TERUMO CORP.Technology146S-4902KONICA MINOLTA, INC.Technology147S-7731NIKON CORP.Technology148S-7733OLYMPUS CORP.Technology149S-7762CITIZEN WATCH CO., LTD.Technology149S-7520			· · · · · · · · · · · · · · · · · · ·	
126S-6504FUJI ELECTRIC CO., LTD.Technology127S-6506YASKAWA ELECTRIC CORP.Technology128S-6508MEIDENSHA CORP.Technology129S-6701NEC CORP.Technology130S-6702FUJITSU LTD.Technology131S-6703OKI ELECTRIC IND. CO., LTD.Technology132S-6752PANASONIC CORP.Technology133S-6752SONY CORP.Technology134S-6762TDK CORP.Technology135S-6770ALPS ELECTRIC CO., LTD.Technology136S-6773PIONEER CORP.Technology137S-6841YOKOGAWA ELECTRIC CORP.Technology138S-6902DENSO CORP.Technology139S-6952CASIO COMPUTER CO., LTD.Technology140S-6954FANUC CORP.Technology141S-6971KYOCERA CORP.Technology142S-6975RICOH CO., LTD.Technology143S-7752RICOH CO., LTD.Technology144S-8035TOKYO ELECTRION LTD.Technology144S-8035TOKYO ELECTRIC N LTD.Technology144S-8035TOKYO CORP.Technology145S-4543TERUMO CORP.Technology144S-8035TOKYO ELECTRIC POWER CO., INC.Transportation & Utilities145S-9501TOKYO ELECTRIC POWER COMPANYTransportation & Utilities146S-902KONICA MINOLTA, INC. <td></td> <td></td> <td></td> <td></td>				
127S-6506YASKAWA ELECTRIC CORP.Technology128S-6508MEIDENSHA CORP.Technology129S-6701NEC CORP.Technology130S-6702FUJITSU LTD.Technology131S-6703OKI ELECTRIC IND. CO., LTD.Technology132S-6752PANASONIC CORP.Technology133S-6752SONY CORP.Technology134S-6762TDK CORP.Technology135S-6770ALPS ELECTRIC CO., LTD.Technology136S-6773PIONEER CORP.Technology137S-6841YOKOGAWA ELECTRIC CORP.Technology138S-6902DENSO CORP.Technology139S-6552CASIO COMPUTER CO., LTD.Technology140S-6954FANUC CORP.Technology141S-6971KYOCERA CORP.Technology142S-6976TAIYO YUDEN CO., LTD.Technology143S-7752RICOH CO., LTD.Technology144S-8035TOKYO ELECTRION LTD.Technology145S-4543TERUMO CORP.Technology146S-4902KONICA MINOLTA, INC.Technology147S-7731NIKON CORP.Technology148S-7733OLYMPUS CORP.Technology149S-7762CITIZEN WATCH CO., LTD.Technology149S-7752TOKYO ELECTRIC POWER COMPANYTransportation & Utilities151S-9501TOKYO ELECTRIC POWER CO., INC.Transportati				0.
128S-6508MEIDENSHA CORP.Technology129S-6701NEC CORP.Technology130S-6702FUJITSU LTD.Technology131S-6703OKI ELECTRIC IND. CO., LTD.Technology132S-6752PANASONIC CORP.Technology133S-6758SONY CORP.Technology134S-6762TDK CORP.Technology135S-6770ALPS ELECTRIC CO., LTD.Technology136S-6773PIONEER CORP.Technology137S-6841YOKOGAWA ELECTRIC CORP.Technology138S-6952CASIO COMPUTER CO., LTD.Technology139S-6952CASIO COMPUTER CO., LTD.Technology141S-6971KYOCERA CORP.Technology142S-6976TAIYO YUDEN CO., LTD.Technology143S-7752RICOH CO., LTD.Technology144S-8035TOKYO ELECTRON LTD.Technology145S-4543TERUMO CORP.Technology146S-4902KONICA MINOLTA, INC.Technology147S-7731NIKON CORP.Technology148S-7733OLYMPUS CORP.Technology149S-762CITIZEN WATCH CO., LTD.Technology149S-763TOKYO ELECTRIC POWER COMPANYTransportation & Utilities150S-9501TOKYO GAS CO., LTD.Technology151S-9503THE KANSAI ELECTRIC POWER CO., INC.Transportation & Utilities153S-9531TOKY				<u> </u>
129S-6701NEC CORP.Technology130S-6702FUJITSU LTD.Technology131S-6703OKI ELECTRIC IND. CO., LTD.Technology132S-6752PANASONIC CORP.Technology133S-6758SONY CORP.Technology134S-6762TDK CORP.Technology135S-6770ALPS ELECTRIC CO., LTD.Technology136S-6773PIONEER CORP.Technology137S-6841YOKOGAWA ELECTRIC CORP.Technology138S-6952CASIO COMPUTER CO., LTD.Technology139S-6952CASIO COMPUTER CO., LTD.Technology141S-6971KYOCERA CORP.Technology142S-6976TAIVO YUDEN CO., LTD.Technology143S-7752RICOH CO., LTD.Technology144S-8035TOKYO ELECTRON LTD.Technology145S-4543TERUMO CORP.Technology146S-4902KONICA MINOLTA, INC.Technology147S-7731NIKON CORP.Technology148S-7733OLYMPUS CORP.Technology149S-7762CITIZEN WATCH CO., LTD.Technology150S-9501TOKYO ELECTRIC POWER COMPANYTransportation & Utilities151S-9503THE KANSAI ELECTRIC POWER CO., INC.Transportation & Utilities153S-9531TOKYO GAS CO., LTD.Transportation & Utilities154S-9532OSAKA GAS CO., LTD.Transportation & Utilities<				
130S-6702FUJITSU LTD.Technology131S-6703OKI ELECTRIC IND. CO., LTD.Technology132S-6752PANASONIC CORP.Technology133S-6758SONY CORP.Technology134S-6762TDK CORP.Technology135S-6770ALPS ELECTRIC CO., LTD.Technology136S-6773PIONEER CORP.Technology137S-6841YOKOGAWA ELECTRIC CORP.Technology138S-6902DENSO CORP.Technology139S-6952CASIO COMPUTER CO., LTD.Technology140S-6954FANUC CORP.Technology141S-6971KYOCERA CORP.Technology142S-6976TAIYO YUDEN CO., LTD.Technology143S-7752RICOH CO., LTD.Technology144S-8035TOKYO ELECTRON LTD.Technology145S-4543TERUMO CORP.Technology146S-4902KONICA MINOLTA, INC.Technology147S-7732NIKON CORP.Technology148S-7733OLYMPUS CORP.Technology149S-7762CITIZEN WATCH CO., LTD.Technology150S-9501TOKYO ELECTRIC POWER COMPANYTransportation & Utilities151S-9503THE KANSAI ELECTRIC POWER CO., INC.Transportation & Utilities152S-9503THE KANSAI ELECTRIC POWER CO., INC.Transportation & Utilities153S-9531TOKYO GAS CO., LTD.Transportation & Utilities<				
131S-6703OKI ELECTRIC IND. CO., LTD.Technology132S-6752PANASONIC CORP.Technology133S-6758SONY CORP.Technology134S-6762TDK CORP.Technology135S-6770ALPS ELECTRIC CO., LTD.Technology136S-6773PIONEER CORP.Technology137S-6841YOKOGAWA ELECTRIC CORP.Technology138S-6902DENSO CORP.Technology139S-6952CASIO COMPUTER CO., LTD.Technology140S-6954FANUC CORP.Technology141S-6976TAIYO YUDEN CO., LTD.Technology142S-6976TAIYO YUDEN CO., LTD.Technology143S-7752RICOH CO., LTD.Technology144S-8035TOKYO ELECTRON LTD.Technology145S-4543TERUMO CORP.Technology146S-4902KONICA MINOLTA, INC.Technology147S-7752CITIZEN WATCH CO., LTD.Technology148S-7733OLYMPUS CORP.Technology149S-7762CITIZEN WATCH CO., LTD.Technology150S-9501TOKYO ELECTRIC POWER COMPANYTransportation & Utilities151S-9502CHUBU ELECTRIC POWER CO., INC.Transportation & Utilities152S-9503THE KANSAI ELECTRIC POWER CO., INC.Transportation & Utilities153S-9514TOKYO GAS CO., LTD.Transportation & Utilities154S-9532OSAKA GAS CO., LTD. <td>130</td> <td></td> <td></td> <td></td>	130			
132S-6752PANASONIC CORP.Technology133S-6758SONY CORP.Technology134S-6762TDK CORP.Technology135S-6760ALPS ELECTRIC CO., LTD.Technology136S-6773PIONEER CORP.Technology137S-6841YOKOGAWA ELECTRIC CORP.Technology138S-6902DENSO CORP.Technology139S-6952CASIO COMPUTER CO., LTD.Technology140S-6954FANUC CORP.Technology141S-6971KYOCERA CORP.Technology142S-6976TAIYO YUDEN CO., LTD.Technology143S-7752RICOH CO., LTD.Technology144S-8035TOKYO ELECTRON LTD.Technology145S-4543TERUMO CORP.Technology146S-4902KONICA MINOLTA, INC.Technology147S-7731NIKON CORP.Technology148S-7733OLYMPUS CORP.Technology149S-7762CITIZEN WATCH CO., LTD.Technology149S-7762CITIZEN WATCH CO., LTD.Technology150S-9501TOKYO ELECTRIC POWER COMPANYTransportation & Utilities151S-9503THE KANSAI ELECTRIC POWER CO., INC.Transportation & Utilities153S-9531TOKYO GAS CO., LTD.Transportation & Utilities154S-9532OSAKA GAS CO., LTD.Transportation & Utilities155S-9062NIPPON EXPRESS CO., LTD.Transportation & Utiliti			OKI ELECTRIC IND. CO., LTD.	
133S-6758SONY CORP.Technology134S-6762TDK CORP.Technology135S-6770ALPS ELECTRIC CO., LTD.Technology136S-6773PIONEER CORP.Technology137S-6841YOKOGAWA ELECTRIC CORP.Technology138S-6902DENSO CORP.Technology139S-6952CASIO COMPUTER CO., LTD.Technology140S-6954FANUC CORP.Technology141S-6971KYOCERA CORP.Technology142S-6966TAIYO YUDEN CO., LTD.Technology143S-7752RICOH CO., LTD.Technology144S-8035TOKYO ELECTRON LTD.Technology145S-4543TERUMO CORP.Technology146S-4902KONICA MINOLTA, INC.Technology147S-7731NIKON CORP.Technology148S-7733OLYMPUS CORP.Technology149S-7762CITIZEN WATCH CO., LTD.Technology150S-9501TOKYO ELECTRIC POWER COMPANYTransportation & Utilities151S-9502CHUBU ELECTRIC POWER COMPANYTransportation & Utilities153S-9531TOKYO GAS CO., LTD.Transportation & Utilities154S-9532OSAKA GAS CO., LTD.Transportation & Utilities155S-9062NIPPON EXPRESS CO., LTD.Transportation & Utilities	132	S-6752	· · · · · · · · · · · · · · · · · · ·	Technology
134S-6762TDK CORP.Technology135S-6770ALPS ELECTRIC CO., LTD.Technology136S-6773PIONEER CORP.Technology137S-6841YOKOGAWA ELECTRIC CORP.Technology138S-6902DENSO CORP.Technology139S-6952CASIO COMPUTER CO., LTD.Technology140S-6954FANUC CORP.Technology141S-6971KYOCERA CORP.Technology142S-6976TAIYO YUDEN CO., LTD.Technology143S-7752RICOH CO., LTD.Technology144S-8035TOKYO ELECTRON LTD.Technology145S-4543TERUMO CORP.Technology146S-4902KONICA MINOLTA, INC.Technology147S-7731NIKON CORP.Technology148S-7733OLYMPUS CORP.Technology149S-7762CITIZEN WATCH CO., LTD.Technology149S-7762CHUBU ELECTRIC POWER COMPANYTransportation & Utilities151S-9503THE KANSAI ELECTRIC POWER CO., INC.Transportation & Utilities152S-9503THE KANSAI ELECTRIC POWER CO., INC.Transportation & Utilities153S-9531TOKYO GAS CO., LTD.Transportation & Utilities154S-9532OSAKA GAS CO., LTD.Transportation & Utilities155S-9062NIPPON EXPRESS CO., LTD.Transportation & Utilities	133	S-6758	SONY CORP.	
136S-6773PIONEER CORP.Technology137S-6841YOKOGAWA ELECTRIC CORP.Technology138S-6902DENSO CORP.Technology139S-6952CASIO COMPUTER CO., LTD.Technology140S-6954FANUC CORP.Technology141S-6971KYOCERA CORP.Technology142S-6976TAIYO YUDEN CO., LTD.Technology143S-7752RICOH CO., LTD.Technology144S-8035TOKYO ELECTRON LTD.Technology145S-4543TERUMO CORP.Technology146S-4902KONICA MINOLTA, INC.Technology148S-7731NIKON CORP.Technology149S-7762CITIZEN WATCH CO., LTD.Technology149S-7762CITIZEN WATCH CO., LTD.Technology150S-9501TOKYO ELECTRIC POWER COMPANYTransportation & Utilities151S-9502CHUBU ELECTRIC POWER CO., INC.Transportation & Utilities153S-9531TOKYO GAS CO., LTD.Transportation & Utilities154S-9532OSAKA GAS CO., LTD.Transportation & Utilities155S-9062NIPPON EXPRESS CO., LTD.Transportation & Utilities	134	S-6762	TDK CORP.	
137S-6841YOKOGAWA ELECTRIC CORP.Technology138S-6902DENSO CORP.Technology139S-6952CASIO COMPUTER CO., LTD.Technology140S-6954FANUC CORP.Technology141S-6971KYOCERA CORP.Technology142S-6966TAIYO YUDEN CO., LTD.Technology143S-7752RICOH CO., LTD.Technology144S-8035TOKYO ELECTRON LTD.Technology145S-4543TERUMO CORP.Technology146S-4902KONICA MINOLTA, INC.Technology148S-7731NIKON CORP.Technology149S-762CITIZEN WATCH CO., LTD.Technology149S-762CITIZEN WATCH CO., LTD.Technology150S-9501TOKYO ELECTRIC POWER COMPANYTransportation & Utilities151S-9503THE KANSAI ELECTRIC POWER CO., INC.Transportation & Utilities153S-9531TOKYO GAS CO., LTD.Transportation & Utilities154S-9502NIPPON EXPRESS CO., LTD.Transportation & Utilities	135	S-6770	ALPS ELECTRIC CO., LTD.	Technology
138S-6902DENSO CORP.Technology139S-6952CASIO COMPUTER CO., LTD.Technology140S-6954FANUC CORP.Technology141S-6974FANUC CORP.Technology142S-6976TAIYO YUDEN CO., LTD.Technology143S-7752RICOH CO., LTD.Technology144S-8035TOKYO ELECTRON LTD.Technology145S-4543TERUMO CORP.Technology146S-4902KONICA MINOLTA, INC.Technology147S-7731NIKON CORP.Technology148S-7733OLYMPUS CORP.Technology149S-7762CITIZEN WATCH CO., LTD.Technology150S-9501TOKYO ELECTRIC POWER COMPANYTransportation & Utilities151S-9502CHUBU ELECTRIC POWER CO., INC.Transportation & Utilities152S-9503THE KANSAI ELECTRIC POWER CO., INC.Transportation & Utilities153S-9531TOKYO GAS CO., LTD.Transportation & Utilities154S-9522OSAKA GAS CO., LTD.Transportation & Utilities155S-9062NIPPON EXPRESS CO., LTD.Transportation & Utilities	136	S-6773	PIONEER CORP.	Technology
139S-6952CASIO COMPUTER CO., LTD.Technology140S-6954FANUC CORP.Technology141S-6971KYOCERA CORP.Technology142S-6976TAIYO YUDEN CO., LTD.Technology143S-7752RICOH CO., LTD.Technology144S-8035TOKYO ELECTRON LTD.Technology145S-4543TERUMO CORP.Technology146S-4902KONICA MINOLTA, INC.Technology147S-7731NIKON CORP.Technology148S-7733OLYMPUS CORP.Technology149S-7762CITIZEN WATCH CO., LTD.Technology150S-9501TOKYO ELECTRIC POWER COMPANYTransportation & Utilities151S-9502CHUBU ELECTRIC POWER CO., INC.Transportation & Utilities153S-9531TOKYO GAS CO., LTD.Transportation & Utilities154S-9532OSAKA GAS CO., LTD.Transportation & Utilities155S-9062NIPPON EXPRESS CO., LTD.Transportation & Utilities	137	S-6841	YOKOGAWA ELECTRIC CORP.	Technology
140S-6954FANUC CORP.Technology141S-6971KYOCERA CORP.Technology142S-6976TAIYO YUDEN CO., LTD.Technology143S-7752RICOH CO., LTD.Technology144S-8035TOKYO ELECTRON LTD.Technology145S-4543TERUMO CORP.Technology146S-4902KONICA MINOLTA, INC.Technology147S-7731NIKON CORP.Technology148S-7762CITIZEN WATCH CO., LTD.Technology149S-7762CITIZEN WATCH CO., LTD.Technology150S-9501TOKYO ELECTRIC POWER COMPANYTransportation & Utilities151S-9502CHUBU ELECTRIC POWER CO., INC.Transportation & Utilities152S-9531TOKYO GAS CO., LTD.Transportation & Utilities154S-9532OSAKA GAS CO., LTD.Transportation & Utilities155S-9062NIPPON EXPRESS CO., LTD.Transportation & Utilities	138	S-6902	DENSO CORP.	Technology
141S-6971KYOCERA CORP.Technology142S-6976TAIYO YUDEN CO., LTD.Technology143S-7752RICOH CO., LTD.Technology144S-8035TOKYO ELECTRON LTD.Technology145S-4543TERUMO CORP.Technology146S-4902KONICA MINOLTA, INC.Technology147S-7731NIKON CORP.Technology148S-7733OLYMPUS CORP.Technology149S-7762CITIZEN WATCH CO., LTD.Technology150S-9501TOKYO ELECTRIC POWER COMPANYTransportation & Utilities151S-9502CHUBU ELECTRIC POWER CO., INC.Transportation & Utilities153S-9531TOKYO GAS CO., LTD.Transportation & Utilities154S-9532OSAKA GAS CO., LTD.Transportation & Utilities155S-9062NIPPON EXPRESS CO., LTD.Transportation & Utilities	139	S-6952	CASIO COMPUTER CO., LTD.	Technology
142S-6976TAIYO YUDEN CO., LTD.Technology143S-7752RICOH CO., LTD.Technology144S-8035TOKYO ELECTRON LTD.Technology145S-4543TERUMO CORP.Technology146S-4902KONICA MINOLTA, INC.Technology147S-7731NIKON CORP.Technology148S-7733OLYMPUS CORP.Technology149S-7762CITIZEN WATCH CO., LTD.Technology150S-9501TOKYO ELECTRIC POWER COMPANYTransportation & Utilities151S-9502CHUBU ELECTRIC POWER CO., INC.Transportation & Utilities153S-9531TOKYO GAS CO., LTD.Transportation & Utilities154S-9532OSAKA GAS CO., LTD.Transportation & Utilities155S-9062NIPPON EXPRESS CO., LTD.Transportation & Utilities	140	S-6954	FANUC CORP.	Technology
143S-7752RICOH CO., LTD.Technology144S-8035TOKYO ELECTRON LTD.Technology145S-4543TERUMO CORP.Technology146S-4902KONICA MINOLTA, INC.Technology147S-7731NIKON CORP.Technology148S-7733OLYMPUS CORP.Technology149S-7762CITIZEN WATCH CO., LTD.Technology150S-9501TOKYO ELECTRIC POWER COMPANYTransportation & Utilities151S-9502CHUBU ELECTRIC POWER CO., INC.Transportation & Utilities153S-9531TOKYO GAS CO., LTD.Transportation & Utilities154S-9532OSAKA GAS CO., LTD.Transportation & Utilities155S-9062NIPPON EXPRESS CO., LTD.Transportation & Utilities	141	S-6971	KYOCERA CORP.	Technology
144S-8035TOKYO ELECTRON LTD.Technology145S-4543TERUMO CORP.Technology146S-4902KONICA MINOLTA, INC.Technology147S-7731NIKON CORP.Technology148S-7733OLYMPUS CORP.Technology149S-7762CITIZEN WATCH CO., LTD.Technology150S-9501TOKYO ELECTRIC POWER COMPANYTransportation & Utilities151S-9502CHUBU ELECTRIC POWER CO., INC.Transportation & Utilities152S-9503THE KANSAI ELECTRIC POWER CO., INC.Transportation & Utilities153S-9531TOKYO GAS CO., LTD.Transportation & Utilities154S-9532OSAKA GAS CO., LTD.Transportation & Utilities155S-9062NIPPON EXPRESS CO., LTD.Transportation & Utilities	142	S-6976	TAIYO YUDEN CO., LTD.	Technology
145S-4543TERUMO CORP.Technology146S-4902KONICA MINOLTA, INC.Technology147S-7731NIKON CORP.Technology148S-7733OLYMPUS CORP.Technology149S-7762CITIZEN WATCH CO., LTD.Technology150S-9501TOKYO ELECTRIC POWER COMPANYTransportation & Utilities151S-9502CHUBU ELECTRIC POWER CO., INC.Transportation & Utilities152S-9503THE KANSAI ELECTRIC POWER CO., INC.Transportation & Utilities153S-9531TOKYO GAS CO., LTD.Transportation & Utilities154S-9532OSAKA GAS CO., LTD.Transportation & Utilities155S-9062NIPPON EXPRESS CO., LTD.Transportation & Utilities	143	S-7752	RICOH CO., LTD.	Technology
146S-4902KONICA MINOLTA, INC.Technology147S-7731NIKON CORP.Technology148S-7733OLYMPUS CORP.Technology149S-7762CITIZEN WATCH CO., LTD.Technology150S-9501TOKYO ELECTRIC POWER COMPANYTransportation & Utilities151S-9502CHUBU ELECTRIC POWER CO., INC.Transportation & Utilities152S-9503THE KANSAI ELECTRIC POWER CO., INC.Transportation & Utilities153S-9531TOKYO GAS CO., LTD.Transportation & Utilities154S-9532OSAKA GAS CO., LTD.Transportation & Utilities155S-9062NIPPON EXPRESS CO., LTD.Transportation & Utilities	144	S-8035	TOKYO ELECTRON LTD.	Technology
147S-7731NIKON CORP.Technology148S-7733OLYMPUS CORP.Technology149S-7762CITIZEN WATCH CO., LTD.Technology150S-9501TOKYO ELECTRIC POWER COMPANYTransportation & Utilities151S-9502CHUBU ELECTRIC POWER CO., INC.Transportation & Utilities152S-9503THE KANSAI ELECTRIC POWER CO., INC.Transportation & Utilities153S-9531TOKYO GAS CO., LTD.Transportation & Utilities154S-9532OSAKA GAS CO., LTD.Transportation & Utilities155S-9062NIPPON EXPRESS CO., LTD.Transportation & Utilities	145	S-4543	TERUMO CORP.	Technology
148S-7733OLYMPUS CORP.Technology149S-7762CITIZEN WATCH CO., LTD.Technology150S-9501TOKYO ELECTRIC POWER COMPANYTransportation & Utilities151S-9502CHUBU ELECTRIC POWER CO., INC.Transportation & Utilities152S-9503THE KANSAI ELECTRIC POWER CO., INC.Transportation & Utilities153S-9531TOKYO GAS CO., LTD.Transportation & Utilities154S-9532OSAKA GAS CO., LTD.Transportation & Utilities155S-9062NIPPON EXPRESS CO., LTD.Transportation & Utilities	146	S-4902	KONICA MINOLTA, INC.	Technology
149S-7762CITIZEN WATCH CO., LTD.Technology150S-9501TOKYO ELECTRIC POWER COMPANYTransportation & Utilities151S-9502CHUBU ELECTRIC POWER CO., INC.Transportation & Utilities152S-9503THE KANSAI ELECTRIC POWER CO., INC.Transportation & Utilities153S-9531TOKYO GAS CO., LTD.Transportation & Utilities154S-9532OSAKA GAS CO., LTD.Transportation & Utilities155S-9062NIPPON EXPRESS CO., LTD.Transportation & Utilities	147	S-7731	NIKON CORP.	Technology
150S-9501TOKYO ELECTRIC POWER COMPANYTransportation & Utilities151S-9502CHUBU ELECTRIC POWER CO., INC.Transportation & Utilities152S-9503THE KANSAI ELECTRIC POWER CO., INC.Transportation & Utilities153S-9531TOKYO GAS CO., LTD.Transportation & Utilities154S-9532OSAKA GAS CO., LTD.Transportation & Utilities155S-9062NIPPON EXPRESS CO., LTD.Transportation & Utilities	148	S-7733	OLYMPUS CORP.	Technology
151S-9502CHUBU ELECTRIC POWER CO., INC.Transportation & Utilities152S-9503THE KANSAI ELECTRIC POWER CO., INC.Transportation & Utilities153S-9531TOKYO GAS CO., LTD.Transportation & Utilities154S-9532OSAKA GAS CO., LTD.Transportation & Utilities155S-9062NIPPON EXPRESS CO., LTD.Transportation & Utilities	149	S-7762	CITIZEN WATCH CO., LTD.	Technology
152S-9503THE KANSAI ELECTRIC POWER CO., INC.Transportation & Utilities153S-9531TOKYO GAS CO., LTD.Transportation & Utilities154S-9532OSAKA GAS CO., LTD.Transportation & Utilities155S-9062NIPPON EXPRESS CO., LTD.Transportation & Utilities	150	S-9501	TOKYO ELECTRIC POWER COMPANY	Transportation & Utilities
153S-9531TOKYO GAS CO., LTD.Transportation & Utilities154S-9532OSAKA GAS CO., LTD.Transportation & Utilities155S-9062NIPPON EXPRESS CO., LTD.Transportation & Utilities	151	S-9502	CHUBU ELECTRIC POWER CO., INC.	Transportation & Utilities
154S-9532OSAKA GAS CO., LTD.Transportation & Utilities155S-9062NIPPON EXPRESS CO., LTD.Transportation & Utilities	152	S-9503	THE KANSAI ELECTRIC POWER CO., INC.	Transportation & Utilities
155S-9062NIPPON EXPRESS CO., LTD.Transportation & Utilities	153	S-9531	TOKYO GAS CO., LTD.	Transportation & Utilities
	154	S-9532	OSAKA GAS CO., LTD.	Transportation & Utilities
156S-9064YAMATO HOLDINGS CO., LTD.Transportation & Utilities	155	S-9062	NIPPON EXPRESS CO., LTD.	Transportation & Utilities
	156	S-9064	YAMATO HOLDINGS CO., LTD.	Transportation & Utilities

Identifying long-term precursor

157	S-9101	NIPPON YUSEN K.K.	Transportation & Utilities
158	S-9104	MITSUI O.S.K.LINES, LTD.	Transportation & Utilities
159	S-9107	KAWASAKI KISEN KAISHA, LTD.	Transportation & Utilities
160	S-9001	TOBU RAILWAY CO., LTD.	Transportation & Utilities
161	S-9005	TOKYU CORP.	Transportation & Utilities
162	S-9007	ODAKYU ELECTRIC RAILWAY CO., LTD.	Transportation & Utilities
163	S-9008	KEIO CORP.	Transportation & Utilities
164	S-9009	KEISEI ELECTRIC RAILWAY CO., LTD.	Transportation & Utilities
165	S-9301	MITSUBISHI LOGISTICS CORP.	Transportation & Utilities