Characterising knotting properties of polymers in nanochannels

N R Beaton*1, J W Eng², K Ishihara³, K Shimokawa⁴, and C E Soteros²

¹School of Mathematics and Statistics, The University of Melbourne, Australia
²Department of Mathematics and Statistics, University of Saskatchewan, Saskatoon, Canada
³Faculty of Education, Yamaguchi University, Yamaguchi, Japan
⁴Department of Mathematics, Saitama University, Saitama, Japan

March 23, 2018

Abstract

Using a lattice model of polymers in a tube, we define one way to characterise different configurations of a given knot as either "local" or "non-local" and, for several ring polymer models, we provide both theoretical and numerical evidence that, at equilibrium, the non-local configurations are more likely than the local ones. These characterisations are based on a standard approach for measuring the "size" of a knot within a knotted polymer chain. The method involves associating knot-types to subarcs of the chain, and then identifying a knotted subarc with minimal arclength; this arclength is then the knot-size. If the resulting knot-size is small relative to the whole length of the chain, then the knot is considered to be localised or "local". If on the other hand the knot-size is comparable to the length of the chain, then the knot is considered to be "non-local".

Using this definition, we establish that all but exponentially few sufficiently long self-avoiding polygons (closed chains) in a tubular sublattice of the simple cubic lattice are "non-locally" knotted. This is shown to also hold for the case when the same polygons are subject to an external tensile force, as well as in the extreme case when they are as compact as possible (no empty lattice sites). We also provide numerical evidence for small tube sizes that at equilibrium non-local knotting is more likely than local knotting, regardless of the strength of the stretching or compressing force. We note however that because of the tube confinement, the occurrence of non-local knotting in walks (open chains) is significantly different than for polygons. The relevance of these results to recent experiments involving DNA knots in solid-state nanopores is also discussed.

1 Introduction

Motivated in part by experimental studies of DNA packing in viral capsids [2, 9] and DNA translocation through nanopores [6, 11, 16, 20], there has been much recent interest in understanding and characterising the entanglement complexity of confined polymers, and determining any dependencies on the extent or the mechanism of confinement. For knots in polymers, one measure of interest has been the average "size" of the knotted part of the polymer. With such a measurement, one can then characterise the knotting as "local" when the

^{*}Corresponding author, nrbeaton@unimelb.edu.au

size of the knotted part is small compared to the whole length of the polymer, or otherwise as "non-local". Based on polymer scaling theory and supporting numerical evidence, it is generally accepted that local knotting is dominant for unconfined polymers, as polymer length grows, while computer simulation studies of knotting in collapsed or spherically confined polymers suggest that non-local knotting dominates [10]. Recent simulation and experimental studies [11, 13, 16, 20] of an intermediate regime of confinement, where the polymer is confined to a channel, tube or pore, such that polymer growth or motion is tightly restricted in two spatial dimensions but unrestricted in the third, has indicated that local knotting dominates, unlike when all three spatial dimensions are restricted. Some differences between the entanglement complexity of open versus closed chains were also observed.

In this paper we explore this latter type of confinement further using lattice models of both closed (self-avoiding polygons) and open (self-avoiding walk) chains in tubular subsets of the simple cubic lattice. One major advantage of the lattice model approach is that we are able to prove results related to knot localisation for arbitrary tube dimensions and, for the case of small tube sizes, we are able to perform exact calculations related to this. We study an equilibrium model of polymers in a tube subject to a tensile force f and prove results about the limiting free energy and the likelihood of occurrence of different knotted patterns as a function of polymer length. Through this we provide both theoretical and numerical evidence that for a knotted ring polymer at equilibrium in a nanochannel or nanopore, a knot configuration such as that shown in Figure 1(a) is more likely than that shown in Figure 1(b), regardless of the strength of the force f and whether or not it is a compressing (f < 0) or a stretching (f > 0) force. Furthermore, knot configurations such as that in Figure 1(a) are on average tighter than those in Figure 1(b) and hence would be expected to translocate through a nanopore faster. We also establish for the lattice model that, as observed experimentally, the situation is quite different for open chains, with knot configurations like that of Figure 1(e) being rare (in fact exponentially rare) compared to that shown in Figure 1(f), because of the significant entropic disadvantage associated with the formation of a long bend.

To obtain and explain these results, it is necessary to first characterise the differences between the different knotted configurations in Figure 1. We do this here by using two different measures of knot size. For example, when one measures the size of the knotted part according to the size of the region in which the crossings are concentrated, then the configurations shown in both Figures 1(a) and 1(b) correspond to examples of "local" or "tight" knotting and this is consistent, for example, with a measure of how long it would take the knotted part to translocate through a nanopore. However, using another standard measure for determining knot-size, namely using the length of a smallest knotted subarc, leads to characterising Figure 1(a) as "non-local" knotting (a knotted subarc is drawn with a solid line in Figure 1(d)). Using this latter measure, our results indicate that non-local knotting is more likely than local knotting in a tube. This suggests that the likelihood of non-local knotting in other restricted spaces, like spheres, will be dependent on the definition chosen for knot-size.

The remainder of this paper is organised as follows. In Section 2 we present definitions of the models under consideration. In Section 3, definitions for two measures of knot size and our classification scheme for knotted patterns are given. After that, we present exact and numerical results about the models. Then we present the known theoretical results (outlines of proofs are given in the appendix (Section 7.2)) and the methods used. Finally in Section 6 we have a detailed discussion of the results and their relevance to other numerical

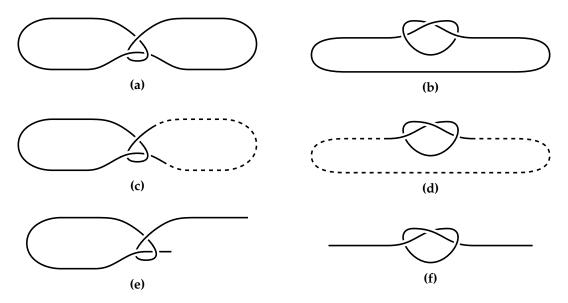


Figure 1: Illustrations of (a) a non-local trefoil and (b) a local trefoil, with knotted subarcs drawn with solid lines in (c) and (d); open chains with (e) a non-local trefoil component and (f) a local trefoil component.

and experimental studies.

2 The models

We will use a general model for polygons in lattice tubes subject to an external force which has been studied previously; the notation and definitions used here (unless stated otherwise) are as in [5].

For non-negative integers L, M, let $\mathbb{T}_{L,M} \equiv \mathbb{T} \subset \mathbb{Z}^3$ be the semi-infinite $L \times M$ tube on the cubic lattice defined by

$$\mathbb{T} = \{ (x, y, z) \in \mathbb{Z}^3 : x \ge 0, 0 \le y \le L, 0 \le z \le M \}.$$

Define $\mathcal{P}_{\mathbb{T}}$ to be the set of self-avoiding polygons in \mathbb{T} which occupy at least one vertex in the plane x = 0, and let $\mathcal{P}_{\mathbb{T},n}$ be the subset of $\mathcal{P}_{\mathbb{T}}$ comprising polygons with n edges (n even). Then let $p_{\mathbb{T},n} = |\mathcal{P}_{\mathbb{T},n}|$.

We define the $span\ s(\pi)$ of a polygon $\pi \in \mathcal{P}_{\mathbb{T}}$ to be the maximal x-coordinate reached by any of its vertices and we use $|\pi|$ to denote the number of edges in π . See Figure 2(a) for a polygon π that fits in a 2×1 tube with $s(\pi) = 6$ and $|\pi| = 36$. To model a force acting parallel to the x-axis, we associate a fugacity (Boltzmann weight) $e^{fs(\pi)}$ with each polygon π . Let $p_{\mathbb{T},n}(s)$ be the number of polygons in $\mathcal{P}_{\mathbb{T},n}$ with span s. Then the "fixed-edge" model partition function is given by

$$Z_{\mathbb{T},n}(f) = \sum_{|\pi|=n} e^{fs(\pi)} = \sum_{s} p_{\mathbb{T},n}(s)e^{fs}.$$

Thus $f\ll 0$ corresponds to the "compressed" regime while $f\gg 0$ corresponds to the "stretched" regime. For this model, the probability of a polygon $\pi\in\mathcal{P}_{\mathbb{T},n}$ is given by

$$\mathbb{P}_n^{(\mathrm{ed},f)}(\pi) = \frac{e^{fs(\pi)}}{Z_{\mathbb{T},n}(f)}.$$

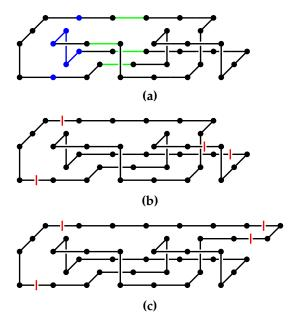


Figure 2: (a) A 36-edge polygon π that fits inside $\mathbb{T}_{L,M}$ with $L \geq 2$ and $M \geq 1$; the tube extends without bound to the right and the span $s(\pi) = 6$. Blue vertices and edges denote the hinge H_1 of π , and green edges denote the section S_3 of π . (b) The locations of the two pairs of vertical red lines indicate the locations of the two 2-sections in this polygon; in this example, the polygon can be decomposed into a start unknot pattern, a proper trefoil knot pattern, and an end unknot pattern. The proper knot pattern is classified as non-local in this case. (c) A local proper knot pattern in the same tube with span 7.

The (limiting) free energy per edge of polygons in \mathbb{T} is defined as

$$\mathcal{F}_{\mathbb{T}}(f) = \lim_{n \to \infty} \frac{1}{n} \log Z_{\mathbb{T},n}(f).$$

This is known [4] to exist for all f.

For f = 0, it has been proved that [18, 19]

$$\mathcal{F}_{\mathbb{T}}(0) = \lim_{n \to \infty} n^{-1} \log p_{\mathbb{T},n}$$

$$< \lim_{n \to \infty} n^{-1} \log c_{\mathbb{T},n}$$

$$< \lim_{n \to \infty} n^{-1} \log p_n = \lim_{n \to \infty} n^{-1} \log c_n \equiv \kappa \equiv \log \mu, \tag{1}$$

where c_n is the number of n-step self-avoiding walks (SAWs) in \mathbb{Z}^3 starting at the origin and κ is their connective constant, and $c_{\mathbb{T},n}$ is the number of these confined to \mathbb{T} .

A subset of self-avoiding polygons in \mathbb{T} are *Hamiltonian* polygons: those which occupy every vertex in a $s \times L \times M$ subtube of \mathbb{T} . These serve as an idealised model of tightly packed ring polymers, in addition to being a useful lower bound for general polygons in the f < 0 compressed regime. We define the number of Hamiltonian polygons, $p_{\mathbb{T},n}^H$, to be the number of n-edge polygons in $\mathcal{P}_{\mathbb{T},n}$ which have span s and occupy every vertex in an $s \times L \times M$ subtube of \mathbb{T} . We define W = (L+1)(M+1) (the number of vertices in an integer plane $x = i \geq 0$ of the tube) and will assume without loss of generality that $L \geq M$; note that $p_{\mathbb{T},n}^H = 0$ if n is not a multiple of W. The following limit has been proved to exist [5] (see also [7]):

$$\kappa_{\mathbb{T}}^{\mathrm{H}} \equiv \lim_{s \to \infty} \frac{1}{(s+1)W} \log p_{\mathbb{T},(s+1)W}^{\mathrm{H}}.$$

Furthermore, using this, $\mathcal{F}_{\mathbb{T}}(f)$, the free energy per edge, is bounded as follows:

$$\max\{f/2, (f/W) + \kappa_{\mathbb{T}}^{H}\} \le \mathcal{F}_{\mathbb{T}}(f) \le \max\{f/W, f/2\} + \mathcal{F}_{\mathbb{T}}(0), \tag{2}$$

with $\mathcal{F}_{\mathbb{T}}(f)$ asymptotic to the lower bound for $f \to \infty$ for any \mathbb{T} , and for $f \to -\infty$ for small tube sizes (this is conjectured to be true for any \mathbb{T}), see [5].

Here, we will also be interested in the dual model, called the "fixed-span" model, with partition function given by

 $Q_{\mathbb{T},s}(g) = \sum_{n} p_{\mathbb{T},n}(s)e^{gn}.$

For this partition function, when $g\gg 0$ densely packed (in terms of number of edges per span) polygons dominate the partition function, while when $g\ll 0$ polygons with very few edges per span dominate. For this model, the probability associated with a span s polygon π is given by

$$\mathbb{P}_{s}^{(\mathrm{sp},g)}(\pi) = \frac{e^{g|\pi|}}{Q_{\mathbb{T},s}(g)}$$

and the associated (limiting) free energy per span exists [5] (see also [3]):

$$\mathcal{G}_{\mathbb{T}}(g) = \lim_{s \to \infty} \frac{1}{s} \log Q_{\mathbb{T},s}(g).$$

Both models correspond to special cases of the grand canonical partition function

$$G_{\mathbb{T}}(f,g) = \sum_{s} \sum_{n} p_{\mathbb{T},n}(s) e^{gn+fs}$$

and can be studied using transfer matrix methods [3].

Hamiltonian polygons can also be studied using transfer matrices [5, 7] and we will also be interested in the fixed-span model where polygons are restricted to being Hamiltonian and the probability associated with a span s Hamiltonian polygon π is given by

$$\mathbb{P}_s^{(\mathrm{H})}(\pi) = \frac{1}{p_{\mathbb{T},(s+1)W}^{\mathrm{H}}}.$$

3 Characterising local knotting and classifying knotted patterns

Given a polygon of prime knot-type K, one standard approach for measuring the "size" of the knotted part in the polygon is to find a minimal length sub-walk of the polygon which has knot type K, and then define the size of the knot to be the length of this sub-walk. This of course requires a method for assigning a knot-type to an open chain; there are various ways to do so (see [10, 14] for reviews). If K is composite, then one can use a similar approach for each of the components. We refer to this measurement of knot-size as *arclength knot-size*.

Motivated by the arclength knot-size definition, in this section we introduce an approach for classifying the knotted parts of polygons in T as either "local" or "non-local". We will also introduce another measure for knot-size which is particularly suited to polygons in narrow tubes. References will be made to Figure 2 for illustration.

Let π be a polygon in $\mathbb T$ with span s. Thus π is embedded in $\mathbb T$ between the planes x=0 and x=s. For half-integers $k \in \mathbb Z + \frac{1}{2}$ with 0 < k < s, we say that π has a 2-section at x=k if the plane x=k intersects π at exactly two points. (Equivalently, π has exactly two edges in

the *x*-direction between $x = k - \frac{1}{2}$ and $x = k + \frac{1}{2}$.) See Figure 2(b) where k = 1/2 or k = 11/2. If π has m 2-sections, let $t(\pi) = (t_1, \ldots, t_m)$ be the (ordered) set of *x*-values at which they occur. Clearly $m \le s$; if m = 0 then $t(\pi)$ is empty.

The 2-sections of a polygon π in \mathbb{T} naturally partition it into a sequence of "segments". Moreover, if π has prime knot-type, then typically the segment of π which contains the "knotted part" will lie between two successive 2-sections. See for examples Figures 2(b) and 2(c) for polygons with trefoil knot-type. It is this idea which will allow us to locate, measure and classify knot components within polygons in \mathbb{T} .

Take π in \mathbb{T} with $m \geq 2$. The 2-sections of π partition it into a sequence of segments that we call *connect-sum patterns* (*cs-patterns* for short). Then for any $1 \leq i < m$, the segment of π between $x = t_i$ and $x = t_{i+1}$ is called a *proper* cs-pattern of π . If $m \geq 1$ then the segment of π between x = 0 and $x = t_1$ is called the *start* cs-pattern of π ; likewise, the segment of π between $x = t_m$ and $x = s(\pi)$ is called the *end* cs-pattern of π . See Figures 2(b) and 2(c) for examples with m = 2. Note that proper, start and end cs-patterns are examples of, respectively, proper, left-most and right-most patterns as defined in [5]. Here we define the *span* of a (resp. start, end) cs-pattern to be $t_{i+1} - t_i + 1$ (resp. $t_1 + \frac{1}{2}$, $s(\pi) - t_m + \frac{1}{2}$).

Any proper cs-pattern σ (between $x=t_i$ and $x=t_{i+1}$, for some $i\geq 1$) is the union of two "strands" (self-avoiding walks) σ_1 and σ_2 , each extending from the left end of the pattern to the right. On the left side of the plane $x=t_i$, joining the two left ends of σ_1 and σ_2 to each other and then, on the right side of the plane $x=t_{i+1}$, joining their two right ends to each other, yields what we call the *denominator closure* of the cs-pattern. See Figure 3(a). Note here that if the overall polygon has knot-type K and one of its proper cs-patterns has denominator closure of knot-type K', then K' must be part of the knot-decomposition of K. Let $DC(\sigma)$ be the knot-type of the denominator closure of σ . If $DC(\sigma) \neq 0_1$, then we say that σ is a knot pattern with knot-type $DC(\sigma)$.

Alternatively, the two endpoints of σ_1 (resp. σ_2) can be *reconnected* to each other (outside of \mathbb{T}) to form a (possibly separable) link. We call this the *numerator closure* of σ . See Figure 3(b). Here we are not interested in the overall link-type of the numerator closure; we instead only care about the knot-types of its two components. Let $NC_1(\sigma)$ (resp. $NC_2(\sigma)$) be the knot-type of the closure of σ_1 (resp. σ_2).

We are now prepared to give our definitions of local and non-local knot patterns. Let σ be a cs-pattern of a polygon. If σ is a proper pattern with $DC(\sigma) = K \neq 0_1$ but such that $NC_1(\sigma) \neq K \# K'$ and $NC_2(\sigma) \neq K \# K''$ for any K' or K'' (i.e. K is not in the knot decomposition of either $NC_1(\sigma)$ or $NC_2(\sigma)$), then the knot K cannot be discovered by examining only one of the strands of σ . In this case both strands are needed to detect K and hence since the two strands of σ could potentially be far apart along the contour of the entire polygon, we define σ to be a *non-local* knot pattern. For example, the denominator closure in Figure 3(a) is a 5_1 knot while the components of the numerator closure in Figure 3(b) are a trefoil and an unknot; the corresponding proper cs-pattern is therefore a non-local knot pattern. For all other cases we classify σ as a *local* knot pattern. Note that there are examples of cs-patterns which we classify here as "local" which might be more appropriately classified as "non-local" (see Appendix Section 7.1 for a discussion), however, for small tube sizes such cs-patterns have a relatively low probability of occurrence.

The decomposition of polygons into cs-patterns leads to a second measure for knot-size in a polygon as follows. A polygon with prime knot-type *K* has at most one knot pattern (either local or non-local). If it has a knot pattern, then we define its *connect-sum knot-size* to be the number of edges in the knot pattern. If there is no knot pattern in the polygon, then

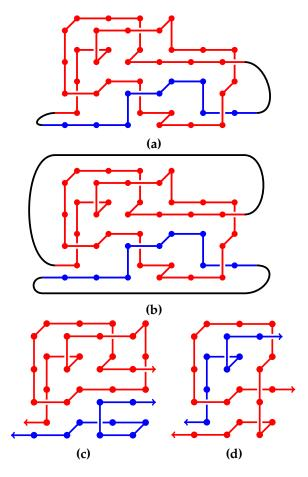


Figure 3: (a) An illustration of the denominator closure of a proper cs-pattern σ . The blue strand corresponds to σ_1 and the red to σ_2 and their union is proper cs-pattern σ . The denominator closure is obtained by adding the black arcs and yields a closed curve with knot-type σ_1 , i.e. $DC(\sigma) = \sigma_1$. (b) The numerator closure of the same pattern. The numerator closure gives a link with one component a σ_1 (a) knot and the other an unknot σ_1 (b) hence this is a non-local knot pattern. Here σ_1 and σ_2 (c) A local trefoil knot pattern that can occur in a Hamiltonian polygon. (d) A non-local trefoil knot pattern that can occur in a Hamiltonian polygon.

the length of the whole polygon is used. A similar approach can be used for a composite knot *K*, where we use the number of edges in each (if any) knot pattern to determine a total connect-sum knot-size.

In the next section we explore numerically occurrence probabilities associated with local and non-local cs-patterns for small tube sizes and specific knot-types and we provide evidence that non-local knot patterns are more probable than local ones. However, even though a polygon π with knot-type $K \neq 0_1$ contains a knot pattern of a given type (local or non-local), this does not necessarily guarantee that the polygon is locally or non-locally knotted (using the standard arclength classification); this aspect is explored more thoroughly and theoretically in Section 5.

4 Exact and simulation results

Exact generation was used to determine all smallest-span non-local and local trefoil knot patterns in the 2 \times 1 and 3 \times 1 tubes. (See Figure 2 for examples of such patterns in the 2 \times 1 tube and Figure 3 in the 3×1 tube.) Counts are shown in Table 1. In all cases the number of non-local knot patterns greatly exceeds the number of local knot patterns, suggesting that non-local trefoil knot patterns may be more likely to occur than local ones. To explore whether this conclusion depends on the model used (fixed-edge or fixed-span), limiting probabilities of occurrence of each type of pattern were determined under each of the distributions $\mathbb{P}_n^{(\mathrm{ed},f)}$ $(-\infty < f < \infty, n \to \infty)$ and $\mathbb{P}_s^{(\text{sp},g)}$ $(-\infty < g < \infty, s \to \infty)$. These limiting probabilities can be determined (see for example [7]) from the eigenvalues and eigenvectors of the transfermatrix. Figure 4 shows the results for the 3×1 tube. In this figure, for the fixed-edge model ($\mathbb{P}_n^{(e\bar{d},f)}$), $\mathbb{P}_{3_1}^{\mathrm{ed},\mathrm{L}}(f)$ denotes the limiting $(n\to\infty)$ probability of occurrence of a smallest local trefoil knot pattern at a section of a polygon and $\mathbb{P}_{3_1}^{\text{ed,NL}}(f)$ denotes the corresponding probability for the non-local patterns. Similarly, for the fixed-span model ($\mathbb{P}_s^{(\mathrm{sp},g)}$), $\mathbb{P}_{3_1}^{\mathrm{sp},L}(g)$ denotes the limiting $(s \to \infty)$ probability of occurrence of a smallest local trefoil knot pattern at a section of a polygon and $\mathbb{P}_{3_1}^{\mathrm{sp,NL}}(g)$ denotes the corresponding probability for the non-local patterns. Further note that Figure 4 shows the results for the fixed-edge probabilities with the horizontal axis corresponding to f while for the fixed-span probabilities it corresponds to -g. The latter was done to make an easier comparison between the models, since positive values of f and negative values of g both have a stretching effect on polygons. Although not shown here, the observed trends were similar for the 2×1 tube. The results are summarised below.

Result 1. For $\mathbb{T}_{2,1}$ and $\mathbb{T}_{3,1}$, the limiting occurrence probability of the smallest-span non-local trefoil knot patterns is greater than that for the smallest-span local trefoil knot patterns, regardless of the strength of the force f or the edge density weight g.

Determining the knot-type of a polygon or a knot pattern requires the whole polygon or knot pattern. However, since the numbers of polygons and knot patterns in a tube grow exponentially with either span or the number of edges, we limited the exact generation analysis to the case of the smallest trefoil patterns. To explore further whether the trend observed for the smallest trefoil patterns holds for other knots, a Monte Carlo approach was developed to generate random polygons in the tube, based on a method of [1]. The Monte Carlo method is also based on transfer-matrices and can be used to generate a set of independent and identically distributed polygons from any of the distributions $\{\mathbb{P}_n^{(\mathrm{ed},f)},\mathbb{P}_s^{(\mathrm{sp},g)}\}$ provided that the

Table 1: Numbers of trefoil patterns of smallest spans in the 2×1 and 3×1 tubes, for all and Hamiltonian polygons.

Tube				Ham.	Ham.
Size	Span	Non-local	Local	Non-local	Local
2×1	6	116	0	32	0
	7	5,584	304	668	80
	8	141,292	14,932	8,020	1,388
3×1	4	1,964	0	232	0
	5	762,984	29,272	17,568	1,448

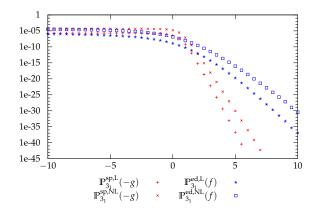


Figure 4: Log scale plot of the probabilities of the smallest local and non-local trefoil patterns in the 3×1 tube, as functions of f (blue) and -g (red).

transfer-matrix associated with $G_{\mathbb{T}}(f,g)$ is known. Details of the approach will be published elsewhere. Based on the exact results of Figure 4, we focused on the fixed-span model at g=0 where the probabilities of the smallest trefoil patterns were greatest (compared to the other models). Similarly we focus on the 3×1 tube, since knots are far more common than in 2×1 while the transfer matrices are small enough as to make simulations and enumerations reasonably efficient.

For the Monte Carlo results, we begin by investigating the probabilities of some simple knots. In Figure 5 we plot the probabilities of local and non-local trefoils in the fixed-span ensemble, for both Hamiltonian and all polygons. Specifically we plot $\mathbb{P}_s(K^{\text{NL}})$ and $\mathbb{P}_s(K^{\text{L}})$ which are respectively the observed proportions of span s polygons which have knot-type $K=3_1$ and contain a non-local (NL) or local (L) knot pattern. We also plot the corresponding observed proportions of span s Hamiltonian polygons: $\mathbb{P}_s^{(H)}(K^{\text{NL}})$, $\mathbb{P}_s^{(H)}(K^{\text{L}})$. The corresponding data for figure-eight knots ($K=4_1$) is illustrated in Figure 6. The relative frequencies of non-local knots for trefoils ($K=4_1$), figure-eight knots ($K=4_1$), $K=4_1$, figure-eight knots ($K=4_1$), $K=4_1$, figure-eight knots ($K=4_1$), $K=4_1$, $K=4_1$,

Result 2. For $\mathbb{T}_{2,1}$ and $\mathbb{T}_{3,1}$, based on i.i.d. samples from the limiting distribution of $\mathbb{P}_s^{(\mathrm{sp},0)}$ over a range of spans s (10 million polygons per span), we observe that the probability of occurrence of a non-local 3_1 , 4_1 , 5_1 or 5_2 knot pattern is significantly greater than that of the corresponding local knot pattern (e.g. Figures 5 (bottom) and 6 (bottom)). The same holds for Hamiltonian polygons sampled

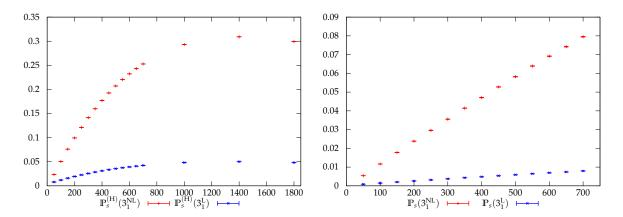


Figure 5: Plots of the probabilities of non-local (red) and local (blue) trefoil knots, for Hamiltonian (above) and all (below) polygons in the 3×1 tube, sampled uniformly from the fixed-span ensemble (g=0). The horizontal axis is span s. The (barely visible) error bars represent 95% confidence intervals.

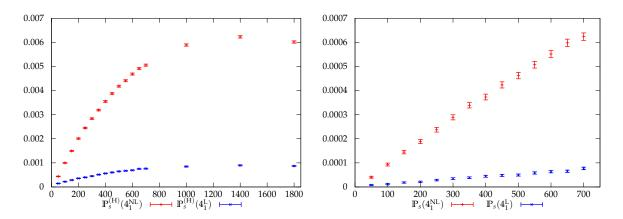


Figure 6: Plots of the probabilities of non-local (red) and local (blue) figure-eight knots, for Hamiltonian (above) and all (below) polygons in the 3×1 tube, sampled uniformly from the fixed-span ensemble (g = 0). The horizontal axis is span s. Error bars represent 95% confidence intervals.

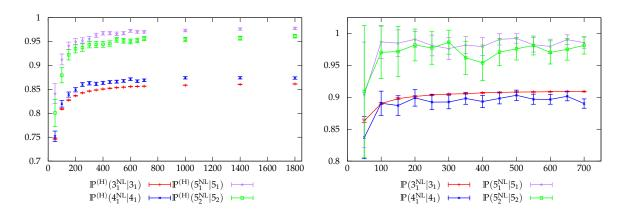


Figure 7: Relative frequencies of non-local knots for trefoils (red), figure-eight knots (blue), 5_1 knots (purple) and 5_2 knots (green), for Hamiltonian (above) and all (below) polygons in the 3×1 tube, sampled uniformly from the fixed-span ensemble. Note that the lines joining the points in the second plot have been added only to aid the reader, and do not indicate any additional data.

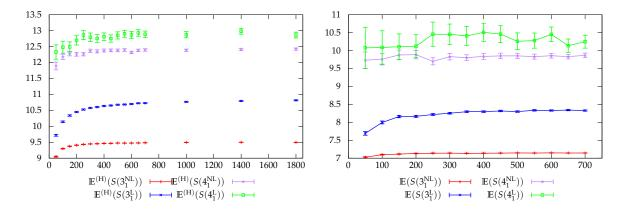


Figure 8: Average span of non-local trefoil (red), local trefoil (blue), non-local figure-eight (purple) and local figure-eight (green) knot components versus overall polygon span, for Hamiltonian (above) and all (below) polygons in the 3×1 tube, sampled uniformly from the fixed-span ensemble.

from the limiting distribution of $\mathbb{P}_s^{(H)}$ (e.g Figures 5 (top) and 6 (top)). Furthermore, for sufficiently long polygons in $\mathbb{T}_{3,1}$, for each of these knot-types the proportion of non-local patterns amongst all observed knot patterns of that type is greater than 85% (see Figure 7).

Next, we consider the average span of knot patterns within polygons. Recall that we define the span of a knot pattern to include the two 2-sections which bound it on the left and right. In Figure 8 we plot the average span of non-local and local trefoil and figure-eight knot patterns, for both Hamiltonian and all polygons sampled uniformly from the fixed-span ensemble. Although not shown, similar trends were observed for the 2×1 tube. Our observations lead to the following conclusion.

Result 3. For $\mathbb{T}_{2,1}$ and $\mathbb{T}_{3,1}$, based on i.i.d. samples from the limiting distribution of $\mathbb{P}_s^{(sp,0)}$ over a range of spans s (10 million polygons per span), we observe that the average spans of non-local 3_1 , 4_1 , 5_1 , and 5_2 knot patterns are smaller than those of the corresponding local knot patterns (e.g. Figure 8 (bottom)). The same holds for Hamiltonian polygons sampled from the limiting distribution of $\mathbb{P}_s^{(H)}$ (e.g. Figure 8 (top)).

The results of this section provide strong numerical evidence that at least for small tube sizes, non-local knot patterns are more likely and have on average shorter span than local knot patterns. In the next section we discuss to what extent results related to this can be proved.

5 Theoretical results

In this section we state results that can be proved related to the occurrence of non-local and local knot patterns in tubes. We focus on the statement of the results and leave most details of any proofs to the appendix (Section 7.2). First we present results related to which knot patterns can occur in a tube of a given size and what is known about the minimum span of such knot patterns. Then we present results on the probability of occurrence of knot patterns.

Because of the strict geometric confinement, not all knots are embeddable in a given T; the dimensions of the tube together with the *trunk* of the knot (defined in the appendix) determine whether a particular knot is embeddable [8]. Specifically, it has been shown [8]

that a knot or link K can be confined to $\mathbb{T}_{L,M}$ if and only if $\operatorname{trunk}(K) < (L+1)(M+1)$. This gives that all polygons in a 1×1 tube are unknots and, in a 2×1 tube, the knots that can be embedded have been completely classified. For example, prime knots in the 2×1 tube are 2-bridge knots. By applying the method used in [8], we obtain the following results about which knot patterns can occur in $\mathbb{T}_{L,M}$ (see the appendix for some details of the proofs).

Result 4. (A) A knot K admits a proper non-local knot pattern in $\mathbb{T}_{L,M}$ if and only if $\mathrm{trunk}(K) < (L+1)(M+1)$. (B) A knot K admits a proper local knot pattern in $\mathbb{T}_{L,M}$ if $\mathrm{trunk}(K) < (L+1)(M+1)-2$.

Note that this result, while definitive for the case of non-local knot patterns, leaves open the possibility that for a given knot K which is embeddable in $\mathbb{T}_{L,M}$ there might not be an associated local knot pattern in $\mathbb{T}_{L,M}$. For the case of a 2×1 tube, however, we establish a more definitive result – namely, if the knot is embeddable in the tube then there also exist both non-local and local knot patterns for the knot in the tube. Figure 2(a) shows a trefoil polygon in a 2×1 tube that yields a non-local knot pattern (see Figure 2(b)). Figure 2(c) shows a local knot pattern in the same tube; note that the span of this local knot pattern is one greater than that shown in Figure 2(b). For the 2×1 tube, the arguments used in [8] can also be extended to prove that this difference in span holds for the smallest knot patterns of knots with up to 5 crossings. In summary the following result can be proved.

Result 5. Given a prime knot $K \neq 0_1$ that can occur in a 2×1 tube, there exists at least one proper local knot pattern and at least one proper non-local knot pattern. Furthermore, at least for $K \in \{3_1, 4_1, 5_1, 5_2\}$, the span of a smallest proper local knot pattern of K in $\mathbb{T}_{2,1}$ is greater than that of a smallest proper non-local knot pattern of K in $\mathbb{T}_{2,1}$.

For the 3×1 tube any knot that can occur in $\mathbb{T}_{2,1}$ will also have non-local and local knot patterns; see Figure 3 for some examples. We note that for the 3×1 tube, by an exhaustive search, we have determined that the span of a smallest local knot pattern of 3_1 is also one greater than that of a smallest proper non-local knot pattern of 3_1 (Figures 3(c) and 3(d) are examples of such smallest knot patterns for Hamiltonian polygons in the 3×1 tube). We also looked at the smallest prime knots which cannot occur in $\mathbb{T}_{2,1}$ but can in $\mathbb{T}_{3,1}$: $8_5, 8_{10}, 8_{15} - 8_{21}$. For all these knots, it is possible to construct a local pattern.

The fact that the span of smallest non-local knot patterns is smaller than that of local knot patterns provides a partial explanation for Result 3, that the average span of a non-local knot pattern is smaller than that of a corresponding local knot pattern for small tube sizes. However, for a large enough tube size, the span of smallest non-local and local knot patterns are expected to be the same; see Figure 9 which shows, on the left, a shortest trefoil arc which can be turned into a span-3 local trefoil knot pattern by adding a 3-edge walk within $\mathbb{T}_{3,3}$, and on the right is a smallest non-local trefoil knot pattern in $\mathbb{T}_{3,3}$ also having span 3. Note, however, for this case the number of edges in the local knot pattern is greater than that for the non-local pattern; this may lead to non-local trefoil patterns being more likely to occur than local ones even in larger tube sizes, i.e. that Result 2 could continue to hold.

We next discuss some results about the likelihood of each type of pattern.

There are known "pattern theorems" available for both the fixed-edge and fixed-span models studied here (see [3, 4]), as well as for Hamiltonian polygons (see [7]). The theorems focus on proper polygon patterns (see [5] for more precise definitions) which include the proper knot patterns defined here. Given a model and a proper pattern P which can occur in a polygon of the model in \mathbb{T} , a pattern theorem establishes that there exists an $\epsilon_P > 0$

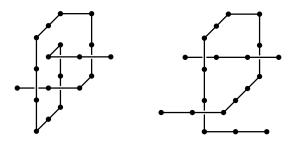


Figure 9: On the left, a shortest knotted arc which can be made a local knot pattern by adding a 3-edge walk. On the right, a shortest non-local knot pattern. Both fit in $\mathbb{T}_{3,3}$.

such that, for n sufficiently large, all but exponentially few n-edge polygons contain more than $\epsilon_P n$ copies of P. From such theorems it is known that the knot-complexity of polygons grows as polygon "size" grows (size could be measured in terms of edges or span), so that a typical polygon will have a highly-composite knot-type $K = K_1 \# K_2 \# \dots \# K_r$ [17]. Different prime components of the knot could occur as knot patterns in the polygon in a variety of ways. Our interest here is to investigate how often they are occurring as "local" knots versus non-locally.

To define "local" knotting requires the definition of a knot-size measure (we have given two possible measures: arclength and connect-sum knot-size) but also a comparison of knot-size to polygon size. Here we consider that a polygon's size m is growing without bound and say that it is non-locally knotted with respect to arclength knot-size if at least one of the knots K_i in its prime knot decomposition has arclength knot-size $a_{K_i} = O(m)$. In this case we say K_i occurs non-locally in the polygon or is non-locally knotted, and otherwise we say that K_i occurs locally or is locally knotted. Thus a polygon can be both non-locally and locally knotted (with respect to arclength knot-size) depending on the occurrence of each of its prime components. Corresponding definitions can apply to the case of the connect-sum knot-size. However, to distinguish this case, we say a polygon is "loosely" knotted (or contains a loose knot) if at least one of the knots K_i in its prime knot decomposition has connect-sum size $b_{K_i} = O(m)$; otherwise, we say K_i occurs as a tight knot or tightly.

To explain these definitions more clearly, consider the non-local trefoil pattern P of Figure 2(b). If this pattern occurs in a trefoil polygon π , then π must be formed from a connect sum of unknotted polygons with P. Suppose the size of $\pi \gg$ the span of P. If P occurs near the left end (or right end) of π , then the arclength knot-size will be short compared to the size of π and even though we have classified P as a non-local knot pattern, we will say that P has occurred in a "local" way in π and that π is locally knotted. If instead P occurs in the "middle" of π (i.e. half-way along the span) then we will say that P has occurred in a "non-local" way in π and that π is non-locally knotted (since the arclength size of the knot is proportional to the size of π). In contrast, because the connect-sum knot-size of P is small compared to the size of π , no matter where it occurs in π we will say that π occurs as a tight knot. On the other hand, for the local trefoil pattern of Figure 2(c), no matter where it occurs in a very large sized trefoil polygon π , it will always have a small arclength knot-size as well as a small connect-sum knot-size and hence π will be considered to be both locally and tightly knotted.

Since the pattern theorems hold for proper knot patterns, they tell us that for each of the models in question, any proper knot pattern which can occur in a polygon (or Hamiltonian polygon) will occur with a positive density as polygon size grows (where, depending on the

model, size is measured by edges or by span). In particular for any \mathbb{T} , polygons which contain no knot patterns are exponentially rare. Furthermore we have, by considering the local trefoil knot pattern of Figure 2(c) (or an inflated version for the Hamiltonian polygon cases), the following result.

Result 6. All but exponentially few sufficiently long polygons in \mathbb{T} with $M \ge L \ge 2$ or $M \ge 2$, L = 1 for any of the three models above are both locally and tightly knotted.

Note that this does not preclude the same polygons from being non-locally or loosely knotted – we only know that the knot-types of the polygons are highly complex and that some of the knots in the knot decomposition will be local trefoil knot patterns as in Figure 2(c).

Indeed we use the same pattern theorems next to establish there will be non-local knot patterns that occur in a non-local way in all but exponentially few polygons. Let P be the non-local trefoil pattern in Figure 2(b) (or expanded appropriately to fill the tube in the Hamiltonian polygon case) and let $\epsilon_P > 0$ be as needed for the appropriate pattern theorem. Let n be sufficiently large that $\epsilon_P n > 4$. We consider any n-edge polygon that contains at least $\epsilon_P n$ translates of P. Since the span of P is 6, and since P cannot overlap itself, the $(\epsilon_P n/2)$ th copy of P must start at a constant x plane with $x \geq (6\epsilon_P n/2) - 1$ so that the arclength knot-size of 3_1 in the polygon must be greater than or equal to $6\epsilon_P n = O(n)$. Thus 3_1 occurs non-locally at least once in such a polygon. By the pattern theorem, all other polygons are exponentially rare. Thus we have the following result.

Result 7. All but exponentially few sufficiently long polygons in \mathbb{T} with $M \ge L \ge 2$ or $M \ge 2$, L = 1 are non-locally knotted.

Meanwhile for self-avoiding walks in \mathbb{T} , at least for f=0, the scenario depicted in Figure 1(e), in which a non-local knot pattern occurs in a walk in a non-local way, is exponentially rare. To see this, first note that any polygon can be turned into a walk by removing one edge. Thus from (1) for f=0, we know that polygons are exponentially rare in the set of walks. Next consider the subset of n-step walks in \mathbb{T} which contain a non-local knot-type K pattern at a location in the walk such that the arclength of K is αn for some $\alpha>0$ (as in Figure 1(e)). Each such walk can be decomposed into a polygon with at least αn edges (and having K in its knot-decomposition) and a walk with length at most $(1-\alpha n)$. Thus this subset of walks will have an exponential growth rate which is strictly less than all walks in \mathbb{T} . This gives the following result.

Result 8. Self-avoiding walks which contain a non-local knot pattern in a non-local way are exponentially rare in the set of all walks in \mathbb{T} .

(Note that this result does not contradict the pattern theorem for walks in T proved in [18] because the proper knot patterns defined here are not examples of proper walk patterns.)

6 Conclusion

We have used self-avoiding polygons to model ring polymers confined to narrow tubes. For this model we have used a standard approach for measuring the size of a knot to define "local" and "non-local" knotting.

We have then provided both theoretical and numerical evidence that when ring polymers are confined to very narrow tubes, at equilibrium and assuming all states are accessible, non-local knotting is more likely than local knotting. One reason for this may be that non-local

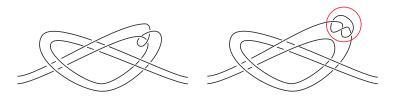


Figure 10: Two examples of local knot patterns. The right one has a red 2-sphere intersecting the pattern in two points and surrounding a local knot.

knot configurations, at least for the simplest knots, are on average smaller than their local counterparts. In small tube sizes they are smaller both in span and in edge count.

These results can be compared and contrasted with recent numerical models [20] for DNA knots in a solid-state nanopore [16]. Two different modes of knot translocation have been found, which closely correspond with our definitions of local and non-local knotting (see Figures 4(C) and (D) in [20]). For that (non-equilibrium) model, the relative frequencies of these modes (measured as the knot passes through the pore) depended on the length of the DNA molecule and the initial conditions prior to translocation.

We also provided theoretical evidence that for linear chains, non-local knotting is exponentially rare, due to the entropic disadvantage of a long bend. This is comparable to what has been observed experimentally [16].

7 Appendix

7.1 Comments on characterisation of local knot patterns

In this paper we have defined a classification scheme for local knot patterns that is relatively simple to implement for polygons in tubes, however, this classification is not necessarily consistent with the topological definition of local knot. In particular, a topologically precise approach to defining a local knot pattern is as follows. For a given knot pattern, if we can find a 2-sphere that intersects the pattern in exactly two points and such that it surrounds a knotted arc, then the knot pattern contains a local knot. Figure 10 right shows an example of a knot pattern with such a 2-sphere. However, by our classification scheme, Figure 10 left shows an example of a knot pattern σ which we are currently classifying as a local knot pattern even though there is no 2-sphere satisfying the property just described. In particular, $DC(\sigma) = NC_1(\sigma) = NC_2(\sigma) = 3_1$, however, there is no 2-sphere that isolates (by surrounding it at the exclusion of anything else) either of these trefoils and intersects the pattern in only two points.

Because the number of edges needed to create patterns such as that shown in Figure 10 (left) is large, such patterns are not very likely to occur and we do not believe that their existence will affect our conclusions.

7.2 Outlines of Proofs of Theoretical Results

Given a polygon $\pi \in \mathcal{P}_{\mathbb{T}}$, a *hinge* H_k of π is the set of edges and vertices lying in the intersection of π and the y-z plane defined by $\{(x,y,z): x=k\}$. See Figure 2(a) for an example.

Proof of Result **4. (A)** The *trunk* of a knot or link K is an invariant defined by $\operatorname{trunk}(K) = \min_E \max_{t \in \mathbb{R}} |h^{-1}(t) \cap E|$, where E is any embedding of K in \mathbb{R}^3 and $h : \mathbb{R}^3 \to \mathbb{R}$ is any given

height function [15, 8]. For another invariant, the bridge number b(K) of K, trunk(K) satisfies $trunk(K) \le 2b(K)$.

By [8, Theorem 1], we can construct a polygon of knot type K in $\mathbb{T}_{L,M}$ if and only if $\operatorname{trunk}(K) < (L+1)(M+1)$. Then we can obtain a proper knot pattern from such a polygon by opening its ends, i.e. by removing an edge or edges (as appropriate) in each of the leftmost and right-most hinges. See Figure 11(a). We will show that there is a polygon which can be opened at each end to yield a proper non-local knot pattern.

First we consider the case where $\operatorname{trunk}(K) \geq 6$. Take a height function h and an embedding of K, π_K , in $\mathbb T$ such that $\operatorname{trunk}(K)$ is attained and such that π_K has the minimal number of critical points with respect to h. We can choose one maximal point p and one minimal point q to make a proper knot pattern so that each of the two arcs of $\pi_K - \{p, q\}$ has at least two critical points. See Figure 11(b). Let K_1 and K_2 be the components of the link obtained by taking the numerator closure of $\pi_K - \{p, q\}$. Then neither of K_1 nor K_2 is K by the minimality of the number of critical points of π_K . It follows that the pattern is non-local. We can construct a polygonal model of K satisfying the above conditions in a given tube.

Suppose trunk(K) = 4. First we consider the case where K is prime, i.e., K is a 2-bridge knot. Take a Conway's normal form with the minimal crossing number. Then there are at least two strings of the 4-braid corresponding to the Conway's normal form that contain crossings. Then we can make a proper knot pattern so that both K_1 and K_2 , the components of the numerator closure, contain one each of such strings. Then the crossing numbers of K_1 and K_2 are strictly less than that of K. Hence neither of K_1 nor K_2 is K. We can construct a polygonal model of K satisfying the above conditions in a given tube and it gives a non-local pattern. Suppose K is a composite knot. Let K_1 and K_2 be knots such that $K = K_1 \# K_2$ and K_3 is a prime knot. Then by the above argument, we can create a non-local pattern for K_3 is a connected sum operation, we can then construct a polygon of K that gives a non-local proper knot pattern.

(B) Suppose trunk(K) < (L+1)(M+1)-2. Then by using a method of [8, Theorem 1], we can construct a polygon inside a region in $\mathbb{T}_{L,M}$ as in Figure 11(c) (left). Then by pulling out a part as in Figure 11(c) (right) we have a local proper knot pattern.

Proof of Result 5. Any prime knot that can occur in a 2×1 tube is 2-bridge [8]. It is well known that any 2-bridge knot is represented by Conway's normal form $C(a_1, \dots, a_n)$, which is a closure of a 4-braid using only two generators σ_1 and σ_2 [12]. Since there is no σ_3 and the fourth string in the Conway's normal form is straight, we have a local knot pattern by opening both ends as in Figure 11(a).

By [8, Lemma 3(1)], from a knotted polygon in a 2×1 tube with the smallest span we can obtain a proper knot pattern with the smallest span in the 2×1 tube for that knot type by opening both ends of the polygon. For $K \in \{3_1, 4_1, 5_1, 5_2\}$, by applying the argument of [8, Theorem 4], we can completely characterise the configurations of K with smallest span, see Figures 12(a), (b), (c), (d) for examples. We can then conclude that the resulting proper knot patterns are all non-local. On the other hand, in these cases a local proper knot pattern can be constructed by increasing the span by one by the same method as in Figure 2(c).

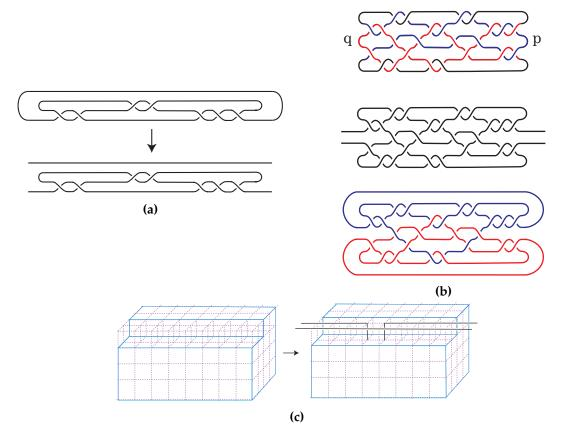


Figure 11: (a) A local 7_5 pattern obtained by opening ends of Conway's normal form. (b) When $\operatorname{trunk}(K) \geq 6$ we can choose p and q so that each arc of $\pi_K - \{p, q\}$ contains at least two critical points. (c) By pulling out a part, we can construct a local knot pattern.

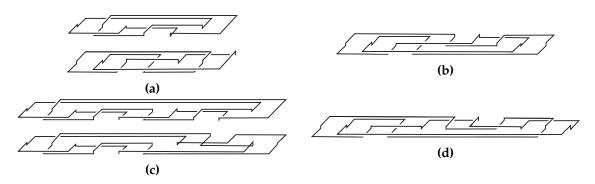


Figure 12: (a) Two polygons of 3_1 in 2×1 tube with the smallest span 6; the first consists of 36 edges and the second consists of 38 edges. (b) A polygon of 4_1 in 2×1 tube with the smallest span 8; this consists of 50 edges. (c) Two polygons of 5_1 in 2×1 tube with the smallest span 10; these consist of 60 edges. (d) A polygon of 5_2 in 2×1 tube with the smallest span 10; this consists of 62 edges.

Acknowledgments

CES acknowledges support in the form of a Discovery Grant from NSERC (Canada) and a CPU allocation from Compute Canada's WestGrid. KI is partially supported by JSPS KAK-ENHI Grant Number 17K14190. KS is partially supported by JSPS KAKENHI Grant Numbers 26310206, 16H03928, 16K13751 and 17H06463. NRB received support from the PIMS Collaborative Research Group in Applied Combinatorics, and from Australian Research Council grant DE170100186. CES acknowledges helpful discussions with K. Millett. The authors also acknowledge assistance from Rob Scharein with KnotPlot and that some figures were produced using Rob Scharein's KnotPlot.

References

- [1] S E Alm and S Janson. Random self-avoiding walks on one-dimensional lattices. *Comm. Stats. Stochastic Models*, 6:169–212, 1990.
- [2] J Arsuaga, M Vazquez, P McGuirk, S Trigueros, D W Sumners, and J Roca. DNA knots reveal a chiral organization of DNA in phage capsids. *Proc. Nat. Acad. Sci.*, 102:9165–9169, 2005.
- [3] M Atapour. *Topological Entanglement Complexity of Systems of Polygons and Walks in Tubes*. PhD thesis, University of Saskatchewan, 2008.
- [4] M Atapour, C E Soteros, and S G Whittington. Stretched polygons in a lattice tube. *J. Phys A: Math. Theor.*, 42:322002, 2009.
- [5] N R Beaton, J W Eng, and C E Soteros. Polygons in restricted geometries subjected to infinite forces. *J. Phys A: Math. Theor.*, 49:424002, 2016.
- [6] L Dai, C B Renner, and P S Doyle. The polymer physics of single DNA confined in nanochannels. *Adv. Colloid Interface Sci.*, 232:80–100, 2016.
- [7] J W Eng. Self-avoiding polygons in (*L*, *M*)-tubes. Msc thesis, University of Saskatchewan, 2014.
- [8] K Ishihara, M Pouokam, A Suzuki, R Scharein, M Vazquez, J Arsuaga, and K Shimokawa. Bounds for minimum step number of knots confined to tubes in the simple cubic lattice. *J. Phys A: Math. Theor.*, 50:215601, 2017.
- [9] D Marenduzzo, E Orlandini, A Stasiak, D W Sumners, L Tubiana, and C Micheletti. DNA–DNA interactions in bacteriophage capsids are responsible for the observed DNA knotting. *Proc. Nat. Acad. Sci.*, 106:22269–22274, 2009.
- [10] C Micheletti, D Marenduzzo, and E Orlandini. Polymers with spatial or topological constraints: Theoretical and computational results. *Phys. Reports*, 504:1–73, 2011.
- [11] C Micheletti and E Orlandini. Knotting and metric scaling properties of DNA confined in nano-channels: a Monte Carlo study. *Soft Matter*, 8:10959–10968, 2012.
- [12] K Murasugi. Knot Theory and its Applications. Birkhäuser, 1996.

- [13] E Orlandini. Statics and dynamics of DNA knotting. *J. Phys A: Math. Theor.*, 51:053001, 2018.
- [14] E Orlandini and S G Whittington. Statistical topology of closed curves: Some applications in polymer physics. *Revs. Modern Phys.*, 79:611–642, 2007.
- [15] M Ozawa. Waist and trunk of knots. Geometriae Dedicata, 149:85-94, 2010.
- [16] C Plesa, D Verschueren, S Pud, J van der Torre, J W Ruitenberg, M J Witteveen, M P Jonsson, A Y Grosberg, Y Rabin, and C Dekker. Direct observation of DNA knots using a solid-state nanopore. *Nat. Nano.*, 11:1093–1097, 2016.
- [17] C E Soteros, D W Sumners, and S G Whittington. Entanglement complexity of graphs in \mathbb{Z}^3 . *Math. Proc. Cambridge Phil. Soc.*, 111:75, 1992.
- [18] C E Soteros and S G Whittington. Polygons and stars in a slit geometry. *Journal of Physics A: Mathematical and General*, 21(17):L857–L861, 1988.
- [19] C E Soteros and S G Whittington. Lattice models of branched polymers: effects of geometrical constraints. *J. Phys A: Math. Gen.*, 22:5259–5270, 1989.
- [20] A Suma and C Micheletti. Pore translocation of knotted DNA rings. *Proc. Nat. Acad. Sci.*, 114:E2991–E2997, 2017.