Basic Riemannian Geometry and Sobolev Estimates used in Symplectic Topology

Aleksey Zinger*

August 30, 2018

Abstract

This note collects a number of standard statements in Riemannian geometry and in Sobolev-space theory that play a prominent role in analytic approaches to symplectic topology. These include relations between connections and complex structures, estimates on exponential-like maps, and dependence of constants in Sobolev and elliptic estimates.

Contents

1	Con	nections in real vector bundles	
	1.1	Connections and splittings	
	1.2	Metric-compatible connections	
	1.3	Torsion-free connections	
2	Con	mplex structures	
	2.1	Complex linear connections	
	2.2	Generalized $\bar{\partial}$ -operators	
	2.3	Connections and $\bar{\partial}$ -operators	
	2.4	Holomorphic vector bundles	
	2.5	Deformations of almost complex submanifolds	
3	Riemannian geometry estimates		
	3.1	Parallel transport	
	3.2	Poincare lemmas	
	3.3	Exponential-like maps and differentiation	
	3.4	Expansion of the $\bar{\partial}$ -operator	
4	Sobolev and elliptic inequalities		
	4.1	Eucledian case	
	4.2	Bundle sections along smooth maps	
	4.3	Elliptic estimates	

^{*}Partially supported by DMS grant 0846978

1 Connections in real vector bundles

1.1 Connections and splittings

Suppose M is a smooth manifold and $\pi: E \longrightarrow M$ is a vector bundle. Trivializations of M induce a bundle inclusion $\pi^*E \longrightarrow TE$ so that the sequence of vector bundles over E

$$0 \longrightarrow \pi^* E \longrightarrow TE \xrightarrow{\mathrm{d}\pi} \pi^* TM \longrightarrow 0 \tag{1.1}$$

is exact. For each $f \in C^{\infty}(M)$, define

$$m_f : E \longrightarrow E$$
 by $m_f(v) = f(\pi(v)) \cdot v \quad \forall \ v \in E.$ (1.2)

We then have a commutative diagram

$$0 \longrightarrow \pi^* E \longrightarrow TE \xrightarrow{\mathrm{d}\pi} \pi^* TM \longrightarrow 0$$

$$\downarrow^{\pi^* m_f} \qquad \downarrow^{\mathrm{d}m_f} \qquad \downarrow^{\mathrm{id}}$$

$$0 \longrightarrow \pi^* E \longrightarrow m_f^* TE \xrightarrow{\mathrm{d}\pi} \pi^* TM \longrightarrow 0$$

$$(1.3)$$

of bundle maps over E.

A connection in E is an \mathbb{R} -linear map

$$\nabla \colon \Gamma(M; E) \longrightarrow \Gamma(M; T^*M \otimes_{\mathbb{R}} E)$$
 s.t. $\nabla(f\xi) = \mathrm{d}f \otimes \xi + f \nabla \xi \ \forall f \in C^{\infty}(M), \ \xi \in \Gamma(M; E).$ (1.4)

The Leibnitz property implies that any two connections in E differ by a one-form on M. In other words, if ∇ and $\tilde{\nabla}$ are connections in E there exists

$$\theta \in \Gamma(M; T^*M \otimes_{\mathbb{R}} \operatorname{Hom}_{\mathbb{R}}(E, E)) \quad \text{s.t.}$$

$$\tilde{\nabla}_v \xi = \nabla_v \xi + \{\theta(v)\} \xi \quad \forall \xi \in \Gamma(M; E), \ v \in T_x M, \ x \in M.$$
(1.5)

A connection ∇ in E is a local operator, i.e. the value of $\nabla \xi$ at a point $x \in M$ depends only on the restriction of ξ to any neighborhood U of x. If f is a smooth function on M supported in U such that f(x) = 1, then

$$\nabla \xi \big|_{x} = \nabla \big(f \xi \big) \big|_{x} - \mathrm{d}_{x} f \otimes \xi(x) \tag{1.6}$$

by (1.4). The right-hand side of (1.6) depends only on $\xi|_{U}$.

In fact, a connection ∇ in E is a first-order differential operator. Suppose U is an open subset of M and $\xi_1, \ldots, \xi_n \in \Gamma(U; E)$ is a frame for E on U, i.e.

$$\xi_1(x),\ldots,\xi_n(x)\in E_x$$

is a basis for E_x for all $x \in U$. By definition of ∇ , there exist

$$\theta_l^k \in \Gamma(M; T^*M)$$
 s.t. $\nabla \xi_l = \sum_{k=1}^{k=n} \xi_k \theta_l^k \equiv \sum_{k=1}^{k=n} \theta_l^k \otimes \xi_k \quad \forall \ l=1,\dots,n.$

We will call

$$\theta \equiv (\theta_l^k)_{k,l=1,\dots,n} \in \Gamma(\Sigma; T^*M \otimes_{\mathbb{R}} \mathrm{Mat}_n \mathbb{R})$$

the connection one-form of ∇ with respect to the frame $(\xi_k)_k$. For an arbitrary section

$$\xi = \sum_{l=1}^{l=n} f^l \xi_l \in \Gamma(\mathbf{U}; E),$$

by (1.4) we have

$$\nabla \xi = \sum_{k=1}^{k=n} \xi_k \left(df^k + \sum_{l=1}^{l=n} \theta_l^k f^l \right), \quad \text{i.e.} \quad \nabla \left(\underline{\xi} \cdot \underline{f}^t \right) = \underline{\xi} \cdot \left\{ d + \theta \right\} \underline{f}^t, \quad (1.7)$$

where
$$\underline{\xi} = (\xi_1, \dots, \xi_n), \quad \underline{f} = (f^1, \dots, f^n).$$
 (1.8)

Thus, ∇ is a first-order differential operator. It is immediate from (1.4) that the symbol of ∇ is given by

$$\sigma_{\nabla} : T^*M \longrightarrow \operatorname{Hom}(E, T^*M \otimes_{\mathbb{R}} E), \qquad \{\sigma_{\nabla}(\eta)\}(f) = \eta \otimes f.$$

Since $M \subset E$ as the zero section, there is a natural splitting

$$TE|_{M} \approx TM \oplus E$$
 (1.9)

of the exact sequence (1.1) restricted to M. If $x \in M$ and $\xi \in \Gamma(M; E)$ is such that $\xi(x) = 0$, then

$$\nabla \xi \big|_{x} = \pi_{2} \big|_{x} \circ \mathbf{d}_{x} \xi \,, \tag{1.10}$$

where $\pi_2|_x: T_xE \longrightarrow E_x$ is the projection onto the second component in (1.9). This observation follows from (1.5), as well as from (1.7).

Lemma 1.1. Suppose M is a smooth manifold and $\pi: E \longrightarrow M$ is a vector bundle. A connection ∇ in E induces a splitting

$$TE \approx \pi^* TM \oplus \pi^* E \tag{1.11}$$

of the exact sequence (1.1) extending the splitting (1.9) such that

$$\nabla \xi \big|_x = \pi_2 |_x \circ d_x \xi \qquad \forall \ \xi \in \Gamma(M; E), \ x \in M,$$
 (1.12)

where $\pi_2|_x: T_x E \longrightarrow E_x$ is the projection onto the second component in (1.11), and

$$dm_t \approx \pi^* id \oplus \pi^* m_t \qquad \forall \ t \in \mathbb{R},$$
 (1.13)

i.e. the splitting is consistent with the commutative diagram (1.3).

Proof: For each $x \in M$ and $v \in E_x$, choose $\xi \in \Gamma(M; E)$ such that $\xi(x) = v$ and let

$$T_v E^{\mathbf{h}} = \operatorname{Im} \left\{ d\xi - \nabla \xi \right\} \Big|_x \subset T_v E.$$

Since $\pi \circ \xi = \mathrm{id}_M$,

$$d_v \pi \circ \{d\xi - \nabla \xi\} = id_{T_x M} \implies T_v E \approx T_v E^h \oplus E_x \approx T_x M \oplus E_x.$$

If v = 0, then by (1.10)

$$T_v E^{\rm h} = T_v M$$
.

If $v \neq 0$, $\zeta \in \Gamma(M; E)$ is another section such that $\zeta(x) = v$, and U is sufficiently small, then $\zeta = f\xi$ for some $f \in C^{\infty}(U)$ with f(x) = 1 and thus

$$\begin{aligned} \left\{ \mathrm{d}\zeta - \nabla\zeta \right\} \Big|_x &= \left\{ \mathrm{d}(f\xi) - \nabla(f\xi) \right\} \Big|_x = \left\{ \mathrm{d}_x f \otimes \xi(x) + f(x) \mathrm{d}_x \xi \right\} - \left\{ \mathrm{d}_x f \otimes \xi(x) + f(x) \nabla\xi \right|_x \right\} \\ &= \left\{ \mathrm{d}\xi - \nabla\xi \right\} \Big|_x \,. \end{aligned}$$

The second equality above is obtained by considering a trivialization of E near x. Thus, $T_v E^h$ is independent of the choice of ξ and we obtain a well-defined splitting (1.11) of (1.1) that satisfies (1.12) and extends (1.9).

It remains to verify (1.13). Since $\pi \circ m_t = \pi$, $d\pi \circ dm_t = d\pi$, i.e. the first component of dm_t vanishes on TE and is the identity on π^*TM . On the other hand, if $\xi \in \Gamma(M; E)$ and $x \in M$, then

$$T_{t\xi(x)}E^{\mathbf{h}} \equiv \operatorname{Im}\left\{d(m_t \circ \xi) - \nabla(t\xi)\right\}\Big|_x = \operatorname{Im}\left\{dm_t \circ d\xi - m_t \nabla \xi\right\}\Big|_x = \operatorname{Im}dm_t \circ \left\{d\xi - \nabla \xi\right\}\Big|_x$$
$$\equiv dm_t \left(T_{t\xi(x)}E^{\mathbf{h}}\right).$$

The last equality on the first line follows from (1.3). These two observations imply (1.13).

1.2 Metric-compatible connections

Suppose $E \longrightarrow M$ is a smooth vector bundle. Let g be a metric on E, i.e.

$$g \in \Gamma(M; E^* \otimes_{\mathbb{R}} E^*)$$
 s.t. $g(v, w) = g(w, v), \quad g(v, v) > 0 \quad \forall v, w \in E_x, v \neq 0, x \in M.$

A connection ∇ in E is g-compatible if

$$d(g(\xi,\zeta)) = g(\nabla \xi,\zeta) + g(\xi,\nabla \zeta) \in \Gamma(M;T^*M) \qquad \forall \ \xi,\zeta \in \Gamma(M;E).$$

Suppose U is an open subset of M and $\xi_1, \ldots, \xi_n \in \Gamma(U; E)$ is a frame for E on U. For $i, j = 1, \ldots, n$, let

$$g_{ij} = g(\xi_i, \xi_j) \in C^{\infty}(\mathbf{U}).$$

If ∇ is a connection in E and θ_{kl} is the connection one-form for ∇ with respect to the frame $\{\xi_k\}_k$, then ∇ is g-compatible on U if and only if

$$\sum_{k=1}^{k=n} (g_{ik}\theta_j^k + g_{jk}\theta_i^k) = dg_{ij} \qquad \forall \ i, j = 1, 2, \dots, n.$$
 (1.14)

1.3 Torsion-free connections

If M is a smooth manifold, a connection ∇ in TM is torsion-free if

$$\nabla_X Y - \nabla_Y X = [X, Y].$$

If $(x_1,\ldots,x_n): \mathbb{U} \longrightarrow \mathbb{R}^n$ is a coordinate chart on M, let

$$\frac{\partial}{\partial x_1}, \dots, \frac{\partial}{\partial x_n} \in \Gamma(\mathbf{U}; TM)$$

be the corresponding frame for TM on U. If ∇ is a connection in TM, the corresponding connection one-form θ can be written as

$$\theta_j^k = \sum_{i=1}^{i=n} \Gamma_{ij}^k dx^i, \quad \text{where} \quad \nabla_{\partial/\partial x_i} \frac{\partial}{\partial x_j} = \sum_{k=1}^{k=n} \Gamma_{ij}^k \frac{\partial}{\partial x_k}.$$

The connection ∇ is torsion-free on $TM|_{\mathcal{U}}$ if and only if

$$\Gamma_{ij}^k = \Gamma_{ji}^k \qquad \forall i, j, k = 1, \dots, n.$$
(1.15)

Lemma 1.2. If (M, g) is a Riemannian manifold, there exists a unique torsion-free g-compatible connection ∇ in TM.

Proof: (1) Suppose ∇ and $\tilde{\nabla}$ are torsion-free g-compatible connections in TM. By (1.5), there exists

$$\theta \in \Gamma\big(M; T^*M \otimes_{\mathbb{R}} \operatorname{Hom}_{\mathbb{R}}(TM, TM)\big) \quad \text{s.t.}$$
$$\tilde{\nabla}_X Y - \nabla_X Y = \big\{\theta(X)\big\}Y \quad \forall \ Y \in \Gamma(M; TM), \ X \in T_xM, \ x \in M.$$

Since ∇ and $\tilde{\nabla}$ are torsion-free,

$$\{\theta(X)\}Y = \{\theta(Y)\}X \qquad \forall X, Y \in T_x M, \ x \in M. \tag{1.16}$$

Since ∇ and $\tilde{\nabla}$ are q-compatible,

$$\begin{cases} g(\{\theta(X)\}Y,Z) + g(Y,\{\theta(X)\}Z) = 0\\ g(\{\theta(Y)\}X,Z) + g(X,\{\theta(Y)\}Z) = 0\\ g(\{\theta(Z)\}X,Y) + g(X,\{\theta(Z)\}Y) = 0 \end{cases} \quad \forall X,Y,Z \in T_xM, \ x \in M.$$
 (1.17)

Adding the first two equations in (1.17), subtracting the third, and using (1.16) and the symmetry of g, we obtain

$$2q(\{\theta(X)\}Y,Z) = 0 \quad \forall X,Y,Z \in T_xM, x \in M \implies \theta \equiv 0.$$

Thus, $\tilde{\nabla} = \nabla$.

(2) Let $(x_1, \ldots, x_n) : \mathbb{U} \longrightarrow \mathbb{R}^n$ be a coordinate chart on M. With notation as in the paragraph preceding Lemma 1.2, ∇ is g-compatible on $TM|_{\mathbb{U}}$ if and only if

$$\sum_{l=1}^{l=n} \left(g_{il} \Gamma_{kj}^l + g_{jl} \Gamma_{ki}^l \right) = \partial_{x_k} g_{ij}; \tag{1.18}$$

see (1.14). Define a connection ∇ in $TM|_{\mathcal{U}}$ by

$$\Gamma_{ij}^{k} = \frac{1}{2} \sum_{l=1}^{l=n} g^{kl} \left(\partial_{x_i} g_{jl} + \partial_{x_j} g_{il} - \partial_{x_l} g_{ij} \right) \qquad \forall i, j, k = 1, \dots, n,$$

where g^{ij} is the (i, j)-entry of the inverse of the matrix $(g_{ij})_{i,j=1,\dots,n}$. Since $g_{ij} = g_{ji}$, Γ^k_{ij} satisfies (1.15); a direct computation shows that Γ^k_{ij} also satisfies (1.18). Therefore, ∇ is a torsion-free g-compatible connection on $TM|_{\mathcal{U}}$. In this way, we can define a torsion-free g-compatible connection on every coordinate chart. By the uniqueness property, these connections agree on the overlaps.

2 Complex structures

2.1 Complex linear connections

Suppose M is a smooth manifold and $\pi:(E,\mathfrak{i})\longrightarrow M$ is a complex vector bundle. Similarly to Subsection 1.1, there is an exact sequence of vector bundles

$$0 \longrightarrow \pi^* E \longrightarrow TE \xrightarrow{\mathrm{d}\pi} \pi^* TM \longrightarrow 0 \tag{2.1}$$

over E. If $f \in C^{\infty}(M; \mathbb{C})$ and $m_f : E \longrightarrow E$ is defined as in (1.2), there is a commutative diagram

$$0 \longrightarrow \pi^* E \longrightarrow TE \xrightarrow{\mathrm{d}\pi} \pi^* TM \longrightarrow 0$$

$$\downarrow^{\pi^* m_f} \qquad \downarrow^{\mathrm{d}m_f} \qquad \downarrow^{\mathrm{id}}$$

$$0 \longrightarrow \pi^* E \longrightarrow m_f^* TE \xrightarrow{\mathrm{d}\pi} \pi^* TM \longrightarrow 0$$

$$(2.2)$$

of bundle maps over E.

Suppose

$$\nabla \colon \Gamma(M; E) \longrightarrow \Gamma(M; T^*M \otimes_{\mathbb{R}} E)$$

is a C-linear connection, i.e.

$$\nabla_v(i\xi) = i(\nabla_v \xi) \quad \forall \xi \in \Gamma(M; E), v \in TM.$$

If U is an open subset of M and $\xi_1, \ldots, \xi_n \in \Gamma(U; E)$ is a C-frame for E on U, then there exist

$$\theta_l^k \in \Gamma(M; T^*M)$$
 s.t. $\nabla \xi_l = \sum_{k=1}^{k=n} \xi_k \theta_l^k \equiv \sum_{k=1}^{k=n} \theta_l^k \otimes \xi_k \quad \forall \ l = 1, \dots, n.$

We will call

$$\theta \equiv \left(\theta_l^k\right)_{k,l=1,\dots,n} \in \Gamma\big(\Sigma; T^*M \otimes_{\mathbb{R}} \mathrm{Mat}_n\mathbb{C}\big)$$

the complex connection one-form of ∇ with respect to the frame $(\xi_k)_k$. For an arbitrary section

$$\xi = \sum_{l=1}^{l=n} f^l \xi_l \in \Gamma(\mathbf{U}; E),$$

by (1.4) and \mathbb{C} -linearity of ∇ we have

$$\nabla \xi = \sum_{k=1}^{k=n} \xi_k \left(df^k + \sum_{l=1}^{l=n} \theta_l^k f^l \right), \quad \text{i.e.} \quad \nabla \left(\underline{\xi} \cdot \underline{f}^t \right) = \underline{\xi} \cdot \left\{ d + \theta \right\} \underline{f}^t, \quad (2.3)$$

where ξ and f are as (1.8).

Let g be a hermitian metric on E, i.e.

$$g \in \Gamma(M; \operatorname{Hom}_{\mathbb{C}}(\bar{E} \otimes_{\mathbb{C}} E, \mathbb{C}))$$
 s.t. $g(v, w) = \overline{g(w, v)}, g(v, v) > 0 \quad \forall \ v, w \in E_x, \ v \neq 0, \ x \in M.$

A \mathbb{C} -linear connection ∇ in E is g-compatible if

$$d(g(\xi,\zeta)) = g(\nabla \xi,\zeta) + g(\xi,\nabla \zeta) \in \Gamma(M; T^*M \otimes_{\mathbb{R}} \mathbb{C}) \qquad \forall \ \xi,\zeta \in \Gamma(M; E).$$

With notation as in the previous paragraph, let

$$g_{ij} = g(\xi_i, \xi_j) \in C^{\infty}(\mathbf{U}; \mathbb{C}) \quad \forall i, j = 1, \dots, n.$$

Then ∇ is g-compatible on U if and only if

$$\sum_{k=1}^{k=n} \left(g_{ik} \theta_j^k + \bar{g}_{jk} \bar{\theta}_i^k \right) = dg_{ij} \qquad \forall \ i, j = 1, 2, \dots, n.$$
 (2.4)

2.2 Generalized $\bar{\partial}$ -operators

If (Σ, \mathfrak{j}) is an almost complex manifold, let

$$T^*\Sigma^{0,1} \equiv \left\{ \eta \in T^*\Sigma \otimes_{\mathbb{R}} \mathbb{C} \colon \eta \circ \mathfrak{j} = \mathfrak{i}\, \eta \right\} \qquad \text{and} \qquad T^*\Sigma^{0,1} \equiv \left\{ \eta \in T^*\Sigma \otimes_{\mathbb{R}} \mathbb{C} \colon \eta \circ \mathfrak{j} = -\mathfrak{i}\, \eta \right\}$$

be the bundles of \mathbb{C} -linear and \mathbb{C} -antilinear 1-forms on Σ . If (Σ, \mathfrak{j}) and (M, J) are smooth almost complex manifolds and $u: \Sigma \longrightarrow M$ is a smooth function, define

$$\bar{\partial}_{J,j}u \in \Gamma(\Sigma; T^*\Sigma^{0,1} \otimes_{\mathbb{C}} u^*TM)$$
 by $\bar{\partial}_{J,j}u = \frac{1}{2}(\mathrm{d}u + J \circ \mathrm{d}u \circ \mathfrak{j}).$ (2.5)

A smooth map $u: (\Sigma, \mathfrak{j}) \longrightarrow (M, J)$ will be called (J, \mathfrak{j}) -holomorphic if $\bar{\partial}_{J, \mathfrak{j}} u = 0$.

Definition 2.1. Suppose (Σ, \mathfrak{j}) is an almost complex manifold and $\pi: (E, \mathfrak{i}) \longrightarrow \Sigma$ is a complex vector bundle. A $\bar{\partial}$ -operator on (E, \mathfrak{i}) is a \mathbb{C} -linear map

$$\bar{\partial} \colon \Gamma(\Sigma; E) \longrightarrow \Gamma(\Sigma; T^*\Sigma^{0,1} \otimes_{\mathbb{C}} E)$$

such that

$$\bar{\partial}(f\xi) = (\bar{\partial}f)\otimes\xi + f(\bar{\partial}\xi) \qquad \forall \ f \in C^{\infty}(\Sigma), \ \xi \in \Gamma(\Sigma; E), \tag{2.6}$$

where $\bar{\partial} f = \bar{\partial}_{i,j} f$ is the usual $\bar{\partial}\text{-operator}$ on complex-valued functions.

Similarly to Subsection 1.1, a $\bar{\partial}$ -operator on (E, \mathfrak{i}) is a first-order differential operator. If U is an open subset of M and $\xi_1, \ldots, \xi_n \in \Gamma(U; E)$ is a \mathbb{C} -frame for E on U, then there exist

$$\theta_l^k \in \Gamma(\Sigma; T^*\Sigma^{0,1})$$
 s.t. $\bar{\partial}\xi_l = \sum_{k=1}^{k=n} \xi_k \theta_l^k \equiv \sum_{k=1}^{k=n} \theta_l^k \otimes \xi_k \quad \forall \ l=1,\ldots,n.$

We will call

$$\theta \equiv \left(\theta_l^k\right)_{k,l=1,\dots,n} \in \Gamma\left(\Sigma; T^*\Sigma^{0,1} \otimes_{\mathbb{C}} \mathrm{Mat}_n\mathbb{C}\right)$$

the connection one-form of $\bar{\partial}$ with respect to the frame $(\xi_k)_k$. For an arbitrary section

$$\xi = \sum_{l=1}^{l=n} f^l \xi_l \in \Gamma(\mathbf{U}; E),$$

by (2.6) we have

$$\bar{\partial}\xi = \sum_{k=1}^{k=n} \xi_k \left(\bar{\partial} f^k + \sum_{l=1}^{l=n} \theta_l^k f^l \right), \quad \text{i.e.} \quad \bar{\partial} \left(\underline{\xi} \cdot \underline{f}^t \right) = \underline{\xi} \cdot \left\{ \bar{\partial} + \theta \right\} \underline{f}^t, \quad (2.7)$$

where ξ and f are as in (1.8). It is immediate from (2.6) that the symbol of $\bar{\partial}$ is given by

$$\sigma_{\bar{\partial}} \colon T^*\Sigma \longrightarrow \operatorname{Hom}_{\mathbb{C}} \left(E, T^*\Sigma^{0,1} \otimes_{\mathbb{C}} E \right), \qquad \left\{ \sigma_{\bar{\partial}}(\eta) \right\} (f) = \left(\eta + \mathfrak{i} \, \eta \circ \mathfrak{j} \right) \otimes f.$$

In particular, $\bar{\partial}$ is an elliptic operator (i.e. $\sigma_{\bar{\partial}}(\eta)$ is an isomorphism for $\eta \neq 0$) if (Σ, \mathfrak{j}) is a Riemann surface.

Lemma 2.2. Suppose (Σ, \mathfrak{j}) is an almost complex manifold and $\pi: (E, \mathfrak{i}) \longrightarrow \Sigma$ is a complex vector bundle. If

$$\bar{\partial} \colon \Gamma(\Sigma; E) \longrightarrow \Gamma(\Sigma; T^*\Sigma^{0,1} \otimes_{\mathbb{C}} E)$$

is a $\bar{\partial}$ -operator on (E, \mathfrak{i}) , there exists a unique almost complex structure $J = J_{\bar{\partial}}$ on (the total space of) E such that π is a (\mathfrak{j}, J) -holomorphic map, the restriction of J to the vertical tangent bundle $TE^{\mathsf{v}} \approx \pi^* E$ agrees with \mathfrak{i} , and

$$\bar{\partial}_{J,i}\xi = 0 \in \Gamma(U; T^*\Sigma^{0,1} \otimes_{\mathbb{C}} \xi^*TE) \qquad \Longleftrightarrow \qquad \bar{\partial}\xi = 0 \in \Gamma(U; T^*\Sigma^{0,1} \otimes_{\mathbb{C}} E) \tag{2.8}$$

for every open subset U of Σ and $\xi \in \Gamma(U; E)$.

Proof: (1) With notation as above, define

$$\varphi \colon \mathbf{U} \times \mathbb{C}^n \longrightarrow E|_{\mathbf{U}} \quad \text{by} \quad \varphi(x, c^1, \dots, c^n) = \underline{\xi}(x) \cdot \underline{c}^t \equiv \sum_{k=1}^{k=n} c^k \xi_k(x) \in E_x.$$

The map φ is a trivialization of E over U. If $J \equiv J_{\bar{\partial}}$ is an almost complex structure on E, let \tilde{J} be the almost complex structure on $U \times \mathbb{C}^n$ given by

$$\tilde{J}_{(x,c)} = \left\{ d_{(x,c)} \varphi \right\}^{-1} \circ J_{\varphi(x,c)} \circ d_{(x,c)} \varphi \qquad \forall \ (x,\underline{c}) \in \mathbf{U} \times \mathbb{C}^n.$$
 (2.9)

The almost complex structure J restricts to \mathfrak{i} on $TE^{\mathbf{v}}$ if and only if

$$\tilde{J}_{(x,\underline{c})}w = \mathfrak{i}w \in T_{\underline{c}}\mathbb{C}^n \subset T_{(x,\underline{c})}(\mathbf{U} \times \mathbb{C}^n) \qquad \forall \ w \in T_{\underline{c}}\mathbb{C}^n. \tag{2.10}$$

If J restricts to i on TE^{v} , the projection π is (j, J)-holomorphic on $E|_{U}$ if and only if there exists

$$\tilde{J}^{\text{vh}} \in \Gamma\left(\mathbf{U} \times \mathbb{C}^n; \operatorname{Hom}_{\mathbb{R}}(\pi_{\mathbf{U}}^* T\mathbf{U}, \pi_{\mathbb{C}^n}^* T\mathbb{C}^n)\right) \quad \text{s.t.}
\tilde{J}_{(x,\underline{c})} w = \mathfrak{j}_x w + \tilde{J}_{(x,c)}^{\text{vh}} w \quad \forall \ w \in T_x \mathbf{U} \subset T_{(x,\underline{c})}(\mathbf{U} \times \mathbb{C}^n).$$
(2.11)

If $\xi \in \Gamma(U; E)$, let

$$\tilde{\xi} \equiv \varphi^{-1} \circ \xi \equiv (\mathrm{id}_{\mathrm{U}}, f), \quad \text{where} \quad f \in C^{\infty}(\mathrm{U}; \mathbb{C}^n).$$

By (2.9)-(2.11),

$$2\bar{\partial}_{J,j}\xi\big|_{x} = d_{\tilde{\xi}(x)}\varphi \circ 2\bar{\partial}_{\tilde{J},j}\tilde{\xi}\big|_{x} = d_{\tilde{\xi}(x)}\varphi \circ \{\left(\mathrm{Id}_{T_{x}\mathrm{U}}, \mathrm{d}_{x}\underline{f}\right) + \tilde{J}_{\tilde{\xi}(x)}\circ\left(\mathrm{Id}_{T_{x}\mathrm{U}}, \mathrm{d}_{x}\underline{f}\right)\circ j_{x}\}$$

$$= d_{\tilde{\xi}(x)}\varphi \circ \left(0, 2\bar{\partial}f\big|_{x} + \tilde{J}_{\tilde{\xi}(x)}^{\mathrm{vh}}\circ j_{x}\right). \tag{2.12}$$

On the other hand, by (2.7),

$$\bar{\partial}\xi|_{x} = \bar{\partial}(\underline{\xi} \cdot f^{t})|_{x} = \underline{\xi}(x) \cdot \{\bar{\partial} + \theta\} f^{t}|_{x} = \varphi(\bar{\partial}f|_{x} + \theta_{x} \cdot f(x)^{t}).$$
(2.13)

By (2.12) and (2.13), the property (2.8) is satisfied for all $\xi \in \Gamma(U; E)$ if and only if

$$\tilde{J}^{\mathrm{vh}}_{(x,c)} = 2 \big(\theta_x \cdot \underline{c}^t \big) \circ (-\mathfrak{j}_x) = 2\mathfrak{i}\, \theta_x \cdot \underline{c}^t \qquad \forall \ (x,\underline{c}) \in \mathcal{U} \times \mathbb{C}^n.$$

In summary, the almost complex structure $J=J_{\bar{\partial}}$ on E has the three desired properties if and only if for every trivialization of E over an open subset U of Σ

$$\tilde{J}_{(x,\underline{c})}(w_1, w_2) = (j_x w_1, i w_2 + 2i\theta_x(w_1) \cdot \underline{c}^t)$$

$$\forall (x,\underline{c}) \in U \times \mathbb{C}^n, (w_1, w_2) \in T_x U \oplus T_c \mathbb{C}^n = T_{(x,c)}(U \times \mathbb{C}^n),$$
(2.14)

where \tilde{J} is the almost complex structure on $U \times \mathbb{C}^n$ induced by J via the trivialization and θ is the connection-one form corresponding to $\bar{\partial}$ with respect to the frame inducing the trivialization.

(2) By (2.14), there exists at most one almost complex structure J satisfying the three properties. Conversely, (2.14) determines such an almost complex structure on E. Since

$$\begin{split} \tilde{J}^2_{(x,\underline{c})}\big(w_1,w_2\big) &= \tilde{J}_{(x,\underline{c})}\big(\mathfrak{j}w_1,\mathfrak{i}w_2 + 2\mathfrak{i}\theta_x(w_1)\cdot\underline{c}^t\big) = \big(\mathfrak{j}^2w_1,\mathfrak{i}\big(\mathfrak{i}w_2 + 2\mathfrak{i}\theta_x(w_1)\cdot\underline{c}^t\big) + 2\mathfrak{i}\theta_x(\mathfrak{j}w_1)\cdot\underline{c}^t\big) \\ &= -(w_1,w_2), \end{split}$$

 \tilde{J} is indeed an almost complex structure on E. The almost complex structure induced by \tilde{J} on $E|_{\rm U}$ satisfies the three properties by part (a). By the uniqueness property, the almost complex structures on E induced by the different trivializations agree on the overlaps. Therefore, they define an almost complex structure $J = J_{\bar{\partial}}$ on the total space of E with the desired properties.

2.3 Connections and $\bar{\partial}$ -operators

Suppose (Σ, \mathfrak{j}) is an almost complex manifold, $\pi: (E, \mathfrak{i}) \longrightarrow \Sigma$ is a complex vector bundle, and

$$\bar{\partial} \colon \Gamma(\Sigma; E) \longrightarrow \Gamma(\Sigma; T^*\Sigma^{0,1} \otimes_{\mathbb{C}} E)$$

is a $\bar{\partial}$ -operator on (E, \mathfrak{i}) . A \mathbb{C} -linear connection ∇ in (E, \mathfrak{i}) is $\bar{\partial}$ -compatible if

$$\bar{\partial}\xi = \bar{\partial}_{\nabla}\xi \equiv \frac{1}{2} (\nabla \xi + i \nabla \xi \circ \mathfrak{j}) \qquad \forall \ \xi \in \Gamma(M; \Sigma). \tag{2.15}$$

Lemma 2.3. Suppose (Σ, \mathfrak{j}) is an almost complex manifold, $\pi: (E, \mathfrak{i}) \longrightarrow \Sigma$ is a complex vector bundle,

$$\bar{\partial} \colon \Gamma(\Sigma; E) \longrightarrow \Gamma(\Sigma; T^*\Sigma^{0,1} \otimes_{\mathbb{C}} E)$$

is a $\bar{\partial}$ -operator on (E, \mathfrak{i}) , and $J_{\bar{\partial}}$ is the complex structure in the vector bundle $TE \longrightarrow E$ provided by Lemma 2.2. A \mathbb{C} -linear connection ∇ in (E, \mathfrak{i}) is $\bar{\partial}$ -compatible if and only if the splitting (1.11) determined by ∇ respects the complex structures.

Proof: Since $J_{\bar{\partial}} = \pi^* i$ on $\pi^* E \subset TE$, the splitting (1.11) determined by ∇ respects the complex structures if and only if

$$J_{\bar{\partial}}|_v \circ \left\{ \mathrm{d}\xi - \nabla \xi \right\} \big|_x = \left\{ \mathrm{d}\xi - \nabla \xi \right\} \big|_x \circ \mathfrak{j}_x \colon T_x \Sigma \longrightarrow T_v E$$

for all $x \in \Sigma$, $v \in E_x$, and $\xi \in \Gamma(\Sigma; E)$ such that $\xi(x) = 0$; see the proof of Lemma 1.1. This identity is equivalent to

$$\bar{\partial}_{J_{\bar{\partial}},j}\xi = \bar{\partial}_{\nabla}\xi \qquad \forall \ \xi \in \Gamma(\Sigma; E).$$
 (2.16)

On the other hand, by the proof of Lemma 2.2,

$$\bar{\partial}_{J_{\bar{\partial}},j}\xi = \bar{\partial}\xi \qquad \forall \ \xi \in \Gamma(\Sigma; E);$$
 (2.17)

see (2.12)-(2.14). The lemma follows immediately from (2.16) and (2.17).

2.4 Holomorphic vector bundles

Let (Σ, \mathfrak{j}) be a complex manifold. A holomorphic vector bundle (E, \mathfrak{i}) on (Σ, \mathfrak{j}) is a complex vector bundle with a collection of trivializations that overlap holomorphically.

A collection of holomorphically overlapping trivializations of (E, i) determines a holomorphic structure J on the total space of E and a $\bar{\partial}$ -operator

$$\bar{\partial} \colon \Gamma(\Sigma; E) \longrightarrow \Gamma(\Sigma; T^*\Sigma^{0,1} \otimes_{\mathbb{C}} E).$$

The latter is defined as follows. If ξ_1, \ldots, ξ_n is a holomorphic complex frame for E over an open subset U of M, then

$$\bar{\partial} \sum_{k=1}^{k=n} f^k \xi_k = \sum_{k=1}^{k=n} \bar{\partial} f^k \otimes \xi_k \qquad \forall \ f^1, \dots, f^k \in C^{\infty}(\mathbf{U}; \mathbb{C}).$$

In particular, for all $\xi \in \Gamma(M; E)$

$$\bar{\partial}_{J,j}\xi = 0 \qquad \Longleftrightarrow \qquad \bar{\partial}\xi = 0.$$

Thus, $J = J_{\bar{\partial}}$; see Lemma 2.2.

Lemma 2.4. Suppose (Σ, \mathfrak{j}) is a Riemann surface and $\pi: (E, \mathfrak{i}) \longrightarrow \Sigma$ is a complex vector bundle. If

$$\bar{\partial} \colon \Gamma(\Sigma; E) \longrightarrow \Gamma(\Sigma; T^*\Sigma^{0,1} \otimes_{\mathbb{C}} E)$$

is a $\bar{\partial}$ -operator on (E, \mathfrak{i}) , the almost complex structure $J = J_{\bar{\partial}}$ on E is integrable. With this complex structure, $\pi \colon E \longrightarrow \Sigma$ is a holomorphic vector bundle and $\bar{\partial}$ is the corresponding $\bar{\partial}$ -operator.

Proof: By (2.8), it is sufficient to show that there exists a (J, \mathfrak{j}) -holomorphic local section through every point $v \in E$, i.e. there exist a neighborhood U of $x \equiv \pi(v)$ in Σ and $\xi \in \Gamma(U; E)$ such that

$$\xi(x) = v$$
 and $\bar{\partial}_{J,j}\xi = 0$.

By Lemma 2.2 and (2.13), this is equivalent to showing that the equation

$$\left\{\bar{\partial} + \theta\right\} f^t = 0, \qquad f(x) = v, \qquad f \in C^{\infty}(\mathbf{U}; \mathbb{C}^n),$$
 (2.18)

has a solution for every $v \in \mathbb{C}^n$. We can assume that U is a small disk contained in S^2 . Let

$$\eta: S^2 \longrightarrow [0,1]$$

be a smooth function supported in U and such that $\eta \equiv 1$ on a neighborhood of x. Then,

$$\eta\theta \in \Gamma(S^2; (T^*S^2)^{0,1} \otimes_{\mathbb{C}} \operatorname{Mat}_n\mathbb{C}).$$

Choose p > 2. The operator

$$\Theta: L_1^p(S^2; \mathbb{C}^n) \longrightarrow L^p(S^2; (T^*S^2)^{0,1} \otimes_{\mathbb{C}} \mathbb{C}^n) \oplus \mathbb{C}^n, \qquad \Theta(f) = (\bar{\partial}_{i,j} f, f(x)),$$

is surjective. If η has sufficiently small support, so is the operator

$$\Theta_{\eta}: L_1^p(S^2; \mathbb{C}^n) \longrightarrow L^p\big(S^2; (T^*S^2)^{0,1} \otimes_{\mathbb{C}} \mathbb{C}^n\big) \oplus \mathbb{C}^n, \qquad \Theta_{\eta}(f) = \big(\{\bar{\partial}_{i,j} + \eta\theta\}f, f(x)\big).$$

Then, the restriction of $\Theta_{\eta}^{-1}(0,v)$ to a neighborhood of x on which $\eta \equiv 1$ is a solution of (2.18). By elliptic regularity, $\Theta_{\eta}^{-1}(0,v) \in C^{\infty}(S^2;\mathbb{C}^n)$.

2.5 Deformations of almost complex submanifolds

If (M,J) is a complex manifold, holomorphic coordinate charts on (M,J) determine a holomorphic structure in the vector bundle $(TM,\mathfrak{i})\longrightarrow M$. If $(\Sigma,\mathfrak{j})\subset (M,J)$ is a complex submanifold, holomorphic coordinate charts on Σ can be extended to holomorphic coordinate charts on M. Thus, the holomorphic structure in $T\Sigma\longrightarrow\Sigma$ induced from (Σ,\mathfrak{j}) is the restriction of the holomorphic structure in $TM|_{\Sigma}$. It follows that

$$\bar{\partial}_{M} = \bar{\partial}_{\Sigma} \colon \Gamma(\Sigma; T\Sigma) \longrightarrow \Gamma(\Sigma; T^{*}\Sigma^{0,1} \otimes_{\mathbb{C}} T\Sigma) \subset \Gamma(\Sigma; T^{*}\Sigma^{0,1} \otimes_{\mathbb{C}} TM|_{\Sigma}),$$

where $\bar{\partial}_M$ and $\bar{\partial}_{\Sigma}$ are the $\bar{\partial}$ -operators in $TM|_{\Sigma}$ and $T\Sigma$ induced from the holomorphic structures in Σ and M. Therefore, $\bar{\partial}_M$ descends to a $\bar{\partial}$ -operator on the quotient

$$\bar{\partial} \colon \Gamma(\Sigma; \mathcal{N}_M \Sigma) = \Gamma(\Sigma; TM|_{\Sigma}) / \Gamma(\Sigma; T\Sigma) \longrightarrow \Gamma(\Sigma; T^* \Sigma^{0,1} \otimes_{\mathbb{C}} \mathcal{N}_M \Sigma),$$

where

$$\mathcal{N}_M \Sigma \equiv TM|_{\Sigma}/T\Sigma \longrightarrow \Sigma$$

is the normal bundle of Σ in M. This vector bundle inherits a holomorphic structure from that of $TM|_{\Sigma}$ and Σ . The above $\bar{\partial}$ -operator on \mathcal{N}_M is the $\bar{\partial}$ -operator corresponding to this induced holomorphic structure on $\mathcal{N}_M\Sigma$.

Suppose (M, J) is an almost complex manifold and $(\Sigma, \mathfrak{j}) \subset (M, J)$ is an almost complex submanifold. Let ∇ be a torsion-free connection in TM. Define

$$D_{J;\Sigma} \colon \Gamma(\Sigma; TM|_{\Sigma}) \longrightarrow \Gamma(\Sigma; T^*\Sigma^{0,1} \otimes_{\mathbb{C}} TM|_{\Sigma}) \quad \text{by}$$

$$D_{J;\Sigma}\xi = \frac{1}{2} \left(\nabla \xi + J \circ \nabla \xi \circ \mathbf{j} \right) - \frac{1}{2} J \circ \nabla_{\xi} J \colon T\Sigma \longrightarrow TM|_{\Sigma}. \tag{2.19}$$

If ∇ is the Levi-Civita connection (the connection of Lemma 1.2) for a J-compatible metric on M (and Σ is a Riemann surface), then $D_{J;\Sigma}$ is the linearization of the $\bar{\partial}_{J}$ -operator at the inclusion map $\iota \colon \Sigma \longrightarrow M$; see [4, Proposition 3.1.1].

In fact, $D_{J;\Sigma}$ is independent of the choice of a torsion-free connection in TM. Let

$$\tilde{\nabla} = \nabla + \theta, \qquad \theta \in \Gamma(M; T^*M \otimes_{\mathbb{R}} \operatorname{Hom}_{\mathbb{R}}(TM, TM)),$$
(2.20)

be another torsion-free connection; see (1.5). Since $\tilde{\nabla}$ and ∇ are torsion-free connections,

$$\{\theta(X)\}Y = \{\theta(Y)\}X \qquad \forall X, Y \in T_x M, \ x \in M. \tag{2.21}$$

If $x \in M$ and $X, Y \in \Gamma(M; TM)$,

$$\{\nabla_Y J\}X = \nabla_Y (JX) - J\nabla_Y X, \quad \{\tilde{\nabla}_Y J\}X = \tilde{\nabla}_Y (JX) - J\tilde{\nabla}_Y X \Longrightarrow \\ \{\tilde{\nabla}_Y J\}X - \{\nabla_Y J\}X = \{\theta(Y)\}(JX) - J\{\theta(Y)\}X = \{\theta(JX)\}Y - J\{\theta(X)\}Y$$
 (2.22)

by (2.20) and (2.21). On the other hand, by (2.20) for all $X \in T\Sigma$ and $\xi \in \Gamma(\Sigma; TM|_{\Sigma})$,

$$\left\{ \tilde{\nabla}\xi + J \circ \tilde{\nabla}\xi \circ \mathbf{j} \right\} (X) - \left\{ \nabla\xi + J \circ \nabla\xi \circ \mathbf{j} \right\} (X) = \left\{ \theta(X) \right\} \xi + J \left\{ \theta(\mathbf{j}X) \right\} \xi
 = J \left(\left\{ \theta(JX) \right\} \xi - J \left\{ \theta(X) \right\} \xi \right),$$
(2.23)

since $j = J|_{T\Sigma}$ and $J^2 = -\text{Id}$. By (2.22) and (2.23), $D_{J,\Sigma}$ is independent of the choice of torsion-free connection ∇ .

Since any torsion-free connection on Σ extends to a torsion-free connection on M, the above observation implies that

$$D_{J:\Sigma} \colon \Gamma(\Sigma; T\Sigma) \longrightarrow \Gamma(\Sigma; T^*\Sigma^{0,1} \otimes_{\mathbb{C}} T\Sigma) \subset \Gamma(\Sigma; T^*\Sigma^{0,1} \otimes_{\mathbb{C}} TM|_{\Sigma}). \tag{2.24}$$

Thus, an almost complex submanifold (Σ, \mathfrak{j}) of an almost complex manifold (M, J) induces a well-defined generalized Cauchy-Riemann operator¹ on the normal bundle of Σ in M,

$$D_{J;\Sigma}^{\mathcal{N}} \colon \Gamma(\Sigma; \mathcal{N}_M \Sigma) \longrightarrow \Gamma(\Sigma; T^* \Sigma^{0,1} \otimes_{\mathbb{C}} \mathcal{N}_M \Sigma), \qquad D_{J;\Sigma}^{\mathcal{N}} \big(\pi(\xi) \big) = \pi \big(D_{J;\Sigma}(\xi) \big) \quad \forall \, \xi \in \Gamma(\Sigma; TM|_{\Sigma}),$$

¹see Section 4.3

where $\pi: TM|_{\Sigma} \longrightarrow \mathcal{N}_{M}\Sigma$ is the quotient projection map. The \mathbb{C} -linear part of $D_{J;\Sigma}^{\mathcal{N}}$ determines a $\bar{\partial}$ -operator on the normal bundle of Σ in M:

$$\bar{\partial}_{J;\Sigma}^{\mathcal{N}} \colon \Gamma(\Sigma; \mathcal{N}_M \Sigma) \longrightarrow \Gamma(\Sigma; T^* \Sigma^{0,1} \otimes_{\mathbb{C}} \mathcal{N}_M \Sigma),$$

$$\bar{\partial}_{J;\Sigma}^{\mathcal{N}}(\xi) = \frac{1}{2} \left(D_{J;\Sigma}^{\mathcal{N}}(\xi) - J D_{J;\Sigma}^{\mathcal{N}}(J\xi) \right) \quad \forall \, \xi \in \Gamma(\Sigma; \mathcal{N}_M \Sigma).$$

Both operators are determined by the almost complex submanifold (Σ, \mathfrak{j}) of the almost complex manifold (M, J) only and are independent of the choice of torsion-free connection ∇ in (2.19).

Any connection ∇ in TM induces a J-linear connection in TM by

$$\nabla_X^J \xi = \nabla_X \xi - \frac{1}{2} J(\nabla_X J) \xi \qquad \forall X \in TM, \ \xi \in \Gamma(M; TM). \tag{2.25}$$

If ∇ is as in (2.19),

$$\{D_{J;\Sigma}\xi\}(X) = \{\bar{\partial}_{\nabla^{J}}\xi\}(X) + A_{J}(X,\xi) - \frac{1}{4}\{(\nabla_{J}\xi J) + J(\nabla_{\xi}J)\}(X)$$
 (2.26)

for all $\xi \in \Gamma(\Sigma; TM|_{\Sigma})$ and $X \in T\Sigma$, where A_J is the Nijenhuis tensor of J:

$$A_J(\xi_1, \xi_2) = \frac{1}{4} \Big([\xi_1, \xi_2] + J[\xi_1, J\xi_2] + J[J\xi_1, \xi_2] - [J\xi_1, J\xi_2] \Big) \qquad \forall \ \xi_1, \xi_2 \in \Gamma(M; TM). \tag{2.27}$$

Since the sum of the terms in the curly brackets in (2.26) is \mathbb{C} -linear in ξ , while the Nijenhuis tensor is \mathbb{C} -antilinear, the \mathbb{C} -linear operator

$$\Gamma(\Sigma; TM|_{\Sigma}) \longrightarrow \Gamma(\Sigma; T^*\Sigma^{0,1} \otimes_{\mathbb{C}} TM|_{\Sigma}), \qquad \xi \longrightarrow \bar{\partial}_{\nabla^J}(\xi) - \frac{1}{4} \{ (\nabla_{J\xi} J) + J(\nabla_{\xi} J) \}, \tag{2.28}$$

takes $\Gamma(\Sigma; T\Sigma)$ to $\Gamma(\Sigma; T^*\Sigma^{0,1} \otimes_{\mathbb{C}} T\Sigma)$ by (2.24). Thus, it induces a $\bar{\partial}$ -operator on $\mathcal{N}_M\Sigma$ and this induced operator is $\bar{\partial}_{J;\Sigma}^{\mathcal{N}}$. If the image of the homomorphism

$$TM \longrightarrow T^*\Sigma^{0,1} \otimes_{\mathbb{C}} TM|_{\Sigma}, \qquad \xi \longrightarrow \nabla_{\xi} J - J\nabla_{J\xi} J,$$

is contained in $T^*\Sigma^{0,1}\otimes_{\mathbb{C}}T\Sigma$, then $\bar{\partial}_{\nabla^J}$ preserves $T\Sigma$ and induces a $\bar{\partial}$ -operator $\bar{\partial}_{\nabla^J}^{\mathcal{N}}$ on $\mathcal{N}_M\Sigma$ with $\bar{\partial}_{\nabla^J}^{\mathcal{N}} = \bar{\partial}_{J:\Sigma}^{\mathcal{N}}$. In this case,

$$D_{J;\Sigma}^{\mathcal{N}}(\pi(\xi)) = \pi(\bar{\partial}_{\nabla^J}\xi + A_J(\cdot,\xi)) : T\Sigma \longrightarrow \mathcal{N}_M\Sigma \qquad \forall \ \xi \in \Gamma(\Sigma;TM|_{\Sigma}).$$

This is the case in particular if J is compatible with a symplectic form ω on M and ∇ is the Levi-Civita connection for the metric $g(\cdot, \cdot) = \omega(\cdot, J \cdot)$, as the sum in the curly brackets in (2.26) then vanishes by [4, (C.7.5)].

It is immediate that A_J takes $T\Sigma \otimes_{\mathbb{R}} T\Sigma$ to $T\Sigma$ and thus induces a bundle homomorphism

$$A_J^{\mathcal{N}}: T\Sigma \otimes_{\mathbb{R}} \mathcal{N}_M \Sigma \longrightarrow \mathcal{N}_M \Sigma$$
.

If ζ is any vector field on M such that $\zeta(x) = X \in T_x \Sigma$ for some $x \in \Sigma$, then

$$\left\{ D_{J;\Sigma}\xi\right\}(X) = \frac{1}{2} \left(\left[\zeta,\xi\right] + J[J\zeta,\xi] \right) \Big|_{x},
\left\{ \bar{\partial}_{\nabla^{J}}(\xi) - \frac{1}{4} \left(\left(\nabla_{J\xi}J\right) + J(\nabla_{\xi}J\right) \right) \right\}(X) = \frac{1}{4} \left(\left[\zeta,\xi\right] + J[J\zeta,\xi] - J[\zeta,J\xi] + \left[J\zeta,J\xi\right] \right) \Big|_{x},$$
(2.29)

since ∇ is torsion-free.² These two identities immediately imply that the operators (2.19) and (2.28) preserve $T\Sigma \subset TM|_{\Sigma}$ and thus induce operators

$$\Gamma(\Sigma; \mathcal{N}_M \Sigma) \longrightarrow \Gamma(\Sigma; T^* \Sigma^{0,1} \otimes_{\mathbb{C}} \mathcal{N}_M \Sigma)$$

as claimed above.

If g is a J-compatible metric on $TM|_{\Sigma}$ and $\pi^{\perp}: TM|_{\Sigma} \longrightarrow T\Sigma^{\perp}$ is the projection to the g-orthogonal complement of $T\Sigma$ in $TM|_{\Sigma}$, the composition ∇^{\perp}

$$\Gamma(\Sigma; T\Sigma^{\perp}) \hookrightarrow \Gamma(\Sigma; TM|_{\Sigma}) \xrightarrow{\nabla^{J}} \Gamma(\Sigma; T^{*}\Sigma \otimes_{\mathbb{R}} TM|_{\Sigma}) \xrightarrow{\pi^{\perp}} \Gamma(\Sigma; T^{*}\Sigma \otimes_{\mathbb{R}} T\Sigma^{\perp}),$$

with ∇^J as in (2.25), is a g-compatible J-linear connection in $T\Sigma^{\perp}$. Via the isomorphism $\pi: T\Sigma^{\perp} \longrightarrow \mathcal{N}_M\Sigma$, it induces a J-linear connection $\nabla^{\mathcal{N}}$ in $\mathcal{N}_M\Sigma$ which is compatible with the metric $g^{\mathcal{N}}$ induced via this isomorphism from $g|_{T\Sigma^{\perp}}$. If the image of the homomorphism

$$T\Sigma^{\perp} \longrightarrow T^*\Sigma^{0,1} \otimes_{\mathbb{C}} TM|_{\Sigma}, \qquad \xi \longrightarrow \nabla_{\xi} J - J\nabla_{J\xi} J,$$
 (2.30)

is contained in $T^*\Sigma^{0,1}\otimes_{\mathbb C} T\Sigma$, then $\bar\partial_{\nabla^{\mathcal N}}=\bar\partial_{J:\Sigma}^{\mathcal N}$ and so

$$D_{J:\Sigma}^{\mathcal{N}}(\pi(\xi)) = \pi(\bar{\partial}_{\nabla^{\perp}}\xi + A_J(\cdot,\xi)): T\Sigma \longrightarrow \mathcal{N}_M\Sigma \qquad \forall \ \xi \in \Gamma(\Sigma; T\Sigma^{\perp}).$$

This is the case if Σ is a divisor in M, i.e. $\operatorname{rk}_{\mathbb{C}}\mathcal{N}=1$, since $(\nabla_{\zeta}J)\xi$ is g-orthogonal to ξ and $J\xi$ for all $\xi, \zeta \in T_x M$ and $x \in M$ by [4, (C.7.1)]. This is also the case if J is compatible with a symplectic form ω on M and $g(\cdot, \cdot) = \omega(\cdot, J\cdot)$, as the homomorphism (2.30) is then trivial by [4, (C.7.5)].

3 Riemannian geometry estimates

This section is based on [1, Chapter 1] and [2, Section 3] and culminates in a Poincare lemma for closed curves in Proposition 3.6 and an expansion for the $\bar{\partial}$ -operator in Proposition 3.13. If $u\colon \Sigma \longrightarrow M$ is a smooth map between smooth manifolds and $E \longrightarrow M$ is a smooth vector bundle, let

$$\Gamma(u; E) = \Gamma(\Sigma; u^*E), \qquad \Gamma^1(u; E) = \Gamma(\Sigma; T^*\Sigma \otimes_{\mathbb{R}} u^*E).$$

We denote the subspace of compactly supported sections in $\Gamma(u; E)$ by $\Gamma_c(u; E)$.

An exponential-like map on a smooth manifold M is a smooth map $\exp: TM \longrightarrow M$ such that $\exp|_M = \mathrm{id}_M$ and

$$d_x \exp = (id_{T_xM} id_{T_xM}) : T_x(TM) = T_xM \oplus T_xM \longrightarrow T_xM \quad \forall x \in M,$$

where the second equality is the canonical splitting of $T_x(TM)$ into the horizontal and vertical tangent space along the zero section. Any connection ∇ in TM gives rise to a smooth map $\exp^{\nabla} : W \longrightarrow M$ from some neighborhood W of the zero section M in TM; see [1, Section 1.3]. If $\eta: TM \longrightarrow \mathbb{R}$ is a smooth function which equals 1 on a neighborhood of M in TM and 0 outside of W, then

$$\exp: TM \longrightarrow M, \qquad v \longrightarrow \exp^{\nabla} (\eta(v)v),$$

²Since LHS and RHS of these identities depend only ξ and $X = \zeta(x)$, and not on ζ , it is sufficient to verify them under the assumption that $\nabla \zeta|_x = 0$.

is an exponential-like map. If M is compact, then W can be taken to be all of TM and $\exp = \exp^{\nabla}$.

If (M, g, \exp) is a Riemannian manifold with an exponential-like map and $x \in M$, let $r_{\exp}(x) \in \mathbb{R}^+$ be the supremum of the numbers $r \in \mathbb{R}$ such that the restriction

$$\exp: \{v \in T_x M: |v| < r\} \longrightarrow M$$

is a diffeomorphism onto an open subset of M. Set

$$r_{\text{exp}}^g(x) = \inf \{ d_g(x, \exp(v)) \colon v \in T_x M, |v| = r_{\text{exp}}(x) \} \in \mathbb{R}^+,$$

where d_g is the metric on M induced by g. If $K \subset M$, let

$$r_{\exp}^g(K) = \inf_{x \in K} r_{\exp}^g(x);$$

this number is positive if $\bar{K} \subset M$ is compact.

3.1 Parallel transport

Let $(E, \langle , \rangle, \nabla) \longrightarrow M$ be a vector bundle, real or complex, with an inner-product \langle , \rangle and a metric-compatible connection ∇ . If $\alpha \colon (a, b) \longrightarrow M$ is a piecewise smooth curve, denote by

$$\Pi_{\alpha} : E_{\alpha(a)} \longrightarrow E_{\alpha(b)}$$

the parallel-transport map along α with respect to the connection ∇ . If $\exp: TM \longrightarrow M$ is an exponential-like map, $x \in M$, and $v \in T_xM$, let

$$\Pi_v : E_x \longrightarrow E_{\exp(v)}$$

be the parallel transport along the curve

$$\gamma_v : [0,1] \longrightarrow M, \qquad \gamma_v(t) = \exp(tv).$$

If $u: [a,b] \times [c,d] \longrightarrow M$ is a smooth map, let

$$\Pi_{\partial u}: E_{u(a,c)} \longrightarrow E_{u(a,c)}$$

be the parallel transport along u restricted to the boundary of the rectangle traversed in the positive direction. If $u: \Sigma \longrightarrow M$ is any smooth map, ∇ induces a connection

$$\nabla^u \colon \Gamma(u; E) \longrightarrow \Gamma^1(u; E)$$

in the vector bundle $u^*E \longrightarrow \Sigma$. If α is a smooth curve as above and $\zeta \in \Gamma(\alpha; E)$, let

$$\frac{D}{dt}\zeta = \nabla^{\alpha}_{\partial t}\zeta \in \Gamma(\alpha; E),$$

where ∂_t is the standard unit vector field on \mathbb{R} .

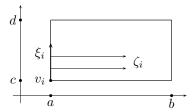


Figure 1: Extending a basis $\{v_i\}$ for $E_{u(a,c)}$ to a frame $\{\zeta_i\}$ over $[a,b]\times[c,d]$

Lemma 3.1. If (M,g) is a Riemannian manifold and $(E,\langle,\rangle,\nabla)$ is a normed vector bundle with connection over M, for every compact subset $K \subset M$ there exists $C_K \in \mathbb{R}^+$ such that for every smooth map $u : [a,b] \times [c,d] \longrightarrow M$ with $\operatorname{Im} u \subset K$

$$|\Pi_{\partial u} - \mathbb{I}| \le C_K \int_c^d \int_a^b |u_s| |u_t| \mathrm{d}s \mathrm{d}t,$$

where the norm of $(\Pi_{\partial u} - \mathbb{I}) \in \text{End}(E_{u(a,c)})$ is computed with respect to the inner-product in $E_{u(a,c)}$.

Proof: (1) Choose an orthonormal frame $\{v_i\}$ for $E_{u(a,c)}$. Extend each v_i to

$$\xi_i \in \Gamma(u|_{a \times [c,d]}; E)$$

by parallel-transporting along the curve $t \longrightarrow u(a,t)$ and then to $\zeta_i \in \Gamma(u;E)$ by parallel-transporting $\xi_i(a,t)$ along the curve $s \longrightarrow u(s,t)$; see Figure 1. By construction,

$$\frac{D}{\mathrm{d}s}\zeta_i = 0 \in \Gamma(u; E).$$

Let A be the matrix-valued function on $[a, b] \times [c, d]$ such that

$$\frac{D}{\mathrm{d}t}\zeta_i\Big|_{(s,t)} = \sum_{l=1}^{l=k} A_{il}(s,t)\zeta_l(s,t), \tag{3.1}$$

where k is the rank of E. Note that $A_{ij}(a,t) = 0$ and

$$\left\langle \mathcal{R}_{\nabla}(u_s, u_t) \zeta_i, \zeta_j \right\rangle = \left\langle \frac{D}{\mathrm{d}s} \frac{D}{\mathrm{d}t} \zeta_i - \frac{D}{\mathrm{d}t} \frac{D}{\mathrm{d}s} \zeta_i, \zeta_j \right\rangle = \sum_{l=1}^{l=k} \left\langle \left(\frac{\partial}{\partial s} A_{il} \right) \zeta_l, \zeta_j \right\rangle = \frac{\partial}{\partial s} A_{ij} , \qquad (3.2)$$

where \mathcal{R}_{∇} is the curvature tensor of the connection of ∇ . Since K is compact and the image of u is contained in K, it follows that

$$|A_{ij}(b,t)| \le C_K \int_a^b |u_s|_{(s,t)} |u_t|_{(s,t)} \mathrm{d}s.$$
 (3.3)

(2) The parallel transport of ζ_i along the curves

$$\tau \longrightarrow u(\tau, c), \quad \tau \longrightarrow u(\tau, d), \quad \tau \longrightarrow u(a, \tau)$$

is ζ_i itself. Thus, it remains to estimate the parallel transport of each ζ_i along the curve $\tau \longrightarrow u(b,\tau)$. Let h_{ij} be the SO_k -valued function (U_k -valued function if E is complex) on [c, d] such that

$$h(c) = \mathbb{I}, \qquad \sum_{j=1}^{j=k} \frac{D}{\mathrm{d}t} (h_{ij}\zeta_j)\Big|_{(b,t)} = 0 \quad \forall i, t.$$

The second equation is equivalent to

$$\sum_{i=1}^{j=k} h'_{ij}(t)\zeta_j(b,t) + \sum_{i=1}^{j=k} \sum_{l=1}^{l=k} h_{ij}(t)A_{jl}(b,t)\zeta_l(b,t) = 0 \qquad \iff \qquad h' = -hA(b,\cdot). \tag{3.4}$$

Since (the real part of) the trace of (A_{ij}) is zero by (3.2), equation (3.4) has a unique solution in SO_k (or U_k) such that $h(c) = \mathbb{I}$. Furthermore, by (3.3)

$$\left|h(d) - \mathbb{I}\right| \le \int_{c}^{d} |h'(t)| \mathrm{d}t \le \int_{c}^{d} |h| |A| \mathrm{d}t \le k^{2} \int_{c}^{d} \int_{a}^{b} C_{K} |u_{s}| |u_{t}| \mathrm{d}s \mathrm{d}t. \tag{3.5}$$

Since $\Pi_{\partial \alpha} v_i = \sum_{j=1}^{j=k} h_{ij}(d)v_j$ by the above, the lemma follows from equation (3.5).

Corollary 3.2. If (M,g) is a Riemannian manifold and $(E,\langle , \rangle, \nabla)$ is a normed vector bundle with connection over M, for every compact subset $K \subset M$ there exists $C_K \in \mathbb{R}^+$ such that for every smooth closed curve $\alpha: [a,b] \longrightarrow M$ with $\operatorname{Im} \alpha \subset K$

$$\left| \Pi_{\alpha} - \mathbb{I} \right| \le C_K \min \left(\| \mathrm{d}\alpha \|_1, (b-a) \| \mathrm{d}\alpha \|_2^2 \right).$$

Proof: Let exp: $TM \longrightarrow M$ be an exponential-like map. Since the group SO_k (or U_k if E is complex) is compact and

$$\|d\alpha\|_1^2 \le (b-a)\|d\alpha\|_2^2$$

by Hölder's inequality, it is enough to assume that

$$\|\mathrm{d}\alpha\|_1 \le \min(r_{\mathrm{exp}}^g(K)/2, 1).$$

Thus, there exists

$$\tilde{\alpha} \in C^{\infty}\big([a,b]; T_{\alpha(a)}M\big) \qquad \text{s.t.} \qquad \alpha(t) = \exp(\tilde{\alpha}(t)), \quad |\tilde{\alpha}(t)|_{\alpha(a)} < r_{\exp}(\alpha(a)).$$

Define

$$u\colon [0,1]\times [a,b] \longrightarrow K \subset M \qquad \text{by} \quad u(s,t) = \exp\big(s\tilde{\alpha}(t)\big).$$

Using

$$|\tilde{\alpha}(t)| \le C_K d_g(\alpha(a), \alpha(t)) \le C_K ||d\alpha||_1,$$

$$|\tilde{\alpha}'(t)| = |\{d_{\tilde{\alpha}(t)} \exp\}^{-1}(\alpha'(t))| \le C_K |d_t \alpha|,$$

we find that

$$u_s(s,t) = \left\{ d_{s\tilde{\alpha}(t)} \exp \right\} \left(\tilde{\alpha}(t) \right) \qquad \Longrightarrow \qquad |u_s|_{(s,t)} \le C_K' ||d\alpha||_1;$$

$$u_t(s,t) = s \left\{ d_{s\tilde{\alpha}(t)} \exp \right\} \left(\tilde{\alpha}'(t) \right) \qquad \Longrightarrow \qquad |u_t|_{(s,t)} \le C_K' |d_t\alpha|.$$

$$(3.6)$$

$$u_t(s,t) = s \left\{ d_{s\tilde{\alpha}(t)} \exp \right\} \left(\tilde{\alpha}'(t) \right) \qquad \Longrightarrow \qquad |u_t|_{(s,t)} \le C'_K |d_t \alpha|. \tag{3.7}$$

Thus, by Lemma 3.1,

$$\left|\Pi_{\alpha} - \mathbb{I}\right| = \left|\Pi_{\partial u} - \mathbb{I}\right| \le C_K \int_0^1 \int_a^b |u_s| |u_t| \mathrm{d}s \mathrm{d}t \le C_K' \|\mathrm{d}\alpha\|_1^2 \le C_K'(b-a) \|\mathrm{d}\alpha\|_2^2.$$

Since $\|d\alpha\|_1 \le r_{\exp}^g(K)$, it follows that $|\Pi_{\alpha} - \mathbb{I}| \le C_K \|d\alpha\|_1$.

Corollary 3.3. If (M, g, \exp) is a Riemannian manifold with an exponential-like map and $(E, \langle , \rangle, \nabla)$ is a normed vector bundle with connection over M, for every compact subset $K \subset M$ there exists $C_K \in C^{\infty}(\mathbb{R}; \mathbb{R})$ such that for all $x \in K$ and smooth maps $\tilde{\alpha}: (-\epsilon, \epsilon) \longrightarrow T_x M$ and $\xi: (-\epsilon, \epsilon) \longrightarrow E_x$

$$\left| \frac{D}{\mathrm{d}t} \Big(\Pi_{\tilde{\alpha}(t)} \xi(t) \Big) \right|_{t=0} - \Pi_{\tilde{\alpha}(0)} \xi'(0) \right| \le C_K \Big(|\tilde{\alpha}(0)| \Big) |\tilde{\alpha}(0)| |\tilde{\alpha}'(0)| |\xi(0)|. \tag{3.8}$$

Proof: Define

$$u: [0,1] \times [0,\epsilon/2] \longrightarrow K \subset M$$
 by $u(s,t) = \exp(s\tilde{\alpha}(t))$.

Let $\{v_i\}$ be an orthonormal basis for E_x . Extend each v_i to

$$\zeta_i \in \Gamma(u|_{[0,1]\times t}; E)$$

by parallel-transporting along the curves $s \longrightarrow f(s,t)$. If

$$\xi(t) = \sum_{i=1}^{i=k} f_i(t) v_i \,,$$

where k is the rank of E, then

$$\Pi_{\tilde{\alpha}(t)}\xi(t) = \sum_{i=1}^{i=k} f_i(t)\zeta_i(1,t) \Longrightarrow
\frac{D}{dt} \Big(\Pi_{\tilde{\alpha}(t)}\xi(t) \Big) \Big|_{t=0} = \sum_{i=1}^{i=k} f_i'(0)\zeta_i(1,0) + \sum_{i=1}^{i=k} f_i(0)\frac{D}{dt}\zeta_i(1,t) \Big|_{t=0}
= \Pi_{\tilde{\alpha}(0)}\xi'(0) + \sum_{i=1}^{i=k} f_i(0)\frac{D}{dt}\zeta_i(1,t) \Big|_{t=0}.$$
(3.9)

On the other hand, by (3.1), (3.3), and the first identities in (3.6) and (3.7),

$$\left| \frac{D}{\mathrm{d}t} \zeta_{i}(1,t) \right|_{t=0} = \sum_{j=1}^{j=k} \left| A_{ij}(1,0) \right| \le kC_{K}' \left(|\tilde{\alpha}(0)| \right) \int_{0}^{1} |u_{s}|_{(s,0)} |u_{t}|_{(s,0)} \mathrm{d}s
\le C_{K} \left(|\tilde{\alpha}(0)| \right) |\tilde{\alpha}(0)| |\tilde{\alpha}'(0)|.$$
(3.10)

The claim follows from (3.9) and (3.10).

Remark 3.4. Note that (3.3) is applied with K replaced by the compact set

$$\exp\left(\left\{v\in T_xM\colon x\in K, |v|\leq |\tilde{\alpha}(0)|\right\}\right);$$

thus, the constants $C'_K(|\tilde{\alpha}(0)|)$ and $C_K(|\tilde{\alpha}(0)|)$ may depend on $|\tilde{\alpha}(0)|$. If M is compact, then the first constant does not depend on $|\tilde{\alpha}(0)|$, since (3.3) can then be applied with K = M. The second constant is then also independent of K and $|\tilde{\alpha}(0)|$ if $\exp = \exp^{\nabla}$ for some connection ∇ in TM. So, in this case, the function C_K in (3.8) can be taken to be a constant independent of K.

3.2 Poincare lemmas

Lemma 3.5. If $\zeta: S^1 \longrightarrow \mathbb{R}^k$ is a smooth function such that $\int_0^{2\pi} \zeta(\theta) d\theta = 0$,

$$\int_0^{2\pi} |\zeta(\theta)|^2 d\theta \le \int_0^{2\pi} |\zeta'(\theta)|^2 d\theta.$$

Proof: Write

$$\zeta(\theta) = \sum_{n > -\infty}^{n < \infty} \zeta_n e^{in\theta};$$

see [6, Section 6.16]. Since ζ integrates to 0, $\zeta_0 = 0$. Thus,

$$\int_0^{2\pi} |\zeta(\theta)|^2 d\theta = 2\pi \sum_{n>-\infty}^{n<\infty} |\zeta_n|^2 \le 2\pi \sum_{n>-\infty}^{n<\infty} |n\zeta_n|^2 = \int_0^{2\pi} |\zeta'(\theta)|^2 d\theta.$$

Proposition 3.6. If (M,g) is a Riemannian manifold and $(E, \langle , \rangle, \nabla)$ is a normed vector bundle with connection over M, for every compact subset $K \subset M$ there exists $C_K \in \mathbb{R}^+$ with the following property. If $\alpha \in C^{\infty}(S^1; M)$ is such that $\operatorname{Im} \alpha \subset K$ and $\xi, \zeta \in \Gamma(\alpha; E)$, then

$$\left| \left\langle \left\langle \nabla_{\theta} \xi, \zeta \right\rangle \right| \leq \left\| \nabla_{\theta} \xi \right\|_{2} \left\| \nabla_{\theta} \zeta \right\|_{2} + C_{K} \min \left(\left\| d\alpha \right\|_{1}, \left\| d\alpha \right\|_{2}^{2} \right) \left\| \xi \right\|_{2,1} \left\| \zeta \right\|_{2},$$

where $\nabla_{\theta} \equiv \nabla_{\partial_{\theta}}^{\alpha}$ is the covariant derivative with respect to the oriented unit field on S^1 and all the norms are computed with respect to the standard metric on S^1 .

Proof: Identify $E_{\alpha(0)}$ with \mathbb{R}^k (or \mathbb{C}^k), preserving the metric. Denote by $so(E_{\alpha(0)}) \approx so_k$ (or $u(E_{\alpha(0)}) \approx u_k$) the Lie algebra of the Lie group $SO(E_{\alpha(0)}) \approx SO_k$ (or of $U(E_{\alpha(0)}) \approx U_k$). For each $\chi \in so(E_{\alpha(0)})$ (or $\chi \in u(E_{\alpha(0)})$), let $e^{\chi} \in SO(E_{\alpha(0)})$ (or $e^{\chi} \in U(E_{\alpha(0)})$) be the exponential of χ . Given $v \in E_{\alpha(0)}$, let $\zeta_v(\theta) \in E_{\alpha(\theta)}$ denote the parallel transport of v along the curve $t \longrightarrow \alpha(t)$ with $0 \le t \le \theta$. By Corollary 3.2, there exists $\chi \in so(E_{\alpha(0)})$ (or $\chi \in u(E_{\alpha(0)})$) such that

$$|\chi| \le C_K \min\left(\|\mathrm{d}\alpha\|_1, \|\mathrm{d}\alpha\|_2^2\right) \quad \text{and} \quad \zeta_v(2\pi) = \mathrm{e}^{\chi}\left(\zeta_v(0)\right) = \mathrm{e}^{\chi}(v) \quad \forall v \in E_{\alpha(0)}. \tag{3.11}$$

By the second statement in (3.11),

$$\Psi \colon S^1 \times E_{\alpha(0)} \longrightarrow \alpha^* E \,, \qquad (\theta, v) \longrightarrow \zeta_{e^{-\theta\chi/2\pi}(v)}(\theta) \,,$$

is a smooth isometry. Let $\Phi_2 = \pi_2 \circ \Psi^{-1} : \alpha^* E \longrightarrow E_{\alpha(0)}$ and

$$\bar{\zeta} = \frac{1}{2\pi} \int_0^{2\pi} \{\Phi_2 \zeta\}(\theta) \mathrm{d}\theta \in E_{\alpha(0)}.$$

By Hölder's inequality and Lemma 3.5,

$$\left| \left\langle \left\langle \nabla_{\theta} \xi, \zeta - \Psi \bar{\zeta} \right\rangle \right\rangle \right| \leq \|\nabla_{\theta} \xi\|_{2} \|\zeta - \Psi \bar{\zeta}\|_{2}
= \|\nabla_{\theta} \xi\|_{2} \|\Phi_{2} \zeta - \bar{\zeta}\|_{2} \leq \|\nabla_{\theta} \xi\|_{2} \|\operatorname{d}(\Phi_{2} \zeta)\|_{2}.$$
(3.12)

Note that

$$\|d(\Phi_{2}\zeta)\|_{2} \leq \|\nabla_{\theta}\zeta\|_{2} + |\chi/2\pi| \|\zeta\|_{2}$$

$$\leq \|\nabla_{\theta}\zeta\|_{2} + C_{K} \min(\|d\alpha\|_{1}, \|d\alpha\|_{2}^{2}) \|\zeta\|_{2}.$$
(3.13)

On the other hand, by integration by parts, we obtain

$$\langle\!\langle \nabla_{\theta} \xi, \zeta - \Psi \bar{\zeta} \rangle\!\rangle = \langle\!\langle \nabla_{\theta} \xi, \zeta \rangle\!\rangle + \langle\!\langle \xi, \nabla_{\theta} (\Psi \bar{\zeta}) \rangle\!\rangle. \tag{3.14}$$

Since $\Psi \bar{\zeta}$ is the parallel transport of $e^{\theta \chi/2\pi} \bar{\zeta}$,

$$\left| \langle \langle \xi, \nabla_{\theta}(\Psi \bar{\zeta}) \rangle \rangle \right| \leq \|\xi\|_{2} \|\nabla_{\theta}(\Psi \bar{\zeta})\|_{2} = \|\xi\|_{2} |\chi/2\pi| \|\Psi \bar{\zeta}\|_{2}
\leq C_{K} \min \left(\|d\alpha\|_{1}, \|d\alpha\|_{2}^{2} \right) \|\xi\|_{2} \|\zeta\|_{2}.$$
(3.15)

The proposition follows from equations (3.12)-(3.15).

Let $B_{R,r} \subset \mathbb{R}^2$ denote the open annulus with radii r < R centered at the origin.

Corollary 3.7 (of Lemma 3.5). There exists $C \in C^{\infty}(\mathbb{R}; \mathbb{R})$ such that for all $R \in \mathbb{R}^+$

$$r \in (0, R], \quad \zeta \in C^{\infty}(B_{R,r}; \mathbb{R}^k), \quad \int_{B_{R,r}} \zeta = 0 \quad \Longrightarrow \quad \|\zeta\|_1 \le C(R/r)R^2 \|\mathrm{d}\zeta\|_2.$$

Proof: It is sufficient to assume that k=1. Define

$$\xi \colon S^1 \longrightarrow \mathbb{R}$$
 by $\xi(\theta) = \int_r^R \zeta(\rho, \theta) \rho d\rho$.

By Hölder's inequality and Lemma 3.5,

$$\left(\int_{0}^{2\pi} \left| \int_{r}^{R} \zeta(\rho, \theta) \rho d\rho \right| d\theta \right)^{2} \leq 2\pi \int_{0}^{2\pi} \left| \xi(\theta) \right|^{2} d\theta \leq 2\pi \int_{0}^{2\pi} \left| \xi'(\theta) \right|^{2} d\theta
\leq 2\pi \int_{0}^{2\pi} \left(\int_{r}^{R} \left| d_{(\rho, \theta)} \zeta \right| \rho^{2} d\rho \right)^{2} d\theta
\leq \frac{\pi R^{4}}{2} \int_{0}^{2\pi} \int_{r}^{R} \left| d_{(\rho, \theta)} \zeta \right|^{2} \rho d\rho d\theta = \frac{\pi R^{4}}{2} \|d\zeta\|_{2}^{2}.$$
(3.16)

If the function $\rho \longrightarrow \zeta(\rho, \theta)$ does not change sign on (r, R), then

$$\int_{r}^{R} \left| \zeta(\rho, \theta) \right| \rho d\rho = \left| \int_{r}^{R} \zeta(\rho, \theta) \rho d\rho \right|.$$

On the other hand, if this function vanishes somewhere on (r, R), then

$$\left| \zeta(\rho, \theta) \right| \le \int_r^R \left| \mathbf{d}_{(t,\theta)} \zeta \right| \mathrm{d}t \quad \forall \, \rho \quad \Longrightarrow \quad \int_r^R \left| \zeta(\rho, \theta) \right| \rho \mathrm{d}\rho \le \frac{R^2}{2} \int_r^R \left| \mathbf{d}_{(t,\theta)} \zeta \right| \mathrm{d}t \,.$$

Combining these two cases and using (3.16) and Hölder's inequality, we obtain

$$\int_{0}^{2\pi} \int_{r}^{R} |\zeta(\rho,\theta)| \rho d\rho d\theta \leq \int_{0}^{2\pi} \left| \int_{r}^{R} \zeta(\rho,\theta) \rho d\rho \right| d\theta + \frac{R^{2}}{2} \int_{0}^{2\pi} \int_{r}^{R} |d_{(\rho,\theta)}\zeta| d\rho d\theta
\leq \frac{\sqrt{\pi}R^{2}}{\sqrt{2}} ||d\zeta||_{2} + \frac{R^{2}}{2} ||d\zeta||_{2} \left(\int_{0}^{2\pi} \int_{r}^{R} \rho^{-1} d\rho d\theta \right)^{1/2}
= \sqrt{\frac{\pi}{2}} \left(1 + \sqrt{\ln(R/r)} \right) R^{2} ||d\zeta||_{2}.$$
(3.17)

Remark 3.8. By Corollary 4.7 below, C can in fact be chosen to be a constant function. Corollary 3.7 suffices for gluing J-holomorphic maps in symplectic topology, but Corollary 4.7 leads to a sharper version of Proposition 4.14; see Remark 4.13.

3.3 Exponential-like maps and differentiation

Let (M, g, \exp, ∇) be a smooth Riemannian manifold with an exponential-like map \exp and connection ∇ in TM, which is g-compatible, but not necessarily torsion-free. Let

$$T_{\nabla}(\xi(x),\zeta(x)) \equiv (\nabla_{\xi}\zeta - \nabla_{\zeta}\xi - [\xi,\zeta])|_{x} \quad \forall x \in M, \, \xi,\zeta \in \Gamma(M;TM),$$

be the torsion tensor of ∇ . If $\alpha: (-\epsilon, \epsilon) \longrightarrow M$ is a smooth curve and $\xi \in \Gamma(\alpha; TM)$, put

$$\Phi_{\alpha(0)}\Big(\alpha'(0);\xi(0),\frac{D}{\mathrm{d}s}\xi\Big|_{s=0}\Big) = \Pi_{\xi(0)}^{-1}\bigg(\frac{\mathrm{d}}{\mathrm{d}s}\exp\big(\xi(s)\big)\Big|_{s=0}\bigg) = \Pi_{\xi(0)}^{-1}\big(\{\mathrm{d}_{\xi(0)}\exp\}(\xi'(0))\big),$$

where $\xi'(0) \in T_{\xi(0)}(TM)$ is the tangent vector to the curve $\xi: (-\epsilon, \epsilon) \longrightarrow TM$ at s = 0.

Lemma 3.9. If (M, g, \exp, ∇) is a smooth Riemannian manifold with an exponential-like map and a g-compatible connection, there exists $C \in C^{\infty}(TM; \mathbb{R})$ such that

$$\left| \Phi_x(v; w_0, w_1) - \left(v + w_1 - T_{\nabla}(v, w_0) \right) \right| \le C(w_0) \left(|v| |w_0|^2 + |w_0| |w_1| \right)$$

for all $x \in M$ and $v, w_0, w_1 \in T_xM$.

Proof: Let $\alpha: (-\epsilon, \epsilon) \longrightarrow M$ be a smooth curve and $\xi \in \Gamma(\alpha; TM)$ such that

$$\alpha(0) = x$$
, $\alpha'(0) = v$, $\xi(0) = w_0$, $\frac{D}{ds}\xi(s)\Big|_{s=0} = w_1$.

Put

$$F_{v,w_0,w_1}(t) = \frac{\mathrm{d}}{\mathrm{d}s} \exp\left(t\xi(s)\right)\Big|_{s=0} = \{\mathrm{d}_{tw_0} \exp\}\left(\mathrm{d}_{w_0} m_t(\xi'(0))\right),$$

$$H_{v,w_0,w_1}(t) = \Pi_{tw_0}\left(v + tw_1 - tT_{\nabla}(v,w_0)\right),$$

where $m_t: TM \longrightarrow TM$ is the scalar multiplication by t. Then,

$$F_{v,w_0,w_1}(0) = \frac{\mathrm{d}}{\mathrm{d}s}\alpha(s)\Big|_{s=0} = v = H_{v,w_0,w_1}(0),$$

$$\frac{D}{\mathrm{d}t}F_{v,w_0,w_1}(t)\Big|_{t=0} = \frac{D}{\mathrm{d}s}\frac{\mathrm{d}}{\mathrm{d}t}\exp\left(t\xi(s)\right)\Big|_{t=0}\Big|_{s=0} - T_{\nabla}\big(v,w_0\big) = w_1 - T_{\nabla}(v,w_0) = \frac{D}{\mathrm{d}t}H_{v,w_0,w_1}(t)\Big|_{t=0};$$
see Corollary 3.3. Since

$$F_{\cdot,w_0,\cdot}(t) - H_{\cdot,w_0,\cdot}(t) \in \text{Hom}(T_x M \oplus T_x M, T_{\exp(tw_0)} M),$$

combining the last two equations, we obtain

$$|F_{v,w_0,w_1}(t) - H_{v,w_0,w_1}(t)| \le C(w_0,t)t^2(|v|+|w_1|) \quad \forall \ v,w_0,w_1 \in T_xM, \ x \in M, \ t \in \mathbb{R},$$

where C is a smooth function on $TM \times \mathbb{R}$. Since

$$F_{v,w_0,w_1}(t) - H_{v,w_0,w_1}(t) = F_{v,tw_0,tw_1}(1) - H_{v,tw_0,tw_1}(1),$$

we conclude that there exists $C \in C^{\infty}(TM)$ such that

$$\left| F_{v,w_0,w_1}(1) - H_{v,w_0,w_1}(1) \right| \le C(w_0) \left(|w_0|^2 |v| + |w_0||w_1| \right) \quad \forall \ v, w_0, w_1 \in T_x M, \ x \in M,$$
 as claimed. (3.18)

For any
$$v, w_0, w_1 \in T_x M$$
, let $\tilde{\Phi}_x(v; w_0, w_1) = \Phi_x(v; w_0, w_1) - (v + w_1 - T_{\nabla}(v, w_0))$.

Corollary 3.10. If (M, g, \exp, ∇) is a smooth Riemannian manifold with an exponential-like map and a g-compatible connection, there exists $C \in C^{\infty}(TM \times_M TM; \mathbb{R})$ such that

$$\begin{split} \left| \tilde{\Phi}_{x}(v; w_{0}, w_{1}) - \tilde{\Phi}_{x}(v; w'_{0}, w'_{1}) \right| \\ &\leq C(w_{0}, w'_{0}) \Big(\left(\left(|w_{0}| + |w'_{0}| \right) |v| + |w_{1}| + |w'_{1}| \right) |w_{0} - w'_{0}| + \left(|w_{0}| + |w'_{0}| \right) |w_{1} - w'_{1}| \Big) \end{split}$$

for all $x \in M$ and $v, w_0, w_1, w'_0, w'_1 \in T_x M$.

Proof: By the proof of Lemma 3.9,

$$\tilde{\Phi}(v; w_0, w_1) = \tilde{\Phi}_1(w_0; v) + \tilde{\Phi}_2(w_0; w_1)$$

for some smooth bundle sections $\tilde{\Phi}_1, \tilde{\Phi}_2: TM \longrightarrow \pi_{TM}^* \mathrm{Hom}(TM, TM)$ such that

$$|\tilde{\Phi}_1(w_0;\cdot)| \le C_1(w_0)|w_0|^2$$
, $|\tilde{\Phi}_2(w_0;\cdot)| \le C_2(w_0)|w_0|$ $\forall w_0 \in TM$.

Thus,

$$\begin{aligned} \left| \tilde{\Phi}_1(w_0; \cdot) - \tilde{\Phi}_1(w_0'; \cdot) \right| &\leq C_1'(w_0, w_0') \left(|w_0| + |w_0'| \right) |w_0 - w_0'| \\ \left| \tilde{\Phi}_2(w_0; \cdot) - \tilde{\Phi}_2(w_0'; \cdot) \right| &\leq C_2'(w_0, w_0') |w_0 - w_0'| \end{aligned} \quad \forall \ w_0, w_0' \in T_x M.$$

From the linearity of $\tilde{\Phi}_1(w_0;\cdot)$ and $\tilde{\Phi}_2(w_0;\cdot)$ in the second input, we conclude that

$$\left| \tilde{\Phi}_1(w_0; v) - \tilde{\Phi}_1(w_0'; v) \right| \le C_1'(w_0, w_0') \left(|w_0| + |w_0'| \right) |w_0 - w_0'| |v|,$$

$$\left| \tilde{\Phi}_2(w_0; w_1) - \tilde{\Phi}_2(w_0; w_1') \right| \le C_2'(w_0, w_0') |w_0 - w_0'| |w_1| + C_2(w_0') |w_0'| |w_1 - w_1'|.$$

3.4 Expansion of the $ar{\partial}$ -operator

Let (M, J) and (Σ, \mathfrak{j}) be almost-complex manifolds. If $u: \Sigma \longrightarrow M$ is a smooth map, let

$$\Gamma(u) = \Gamma(\Sigma; u^*TM), \qquad \Gamma_{J,j}^{0,1}(u) = \Gamma(\Sigma; T^*\Sigma^{0,1} \otimes_{\mathbb{C}} u^*TM),$$
$$\bar{\partial}_{J,j}u = \frac{1}{2} (\mathrm{d}u + J \circ \mathrm{d}u \circ \mathfrak{j}) \in \Gamma_{J,j}^{0,1}(u),$$

as in (2.5). If ∇ is a connection in TM, define

$$D_{J,j;u}^{\nabla} \colon \Gamma(u) \longrightarrow \Gamma_{J,j}^{0,1}(u) \qquad \text{by} \qquad D_{J,j;u}^{\nabla} \xi = \frac{1}{2} \left(\nabla^u \xi + J \nabla_j^u \xi \right) - \frac{1}{2} \left(T_{\nabla}(\mathrm{d}u, \xi) + J T_{\nabla}(\mathrm{d}u \circ \mathfrak{j}, \xi) \right).$$

If in addition exp: $TM \longrightarrow M$ is an exponential-like map and $\nabla J = 0$, define

$$\exp_{u} \colon \Gamma(u) \longrightarrow C^{\infty}(\Sigma; M), \quad \bar{\partial}_{u}, N_{\exp}^{\nabla} \colon \Gamma(u) \longrightarrow \Gamma_{J,j}^{0,1}(u) \quad \text{by}$$

$$\left\{ \exp_{u}(\xi) \right\}(z) = \exp\left(\xi(z)\right) \quad \forall z \in \Sigma, \quad \left\{ \bar{\partial}_{u} \xi \right\}_{z}(v) = \Pi_{\xi(z)}^{-1} \left(\left\{ \bar{\partial}_{J,j}(\exp_{u}(\xi)) \right\}_{z}(v) \right) \quad \forall z \in \Sigma, \ v \in T_{z} \Sigma,$$

$$\bar{\partial}_{u} \xi = \bar{\partial}_{J,j} u + D_{J,j;u}^{\nabla} \xi + N_{\exp}^{\nabla}(\xi).$$

Lemma 3.11. If (M, J, g, \exp, ∇) is an almost-complex Riemannian manifold with an exponentiallike map and a g-compatible connection in (TM, J), there exists $C \in C^{\infty}(TM \times_M TM; \mathbb{R})$ with the following property. If (Σ, \mathfrak{j}) is an almost complex manifold, $u : \Sigma \longrightarrow M$ is a smooth map, and $\xi, \xi' \in \Gamma(u)$, then

$$\begin{split} \Big| \Big\{ N_{\text{exp}}^{\nabla}(\xi) \big\}_z(v) - \Big\{ N_{\text{exp}}^{\nabla}(\xi') \big\}_z(v) \Big| &\leq C \big(\xi(z), \xi'(z) \big) \Big(\big(|\xi(z)| + |\xi'(z)| \big) \big(|\nabla_v(\xi - \xi')| + |\nabla_{jv}(\xi - \xi')| \big) \\ &+ \big(\big(|\mathrm{d}_z u(v)| + |\mathrm{d}_z u(\mathrm{j}v)| \big) \big(|\xi(z)| + |\xi'(z)| \big) + \big(|\nabla_v \xi| + |\nabla_{jv} \xi| + |\nabla_v \xi'| + |\nabla_{jv} \xi| \big) \Big) \big| \xi(z) - \xi'(z) \Big| \Big) \end{split}$$

for all $z \in \Sigma$, $v \in T_z \Sigma$. Furthermore, $N_{\text{exp}}^{\nabla}(0) = 0$.

Proof: Since the connection ∇ commutes with J, so does the parallel transport Π . Thus, with notation as in Section 3.3,

$$\left\{N_{\mathrm{exp}}^{\nabla}(\xi)\right\}_{z}(v) = \frac{1}{2} \left(\tilde{\Phi}\left(\mathrm{d}_{z}u(v); \xi(z), \nabla_{v}\xi\right) + J\left(u(z)\right)\tilde{\Phi}\left(\mathrm{d}_{z}u(\mathrm{j}v); \xi(z), \nabla_{\mathrm{j}v}\xi\right)\right).$$

The claim now follows from Corollary 3.10.

Definition 3.12. Let M be a smooth manifold and $(E, \langle, \rangle, \nabla)$ a normed vector bundle with connection over M. If $C_0 \in \mathbb{R}^+$, (Σ, \mathfrak{j}) is an almost complex manifold, and $u : \Sigma \longrightarrow M$ is a smooth map, norms $\|\cdot\|_{p,1}$ and $\|\cdot\|_p$ on $\Gamma(u; E)$ and $\Gamma^1(u; E)$, respectively, are C_0 -admissible if for all $\xi \in \Gamma(u; E)$, $\eta \in \Gamma^1(u; E)$, and every continuous function $f : \Sigma \longrightarrow \mathbb{R}$,

$$\|f\eta\|_p \leq \|f\|_{C^0} \|\eta\|_p, \quad \|\eta \circ \mathfrak{j}\|_p = \|\eta\|_p, \quad \|\nabla^u \xi\|_p \leq \|\xi\|_{p,1}, \quad \|\xi\|_{C^0} \leq C_0 \|\xi\|_{p,1}.$$

Proposition 3.13. If (M, J, g, \exp, ∇) is an almost-complex Riemannian manifold with an exponential-like map and a g-compatible connection in (TM, J), for every compact subset $K \subset M$ there exists $C_K \in C^{\infty}(\mathbb{R}; \mathbb{R})$ with the following property. If (Σ, \mathfrak{j}) is an almost complex manifold, $u: \Sigma \longrightarrow M$ is a smooth map, and $\|\cdot\|_{p,1}$ and $\|\cdot\|_p$ are C_0 -admissible norms on $\Gamma(u; TM)$ and $\Gamma^1(u; TM)$, respectively, then

$$||N_{\text{exp}}^{\nabla}(\xi) - N_{\text{exp}}^{\nabla}(\xi')||_{p} \le C_{K} (C_{0} + ||du||_{p} + ||\xi||_{p,1} + ||\xi'||_{p,1}) (||\xi||_{p,1} + ||\xi'||_{p,1}) ||\xi - \xi'||_{p,1}$$

for all $\xi, \xi' \in \Gamma(u)$. Furthermore, $N_{\exp}^{\nabla}(0) = 0$. If the g-ball $B_{g;\delta}(u(z))$ of radius δ around f(z) for some $z \in \Sigma$ is isomorphic to an open subset of \mathbb{C}^n and $|\xi(z)| < \delta$, then $\{N_{\exp}^{\nabla}\xi\}_z = 0$.

Proof: The first two statements follow from Lemma 3.11 and Definition 3.12. The last claim is clear from the definition of N_{exp}^{∇} .

Remark 3.14. As the notation suggests, one possibility for the norms $\|\cdot\|_{p,1}$ and $\|\cdot\|_p$ is the usual Sobolev L_1^p and L^p -norms with respect to some Riemannian metric on Σ , where $p > \dim_{\mathbb{R}} \Sigma$. Another natural possibility in the $\dim_{\mathbb{R}} \Sigma = 2$ case is the modified Sobolev norms introduced in [3, Section 3]; these are particularly suited for gluing pseudo-holomorphic curves. By Proposition 4.10 below, in the $\dim_{\mathbb{R}} \Sigma = 2$ case the constant C_0 itself is a function of $\|du\|_p$ only for either of these two choices of norms.

Remark 3.15. By Proposition 3.13, the operator $D_{J,j;u}^{\nabla}$ defined above is a linearization of the $\bar{\partial}$ -operator on the space of smooth maps to M at u. If ∇' is any connection in TM, the connection

$$\nabla \colon \Gamma(M;TM) \longrightarrow \Gamma(M;T^*M \otimes_{\mathbb{R}} TM), \quad \nabla_v \xi = \frac{1}{2} \Big(\nabla_v' \xi - J \nabla_v' (J\xi) \Big) \quad \forall \, v \in TM, \, \xi \in \Gamma(M;TM),$$

is *J*-compatible. If in addition ∇' and *J* are compatible with a Riemannian metric *g* on *M*, then so is ∇ . If ∇' is also the Levi-Civita connection of the metric *g* (i.e. $T_{\nabla'} = 0$),

$$T_{\nabla}(v,w) = \frac{1}{2} \big(J(\nabla'_w J)v - J(\nabla'_v J)w \big) \qquad \forall v, w \in T_x M, \ x \in M.$$

If the two-form $\omega(\cdot,\cdot) \equiv g(J\cdot,\cdot)$ is closed as well, then

$$\nabla'_{Jv}J = -J\nabla'_vJ \qquad \forall v \in TM$$

by [4, (C.7.5)] and thus

$$T_{\nabla}(v,w) = -\frac{1}{4} \left(J(\nabla'_v J)w - J(\nabla'_w J)v - (\nabla'_{Jv} J)w + (\nabla'_{Jw} J)v \right) = -A_J(v,w) \quad \forall v, w \in T_x M, \ x \in M,$$

where A_J is the Nijenhuis tensor of J as in (2.27). The operator $D_{J,i;u}^{\nabla}$ then becomes

$$D_{J,j;u}^{\nabla} \colon \Gamma(u) \longrightarrow \Gamma_{J,j}^{0,1}(u), \qquad D_{J,j;u}^{\nabla} \xi = \bar{\partial}_{\nabla^u} \xi + A_J(\partial_{J,j} u, \xi), \tag{3.19}$$

where

$$\bar{\partial}_{\nabla^{u}}\xi = \frac{1}{2} (\nabla^{u}\xi + J\nabla^{u}_{j}\xi) \in \Gamma^{0,1}_{J,j}(u),$$

$$\partial_{J,j}u = \frac{1}{2} (\mathrm{d}u - J \circ \mathrm{d}u \circ \mathfrak{j}) \in \Gamma(\Sigma; T^{*}\Sigma^{1,0} \otimes_{\mathbb{C}} u^{*}TM)$$

This agrees with [4, (3.1.5)], since the Nijenhuis tensor of J is defined to be $-4A_J$ in [4, p18].

4 Sobolev and elliptic inequalities

This appendix refines, in the n=2 case, the proofs of Sobolev Embedding Theorems given in [5] to obtain a C^0 -estimate in Proposition 4.10 and elliptic estimates for the $\bar{\partial}$ -operator in Propositions 4.14 and 4.16. If $R, r \in \mathbb{R}$, let

$$B_R = \{x \in \mathbb{R}^2 : |x| < R\}, \qquad B_{R,r} = B_R - \bar{B}_r, \qquad \tilde{B}_{R,r} = B_R - B_r.$$

4.1 Eucledian case

If ξ is an \mathbb{R}^k -valued function defined on a subset B of \mathbb{R}^2 , let $\operatorname{supp}_{\mathbb{R}^2}(\xi)$ be the closure of $\operatorname{supp}(\xi) \subset B$ in \mathbb{R}^2 . If U is an open subset of \mathbb{R}^2 , $\xi \in C^{\infty}(U; \mathbb{R}^k)$, and $p \ge 1$, let

$$\|\xi\|_p \equiv \left(\int_U |\xi|^p\right)^{1/p}, \qquad \|\xi\|_{p,1} \equiv \|\xi\|_p + \|\mathrm{d}\xi\|_p,$$

be the usual Sobolev norms of ξ .

Lemma 4.1. For every bounded convex domain $\mathcal{D} \subset \mathbb{R}^2$, $\xi \in C^{\infty}(\mathcal{D}; \mathbb{R}^k)$, and $x \in \mathcal{D}$,

$$\left|\xi_{\mathcal{D}} - \xi(x)\right| \le \frac{2r_0^2}{|\mathcal{D}|} \int_{\mathcal{D}} |\mathbf{d}_y \xi| |y - x|^{-1} dy,$$

where $2r_0$ is the diameter of \mathcal{D} , $|\mathcal{D}|$ is the area of \mathcal{D} , and

$$\xi_{\mathcal{D}} = \frac{1}{|\mathcal{D}|} \left(\int_{\mathcal{D}} \xi(y) dy \right)$$

is the average value of ξ on \mathcal{D} .

Proof: For any $y \in \mathcal{D}$,

$$\xi(y) - \xi(x) = \int_0^1 \frac{\mathrm{d}}{\mathrm{d}t} \xi(x + t(y - x)) dt = \int_0^1 d_{x + t(y - x)} \xi(y - x) dt.$$

Putting $g(z) = |d_z \xi|$ if $z \in \mathcal{D}$ and g(z) = 0 otherwise, we obtain

$$\left|\xi_{\mathcal{D}} - \xi(x)\right| \leq \frac{1}{|\mathcal{D}|} \int_{y \in \mathcal{D}} |\xi(y) - \xi(x)| \mathrm{d}y \leq \frac{1}{|\mathcal{D}|} \int_{y \in \mathcal{D}} \int_{0}^{\infty} g\left(x + t(y - x)\right) |y - x| \mathrm{d}t \mathrm{d}y.$$

Rewriting the last integral in polar coordinates (r, θ) centered at x, we obtain

$$\begin{aligned} \left| \xi_{\mathcal{D}} - \xi(x) \right| &\leq \frac{1}{|\mathcal{D}|} \int_{0}^{2\pi} \int_{0}^{2r_{0}} \int_{0}^{\infty} g(tr, \theta) r^{2} dt dr d\theta \\ &= \frac{1}{|\mathcal{D}|} \int_{0}^{2\pi} \int_{0}^{2r_{0}} \int_{0}^{\infty} g(t, \theta) r dt dr d\theta = \frac{2r_{0}^{2}}{|\mathcal{D}|} \int_{0}^{2\pi} \int_{0}^{\infty} g(t, \theta) dt d\theta \\ &= \frac{2r_{0}^{2}}{|\mathcal{D}|} \int_{\mathcal{D}} |d_{y}\xi| |y-x|^{-1} dy. \end{aligned}$$

Corollary 4.2. For every p>2, there exists $C_p>0$ such that

$$r \in [0, R/2], \quad \xi \in C^{\infty}(B_{R,r}; \mathbb{R}^k) \qquad \Longrightarrow \qquad |\xi(x) - \xi(y)| \le C_p R^{\frac{p-2}{p}} ||d\xi||_p \quad \forall x, y \in B_{R,r}.$$

Proof: For any $x \in B_{R,r}$, put

$$\mathcal{D}_x = \{ y \in B_{R,r} : \langle x, |x|y - rx \rangle > 0 \}.$$

If $x \neq 0$, \mathcal{D}_x is the part of the annulus on the same side of the line $\langle x, y - rx/|x| \rangle = 0$ as x; see Figure 2. In particular,

$$\operatorname{diam}(\mathcal{D}_x) \le 2R$$
, $|\mathcal{D}_x| \ge \left(\frac{\pi}{3} - \frac{\sqrt{3}}{4}\right)R^2$.

Thus, by Lemma 4.1 and Hölder's inequality,

$$|\xi(x) - \xi_{\mathcal{D}_x}| \le 12 \int_{y \in \mathcal{D}_x} |d_y \xi| |y - x|^{-1} dy$$

$$\le 12 \left(\int_{y \in B_{2R}(x)} |y - x|^{-\frac{p}{p-1}} \right)^{\frac{p-1}{p}} ||d\xi||_p \le C_p R^{\frac{p-2}{p}} ||d\xi||_p,$$
(4.1)

since $\frac{p}{p-1} < 2$. Let

$$x_{\pm} = (\pm (R-r)/2, 0), \quad y_{\pm} = (0, \pm (R-r)/2).$$

Since each of the convex regions $\mathcal{D}_{x_{\pm}}$ intersects $\mathcal{D}_{y_{+}}$ and $\mathcal{D}_{y_{-}}$ and \mathcal{D}_{x} intersects at least one (in fact precisely two if $r \neq 0$) of these four convex regions for every $x \in B_{R,r}$,

$$\left| \xi(x) - \xi(y) \right| \le 8C_p R^{\frac{p-2}{p}} \| d\xi \|_p \quad \forall x, y \in B_{R,r}$$

by (4.1) and triangle inequality.

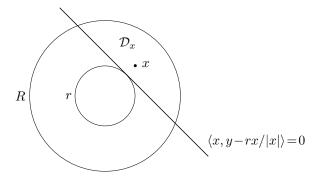


Figure 2: A convex region \mathcal{D}_x of the annulus $\mathcal{D}_{R,r}$ containing x

Corollary 4.3. For every p>2, there exists $C_p \in C^{\infty}(\mathbb{R}^+;\mathbb{R})$ such that

$$r \in [0, R/2], \quad \xi \in C^{\infty}(B_{R,r}; \mathbb{R}^k) \implies \|\xi\|_{C^0} \le C_p(R) \|\xi\|_{p,1}.$$

Proof: By Corollary 4.2 and Hölder's inequality, for every $x \in B_{R,r}$

$$|\xi(x)| \leq |\xi_{B_{R,r}}| + C_p R^{\frac{p-2}{p}} ||d\xi||_p \leq \frac{1}{|B_{R,r}|} ||\xi||_1 + C_p R^{\frac{p-2}{p}} ||d\xi||_p$$

$$\leq |B_{R,r}|^{-\frac{1}{p}} ||\xi||_p + C_p R^{\frac{p-2}{p}} ||d\xi||_p \leq (1 + C_p) R^{-\frac{2}{p}} (||\xi||_p + R||d\xi||_p).$$

$$(4.2)$$

Lemma 4.4. For all R > 0 and $r \in [0, R)$,

$$\zeta \in C^{\infty}(B_{R,r}; \mathbb{R}^k), \quad \sup_{\mathbb{R}^2}(\zeta) \subset \tilde{B}_{R,r} \implies \|\zeta\|_2 \le \|\mathrm{d}\zeta\|_1.$$

Proof: Such a function ζ can be viewed as a function on the complement of the ball B_r in \mathbb{R}^2 . Since ζ vanishes at infinity, for any $(x,y) \in B_{R,r}$

$$\zeta(x,y) = \begin{cases} \int_{-\infty}^{x} \zeta_s(s,y) ds, & \text{if } x \le 0; \\ -\int_{x}^{\infty} \zeta_s(s,y) ds, & \text{if } x \ge 0; \end{cases} \qquad \zeta(x,y) = \begin{cases} \int_{-\infty}^{y} \zeta_t(x,t) dt, & \text{if } y \le 0; \\ -\int_{y}^{\infty} \zeta_t(x,t) dt, & \text{if } y \ge 0. \end{cases}$$

Taking the absolute value in these equations, we obtain

$$\left|\zeta(x,y)\right| \le \int_{-\infty}^{\infty} \left| \mathbf{d}_{(s,y)} \zeta \right| \mathrm{d}s \quad \text{and} \quad \left|\zeta(x,y)\right| \le \int_{-\infty}^{\infty} \left| \mathbf{d}_{(x,t)} \zeta \right| \mathrm{d}t,$$
 (4.3)

where we formally set ζ and $d\zeta$ to be zero on the smaller disk. Multiplying the two inequalities in (4.3) and integrating with respect to x and y, we conclude

$$\int_{-\infty}^{\infty} \int_{-\infty}^{\infty} |\zeta(x,y)|^2 dx dy \le \left(\int_{-\infty}^{\infty} \int_{-\infty}^{\infty} |d_{(x,y)}\zeta| dx dy\right)^2,$$

as claimed.

Corollary 4.5. For all $p, q \ge 1$ with $1-2/p \ge -2/q$, there exists $C_{p,q} \in \mathbb{R}^+$ such that

$$r \in [0, R), \quad \xi \in C^{\infty}(B_{R,r}; \mathbb{R}^k), \quad \sup_{\mathbb{R}^2}(\xi) \subset \tilde{B}_{R,r} \implies \|\xi\|_q \le C_{p,q} R^{1 - \frac{2}{p} + \frac{2}{q}} \|d\xi\|_p.$$

Proof: We can assume that k=1. For $\epsilon > 0$, let $\zeta_{\epsilon} = (\xi^2 + \epsilon)^{\frac{q}{4}} - \epsilon^{\frac{q}{4}}$. By Lemma 4.4 and Hölder's inequality,

$$\|\xi\|_{q}^{q} \leq \|\zeta_{\epsilon} + \epsilon^{\frac{q}{4}}\|_{2}^{2} \leq 2\|\mathrm{d}\zeta_{\epsilon}\|_{1}^{2} + 2\epsilon^{\frac{q}{2}}\pi R^{2} = 2\|\frac{q}{2}(\xi^{2} + \epsilon)^{\frac{q}{4} - 1}\xi\mathrm{d}\xi\|_{1}^{2} + 2\epsilon^{\frac{q}{2}}\pi R^{2}$$

$$\leq q^{2}\|(\xi^{2} + \epsilon)^{\frac{q}{4} - \frac{1}{2}}\mathrm{d}\xi\|_{1}^{2} + 2\epsilon^{\frac{q}{2}}\pi R^{2} \leq q^{2}\|\mathrm{d}\xi\|_{p}^{2}\|(\xi^{2} + \epsilon)^{\frac{q-2}{4}}\|_{\frac{p}{p-1}}^{2} + 2\epsilon^{\frac{q}{2}}\pi R^{2}.$$

$$(4.4)$$

Note that

$$1 - \frac{2}{p} = -\frac{2}{q} \implies \frac{q-2}{4} \frac{p}{p-1} = \frac{q-2}{4} \frac{2q}{q-2} = \frac{q}{2}.$$

Thus, letting ϵ go to zero in (4.4), we obtain

$$\|\xi\|_q^q \le q^2 \|\mathrm{d}\xi\|_p^2 \|\xi\|_q^{q-2} \implies \|\xi\|_q \le q \|\mathrm{d}\xi\|_p.$$

The case $1 - \frac{2}{p} > -\frac{2}{q}$ follows by Hölder's inequality.

Remark 4.6. By Hölder's inequality, the constant $C_{p,q}$ can be taken to be

$$C_{p,q} = \max(2,q)\pi^{\frac{1}{2}\left(1-\frac{2}{p}+\frac{2}{q}\right)}$$
.

Corollary 4.7 (of Lemmas 4.1, 4.4). There exists C > 0 such that for all $R \in \mathbb{R}^+$

$$r \in [0, R], \quad \zeta \in C^{\infty}(B_{R,r}; \mathbb{R}^k), \quad \int_{B_{R,r}} \zeta = 0 \qquad \Longrightarrow \qquad \|\zeta\|_1 \le CR^2 \|\mathrm{d}\zeta\|_2.$$

Proof: (1) If $\zeta \in C^{\infty}(B_{R,r}; \mathbb{R}^k)$ integrates to 0 over its domain, then so does the function

$$\tilde{\zeta} \in C^{\infty}(B_{1,r/R}; \mathbb{R}^k), \qquad \tilde{\zeta}(z) = \zeta(Rz).$$

Furthermore, $\|\tilde{\zeta}\|_1 = \|\zeta\|_1/R^2$ and $\|d\tilde{\zeta}\|_2 = \|d\zeta\|_2$. Thus, it is sufficient to prove the claim for R = 1. (2) If r = 0, for some open half-disk $\mathcal{D} \subset B_{1,0}$

$$\int_{\mathcal{D}} \zeta = 0, \qquad \|\zeta|_{\mathcal{D}}\|_{1} \ge \frac{1}{2} \|\zeta\|_{1}. \tag{4.5}$$

By the first condition, Lemma 4.1, and Hölder's inequality

$$\|\zeta|_{\mathcal{D}}\|_1 \le \frac{4}{\pi} \int_{\mathcal{D}} \int_{\mathcal{D}} |\mathrm{d}_y \zeta| |y - x|^{-1} \mathrm{d}y \mathrm{d}x \le 16 \int_{\mathcal{D}} |\mathrm{d}_y \zeta| \mathrm{d}y \le 8\sqrt{2\pi} \|\mathrm{d}\zeta\|_2.$$

Along with the second assumption in (4.5), this implies the claim for r=0 with $C=16\sqrt{2\pi}$. (3) Let $\beta: \mathbb{R} \longrightarrow [0,1]$ be a smooth function such that

$$\beta(t) = \begin{cases} 1, & \text{if } t \le 1/2; \\ 0, & \text{if } t \ge 1. \end{cases}$$

It remains to prove the claim for all r>0 and R=1. By (3.17), we can assume that

$$r \le \frac{1}{48\sqrt{3\pi}\|\beta'\|_{C^0}} < \frac{1}{96\sqrt{3\pi}}.$$
 (4.6)

We first consider the case

$$\|\zeta|_{B_{2r,r}}\|_1 \ge \frac{1}{25} \|\zeta\|_1.$$
 (4.7)

Using polar coordinates, define $\tilde{\zeta} \in C^{\infty}(B_{1,r}; \mathbb{R}^k)$ by

$$\tilde{\zeta}(\rho,\theta) = \beta(\rho)\zeta(\rho,\theta).$$

By Hölder's inequality and Lemma 4.4,

$$\|\zeta|_{B_{2r,r}}\|_{1} \leq \sqrt{3\pi}r\|\tilde{\zeta}\|_{2} \leq \sqrt{3\pi}r\|\mathrm{d}\tilde{\zeta}\|_{1} \leq \sqrt{3\pi}r(\|\mathrm{d}\zeta\|_{1} + \|\beta'\|_{C^{0}}\|\zeta|_{B_{1,1/2}}\|_{1}).$$

Along with the assumptions (4.6) and (4.7), this implies the bound with

$$C = 25 \frac{\sqrt{3\pi}r}{1 - 24\sqrt{3\pi}\|\beta\|_{C^0}r} \le \frac{25}{48}.$$

Finally, suppose

$$\|\zeta|_{B_{2r,r}}\|_1 \le \frac{1}{25} \|\zeta\|_1.$$
 (4.8)

Split the annulus $B_{1,r}$ into 3 wedges of equal area; split each wedge into a large convex outer portion and a small inner portion by drawing the line segment tangent to the circle of radius r and with the end points on the sides of the wedges 2r from the center as in Figure 3. By (4.8),

$$A \equiv \|\zeta|_{\mathcal{D}_{+}}\|_{1} \ge \frac{8}{25} \|\zeta\|_{1} \tag{4.9}$$

for the outer piece \mathcal{D}_+ of some wedge \mathcal{D}_- . If

$$\left| \int_{\mathcal{D}_+} \zeta \right| \le \frac{3}{10} A,$$

then by Lemma 4.1, (4.6), and Hölder's inequality,

$$A \leq \frac{3}{10}A + \frac{2\left(\frac{\sqrt{3}}{2}\right)^2}{\frac{\pi}{3}\left(1 - \left(\frac{1}{96\sqrt{3\pi}}\right)^2\right)} \int_{\mathcal{D}_+} \int_{\mathcal{D}_+} |d_y\zeta| |y - x|^{-1} dy dx$$
$$\leq \frac{3}{10}A + \frac{9}{2\pi} \cdot \frac{7\sqrt{2}}{9} \cdot 2\pi\sqrt{3} \int_{\mathcal{D}_+} |d_y\zeta| dy \leq \frac{3}{10}A + 7\sqrt{2\pi} ||d\zeta||_2.$$

Along with the assumption (4.9), this implies the bound with $C = 125\sqrt{2\pi}/4$. If

$$\left| \int_{\mathcal{D}_+} \zeta \right| \ge \frac{3}{10} A \,,$$

then by (4.8), (4.9), and (3.16),

$$A \leq \|\xi|_{\mathcal{D}}\|_{1} \leq \|\zeta|_{\mathcal{D}}\|_{1} - \left|\int_{\mathcal{D}} \zeta\right| + \int_{0}^{2\pi} \left|\int_{r}^{1} \zeta(\rho, \theta) \rho d\rho\right| d\theta$$
$$\leq \left(A + \frac{1}{8}A\right) - \left(\frac{3}{10}A - \frac{1}{8}A\right) + \sqrt{\frac{\pi}{2}} \|d\zeta\|_{2} = \frac{19}{20}A + \sqrt{\frac{\pi}{2}} \|d\zeta\|_{2}.$$

Along with the assumption (4.9), this implies the bound with $C=125\sqrt{2\pi}/4$. Since β can be chosen so that $\|\beta'\|_{C^0} < 3$ (actually arbitrarily close to 2), comparing with (3.17) for $R/r = 144\sqrt{3\pi}$ we conclude that the claim holds with $C=125\sqrt{2\pi}/4$ for all r.

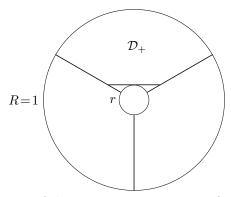


Figure 3: A large convex region \mathcal{D}_+ of an annulus \mathcal{D}

4.2 Bundle sections along smooth maps

Let (M,g) be a Riemannian manifold and $(E,\langle,\rangle,\nabla)$ a normed vector bundle with connection over M. If $u \in C^{\infty}(\tilde{B}_{R,r};M)$, $\xi \in \Gamma(u;E)$, and $p \ge 1$, let

$$\|\xi\|_p \equiv \left(\int_{\tilde{B}_{R,r}} |\xi|^p\right)^{1/p}, \qquad \|\xi\|_{p,1} \equiv \|\xi\|_p + \|\nabla^u \xi\|_p.$$

Lemma 4.8. If (M,g) is a Riemannian manifold, $(E, \langle , \rangle, \nabla)$ is a normed vector bundle with connection over M, and $p, q \geq 1$ are such that $1-2/p \geq -2/q$, for every compact subset $K \subset M$ there exists $C_{K;p,q} \in \mathbb{R}^+$ with the following property. If $R \in \mathbb{R}^+$, $r \in [0,R)$, $u \in C^{\infty}(\tilde{B}_{R,r};M)$ is such that $\operatorname{Im} u \subset K$, and $\xi \in \Gamma_c(u;E)$, then

$$\|\xi\|_q \le C_{K;p,q} R^{1-\frac{2}{p}+\frac{2}{q}} (\|\nabla^u \xi\|_p + \|\xi \otimes \mathrm{d}u\|_p).$$

Proof: Let exp: $TM \longrightarrow M$ be an exponential-like map and $\{U_i : i \in [N]\}$ a finite open cover of K such that the g-diameter of each set U_i is at most $r_{\exp}^g(K)/2$. Let $\{W_i : i \in [N]\}$ be an open cover of K such that $\overline{W}_i \subset U_i$. Choose smooth functions $\eta_i : M \longrightarrow [0,1]$ such that $\eta_i = 1$ on W_i and $\eta_i = 0$ outside of U_i . For each $i \in [N]$, pick $x_i \in W_i$. For each $z \in u^{-1}(U_i) \subset \tilde{B}_{R,r}$, define $\tilde{u}_i(z) \in T_{x_i}M$ and $\xi_i(z) \in E_{x_i}$ by

$$\exp_{x_i} \tilde{u}_i(z) = u(z), \quad |\tilde{u}_i(z)| < r_{\exp}(x_i); \qquad \Pi_{\tilde{u}_i(z)} \xi_i(z) = \xi(z).$$

For any $z \in B_{R,r}$, put $\tilde{\xi}_i(z) = \eta_i(u(z))\xi_i(z)$. Since $\tilde{\xi}_i \in C_c^{\infty}(\tilde{B}_{R,r}; E_{x_i})$, by Corollary 4.5 there exists $C_{i;p,q} > 0$ such that

$$\|\xi|_{u^{-1}(W_i)}\|_q = \|\tilde{\xi}_i|_{u^{-1}(W_i)}\|_q \le \|\tilde{\xi}_i\|_q \le C_{i;p,q} R^{1-\frac{2}{p}+\frac{2}{q}} \|d\tilde{\xi}_i\|_p.$$

$$(4.10)$$

Since $d\tilde{\xi}_i = (d\eta_i \circ du)\xi_i + (\eta \circ u)d\xi_i$ on $u^{-1}(U_i)$ and vanishes outside of $u^{-1}(U_i)$,

$$\|d\tilde{\xi}_i\|_p \le \|d\xi_i|_{u^{-1}(U_i)}\|_p + C_i\|\xi_i \otimes du\|_p. \tag{4.11}$$

On the other hand, by Corollary 3.3, if $u(z) \in U_i$

$$\left| \nabla^{u} \xi|_{z} - \Pi_{\tilde{u}_{i}(z)} \circ d_{z} \xi_{i} \right| \leq C_{K} |d_{z} u| |\xi(z)|. \tag{4.12}$$

Combining equations (4.10)-(4.12), we obtain

$$\|\xi|_{u^{-1}(W_i)}\|_q \le \tilde{C}_{i;p,q} R^{1-\frac{2}{p}+\frac{2}{q}} (\|\xi\|_{p,1} + \|\xi \otimes du\|_p).$$

The claim follows by summing the last inequality over all i.

Lemma 4.9. If (M,g) is a Riemannian manifold, $(E, \langle , \rangle, \nabla)$ is a normed vector bundle with connection over M, and p > 2, for every compact subset $K \subset M$ there exists $C_{K;p} \in C^{\infty}(\mathbb{R}^+;\mathbb{R})$ with the following property. If $R \in \mathbb{R}^+$, $r \in [0, R/2]$, $u \in C^{\infty}(B_{R,r}; M)$ is such that $\operatorname{Im} u \subset K$, and $\xi \in \Gamma(u; E)$, then

$$\|\xi\|_{C^0} \le C_{K;p}(R) (\|\xi\|_{p,1} + \|\xi \otimes \mathrm{d}u\|_p).$$

Proof: We continue with the setup in the proof of Lemma 4.8. By Corollary 4.3,

$$\|\xi|_{u^{-1}(W_i)}\|_{C^0} \le \|\tilde{\xi}_i\|_{C^0} \le C_{i;p}(R)\|\tilde{\xi}_i\|_{p,1} \le C_{i;p}(R)(\|\xi|_{u^{-1}(U_i)}\|_p + \|\mathrm{d}\tilde{\xi}_i\|_p).$$

As above, we obtain

$$\|\mathrm{d}\tilde{\xi}_i\|_p \le C_i (\|\nabla^u \xi\|_p + \|\xi \otimes \mathrm{d}u\|_p),$$

and the claim follows.

Proposition 4.10. If (M, g) is a Riemannian manifold, $(E, \langle , \rangle, \nabla)$ is a normed vector bundle with connection over M, and p > 2, for every compact subset $K \subset M$ there exists $C_{K,p} \in C^{\infty}(\mathbb{R}^+ \times \mathbb{R}; \mathbb{R})$ with the following property. If $R \in \mathbb{R}^+$, $r \in [0, R/2]$, $u \in C^{\infty}(B_{R,r}; M)$ is such that $\operatorname{Im} u \subset K$, and $\xi \in \Gamma_c(u; E)$, then

$$\|\xi\|_{C^0} \le C_{K,p}(R, \|\mathrm{d}u\|_p) \|\xi\|_{p,1}.$$

The same statement holds if $B_{R,r}$ is replaced by a fixed compact Riemann surface (Σ, g_{Σ}) .

Proof: By Lemma 4.9 applied with $\tilde{p} = (p+2)/2$ and Hölder's inequality,

$$\|\xi\|_{C^0} \le C_{K;\tilde{p}}(R) \left(\|\xi\|_{\tilde{p},1} + \|\xi \otimes du\|_{\tilde{p}} \right) \le \tilde{C}_{K;\tilde{p}}(R) \left(\|\xi\|_{p,1} + \|du\|_{p} \|\xi\|_{q_1} \right), \tag{4.13}$$

where $q_1 = p(p+2)/(p-2)$. If $q_1 \le p$, then the proof is complete. Otherwise, apply Lemma 4.8 with $p_1 = 2q_1/(q_1+2)$ and Hölder's inequality:

$$\|\xi\|_{q_1} \le C_{K;p_1,q_1}(R) (\|\xi\|_{p_1,1} + \|\xi \otimes du\|_{p_1}) \le C_{K;1}(R) (\|\xi\|_{p,1} + \|du\|_p \|\xi\|_{q_2}), \tag{4.14}$$

where $q_2 = pp_1/(p-p_1)$. If $q_2 \le p$, then the claim follows from equations (4.13) and (4.14). Otherwise, we can continue and construct sequences $\{p_i\}, \{q_i\}, \{C_{K,i}\}$ such that

$$p_i = \frac{2q_i}{q_i + 2}, \quad q_{i+1} = \frac{pp_i}{p - p_i};$$
 (4.15)

$$\|\xi\|_{q_i} \le C_{K;i}(R) (\|\xi\|_{p,1} + \|\mathrm{d}u\|_p \|\xi\|_{q_{i+1}}).$$
 (4.16)

The recursion (4.15) implies that

$$q_{i+1} = \frac{2p}{2p + (p-2)q_i}q_i \implies \text{if } q_i > 0, \text{ then } 0 < q_{i+1} < q_i.$$

Thus, if $q_i > 2$ for all i, then the sequence $\{q_i\}$ must have a limit $q \ge 2$ with

$$q = \frac{2p}{2p + (p-2)q}q \implies (p-2)q = 0 \implies q = 0,$$

since p > 2 by assumption. Thus, $q_N \le p$ for N sufficiently large and the first claim follows from (4.13) and the equations (4.16) with i running from 1 to N, where N is the smallest integer such that $q_{N+1} \le p$. The second claim follows immediately from the first.

4.3 Elliptic estimates

If $A_1 = B_{R_1,r_1}$ and $A_2 = \bar{B}_{R_2,r_2}$ are two annuli in \mathbb{R}^2 , we write $A_2 \in_{\delta} A_1$ if $R_1 - R_2 > \delta$ and $r_2 - r_1 \ge \delta$.

Lemma 4.11. For any $\delta > 0$, $p \ge 1$, and open annulus A_1 , there exists $C_{\delta,p}(A_1) > 0$ such that for any annulus $A_2 \in_{\delta} A_1$ and $\xi \in C^{\infty}(A_1; \mathbb{C}^k)$,

$$\|\xi|_{A_2}\|_{p,1} \le C_{\delta,p}(A_1)(\|\bar{\partial}\xi\|_p + \|\mathrm{d}\xi\|_2 + \|\xi\|_1),$$

where the norms are taken with respect to the standard metric on \mathbb{R}^2 .

Proof: We can assume that A_2 is the maximal annulus such that $A_2 \in_{\delta} A_1$. Let $\eta: A_1 \longrightarrow [0,1]$ be a compactly supported smooth function such that $\eta|_{A_2} = 1$. By the fundamental elliptic inequality for the $\bar{\partial}$ -operator on S^2 [4, Lemma C.2.1],

$$\|\xi|_{A_2}\|_{p,1} \le \|\eta\xi\|_{p,1} \le C_p(A_1) (\|\bar{\partial}(\eta\xi)\|_p + \|\eta\xi\|_p) \le C_p(A_1) (\|\bar{\partial}\xi\|_p + \|(\mathrm{d}\eta)\xi\|_p + \|\eta\xi\|_p).$$
(4.17)

By Corollary 4.5 with (p,q)=(2,p) and (p,q)=(1,2) and Hölder's inequality,

$$\|\eta\xi\|_{p} \leq C_{p}(A_{1})\|\mathrm{d}(\eta\xi)\|_{2} \leq C_{p}(A_{1})(\|\mathrm{d}\xi\|_{2} + \|(\mathrm{d}\eta)\xi\|_{2})$$

$$\leq \tilde{C}_{p}(A_{1})(\|\mathrm{d}\xi\|_{2} + \|\mathrm{d}((\mathrm{d}\eta)\xi)\|_{1}) \leq \tilde{C}_{p,\delta}(A_{1})(\|\mathrm{d}\xi\|_{2} + \|\mathrm{d}\xi\|_{1} + \|\xi\|_{1})$$

$$\leq C_{\delta,p}(A_{1})(\|\mathrm{d}\xi\|_{2} + \|\xi\|_{1}).$$

$$(4.18)$$

Similarly,

$$\|(\mathrm{d}\eta)\xi\|_{p} \le C_{\delta,p}(A_{1})(\|\mathrm{d}\xi\|_{2} + \|\xi\|_{1}). \tag{4.19}$$

The claim follows by plugging (4.18) and (4.19) into (4.17).

Corollary 4.12. For any $\delta > 0$, $p \ge 1$, and open annulus A_1 , there exists $C_{\delta,p}(A_1) > 0$ such that for any annulus $A_2 \in_{\delta} A_1$, and $\xi \in C^{\infty}(A_1; \mathbb{C}^n)$,

$$\|d\xi|_{A_2}\|_p \le C_{\delta,p}(A_1)(\|\bar{\partial}\xi\|_p + \|d\xi\|_2).$$

Proof: With $|A_1|$ denoting the area of A_1 , let

$$\bar{\xi} = \frac{1}{|A_1|} \int_{A_1} \xi$$

be the average value of ξ . By Lemma 4.11,

$$\|\mathrm{d}\xi|_{A_{2}}\|_{p} = \|\mathrm{d}(\xi - \bar{\xi})|_{A_{2}}\|_{p} \le C_{\delta,p}(A_{1}) \left(\|\bar{\partial}(\xi - \bar{\xi})\|_{p} + \|\mathrm{d}(\xi - \bar{\xi})\|_{2} + \|\xi - \bar{\xi}\|_{1} \right) = C_{\delta,p}(A_{1}) \left(\|\bar{\partial}\xi\|_{p} + \|\mathrm{d}\xi\|_{2} + \|\xi - \bar{\xi}\|_{1} \right).$$

$$(4.20)$$

The claim follows by applying Corollary 4.7 with $\zeta = \xi - \bar{\xi}$.

Remark 4.13. The case $r_1 > 0$ (which is the case needed for gluing pseudo-holomorphic maps in symplectic topology) follows from Corollary 3.7; Corollary 4.7 can be used to obtain a sharper statement in this case (that $C_{\delta,p}(A_1)$ does not depend on r_1). The $r_1 = 0$ case requires only the first two steps in the proof of Corollary 4.7.

A smooth generalized CR-operator in a smooth complex vector bundle (E, ∇) with connection over an almost complex manifold (M, J) is an operator of the form

$$D = \bar{\partial}_{\nabla} + A \colon \Gamma(M; E) \longrightarrow \Gamma(M; T^*M^{0,1} \otimes_{\mathbb{C}} E),$$

where

$$\bar{\partial}_{\nabla}\xi = \frac{1}{2} \big(\nabla \xi + \mathrm{i} \nabla_J \xi \big) \quad \forall \, \xi \in \Gamma(M; TM), \qquad A \in \Gamma \big(M; \mathrm{Hom}(E; T^*M^{0,1} \otimes_{\mathbb{C}} E) \big).$$

If in addition $u: \Sigma \longrightarrow M$ is a smooth map from an almost complex manifold (Σ, \mathfrak{j}) , the pull-back CR-operator is given by

$$D_u = \bar{\partial}_{\nabla^u} + A \circ \partial u \colon \Gamma(u; E) \longrightarrow \Gamma^{0,1}(u; E).$$

Proposition 4.14. If (M,g) is a Riemannian manifold with an almost complex structure J, $(E,\langle,\rangle,\nabla)$ is a normed complex vector bundle with connection over M and a smooth generalized CR-operator D, and $p \ge 1$, then for every compact subset $K \subset M$, $\delta > 0$, and open annulus $A_1 \subset \mathbb{R}^2$, there exists $C_{K;\delta,p}(A_1) \in \mathbb{R}^+$ with the following property. If $u \in C^{\infty}(A_1;M)$ is such that $\operatorname{Im} u \subset K$, $\xi \in \Gamma(u;E)$, and $A_2 \subseteq_{\delta} A_1$ is an annulus, then

$$\|\nabla^u \xi|_{A_2}\|_p \le C_{K;\delta,p}(A_1) (\|D_u \xi\|_p + \|\nabla^u \xi\|_2 + \|\xi \otimes du\|_p),$$

where the norms are taken with respect to the standard metric on \mathbb{R}^2 .

Proof: We continue with the setup in the proof of Lemma 4.8. By Corollary 4.12,

$$\|d\tilde{\xi}_{i}|_{A_{2}}\|_{p} \leq C_{i;\delta,p}(A_{1})(\|\bar{\partial}\tilde{\xi}_{i}\|_{p} + \|d\tilde{\xi}_{i}\|_{2})$$

$$\leq C'_{i;\delta,p}(A_{1})(\|\bar{\partial}\xi_{i}|_{u^{-1}(U_{i})}\|_{p} + \|d\xi_{i}|_{u^{-1}(U_{i})}\|_{2} + \|\xi \otimes du\|_{p}).$$
(4.21)

Since ∇ commutes with the complex structure in E and $\tilde{\xi}_i = \xi_i$ on $u^{-1}(W_i)$, it follows from (4.12) and (4.21) that

$$\|\nabla^{u}\xi|_{A_{2}\cap u^{-1}(W_{i})}\|_{p} \leq \|\mathrm{d}\tilde{\xi}_{i}|_{A_{2}}\|_{p} + C_{K}\|\xi\otimes\mathrm{d}u\|_{p}$$

$$\leq \tilde{C}_{i;\delta,p}(A_{1})(\|\bar{\partial}_{\nabla^{u}}\xi\|_{p} + \|\nabla^{u}\xi\|_{2} + \|\xi\otimes\mathrm{d}u\|_{p})$$

$$\leq \tilde{C}'_{i;\delta,p}(A_{1})(\|D_{u}\xi\|_{p} + \|\nabla^{u}\xi\|_{2} + \|\xi\otimes\mathrm{d}u\|_{p}).$$
(4.22)

The claim is obtained by summing the last equation over all i.

Lemma 4.15. If (M,g) is a Riemannian manifold with an almost complex structure J, $(E,\langle,\rangle,\nabla)$ is a normed complex vector bundle with connection over M and a smooth generalized CR-operator D, and p > 2, then for every compact subset $K \subset M$ and open ball $B \subset \mathbb{R}^2$, there exists $C_{K;B,p} \in C^{\infty}(\mathbb{R};\mathbb{R})$ with the following property. If $u \in C^{\infty}(B;M)$ is such that $\operatorname{Im} u \subset K$ and $\xi \in \Gamma_c(u;E)$, then

$$\|\xi\|_{p,1} \le C_{K;B,p}(\|\mathrm{d}u\|_p)(\|D_u\xi\|_p + \|\xi\|_p),$$

where the norms are taken with respect to the standard metric on \mathbb{R}^2 .

Proof: By an argument nearly identical to the proof of Proposition 4.14,

$$\|\xi\|_{p',1} \le C_{K;p'}(B) (\|D_u\xi\|_{p'} + \|\xi\|_{p'} + \|\xi\otimes du\|_{p'})$$

for any $p' \ge 1$. On the other hand, by Proposition 4.10,

$$\|\xi\|_{C^0} \le C_{K;B,\tilde{p}}(\|\mathrm{d}u\|_{\tilde{p}})\|\xi\|_{\tilde{p},1},$$

where $\tilde{p} = (p+2)/2$. Proceeding as in the proof of Proposition 4.10, we then obtain

$$\begin{aligned} \|\xi\|_{p,1} &\leq C_{K;B,p}(\|\mathrm{d}u\|_{\tilde{p}}) (\|D_{u}\xi\|_{p} + \|\xi\|_{p} + \|\mathrm{d}u\|_{p}\|\xi\|_{\tilde{p},1}), \\ \|\xi\|_{\tilde{p},1} &\leq C_{K;\tilde{p}}(B) (\|D_{u}\xi\|_{p} + \|\xi\|_{p} + \|\mathrm{d}u\|_{p}\|\xi\|_{q_{1}}), \\ \|\xi\|_{q_{i}} &\leq C_{K;p_{i},q_{i}}(B) (\|\xi\|_{p_{i},1} + \|\xi\otimes\mathrm{d}u\|_{p_{i}}) \\ &\leq C_{K;B,i} (\|\mathrm{d}u\|_{p}) (\|D_{u}\xi\|_{p} + \|\xi\|_{p} + \|\mathrm{d}u\|_{p}\|\xi\|_{q_{i+1}}); \end{aligned}$$

we stop the recursion at the same value of i=N as in the proof of Proposition 4.10.

Proposition 4.16. If (M,g) is a Riemannian manifold with an almost complex structure J, $(E,\langle,\rangle,\nabla)$ is a normed complex vector bundle with connection over M and a smooth generalized CR-operator D, and p>2, then for every compact subset $K\subset M$ and compact Riemann surface (Σ,g_{Σ}) , there exists $C_{K;\Sigma,p}\in C^{\infty}(\mathbb{R};\mathbb{R})$ with the following property. If $u\in C^{\infty}(\Sigma;M)$ is such that $\operatorname{Im} u\subset K$ and $\xi\in\Gamma(u;E)$, then

$$\|\xi\|_{p,1} \le C_{K;\Sigma,p}(\|\mathrm{d}u\|_p)(\|D_u\xi\|_p + \|\xi\|_p).$$

Proof: This statement is immediate from Lemma 4.15.

Department of Mathematics, SUNY Stony Brook, NY 11794-3651 azinger@math.sunysb.edu

References

- [1] I. Chavel, Riemannian Geometry: A Modern Introduction, Cambridge University Press, 1996.
- [2] A. Floer, The unregularized gradient flow of the symplectic action, Comm. Pure Appl. Math XLI (1988), 775-813.
- [3] J. Li and G. Tian, Virtual moduli cycles and Gromov-Witten invariants of general symplectic manifolds, Topics in Symplectic 4-Manifolds, Internat. Press, 1998.
- [4] D. McDuff and D. Salamon, *J*-Holomorphic Curves and Symplectic Topology, AMS Colloquium Publ. 52, 2004.
- [5] T. Mrowka, 18.966 Lecture Notes, Spring 1998.
- [6] F. Warner, Foundations of Differentiable Manifolds and Lie Groups, Springer 1983.